TABLE OF CONTENTS

Summary Data	Exhibits
Certification of Agency Fiscal Officer	Cert
Cost Exhibit	A
Carry Forward Calculations	В
Service-to-Service Allocations	С
Significant changes from prior year	D

er		Allocation Basis	Schedule
ing l	Depreciation		
	Narrative		1.1
	Revenue Reconciliation		1.2
	Labor Distribution Summary		1.3
	Schedule of Costs to be Allocated by Function		1.4
	Service to Service Cost		1.5
	Detail Allocation - Bldgs Direct	Direct Building Cost	1.6.1
	Detail Allocation - BA101 Banning CAC	Square Footage Per Department	1.6.2
	Detail Allocation - BA170 Banning CAC West	Square Footage Per Department	1.6.3
	Detail Allocation - BL301 Blythe Sheriff Station/Jail	Square Footage Per Department	1.6.4
	Detail Allocation - BL316 Blythe CAC B	Square Footage Per Department	1.6.5
	Detail Allocation - BL317 Blythe CAC C	Square Footage per Department	1.6.6
	Detail Allocation - CB3108 Hadley's Warehouse	Square Footage per Department	1.6.7
	Detail Allocation - CR403 Corona CAC	Square Footage Per Department	1.6.8
	Detail Allocation - HM602-603 Hemet CAC	Square Footage Per Department	1.6.9
	Detail Allocation - HM618 Hemet Service Center	Rent is paid to EDA Real Estate. County department portion charged to EDA Real Estate except Bd of Sup.	1.6.10
	Detail Allocation - IN707 Fair and Date Festival Maintenance/Livestock	Square Footage Per Department	1.6.11
	Detail Allocation - IN 735 44199 Monroe Street	Rent is paid to EDA Real Estate. County department portion changed to EDA Real Estate.	1.6.12
	Detail Allocation - IN738 Vanir Arabia #1	Square Footage per Department	1.6.13
	Detail Allocation - IN781 Indio Law Building	Square Footage per Department	1.6.14
	Detail Allocation - ME2004 Mecca Clinic	Square Footage Per Department	1.6.15
	Detail Allocation - ME2007 Mecca Library and Sheriff Station	Square Footage Per Department	1.6.16
	Detail Allocation - MU1301- 1306, MU1309, MU1311-1316	Building Depreciation Per Department based on Square Footage Per Department	1.6.17
	Detail Allocation - MU1307	Building Depreciation per Department based on Square Footage per Department	1.6.18
	Detail Allocation - MU1319 French Valley Fire Station	Square Footage per Department	1.6.19
	Detail Allocation - MU1326 French Valley Airport	Square Footage Per Department	1.6.20
	Detail Allocation - PR 808	Square Footage Per Department	1.6.21

Date Printed: 6/21/2017

Date Printed: 6/21/2017

Chapter		Allocation Basis	Schedule
1 Building I	Depreciation (continued)		
	Detail Allocation - PR831 Mead Valley Community Center	Square Footage Per Department	1.6.22
	Detail Allocation - RV 901 Riverside Historical Courthouse	Square Footage Per Department	1.6.23
	Detail Allocation - RV 904 Riverside Criminal Justice Building	Cost per Department	1.6.24
	Detail Allocation - RV 905 Riverside CAC	Direct Building Use Cost per department	1.6.25
	Detail Allocation - RV 908-911 Communications Center	Square Footage Per Department	1.6.26
	Detail Allocation - RV917 DPSS Client Services	Direct Building Use Cost per Department	1.6.27
	Detail Allocation - RV919 9990 County Farm Road	Direct Building Use Cost per Department	1.6.28
	Detail Allocation - RV 922 Riverside Health Administration	Square Footage Per Department	1.6.29
	Detail Allocation - RV 924 Riverside Central Plant	Square Footage Per Department	1.6.30
	Detail Allocation - RV 925 Riverside Facilities Management	Square Footage per Department	1.6.31
	Detail Allocation - RV927 Riverside Health Clinic	Square Footage per Department	1.6.32
	Detail Allocation - RV 990 3021 Franklin Avenue	Direct Building Cost per Department	1.6.33
	Detail Allocation - RV 995 5950 Wilderness Avenue	Square Footage Per Department	1.6.34
	Detail Allocation - RV 996 4075 Main Street	Square Footage Per Department	1.6.35
	Detail Allocation - RV1001 Bankruptcy Court	Square Footage per Department	1.6.36
	Detail Allocation - RV1005 Riverside CAC Annex	Square Footage Per Department	1.6.37
	Detail Allocation - RV1019 Riverside EDA-FM Maintenance	Square Footage per Department	1.6.38
	Detail Allocation - RV 1044 Riverside Centre #A	Rent is paid to EDA Real Estate. County portion charged to EDA Real Estate.	1.6.39
	Detail Allocation - RV 1045-1046 Riverside Centre #B-C	Square Footage Per Department	1.6.40
	Detail Allocation - RV1058 + RV1065 Riverside Law Building	Square Footage Per Department	1.6.41
	Detail Allocation - RV 1066 Gateway Office Building	Rent is paid to EDA Real Estate. County Department portion charged to EDA Real Estate.	1.6.42

County of Riverside OMB A-87 Cost Allocation Plan

Date Printed: 6/21/2017

Chapter		Allocation Basis	Schedule
1 Building	Depreciation (continued)		
	Detail Allocation - RV1078 Riverside County Innovation Center	Square Footage Per Department	1.6.43
	Detail Allocation - SJ1403 San Jacinto Valley Animal Shelter Bldg. A	Square Footage Per Department	1.6.44
	Detail Allocation - TM1501-1503 Temecula CAC	Square Footage Per Department	1.6.45
	Departmental Cost Allocation Summary		1.7
2 Equipme	nt Depreciation		
	Narrative		2.1
	Revenue Reconciliation		2.2
	Labor Distribution Summary		2.3
	Schedule of Costs to be Allocated by Function		2.4
	Service to Service Cost		2.5
	Detail Allocation - Equipment Depreciation	Equipment Depreciation per Dept ID	2.6.1
	Departmental Cost Allocation Summary		2.7
1001 Cou	nty Executive Office		
	Narrative		3.1
	Revenue Reconciliation		3.2
	Labor Distribution Summary		3.3
	Schedule of Costs to be Allocated by Function		3.4
	Service to Service Cost		3.5
	Detail Allocation - CEO Admin Services	Direct Cost	3.6.1
	Detail Allocation - Coral Accounting	Direct Hours	3.6.2
	Detail Allocation - Flood Control	Direct Hours	3.6.3
	Detail Allocation - Gen County Admin	Expenditures per dept ID excluding, capital, transfers and debt	3.6.4
	Detail Allocation - Criminal Justice System Dir	Direct to deptID supported based on expenditures per deptID	3.6.5
	Detail Allocation - Successor Agency	Direct cost	3.6.6
	Detail Allocation - RUHS	Direct Cost	3.6.7
	Detail Allocation - Indigent Defense	Direct Cost	3.6.8
	Detail Allocation - Unallowed	Not further allocated	Not Allocated
	Departmental Cost Allocation Summary		3.7
3001 Audi	itor-Controller		
	Narrative		4.1
	Revenue Reconciliation		4.2
	Labor Distribution Summary		4.3
	Schedule of Costs to be Allocated by Function		4.4
	Service to Service Cost		4.5

County of Riverside OMB A-87 Cost Allocation Plan

Date Printed: 6/21/2017

Chapter	Allocation Basis	Schedule
3001 Auditor-Controller (continued)		
Detail Allocation - Budget Preparation	Expenditures per dept ID excluding, capital, transfers and debt	4.6.1
Detail Allocation - Claims & Disb	# of B Warrant journal lines processed	4.6.2
Detail Allocation - Capital Asset	Number of capital asset items	4.6.3
Detail Allocation - General Acctg	# of Journal Lines per department	4.6.4
Detail Allocation - Internal Audit Support	Direct Identified	4.6.5
Detail Allocation - Specialized Acctg Supt	Direct Identified	4.6.6
Detail Allocation - Internal Payroll Support	Direct Identified	4.6.7
Detail Allocation - External Audit	Direct Identified	4.6.8
Detail Allocation - DPSS Administration	Direct Cost of Service	4.6.9
Detail Allocation - Property Tax/ Unallowable	Not further allocated	Not Allocated
Departmental Cost Allocation Summary		4.7
3002 Audits and Specialized Accounting		
Narrative		5.1
Revenue Reconciliation		5.2
Labor Distribution Summary		5.3
Schedule of Costs to be Allocated by Function		5.4
Service to Service Cost		5.5
Detail Allocation - Internal Audit Services	Audit hours spent per dept ID	5.6.1
Detail Allocation - Cost Plan Prep	Expenditures per dept ID excluding, capital, transfers and debt	5.6.2
Detail Allocation - Rate Review	Direct hours based on rate review	5.6.3
Detail Allocation - Single Audit	Number of programs by department	5.6.4
Detail Allocation - Single Audit Contract	Program audit hours per department	5.6.5
Detail Allocation - Courts	Direct Identified	5.6.6
Detail Allocation - SB 90/Unallow	Not further allocated	Not Allocated
Departmental Cost Allocation Summary		5.7
3003 Payroll		
Narrative		6.1
Revenue Reconciliation		6.2
Labor Distribution Summary		6.3
Schedule of Costs to be Allocated by Function		6.4
Service to Service Cost		6.5
Detail Allocation - Payroll	# of Payroll checks by department	6.6.1
Departmental Cost Allocation Summary		6.7
5001 County Counsel		
Narrative		7.1
Revenue Reconciliation		7.2
Labor Distribution Summary		7.3
Schedule of Costs to be Allocated by Function		7.4

County of Riverside OMB A-87 Cost Allocation Plan

Date Printed: 6/21/2017

Chapter	Allocation Basis	Schedule
15001 County Counsel (continued)		
Service to Service Cost		7.5
Detail Allocation - Attorney Legal Services	Hours billed per department	7.6.1
Detail Allocation - Paralegal Legal Services	Hours billed per department	7.6.2
Departmental Cost Allocation Summary		7.7
11301 Human Resources		
Narrative		8.1
Revenue Reconciliation		8.2
Labor Distribution Summary		8.3
Schedule of Costs to be Allocated by Function		8.4
Service to Service Cost		8.5
Detail Allocation - HR General	# of FTE's per department	8.6.1
Detail Allocation - LOI Srvs Team	# of FTE's per Dept Supported	8.6.2
Detail Allocation - Justice Srvs Team	# of FTE's per Dept Supported	8.6.3
Detail Allocation - Admin Srvs Team	# of FTE's per Dept Supported	8.6.4
Detail Allocation - Social Services Srvs Team	# of FTE's per Dept Supported	8.6.5
Detail Allocation - Sheriff Coroner Srvs Team	# of FTE's per Dept Supported	8.6.6
Detail Allocation - Health Services Srvs Team	# of FTE's per Dept Supported	8.6.7
Detail Allocation - Mental Health Srvs Team	# of FTE's per Dept Supported	8.6.8
Detail Allocation - RUHS Srvs Team	# of FTE's per Dept Supported	8.6.9
Detail Allocation - HR Direct	Direct to Dept Supported	8.6.10
Detail Allocation - Direct Bills HR	Spread of Direct Bill	8.6.11
Detail Allocation - CGE Training	Not further allocated	Not Allocated
Departmental Cost Allocation Summary		8.7
73001 Purchasing		
Narrative		9.1
Revenue Reconciliation		9.2
Labor Distribution Summary		9.3
Schedule of Costs to be Allocated by Function		9.4
Service to Service Cost		9.5
Detail Allocation - Purchasing Services - PO Count	# of PO per DeptID	9.6.1
Detail Allocation - Support Services	Direct Cost of Svcs	9.6.2
Departmental Cost Allocation Summary		9.7
72001 EDA FM - Admin		
Narrative		10.1
Revenue Reconciliation		10.2
Labor Distribution Summary		10.3
Schedule of Costs to be Allocated by Function		10.4
Service to Service Cost		10.5
Detail Allocation - Administration	Admin Expenses per dept ID supported	10.6.1

County of Riverside OMB A-87 Cost Allocation Plan

Date Printed: 6/21/2017

TABLE OF CONTENTS (continued)

Chapter	Allocation Basis	Schedule
72001 EDA FM - Admin (continued)		
Departmental Cost Allocation Summary		10.7
72006 EDA Energy		
Narrative		11.1
Revenue Reconciliation		11.2
Labor Distribution Summary		11.3
Schedule of Costs to be Allocated by Function	on	11.4
Service to Service Cost		11.5
Detail Allocation - Utilities Direct Billed	Direct Bill per department	11.6.1
Detail Allocation - Energy Retrofit Depreciation	on Direct per department	11.6.2
Departmental Cost Allocation Summary		11.7
72007 EDA Parking		
Narrative		12.1
Revenue Reconciliation		12.2
Labor Distribution Summary		12.3
Schedule of Costs to be Allocated by Function	on	12.4
Service to Service Cost		12.5
Detail Allocation - Parking	Direct billings per dept	12.6.1
Detail Allocation - Unallowed	Not further allocated	Not Allocated
Departmental Cost Allocation Summary		12.7

Cost Plan Expenditure Distribution Index

SAL - Spread Based on Labor Distribution Percentage

PROP - Manually Spread Percentage Distribution

DISA - Not Further Allocated

Date Printed: 6/21/2017

Certification of Agency Fiscal Officer

This is to certify that I have reviewed the cost allocation plan and submitted herewith and to the best of my knowledge and belief

- 1. All costs included in this proposal to establish cost allocation billings for fiscal year 2017/2018 are allowable in accordance with the requirements of 2CFR, Part 200 (formerly OMB Circular A-87), 'Cost Principles for State and Local Governments' and the Federal awards to which they apply. Unallowable costs have been adjusted for and removed for allocation in this cost plan.
- 2. All costs included in this proposal are properly allocable to Federal awards on the basis of beneficial or casual relationship between the expenses incurred and the awards to which they are allocated in accordance with applicable requirements. Further, the same costs that have been treated as indirect costs have not been claimed as direct costs. Similar types of costs have been accounted for consistently.

I declare that the foregoing is true and correct.						
Signature:						
Name of Official:	Paul Angulo, CPA, MA					
Title:	Auditor-Controller					
Date:						

Date Printed: 6/21/2017

Exhibit A

Cost Exhibit

Department	Total	10001 Board of Supervisors	10002 Assessment Appeals Board	30000-11003 Cont & Land Acq-ACO	35000-11004 Pension Obligation	11009 Contrib To Trial Court Funding	11010 Contribution to Other Funds	11011 Contribution to Com	11014 County Contrib to Hith & MH
1 Building Depreciation	\$24,688,600	\$270,329	\$240	-	-	-	-	-	-
2 Equipment Depreciation	\$11,674,721	-	-	-	-	-	-	-	-
11001 County Executive Office	\$4,786,487	\$56,052	\$879	-	-	\$2	\$0	-	\$0
13001 Auditor-Controller	\$3,500,058	\$11,129	\$2,509	\$84	\$8	\$2,549	\$646	\$8	\$284
13002 Audits and Specialized Accounting	\$1,235,099	\$9,877	\$45	-	-	\$0	\$0	-	\$0
13003 Payroll	(\$73,963)	(\$203)	(\$39)	-	-	-	-	-	-
15001 County Counsel	\$3,023,873	\$374,129	\$28,204	-	-	-	-	-	-
11301 Human Resources	\$2,626,135	\$15,255	\$1,412	-	-	-	\$218	-	-
73001 Purchasing	\$1,907,597	\$3,849	\$88	-	-	-	\$9	-	-
72001 EDA FM - Admin	\$112,549	-	-	-	-	-	-	-	-
72006 EDA Energy	\$6,865,401	\$227,596	\$11,364	-	-	-	-	-	-
72007 EDA Parking	\$159,236	\$56	\$2,522	-	-	-	-	-	
Total Actual Costs	\$60,505,794	\$968,068	\$47,225	\$84	\$8	\$2,551	\$873	\$8	\$284
Roll Forward Amounts	\$9,042,904	\$229,040	(\$28,113)	(\$39)	(\$2)	\$1,927	(\$993)	(\$2)	\$95
Regular Adjustments	-	-	-	-	-	-	-	-	-
One-Time Adjustments	-	-	-	-	-	-	-	-	_
Total Claimable Costs	\$69,548,698	\$1,197,108	\$19,112	\$46	\$6	\$4,478	(\$121)	\$6	\$379

Date Printed: 6/21/2017

Exhibit A

Department	Total	11017 Domestic Violence	11021 Interest on Trans & Teeter	11022 Lease- Purchase Long Term	11029 Legislative- Admin Support	11030 Leased Court Facilities	11033 Confidential Court Orders	37050-11034 Teeter Debt Service	30500-11035 Mitigation Project Operation
1 Building Depreciation	\$24,688,600	-	-	-	-	-	-	-	-
2 Equipment Depreciation	\$11,674,721	-	-	-	-	-	-	-	-
11001 County Executive Office	\$4,786,487	-	\$67	-	\$2,987	-	\$233	-	-
13001 Auditor-Controller	\$3,500,058	\$17	\$175	\$17	\$1,136	\$8	\$111	\$160	\$880
13002 Audits and Specialized Accounting	\$1,235,099	-	\$3	-	\$152	-	\$12	-	-
13003 Payroll	(\$73,963)	-	-	-	-	-	-	-	-
15001 County Counsel	\$3,023,873	-	-	-	\$17,639	-	-	\$227	-
11301 Human Resources	\$2,626,135	-	-	-	-	-	-	-	-
73001 Purchasing	\$1,907,597	-	-	-	\$203	-	-	\$18	-
72001 EDA FM - Admin	\$112,549	-	-	-	-	-	-	-	-
72006 EDA Energy	\$6,865,401	-	-	-	-	-	-	-	-
72007 EDA Parking	\$159,236	-	-	-	-	-	-	-	-
Total Actual Costs	\$60,505,794	\$17	\$245	\$17	\$22,117	\$8	\$356	\$405	\$880
Roll Forward Amounts	\$9,042,904	(\$4)	\$42	(\$4)	\$221	(\$2)	(\$309)	(\$557)	\$205
Regular Adjustments	-	-	-	-	-	-	-	-	-
One-Time Adjustments	-	-	-	-	-	-	-	-	<u>-</u>
Total Claimable Costs	\$69,548,698	\$12	\$286	\$12	\$22,338	\$6	\$46	(\$151)	\$1,085

Date Printed: 6/21/2017

Exhibit A

Department	Total	22450-11036 Wc- Mshcp	30500-11037 Devel. Impact Fee Op Org	11038 EO Subfund Operations	11039 Court Facilities	35000-11040 Pension Obligation Bonds	11041 Solar Program	30700-11042 Cap Imp Prg- Capital Projects	11043 Court Reporting Transcripts
1 Building Depreciation	\$24,688,600	-	-	-	-	-			-
2 Equipment Depreciation	\$11,674,721	-	-	-	-	-			-
11001 County Executive Office	\$4,786,487	\$2,952	\$224	\$326	\$1,562	\$2,968			\$1,084
13001 Auditor-Controller	\$3,500,058	\$348	\$3,026	\$690	\$702	\$1,044		- \$675	\$2,325
13002 Audits and Specialized Accounting	\$1,235,099	\$151	\$11	\$16	\$80	\$151			\$56
13003 Payroll	(\$73,963)	-	-	-	-	-			-
15001 County Counsel	\$3,023,873	-	-	\$7,943	-	-	\$539	\$10	-
11301 Human Resources	\$2,626,135	-	-	-	-	-			-
73001 Purchasing	\$1,907,597	-	\$53	\$132	\$388	-			-
72001 EDA FM - Admin	\$112,549	-	-	-	-	-			-
72006 EDA Energy	\$6,865,401	-	-	-	-	-			-
72007 EDA Parking	\$159,236	-	-	-	-	-			-
Total Actual Costs	\$60,505,794	\$3,451	\$3,314	\$9,107	\$2,731	\$4,164	\$539	9 \$686	\$3,464
Roll Forward Amounts	\$9,042,904	\$899	(\$1,321)	\$7,194	\$513	(\$816)		- (\$4,652)	\$192
Regular Adjustments	-	-	-	-	-	-			-
One-Time Adjustments	-	-	-	-	-	-	,		<u>-</u>
Total Claimable Costs	\$69,548,698	\$4,349	\$1,993	\$16,301	\$3,244	\$3,348	\$539	(\$3,967)	\$3,657

Date Printed: 6/21/2017

Exhibit A

Department	Total	11044 Grand Jury Admin	11050 Natl Pollutant Dschrg Elim Sys	30120-11051 Tobacco Settlement	11060 Riv Co Low Income Health Prog	11099 Indigent Defense	22000-11303 Air Quality Division	45860-11306 Delta Dental PPO	46020-11307 Property Insurance
1 Building Depreciation	\$24,688,600		-	-	-	-	-	-	-
2 Equipment Depreciation	\$11,674,721		-	-	-	-	-	-	-
11001 County Executive Office	\$4,786,487	\$403	\$703	-	-	\$26,584	\$414	\$438	\$5,797
13001 Auditor-Controller	\$3,500,058	\$2,766	\$654	\$117	\$32	\$1,681	\$2,373	\$557	\$904
13002 Audits and Specialized Accounting	\$1,235,099	\$20	\$35	-	-	\$463	\$21	\$22	\$674
13003 Payroll	(\$73,963)	(\$4)	(\$4)	-	-	-	(\$9)	-	(\$4)
15001 County Counsel	\$3,023,873	\$5,229	\$227	-	-	\$200	-	-	-
11301 Human Resources	\$2,626,135	\$283	\$283	-	-	-	\$565	-	\$283
73001 Purchasing	\$1,907,597	\$35	\$35	-	-	\$9	\$379	-	\$18
72001 EDA FM - Admin	\$112,549		-	-	-	-	-	-	-
72006 EDA Energy	\$6,865,401			-	-	-	-	-	-
72007 EDA Parking	\$159,236			-	-	-	\$13,033	-	-
Total Actual Costs	\$60,505,794	\$8,733	\$1,934	\$117	\$32	\$28,937	\$16,776	\$1,017	\$7,673
Roll Forward Amounts	\$9,042,904	\$2,863	\$693	(\$11,641)	(\$175,857)	\$11,986	(\$2,448)	(\$14,059)	\$1,462
Regular Adjustments	-		-	-	-	-	-	-	-
One-Time Adjustments	-		<u> </u>	-	-			-	
Total Claimable Costs	\$69,548,698	\$11,596	\$2,626	(\$11,523)	(\$175,824)	\$40,924	\$14,329	(\$13,042)	\$9,134

Date Printed: 6/21/2017

Exhibit A

Department	Total	46100-11308 Workers Compensation	46000-11309 Malpractice Insurance	45960-11310 Liability Insurance	46080-11311 Unemployment Insurance	46060-11312 STD Disability Insurance	46040-11313 Safety Loss Control	11314 LTD Insurance ISF	47000-11318 Temporary Assistance
1 Building Depreciation	\$24,688,600	-	-	-	-	-	-	-	-
2 Equipment Depreciation	\$11,674,721	-	-	-	-	-	-	-	-
11001 County Executive Office	\$4,786,487	\$7,077	\$2,393	\$9,627	\$125	\$310	\$1,841	-	\$4,170
13001 Auditor-Controller	\$3,500,058	\$101,544	\$1,971	\$13,812	\$274	\$276	\$1,967	\$184	\$1,902
13002 Audits and Specialized Accounting	\$1,235,099	\$33,285	\$501	\$869	\$385	\$394	\$94	-	\$592
13003 Payroll	(\$73,963)	(\$154)	(\$6)	(\$95)	-	-	(\$54)	-	(\$164)
15001 County Counsel	\$3,023,873	-	-	-	-	-	-	-	-
11301 Human Resources	\$2,626,135	\$10,738	\$565	\$7,867	-	-	\$4,782	-	\$10,097
73001 Purchasing	\$1,907,597	\$794	-	\$873	\$9	-	\$997	-	\$1,447
72001 EDA FM - Admin	\$112,549	-	-	-	-	-	-	-	-
72006 EDA Energy	\$6,865,401	-	-	-	-	-	-	-	-
72007 EDA Parking	\$159,236	-	-	\$1,087	-	-	\$616	-	-
Total Actual Costs	\$60,505,794	\$153,285	\$5,423	\$34,042	\$792	\$980	\$10,243	\$184	\$18,044
Roll Forward Amounts	\$9,042,904	\$54,847	\$586	(\$18,549)	(\$13,911)	\$76	\$10,090	(\$6,816)	\$10,823
Regular Adjustments	-	-	-	-	-	-	-	-	-
One-Time Adjustments	-	-	-	-	-	-	-	-	-
Total Claimable Costs	\$69,548,698	\$208,131	\$6,009	\$15,493	(\$13,118)	\$1,056	\$20,333	(\$6,633)	\$28,866

Date Printed: 6/21/2017

Exhibit A

Department	Total	45800-11320 Exclusive Provider Option	50000-11321 Internal Service Fund	46100-11322 Employee Assistance Services	11324 United Concordia Preferred	45920-11325 Local Advantage Blythe Dental	45900-11326 Local Advantage Plus Dental	11328 Freedom Dental Plan	46120-11329 Occupational Health & Wellness
1 Building Depreciation	\$24,688,600	-	-	-	-	-	-	-	-
2 Equipment Depreciation	\$11,674,721	-	-	-	-	-	-	-	-
11001 County Executive Office	\$4,786,487	\$15,025	-	\$1,197	-	\$2	\$57	-	\$3,077
13001 Auditor-Controller	\$3,500,058	\$42,005	\$249	\$1,852	\$8	\$265	\$305	\$8	\$2,650
13002 Audits and Specialized Accounting	\$1,235,099	\$766	-	\$61	-	\$0	\$3	-	\$157
13003 Payroll	(\$73,963)	(\$150)	-	(\$40)	-	-	-	-	(\$72)
15001 County Counsel	\$3,023,873	-	-	-	-	-	-	-	-
11301 Human Resources	\$2,626,135	\$14,605	-	\$3,379	-	-	-	-	\$2,877
73001 Purchasing	\$1,907,597	\$1,870	-	\$423	-	-	-	-	\$1,756
72001 EDA FM - Admin	\$112,549	-	-	-	-	-	-	-	-
72006 EDA Energy	\$6,865,401	-	-	\$240	-	-	-	-	\$3,404
72007 EDA Parking	\$159,236	-	-	-	-	-	-	-	-
Total Actual Costs	\$60,505,794	\$74,122	\$249	\$7,112	\$8	\$268	\$365	\$8	\$13,849
Roll Forward Amounts	\$9,042,904	\$4,146	\$75	\$3,678	-	\$29	(\$2,202)	-	(\$478)
Regular Adjustments	-	-	-	-	-	-	-	-	-
One-Time Adjustments	-			-	-		-	-	
Total Claimable Costs	\$69,548,698	\$78,267	\$325	\$10,791	\$8	\$296	(\$1,837)	\$8	\$13,371

Date Printed: 6/21/2017

Exhibit A

Department	Total	46100-11330 Culture of Health	22050-11501 CFD Assessment Dist Admin	12001 Assessor	12002 County Clerk-Recorder	45100-12003 Records Mgmt & Archives Program	33600-12004 CREST	14001 Treasurer-	17001 Registrar of Voters
1 Building Depreciation	\$24,688,600	-	-	\$313,924	\$11,420	\$33,509	\$66	\$9,334	-
2 Equipment Depreciation	\$11,674,721	-	-	\$84,109	\$589,168	-	-	\$36,149	\$108,464
11001 County Executive Office	\$4,786,487	\$687	\$596	\$23,793	\$15,155	\$1,463	\$5,009	\$11,575	\$9,542
13001 Auditor-Controller	\$3,500,058	\$1,031	\$1,026	\$15,486	\$35,908	\$4,218	\$3,464	\$26,676	\$17,292
13002 Audits and Specialized Accounting	\$1,235,099	\$35	\$30	\$1,213	\$24,614	\$3,740	\$255	\$60,041	\$487
13003 Payroll	(\$73,963)	(\$6)	(\$14)	(\$731)	(\$608)	(\$47)	(\$79)	(\$344)	(\$243)
15001 County Counsel	\$3,023,873	-	\$374	\$221,602	\$40,546	-	-	\$180,546	\$72,931
11301 Human Resources	\$2,626,135	(\$261)	\$640	\$33,751	\$24,689	\$554	\$4,277	\$29,196	\$8,309
73001 Purchasing	\$1,907,597	\$494	\$71	\$3,397	\$6,442	\$847	\$2,259	\$2,753	\$2,594
72001 EDA FM - Admin	\$112,549	-	-	-	-	-	-	-	-
72006 EDA Energy	\$6,865,401	-	-	\$186,982	\$29,182	\$13,130	\$3,064	\$73,310	\$4,523
72007 EDA Parking	\$159,236	-	-	\$2,923	\$2,852	\$611	\$446	\$3,153	\$407
Total Actual Costs	\$60,505,794	\$1,979	\$2,723	\$886,449	\$779,368	\$58,025	\$18,760	\$432,389	\$224,305
Roll Forward Amounts	\$9,042,904	-	(\$62,254)	(\$69,602)	\$324,304	\$43,936	\$5,103	\$28,960	(\$62,108)
Regular Adjustments	-	-	-	-	-	-	-	-	-
One-Time Adjustments	-	-	-	-	-	-	-	-	<u>-</u>
Total Claimable Costs	\$69,548,698	\$1,979	(\$59,530)	\$816,848	\$1,103,672	\$101,961	\$23,863	\$461,350	\$162,198

Date Printed: 6/21/2017

Exhibit A

Department	Total	21100-19001 AgencyAdminist ration	21350-19002 HUD-CDBG Home Grants	21550-19003 Workforce Development	40600-19004 Housing Authority (County)	21100-19005 Single Family Revenue Bond	21250-19006 Home Grant Program	21200-19007 EDA/County Free Library	21140-19008 EDA/Community Centers
1 Building Depreciation	\$24,688,600	\$4,749	-	\$3,768	-	-	-	\$75,451	
2 Equipment Depreciation	\$11,674,721	-	-	-	-	-	-	-	-
11001 County Executive Office	\$4,786,487	\$3,539	\$1,884	\$13,116	\$10,333	\$601	\$319	\$5,276	-
13001 Auditor-Controller	\$3,500,058	\$10,800	\$9,475	\$18,636	\$2,734	\$1,927	\$1,651	\$13,087	\$110
13002 Audits and Specialized Accounting	\$1,235,099	\$6,508	\$851	\$1,574	\$40,345	\$30	\$167	\$19,355	-
13003 Payroll	(\$73,963)	(\$111)	(\$37)	(\$357)	(\$434)	-	-	(\$17)	-
15001 County Counsel	\$3,023,873	\$531	\$2,111	\$2,305	\$9,704	\$424	\$935	\$115	-
11301 Human Resources	\$2,626,135	\$3,464	\$1,760	\$14,854	\$18,592	-	-	(\$567)	-
73001 Purchasing	\$1,907,597	\$926	\$344	\$1,112	\$9	\$97	-	\$1,182	-
72001 EDA FM - Admin	\$112,549	\$2,689	\$16	\$28	\$1,386	-	-	-	-
72006 EDA Energy	\$6,865,401	\$15,698	-	\$14,352	\$361	-	-	\$68,231	-
72007 EDA Parking	\$159,236	\$703	\$698	-	\$97	-	-	\$199	-
Total Actual Costs	\$60,505,794	\$49,498	\$17,102	\$69,388	\$83,127	\$3,079	\$3,071	\$182,313	\$110
Roll Forward Amounts	\$9,042,904	(\$16,316)	(\$31,374)	\$12,543	\$45,093	(\$9,093)	(\$858)	\$3,376	(\$3,432)
Regular Adjustments	-	-	-	-	-	-	-	-	-
One-Time Adjustments	-	-	-	-	-	-	-	-	<u> </u>
Total Claimable Costs	\$69,548,698	\$33,182	(\$14,272)	\$81,930	\$128,219	(\$6,015)	\$2,214	\$185,690	(\$3,322)

Date Printed: 6/21/2017

Exhibit A

Department	Total	60045-19009 Successor Agency to the RDA	19010 Economic Development	22100-19107 County Airports	22200-19201 Fair And National Date Fest	19301 Edward Dean Museum	20001 Emergency Management	22001 District Attorney	22002 District Attorney Forensic
1 Building Depreciation	\$24,688,600	-	-	\$1,256	\$140,584	\$236	-	\$2,567,614	-
2 Equipment Depreciation	\$11,674,721	-	-	-	-	-	\$86,141	\$149,579	-
11001 County Executive Office	\$4,786,487	\$18,519	\$3,828	\$2,362	\$3,285	\$291	\$14,502	\$289,268	\$438
13001 Auditor-Controller	\$3,500,058	\$2,771	\$7,615	\$9,503	\$5,786	\$2,716	\$19,528	\$34,728	\$610
13002 Audits and Specialized Accounting	\$1,235,099	\$59	\$195	\$4,118	\$2,540	\$416	\$3,155	\$27,208	\$22
13003 Payroll	(\$73,963)	-	(\$59)	(\$37)	(\$75)	(\$11)	(\$152)	(\$2,468)	-
15001 County Counsel	\$3,023,873	\$4,967	\$834	\$5,533	\$193	\$34	\$2,036	\$5,519	-
11301 Human Resources	\$2,626,135	-	(\$174)	\$234	(\$1,104)	\$320	(\$13,269)	\$123,260	-
73001 Purchasing	\$1,907,597	\$168	\$2,073	\$1,482	\$812	\$141	-	\$8,806	\$115
72001 EDA FM - Admin	\$112,549	-	\$9	\$1,721	\$731	-	-	-	-
72006 EDA Energy	\$6,865,401	-	-	\$18,548	\$1,325	\$545	-	\$42,945	-
72007 EDA Parking	\$159,236	-	\$2,014	\$878	-	-	\$56	\$9,650	-
Total Actual Costs	\$60,505,794	\$26,483	\$16,335	\$45,598	\$154,078	\$4,690	\$111,997	\$3,256,109	\$1,185
Roll Forward Amounts	\$9,042,904	\$25,880	\$5,000	\$17,451	\$96,688	\$1,401	-	\$499,007	\$174
Regular Adjustments	-	-	-	-	-	-	-	-	-
One-Time Adjustments	-	-	-	-	-	-	-	-	
Total Claimable Costs	\$69,548,698	\$52,364	\$21,336	\$63,049	\$250,766	\$6,090	\$111,997	\$3,755,116	\$1,359

Date Printed: 6/21/2017

Exhibit A

Department	Total	23001 Riv Co Dep of Child Supt Svcs	24001 Public Defender	24013 LOPD Capital Defenders	25001 Sheriff Administration	25002 Sheriff Support	25003 Sheriff Patrol	25004 Sheriff Corrections	25005 Sheriff Court Services
1 Building Depreciation	\$24,688,600	\$121,365	\$300,260		\$6,346	\$92,889	\$2,353,054	\$5,274,604	\$6,338
2 Equipment Depreciation	\$11,674,721	-	-	-	\$52,783	\$2,274,848	\$3,047,722	\$837,269	\$144,545
11001 County Executive Office	\$4,786,487	\$41,184	\$87,240	-	\$70,969	\$41,267	\$748,221	\$476,471	\$27,217
13001 Auditor-Controller	\$3,500,058	\$12,076	\$11,497	-	\$9,323	\$53,435	\$154,198	\$82,897	\$14,988
13002 Audits and Specialized Accounting	\$1,235,099	\$14,245	\$30,645	-	\$26,236	\$2,104	\$31,669	\$15,614	\$4,799
13003 Payroll	(\$73,963)	(\$1,001)	(\$799)	-	(\$190)	(\$1,218)	(\$6,256)	(\$5,426)	(\$675)
15001 County Counsel	\$3,023,873	\$189	\$3,353	-	\$222,214	-	\$47	\$4,033	-
11301 Human Resources	\$2,626,135	\$42,653	\$33,303	-	(\$514)	\$20,255	\$151,138	\$139,419	\$14,813
73001 Purchasing	\$1,907,597	\$3,547	\$4,677	-	\$2,973	\$12,018	\$74,058	\$45,584	\$2,956
72001 EDA FM - Admin	\$112,549	-	-	-	-	-	-	-	-
72006 EDA Energy	\$6,865,401	\$28,016	\$27,394	-	\$3,148	\$155,176	\$130,539	\$1,455,827	\$14,176
72007 EDA Parking	\$159,236	\$4,247	\$486	-		\$796	\$97	\$1,453	-
Total Actual Costs	\$60,505,794	\$266,522	\$498,056	-	\$393,288	\$2,651,572	\$6,684,487	\$8,327,746	\$229,157
Roll Forward Amounts	\$9,042,904	\$69,071	\$362,460	(\$6,641)	(\$418,764)	\$1,064,670	\$1,570,886	\$766,583	(\$39,213)
Regular Adjustments	-	-	-	-		-	-	-	-
One-Time Adjustments	-	-	-			-	-	-	
Total Claimable Costs	\$69,548,698	\$335,593	\$860,516	(\$6,641)	(\$25,476)	\$3,716,242	\$8,255,374	\$9,094,329	\$189,943

Date Printed: 6/21/2017

Exhibit A

Department	Total	25006 CAC Security	25007 Ben Clark Training Center	25010 Sheriff Coroner	25011 Sheriff - Public Administrator	22250-25051 Sheriff Cal-ID	22250-25052 Sheriff Cal-DNA	22250-25053 Sheriff Cal- Photo	37200-26001 Juvenile Hall
1 Building Depreciation	\$24,688,600	\$4,324	\$192,661	\$109,185	\$26,329	-	-	-	\$1,086,066
2 Equipment Depreciation	\$11,674,721	\$2,237	\$126,093	\$57,705	\$1,626	-	-	-	\$29,083
11001 County Executive Office	\$4,786,487	\$749	\$11,929	\$9,014	\$1,630	\$4,029	\$217	\$102	\$35,643
13001 Auditor-Controller	\$3,500,058	\$1,928	\$17,578	\$7,499	\$3,487	\$4,759	\$148	\$155	\$45,663
13002 Audits and Specialized Accounting	\$1,235,099	\$38	\$760	\$611	\$83	\$206	\$11	\$5	\$1,968
13003 Payroll	(\$73,963)	(\$10)	(\$228)	(\$199)	(\$58)	(\$98)	-	-	(\$1,240)
15001 County Counsel	\$3,023,873	-	\$216	-	\$1,233	-	-	-	-
11301 Human Resources	\$2,626,135	\$244	\$5,045	\$5,462	\$2,207	\$1,377	-	-	\$48,911
73001 Purchasing	\$1,907,597	\$88	\$14,480	\$5,859	\$812	\$962	\$9	\$106	\$54,507
72001 EDA FM - Admin	\$112,549	-		-	-	-	-	-	-
72006 EDA Energy	\$6,865,401	\$3,911	(\$160,289)	(\$45,865)	\$31,605	-	-	-	\$154,802
72007 EDA Parking	\$159,236	-		\$486	-	-	-	-	-
Total Actual Costs	\$60,505,794	\$13,508	\$208,245	\$149,756	\$68,954	\$11,233	\$384	\$368	\$1,455,403
Roll Forward Amounts	\$9,042,904	\$2,429	(\$234,131)	(\$72,126)	(\$284)	\$632	(\$1,225)	(\$231)	(\$109,373)
Regular Adjustments	-	-		-	-	-	-	-	-
One-Time Adjustments		-		-	-	-	-	-	
Total Claimable Costs	\$69,548,698	\$15,937	(\$25,886)	\$77,630	\$68,669	\$11,866	(\$840)	\$136	\$1,346,031

Date Printed: 6/21/2017

Exhibit A

Department	Total	26002 Probation	26004 Court Placement Care	26007 Administration & Support	30300-27001 Cont & Land Aqu-Fire	27002 Fire Protection	27004 Fire Protection- Contract Svc	28001 Agricultural Commisioner	51215-29001 Local Agency Formation Comm
1 Building Depreciation	\$24,688,600	\$213,180	-	\$264,771	-	\$1,240,226	-	\$17,528	-
2 Equipment Depreciation	\$11,674,721	\$165,312	-	\$21,277	-	\$2,901,576	-	\$15,125	-
11001 County Executive Office	\$4,786,487	\$157,260	\$8	\$10,490	\$0	\$169,856	\$72,388	\$5,322	\$705
13001 Auditor-Controller	\$3,500,058	\$56,974	\$692	\$7,931	\$558	\$110,422	\$21,670	\$4,658	\$1,164
13002 Audits and Specialized Accounting	\$1,235,099	\$13,061	\$0	\$535	\$0	\$25,731	\$3,692	\$16,527	\$36
13003 Payroll	(\$73,963)	(\$1,897)	-	(\$284)	-	(\$709)	(\$108)	(\$170)	(\$24)
15001 County Counsel	\$3,023,873	\$21,277	-	\$98	-	\$28,284	-	\$1,308	\$783
11301 Human Resources	\$2,626,135	\$84,749	-	\$13,866	-	\$48,480	\$7,651	\$13,017	\$1,412
73001 Purchasing	\$1,907,597	\$18,865	\$35	\$2,453	\$53	\$108,575	\$12,901	\$476	-
72001 EDA FM - Admin	\$112,549	-	-	-	-	-	-	-	-
72006 EDA Energy	\$6,865,401	\$167,905	-	\$3,679	-	\$70,974	\$4,400	\$31,103	-
72007 EDA Parking	\$159,236	-	-	\$524	-	\$1,776	-	\$815	-
Total Actual Costs	\$60,505,794	\$896,686	\$736	\$325,339	\$612	\$4,705,192	\$122,592	\$105,711	\$4,075
Roll Forward Amounts	\$9,042,904	(\$15,435)	(\$72)	\$5,677	\$93	\$1,502,353	\$41,054	\$34,030	\$1,812
Regular Adjustments	-	-	-	-	-	-	-	-	-
One-Time Adjustments		-	-	-	-	-	-	-	
Total Claimable Costs	\$69,548,698	\$881,251	\$665	\$331,016	\$704	\$6,207,545	\$163,646	\$139,740	\$5,888

Date Printed: 6/21/2017

Exhibit A

Department	Total	20200-31002 TLMA Administrative Services	20200-31003 Consolidated Counter Services	20200-31005 Environmental Programs	20250-31101 Building & Safety	31201 Planning	20000-31301 Transportation	20260-31302 Surveyor	31303 Crossing Guard
1 Building Depreciation	\$24,688,600	\$3,031	\$407	-	\$965	\$794	\$45,389	\$357	-
2 Equipment Depreciation	\$11,674,721	-	-	-	-	\$4,650	-	-	-
11001 County Executive Office	\$4,786,487	\$87,593	\$1,941	\$570	\$4,807	\$5,900	\$45,528	\$3,622	-
13001 Auditor-Controller	\$3,500,058	\$10,245	\$18,010	\$775	\$33,641	\$34,892	\$87,449	\$5,688	-
13002 Audits and Specialized Accounting	\$1,235,099	\$19,613	\$2,084	\$29	\$2,230	\$2,286	\$4,307	\$2,618	-
13003 Payroll	(\$73,963)	(\$174)	(\$63)	(\$17)	(\$123)	(\$100)	(\$1,013)	(\$100)	-
15001 County Counsel	\$3,023,873	\$170	\$5	-	\$1,512	\$27,811	\$20,610	\$476	-
11301 Human Resources	\$2,626,135	\$15,202	\$6,183	\$3,881	\$10,975	\$3,533	\$82,438	\$5,985	-
73001 Purchasing	\$1,907,597	\$4,120	\$909	\$132	\$84,241	\$73,653	\$48,045	\$1,368	-
72001 EDA FM - Admin	\$112,549	-	-	-	-	-	-	-	-
72006 EDA Energy	\$6,865,401	\$36,438	\$8,338	-	\$17,044	\$22,769	\$43,124	\$11,158	-
72007 EDA Parking	\$159,236	-	\$827	-	-	\$1,574	\$1,456	-	-
Total Actual Costs	\$60,505,794	\$176,238	\$38,640	\$5,369	\$155,291	\$177,762	\$377,332	\$31,172	-
Roll Forward Amounts	\$9,042,904	(\$50,849)	\$11,719	(\$2,676)	\$47,627	\$95,928	\$71,691	\$1,768	-
Regular Adjustments	-	-	-	-	-	-	-	-	-
One-Time Adjustments	-	-	-	-	-	-	-	-	_
Total Claimable Costs	\$69,548,698	\$125,389	\$50,359	\$2,693	\$202,919	\$273,690	\$449,024	\$32,939	-

Date Printed: 6/21/2017

Exhibit A

Department	Total	22400-31304 Supervisorial Dist No 4	20000-31305 Transportation Const Projects	20000-31307 Transportation Equipment	22650-31308 TLMA ALUC	31401 Code Enforcement	41001 MH-Public Guardian	41002 RUHS- Behavioral Health Treatment	41003 Detention
1 Building Depreciation	\$24,688,600	-	-	-	-	\$39,202	-	\$1,143,010	
2 Equipment Depreciation	\$11,674,721	-	-	-	-	\$10,168	-	-	-
11001 County Executive Office	\$4,786,487	\$703	\$137,973	\$5,240	\$386	\$10,335	\$27,669	\$126,347	\$10,134
13001 Auditor-Controller	\$3,500,058	\$466	\$26,335	\$22,925	\$2,735	\$11,722	\$3,816	\$101,396	\$4,275
13002 Audits and Specialized Accounting	\$1,235,099	\$35	\$8,093	\$267	\$19	\$527	\$218	\$8,103	\$516
13003 Payroll	(\$73,963)	-	-	(\$77)	(\$16)	(\$243)	(\$125)	(\$3,728)	(\$257)
15001 County Counsel	\$3,023,873	-	-	-	\$3,064	\$87,286	\$812,934	\$4	-
11301 Human Resources	\$2,626,135	-	-	\$5,943	\$1,120	\$20,047	(\$74,696)	\$267,516	\$14,365
73001 Purchasing	\$1,907,597	-	\$22,245	\$24,715	\$2,400	\$8,488	\$14,485	\$124,186	\$1,350
72001 EDA FM - Admin	\$112,549	-	-	-	-	-	-	-	-
72006 EDA Energy	\$6,865,401	-	(\$8,206)	\$6,617	\$886	\$13,955	-	\$136,062	-
72007 EDA Parking	\$159,236	-	-	-	\$194	\$194	-	\$20,876	-
Total Actual Costs	\$60,505,794	\$1,205	\$186,439	\$65,630	\$10,788	\$201,682	\$784,301	\$1,923,772	\$30,383
Roll Forward Amounts	\$9,042,904	(\$896)	(\$76,262)	\$43,030	\$127	\$23,131	\$93,202	\$1,447,621	\$15,580
Regular Adjustments	-	-	-	-	-	-	-	-	-
One-Time Adjustments	-	-	-	-	-	-	-	-	
Total Claimable Costs	\$69,548,698	\$308	\$110,178	\$108,659	\$10,916	\$224,812	\$877,502	\$3,371,393	\$45,964

Date Printed: 6/21/2017

Exhibit A

Department	Total	41004 MH Administration	41005 Mental Health Substance Abuse	42001 RUHS- Public Health	42002 California Childrens Services	42004 Environmental Health	42006 Animal Control Services	42007 RUHS- Ambulatory Care	40050-43001 RUHS - Medical Center
1 Building Depreciation	\$24,688,600	-	-	\$542,251	-	\$83,739	\$1,119,713	\$66,870	\$134,827
2 Equipment Depreciation	\$11,674,721	-	-	\$66,669	-	\$81,845	\$60,209	\$19,225	-
11001 County Executive Office	\$4,786,487	\$30,608	\$13,293	\$78,209	\$19,063	\$34,019	\$57,988	\$34,151	\$419,696
13001 Auditor-Controller	\$3,500,058	\$15,038	\$11,942	\$136,121	\$7,967	\$21,291	\$53,050	\$76,609	\$744,281
13002 Audits and Specialized Accounting	\$1,235,099	\$46,390	\$829	\$26,351	\$1,158	\$17,858	\$34,999	\$1,720	\$113,729
13003 Payroll	(\$73,963)	(\$842)	(\$489)	(\$1,752)	(\$512)	(\$653)	(\$793)	(\$1,032)	(\$10,715)
15001 County Counsel	\$3,023,873	\$69,115	\$296	\$6,361	-	\$1,390	\$5,550	-	\$58,928
11301 Human Resources	\$2,626,135	\$146,361	\$35,338	\$75,887	\$22,135	\$30,546	\$29,228	\$39,460	\$418,655
73001 Purchasing	\$1,907,597	\$8,718	\$16,474	\$27,432	\$2,629	\$6,336	\$22,201	\$23,533	\$560,409
72001 EDA FM - Admin	\$112,549	-	-	-	-	-	-	-	-
72006 EDA Energy	\$6,865,401	\$5,817	-	\$99,815	\$3,495	\$21,826	\$45,315	\$132,206	\$285,263
72007 EDA Parking	\$159,236	\$1,023	-	\$1,834	-	\$1,266	\$1,018	-	\$407
Total Actual Costs	\$60,505,794	\$322,228	\$77,684	\$1,059,177	\$55,934	\$299,463	\$1,428,478	\$392,742	\$2,725,480
Roll Forward Amounts	\$9,042,904	(\$49,496)	\$29,191	\$282,428	\$16,853	\$138,912	\$377,683	\$141,177	\$414,687
Regular Adjustments	-	-	-	-	-	-	-	-	-
One-Time Adjustments	-	-	-	-	-	-	-	-	
Total Claimable Costs	\$69,548,698	\$272,733	\$106,875	\$1,341,606	\$72,787	\$438,375	\$1,806,161	\$533,919	\$3,140,166

Date Printed: 6/21/2017

Exhibit A

Department	Total	43002 Med Indigent Services Program	43003 Correctional Health Systems	40200-45001 Department of Waste Resources	65730-51001 DPSS Administration	51003 DPSS Categorical Aid	51004 DPSS Other Aid	21300-51006 DPSS - Homeless	21050-52001 Local Initiative Admin DCA
1 Building Depreciation	\$24,688,600		-	-	\$493,960	-	-	-	-
2 Equipment Depreciation	\$11,674,721	-	\$178,925	-	-	-	-	-	-
11001 County Executive Office	\$4,786,487	\$2,332	\$34,550	\$68,994	\$456,571	-	-	\$256	\$1,720
13001 Auditor-Controller	\$3,500,058	\$28,683	\$8,094	\$53,745	\$135,130	\$15,886	\$4,133	\$886	\$5,713
13002 Audits and Specialized Accounting	\$1,235,099	\$118	\$1,691	\$25,226	\$73,252	\$906	-	\$617	\$37,574
13003 Payroll	(\$73,963)	(\$113)	(\$724)	(\$605)	(\$15,615)	-	-	-	(\$127)
15001 County Counsel	\$3,023,873	-	-	\$7,013	\$490,666	-	-	-	\$906
11301 Human Resources	\$2,626,135	\$2,504	\$25,509	\$27,041	\$219,988	-	-	-	(\$3,922)
73001 Purchasing	\$1,907,597	\$1,862	\$6,786	\$47,049	\$32,089	-	\$132	\$115	\$2,523
72001 EDA FM - Admin	\$112,549	-	-	-	-	-	-	-	-
72006 EDA Energy	\$6,865,401	-	-	-	\$330,653	-	-	-	-
72007 EDA Parking	\$159,236	-	\$631	\$412	\$1,771	-	-	-	\$388
Total Actual Costs	\$60,505,794	\$35,387	\$255,461	\$228,875	\$2,218,465	\$16,792	\$4,265	\$1,875	\$44,774
Roll Forward Amounts	\$9,042,904	\$1,809	\$197,655	\$55,090	\$671,081	\$8,108	\$1,463	\$206	\$31,620
Regular Adjustments	-	-	-	-	-	-	-	-	-
One-Time Adjustments	-	-	-	-	-	-	-	-	
Total Claimable Costs	\$69,548,698	\$37,195	\$453,117	\$283,964	\$2,889,546	\$24,901	\$5,729	\$2,080	\$76,395

Date Printed: 6/21/2017

Exhibit A

Department	Total	21050-52002 DCA-Local Initiative Program	21050-52003 DCA-Other Programs	21450-53001 Office of Aging- Title III	54001 Veterans Services	63001 Cooperative Extension	47200-72002 EDA-Custodial Services	47210-72003 EDA- Maintenance Services	47220-72004 EDA-Real Estate
1 Building Depreciation	\$24,688,600	\$575	-	-	\$13,164	\$13,830	\$13,501	\$157,050	\$1,131,103
2 Equipment Depreciation	\$11,674,721	-	-	-	-	-	-	-	-
11001 County Executive Office	\$4,786,487	\$2,439	\$377	\$11,996	\$2,800	\$681	\$11,085	\$20,894	\$58,824
13001 Auditor-Controller	\$3,500,058	\$16,321	\$1,870	\$38,746	\$2,182	\$1,997	\$29,800	\$92,704	\$43,580
13002 Audits and Specialized Accounting	\$1,235,099	\$579	\$19	\$10,055	\$47,268	\$30	\$16,233	\$46,582	\$7,193
13003 Payroll	(\$73,963)	(\$109)	(\$20)	(\$413)	(\$57)	(\$22)	(\$612)	(\$573)	(\$109)
15001 County Counsel	\$3,023,873	\$458	-	\$9,693	\$654	-	\$258	\$175	\$17,240
11301 Human Resources	\$2,626,135	\$5,025	\$2,070	\$16,458	\$3,205	\$2,078	\$26,447	\$27,699	\$6,169
73001 Purchasing	\$1,907,597	\$2,753	\$221	\$19,325	\$79	\$44	\$3,758	\$106,768	\$5,003
72001 EDA FM - Admin	\$112,549	-	-	-	-	-	\$19,004	\$46,336	\$19,919
72006 EDA Energy	\$6,865,401	\$1,183	-	\$1,778	\$1,551	\$11,468	\$50,311	\$122,885	\$89,826
72007 EDA Parking	\$159,236	-	-	\$429	\$97	-	\$3,668	\$1,273	\$45,202
Total Actual Costs	\$60,505,794	\$29,224	\$4,536	\$108,065	\$70,944	\$30,107	\$173,453	\$621,792	\$1,423,949
Roll Forward Amounts	\$9,042,904	\$12,089	\$1,600	(\$53,187)	\$52,452	\$8,505	\$18,612	\$270,628	(\$209,402)
Regular Adjustments	-	-	-	-	-	-	-	-	
One-Time Adjustments	-	-	-	-	-	-	-	-	<u> </u>
Total Claimable Costs	\$69,548,698	\$41,313	\$6,137	\$54,879	\$123,395	\$38,612	\$192,065	\$892,420	\$1,214,547

Date Printed: 6/21/2017

Exhibit A

Department	Total	72005 EDA- Project Management	30100-72008 EDA-Capital Projects	45600-73003 Printing Services	45700-73004 Supply Services	45300-73005 Fleet Services	45620-73006 Central Mail Services	22300-73007 AB2766 Air Quality	45500-74001 Information Technology
1 Building Depreciation	\$24,688,600	-	-	-	-	\$465,539	-	-	\$1,116,550
2 Equipment Depreciation	\$11,674,721	\$135	\$522,083	-	-	-	-	-	-
11001 County Executive Office	\$4,786,487	\$5,858	-	\$2,419	\$13,547	\$16,791	\$2,468	-	\$148,815
13001 Auditor-Controller	\$3,500,058	\$16,748	\$21,137	\$5,818	\$6,854	\$36,503	\$3,761	\$59	\$131,377
13002 Audits and Specialized Accounting	\$1,235,099	\$4,492	-	\$9,263	\$4,473	\$4,638	\$3,908	-	\$9,148
13003 Payroll	(\$73,963)	(\$100)	-	(\$51)	(\$39)	(\$186)	(\$35)	-	(\$1,458)
15001 County Counsel	\$3,023,873	\$951	\$14,181	-	-	-	-	-	-
11301 Human Resources	\$2,626,135	\$7,404	-	(\$4,589)	\$2,003	(\$40,803)	\$2,537	-	\$59,750
73001 Purchasing	\$1,907,597	\$3,203	\$7,059	\$5,153	\$11,426	\$31,446	\$459	-	\$24,983
72001 EDA FM - Admin	\$112,549	\$20,695	-	-	-	-	-	-	-
72006 EDA Energy	\$6,865,401	-	-	-	-	\$250,713	-	-	\$107,153
72007 EDA Parking	\$159,236	\$2,911	\$180	-	-	-	-	-	\$10,254
Total Actual Costs	\$60,505,794	\$62,297	\$564,641	\$18,013	\$38,263	\$764,642	\$13,098	\$59	\$1,606,572
Roll Forward Amounts	\$9,042,904	(\$15,107)	\$527,343	\$4,857	\$3,698	\$327,488	\$5,403	(\$2,235)	\$1,076,385
Regular Adjustments	-	-	-	-		-	-	-	-
One-Time Adjustments	-	-	-			-	-	-	-
Total Claimable Costs	\$69,548,698	\$47,190	\$1,091,983	\$22,870	\$41,961	\$1,092,130	\$18,500	(\$2,177)	\$2,682,957

Date Printed: 6/21/2017

Exhibit A

Department	Total	74004 RCIT Pass Thru	74005 Business Systems Tech Architct	45520-74006 RCIT Communication s Solutions	22570-74009 RCIT Geographical Info System	925002 CORAL- General Govt	25400-931104 Regnl Parks & Open-Space Dist	51220-933201 Riverside County Trans Comm	51470-937001 Van Horn Regional Treatment
1 Building Depreciation	\$24,688,600	-	-	\$113,022	-	-	-	-	-
2 Equipment Depreciation	\$11,674,721	-	-	-	-	-	-	-	-
11001 County Executive Office	\$4,786,487	\$8,578	-	\$9,206	\$1,560	\$103,032	\$23,419	\$2	\$41
13001 Auditor-Controller	\$3,500,058	\$321	\$24	\$29,076	\$4,738	\$17	\$53,894	\$790	(\$567)
13002 Audits and Specialized Accounting	\$1,235,099	\$437	-	\$39,507	\$80	\$22	\$44,634	\$0	\$2
13003 Payroll	(\$73,963)	-	-	(\$129)	(\$27)	-	(\$1,244)	-	-
15001 County Counsel	\$3,023,873	-	-	\$89,401	-	-	\$5,500	-	-
11301 Human Resources	\$2,626,135	-	-	\$8,335	\$262	: -	\$16,917	-	-
73001 Purchasing	\$1,907,597	-	-	\$30,380	\$221	\$282	\$16,253	-	\$35
72001 EDA FM - Admin	\$112,549	-	-	-	-	-	-	-	-
72006 EDA Energy	\$6,865,401	-	-	\$190,241	\$644	-	-	-	-
72007 EDA Parking	\$159,236	-	-	\$85	-		-	-	-
Total Actual Costs	\$60,505,794	\$9,337	\$24	\$509,124	\$7,478	\$103,353	\$159,373	\$793	(\$488)
Roll Forward Amounts	\$9,042,904	-	(\$8,467)	\$229,297	\$1,054	(\$12,115)	\$25,530	\$151	(\$1,948)
Regular Adjustments	-	-	-	-	-	-	-	-	-
One-Time Adjustments	-	-	-	-	-	-	-	-	
Total Claimable Costs	\$69,548,698	\$9,337	(\$8,442)	\$738,421	\$8,533	\$91,238	\$184,903	\$943	(\$2,436)

Date Printed: 6/21/2017

Exhibit A

Department	Total	25800-938001 RCCFC - Agency	40250-943001 WRMD Operations	15100-947200 Flood Cont Dist Admin	51360-960001 Law Library	900101-915301 Various CSAs	000 Salton Sea Authority	00 All Other	2nd Alloc Remains
1 Building Depreciation	\$24,688,600	-	-	-	-	\$152,104	-	\$3,096,038	
2 Equipment Depreciation	\$11,674,721	-	-	-	-	-	-	-	-
11001 County Executive Office	\$4,786,487	\$18,811	-	\$12,278	\$1,018	\$6,383	-	\$27,102	-
13001 Auditor-Controller	\$3,500,058	\$7,081	\$239	\$94,065	\$1,781	\$33,892	-	\$64,933	\$13
13002 Audits and Specialized Accounting	\$1,235,099	\$959	-	\$13,682	\$52	\$9,099	-	\$94,940	\$8
13003 Payroll	(\$73,963)	(\$80)	(\$85)	(\$809)	-	(\$104)	-	(\$280)	\$1
15001 County Counsel	\$3,023,873	\$1,919	-	\$15,017	-	\$325	-	\$5,378	\$2
11301 Human Resources	\$2,626,135	\$1,259	\$25,505	\$61,922	-	\$4,161	\$582	\$5,291	\$5
73001 Purchasing	\$1,907,597	\$4,880	-	\$42,716	-	\$2,700	-	\$4,315	\$9
72001 EDA FM - Admin	\$112,549	-	-	-	-	\$15	-	-	-
72006 EDA Energy	\$6,865,401	-	-	-	-	\$7,156	-	\$2,026,614	\$3
72007 EDA Parking	\$159,236	-	-	\$1,018	-	\$1,203	-	\$6,360	\$3
Total Actual Costs	\$60,505,794	\$34,829	\$25,659	\$239,889	\$2,851	\$216,935	\$582	\$5,330,692	\$44
Roll Forward Amounts	\$9,042,904	(\$21,902)	\$22,140	\$48,398	(\$137,821)	\$145,411	-	(\$2,752,203)	-
Regular Adjustments	-	-	-	-	-	-	-	-	-
One-Time Adjustments		-	-	-	-	-	-	-	
Total Claimable Costs	\$69,548,698	\$12,927	\$47,799	\$288,286	(\$134,970)	\$362,346	\$582	\$2,578,490	\$44

Date Printed: 6/21/2017

Exhibit B

Roll-Forward Calculations

Department	Actual Cost	Est Cost	Roll Forward	Reg Adj	One Time Adj	Total Clain	nable
10001 Board of Supervisors	\$968,068	\$739,028	\$229,040	-	-	- \$1,19	97,108
10002 Assessment Appeals Board	\$47,225	\$75,338	(\$28,113)	-	-	- \$1	19,112
30000-11003 Cont & Land Acq-ACO	\$84	\$123	(\$39)	-	-	-	\$46
35000-11004 Pension Obligation	\$8	\$10	(\$2)	-	-	-	\$6
11009 Contrib To Trial Court Funding	\$2,551	\$624	\$1,927	-	-	-	\$4,478
11010 Contribution to Other Funds	\$873	\$1,866	(\$993)	-	-	- ((\$121)
11011 Contribution to Com	\$8	\$10	(\$2)	-	-	-	\$6
11014 County Contrib to HIth & MH	\$284	\$189	\$95	-	-	-	\$379
11017 Domestic Violence	\$17	\$21	(\$4)	-	-	-	\$12
11021 Interest on Trans & Teeter	\$245	\$203	\$42	-	-	-	\$286
11022 Lease-Purchase Long Term	\$17	\$21	(\$4)	-	-		\$12
11029 Legislative-Admin Support	\$22,117	\$21,896	\$221	-	-	- \$2	22,338
11030 Leased Court Facilities	\$8	\$10	(\$2)	-	-	-	\$6
11033 Confidential Court Orders	\$356	\$665	(\$309)	-	-	-	\$46
37050-11034 Teeter Debt Service	\$405	\$962	(\$557)	-	-	- ((\$151)
30500-11035 Mitigation Project Operation	\$880	\$675	\$205	-	-	-	\$1,085
22450-11036 Wc-Mshcp	\$3,451	\$2,552	\$899	-	-	-	\$4,349
30500-11037 Devel. Impact Fee Op Org	\$3,314	\$4,635	(\$1,321)	-	-	. 9	\$1,993
11038 EO Subfund Operations	\$9,107	\$1,913	\$7,194	-	-	- \$1	16,301
11039 Court Facilities	\$2,731	\$2,218	\$513	-	-	. 9	\$3,244
35000-11040 Pension Obligation Bonds	\$4,164	\$4,980	(\$816)	-	-	. 9	\$3,348
11041 Solar Program	\$539	-	-	-			\$539
30700-11042 Cap Imp Prg-Capital Projects	\$686	\$5,338	(\$4,652)	-		- (\$	3,967)
11043 Court Reporting Transcripts	\$3,464	\$3,272	\$192	-			3,657
11044 Grand Jury Admin	\$8,733	\$5,870	\$2,863	-		- \$1	11,596
11050 Natl Pollutant Dschrg Elim Sys	\$1,934	\$1,241	\$693	-	-	. (\$2,626
30120-11051 Tobacco Settlement	\$117	\$11,758	(\$11,641)	-	-	- (\$1	1,523)
11060 Riv Co Low Income Health Prog	\$32	\$175,889	(\$175,857)	-		- (\$17	5,824)

Date Printed: 6/21/2017

Exhibit B

Department	Actual Cost	Est Cost	Roll Forward	Reg Adj	One Time Adj	Total Clain	nable
11099 Indigent Defense	\$28,937	\$16,951	\$11,986	-		- \$4	0,924
22000-11303 Air Quality Division	\$16,776	\$19,224	(\$2,448)	-		- \$1	4,329
45860-11306 Delta Dental PPO	\$1,017	\$15,076	(\$14,059)	-		- (\$1:	3,042)
46020-11307 Property Insurance	\$7,673	\$6,211	\$1,462	-		- \$	9,134
46100-11308 Workers Compensation	\$153,285	\$98,438	\$54,847	-		- \$20	8,131
46000-11309 Malpractice Insurance	\$5,423	\$4,837	\$586	-	-	- \$	6,009
45960-11310 Liability Insurance	\$34,042	\$52,591	(\$18,549)	-		- \$1	5,493
46080-11311 Unemployment Insurance	\$792	\$14,703	(\$13,911)	-		- (\$1:	3,118)
46060-11312 STD Disability Insurance	\$980	\$904	\$76	-		- \$	1,056
46040-11313 Safety Loss Control	\$10,243	\$153	\$10,090	-		- \$2	20,333
11314 LTD Insurance ISF	\$184	\$7,000	(\$6,816)	-		- (\$6	6,633)
47000-11318 Temporary Assistance	\$18,044	\$7,221	\$10,823	-		- \$2	28,866
45800-11320 Exclusive Provider Option	\$74,122	\$69,976	\$4,146	-		- \$7	8,267
50000-11321 Internal Service Fund	\$249	\$174	\$75	-	-	-	\$325
46100-11322 Employee Assistance Services	\$7,112	\$3,434	\$3,678	-		- \$1	0,791
11324 United Concordia Preferred	\$8	-	-	-		-	\$8
45920-11325 Local Advantage Blythe Dental	\$268	\$239	\$29	-		-	\$296
45900-11326 Local Advantage Plus Dental	\$365	\$2,567	(\$2,202)	-		- (\$	1,837)
11328 Freedom Dental Plan	\$8	-	-	-		-	\$8
46120-11329 Occupational Health & Wellness	\$13,849	\$14,327	(\$478)	-		- \$1	3,371
46100-11330 Culture of Health	\$1,979	-	-	-		- \$	1,979
22050-11501 CFD Assessment Dist Admin	\$2,723	\$64,977	(\$62,254)	-		- (\$59	9,530)
12001 Assessor	\$886,449	\$956,051	(\$69,602)	-		- \$81	6,848
12002 County Clerk-Recorder	\$779,368	\$455,064	\$324,304	-		- \$1,10	3,672
45100-12003 Records Mgmt & Archives Program	\$58,025	\$14,089	\$43,936	-		- \$10	1,961
33600-12004 CREST	\$18,760	\$13,657	\$5,103	-		- \$2	23,863
14001 Treasurer-Tax Collector	\$432,389	\$403,429	\$28,960	-		- \$46	1,350
17001 Registrar of Voters	\$224,305	\$286,413	(\$62,108)	-		- \$16	2,198
21100-19001 AgencyAdministration	\$49,498	\$65,814	(\$16,316)	-		- \$3	3,182
21350-19002 HUD-CDBG Home Grants	\$17,102	\$48,476	(\$31,374)	-		- (\$1	4,272)

Date Printed: 6/21/2017

Exhibit B

Department	Actual Cost	Est Cost	Roll Forward	Reg Adj	One Time Adj	Total CI	aimable	
21550-19003 Workforce Development	\$69,388	\$56,845	\$12,543	-	-	-	\$81,930	_
40600-19004 Housing Authority (County)	\$83,127	\$38,034	\$45,093	-		- ;	\$128,219	
21100-19005 Single Family Revenue Bond	\$3,079	\$12,172	(\$9,093)	-		-	(\$6,015)	
21250-19006 Home Grant Program	\$3,071	\$3,929	(\$858)	-		-	\$2,214	
21200-19007 EDA/County Free Library	\$182,313	\$178,937	\$3,376	-		- :	\$185,690	
21140-19008 EDA/Community Centers	\$110	\$3,542	(\$3,432)	-		-	(\$3,322)	
60045-19009 Successor Agency to the RDA	\$26,483	\$603	\$25,880	-		-	\$52,364	
19010 Economic Development	\$16,335	\$11,335	\$5,000	-	-	-	\$21,336	
22100-19107 County Airports	\$45,598	\$28,147	\$17,451	-		-	\$63,049	
22200-19201 Fair And National Date Fest	\$154,078	\$57,390	\$96,688	-	-	- :	\$250,766	
19301 Edward Dean Museum	\$4,690	\$3,289	\$1,401	-		-	\$6,090	
20001 Emergency Management	\$111,997	-	-	-	-	- :	\$111,997	
22001 District Attorney	\$3,256,109	\$2,757,102	\$499,007	-	-	- \$3	3,755,116	
22002 District Attorney Forensic	\$1,185	\$1,011	\$174	-	-	-	\$1,359	
23001 Riv Co Dep of Child Supt Svcs	\$266,522	\$197,451	\$69,071	-		- :	\$335,593	
24001 Public Defender	\$498,056	\$135,596	\$362,460	-	-	- :	\$860,516	
24013 LOPD Capital Defenders	-	\$6,641	(\$6,641)	-	-	-	(\$6,641)	
25001 Sheriff Administration	\$393,288	\$812,052	(\$418,764)	-		- (\$25,476)	
25002 Sheriff Support	\$2,651,572	\$1,586,902	\$1,064,670	-		- \$3	3,716,242	
25003 Sheriff Patrol	\$6,684,487	\$5,113,601	\$1,570,886	-		- \$8	3,255,374	
25004 Sheriff Corrections	\$8,327,746	\$7,561,163	\$766,583	-	-	- \$9	,094,329	
25005 Sheriff Court Services	\$229,157	\$268,370	(\$39,213)	-	-	- :	\$189,943	
25006 CAC Security	\$13,508	\$11,079	\$2,429	-	-	-	\$15,937	
25007 Ben Clark Training Center	\$208,245	\$442,376	(\$234,131)	-	-	- (\$25,886)	
25010 Sheriff Coroner	\$149,756	\$221,882	(\$72,126)	-	-	-	\$77,630	
25011 Sheriff -Public Administrator	\$68,954	\$69,238	(\$284)	-	-	-	\$68,669	
22250-25051 Sheriff Cal-ID	\$11,233	\$10,601	\$632	-	-	-	\$11,866	
22250-25052 Sheriff Cal-DNA	\$384	\$1,609	(\$1,225)	-	-	-	(\$840)	
22250-25053 Sheriff Cal-Photo	\$368	\$599	(\$231)	-	-	-	\$136	
37200-26001 Juvenile Hall	\$1,455,403	\$1,564,776	(\$109,373)	-	-	- \$1	,346,031	

Date Printed: 6/21/2017

Exhibit B

Department	Actual Cost	Est Cost	Roll Forward	Reg Adj	One Time Adj	Total	Claimable
26002 Probation	\$896,686	\$912,121	(\$15,435)	-	-	-	\$881,251
26004 Court Placement Care	\$736	\$808	(\$72)	-	-	-	\$665
26007 Administration & Support	\$325,339	\$319,662	\$5,677	-		-	\$331,016
30300-27001 Cont & Land Aqu-Fire	\$612	\$519	\$93	-	-	-	\$704
27002 Fire Protection	\$4,705,192	\$3,202,839	\$1,502,353	-	-	-	\$6,207,545
27004 Fire Protection-Contract Svc	\$122,592	\$81,538	\$41,054	-	-	-	\$163,646
28001 Agricultural Commisioner	\$105,711	\$71,681	\$34,030	-		-	\$139,740
51215-29001 Local Agency Formation Comm	\$4,075	\$2,263	\$1,812	-	-	-	\$5,888
20200-31002 TLMA Administrative Services	\$176,238	\$227,087	(\$50,849)	-		-	\$125,389
20200-31003 Consolidated Counter Services	\$38,640	\$26,921	\$11,719	-		-	\$50,359
20200-31005 Environmental Programs	\$5,369	\$8,045	(\$2,676)	-		-	\$2,693
20250-31101 Building & Safety	\$155,291	\$107,664	\$47,627	-	-	-	\$202,919
31201 Planning	\$177,762	\$81,834	\$95,928	-	-	-	\$273,690
20000-31301 Transportation	\$377,332	\$305,641	\$71,691	-	-	-	\$449,024
20260-31302 Surveyor	\$31,172	\$29,404	\$1,768	-		-	\$32,939
22400-31304 Supervisorial Dist No 4	\$1,205	\$2,101	(\$896)	-	-	-	\$308
20000-31305 Transportation Const Projects	\$186,439	\$262,701	(\$76,262)	-		-	\$110,178
20000-31307 Transportation Equipment	\$65,630	\$22,600	\$43,030	-		-	\$108,659
22650-31308 TLMA ALUC	\$10,788	\$10,661	\$127	-		-	\$10,916
31401 Code Enforcement	\$201,682	\$178,551	\$23,131	-		-	\$224,812
41001 MH-Public Guardian	\$784,301	\$691,099	\$93,202	-	-	-	\$877,502
41002 RUHS- Behavioral Health Treatment	\$1,923,772	\$476,151	\$1,447,621	-	-	-	\$3,371,393
41003 Detention	\$30,383	\$14,803	\$15,580	-	-	-	\$45,964
41004 MH Administration	\$322,228	\$371,724	(\$49,496)	-	-	-	\$272,733
41005 Mental Health Substance Abuse	\$77,684	\$48,493	\$29,191	-	-	-	\$106,875
42001 RUHS- Public Health	\$1,059,177	\$776,749	\$282,428	-	-	-	\$1,341,606
42002 California Childrens Services	\$55,934	\$39,081	\$16,853	-	-	-	\$72,787
42004 Environmental Health	\$299,463	\$160,551	\$138,912	-	-	-	\$438,375
42006 Animal Control Services	\$1,428,478	\$1,050,795	\$377,683	-		-	\$1,806,161
42007 RUHS- Ambulatory Care	\$392,742	\$251,565	\$141,177	-	-	-	\$533,919

Date Printed: 6/21/2017

Exhibit B

Department	Actual Cost	Est Cost	Roll Forward	Reg Adj	One Time Adj	Total Claima
40050-43001 RUHS - Medical Center	\$2,725,480	\$2,310,793	\$414,687	-	-	\$3,140
43002 Med Indigent Services Program	\$35,387	\$33,578	\$1,809			\$37
43003 Correctional Health Systems	\$255,461	\$57,806	\$197,655	-		\$453
40200-45001 Department of Waste Resources	\$228,875	\$173,785	\$55,090	-		\$283
65730-51001 DPSS Administration	\$2,218,465	\$1,547,384	\$671,081	-		\$2,889
51003 DPSS Categorical Aid	\$16,792	\$8,684	\$8,108	-		\$24
51004 DPSS Other Aid	\$4,265	\$2,802	\$1,463	-		\$5
21300-51006 DPSS - Homeless	\$1,875	\$1,669	\$206	-	-	\$2
21050-52001 Local Initiative Admin DCA	\$44,774	\$13,154	\$31,620	-		\$76
21050-52002 DCA-Local Initiative Program	\$29,224	\$17,135	\$12,089	-		\$41
21050-52003 DCA-Other Programs	\$4,536	\$2,936	\$1,600	-		\$6
21450-53001 Office of Aging-Title III	\$108,065	\$161,252	(\$53,187)	-	-	\$54
54001 Veterans Services	\$70,944	\$18,492	\$52,452	-	-	\$123
63001 Cooperative Extension	\$30,107	\$21,602	\$8,505	-	-	\$38
47200-72002 EDA-Custodial Services	\$173,453	\$154,841	\$18,612	-	-	\$192
47210-72003 EDA-Maintenance Services	\$621,792	\$351,164	\$270,628	-	-	\$892
47220-72004 EDA-Real Estate	\$1,423,949	\$1,633,351	(\$209,402)	-	-	\$1,214
72005 EDA-Project Management	\$62,297	\$77,404	(\$15,107)	-	-	\$47
30100-72008 EDA-Capital Projects	\$564,641	\$37,298	\$527,343	-	-	\$1,091
45600-73003 Printing Services	\$18,013	\$13,156	\$4,857	-	-	\$22
45700-73004 Supply Services	\$38,263	\$34,565	\$3,698	-		\$41
45300-73005 Fleet Services	\$764,642	\$437,154	\$327,488	-		\$1,092
45620-73006 Central Mail Services	\$13,098	\$7,695	\$5,403			\$18
22300-73007 AB2766 Air Quality	\$59	\$2,294	(\$2,235)	-	-	(\$2,
45500-74001 Information Technology	\$1,606,572	\$530,187	\$1,076,385	-	-	\$2,682
74004 RCIT Pass Thru	\$9,337	-	-	-	-	\$9
74005 Business Systems Tech Architct	\$24	\$8,491	(\$8,467)	-	-	(\$8,
45520-74006 RCIT Communications Solutions	\$509,124	\$279,827	\$229,297	-	-	\$738
22570-74009 RCIT Geographical Info System	\$7,478	\$6,424	\$1,054	-	-	\$8
925002 CORAL-General Govt	\$103,353	\$115,468	(\$12,115)	-	-	\$91

Date Printed: 6/21/2017

Exhibit B

Department	Actual Cost	Est Cost	Roll Forward	Reg Adj	One Time Adj	Total Claimable
25400-931104 Regnl Parks & Open-Space Dist	\$159,373	\$133,843	\$25,530	-		\$184,903
51220-933201 Riverside County Trans Comm	\$793	\$642	\$151	-		\$943
51470-937001 Van Horn Regional Treatment	(\$488)	\$1,460	(\$1,948)	-		(\$2,436)
25800-938001 RCCFC - Agency	\$34,829	\$56,731	(\$21,902)	-		\$12,927
40250-943001 WRMD Operations	\$25,659	\$3,519	\$22,140	-		\$47,799
15100-947200 Flood Cont Dist Admin	\$239,889	\$191,491	\$48,398	-		\$288,286
51360-960001 Law Library	\$2,851	\$140,672	(\$137,821)	-		(\$134,970)
900101-915301 Various CSAs	\$216,935	\$71,524	\$145,411	-		\$362,346
000 Salton Sea Authority	\$582	-	-	-		\$582
00 All Other	\$5,330,692	\$8,082,895	(\$2,752,203)	-		\$2,578,490
To	tals \$60,505,750	\$51,338,395	\$9,042,904	-		\$69,548,698

Date Printed: 6/21/2017

Exhibit C

Service to Service Allocations

Department	Total CSD Allocated	1 Building Depreciation	2 Equipment Depreciation	11001 County Executive Office	13001 Auditor- Controller	13002 Audits and Specialized Accounting	13003 Payroll	15001 County Counsel	11301 Human Resources
1 Building Depreciation	\$1,232,12	0 -		- \$115,230	\$78,418	\$242	\$19,063	\$279,991	\$162,235
2 Equipment Depreciation	\$27,57	-		- \$214	\$8,583	-	\$5,123	\$5,235	\$1,306
11001 County Executive Office	\$102,81	-		- \$6,500	\$6,834	\$1,377	\$2,238	\$23,238	\$27,257
13001 Auditor-Controller	\$67,73	-		- \$4,981	\$125,580	(\$30,825)	(\$164,515)	\$20,790	\$12,213
13002 Audits and Specialized Accounting	\$197,23	1 -		- \$9,802	\$50,664	\$69	\$2,597	\$30,409	\$20,526
13003 Payroll	(\$1,796	-		- (\$127)	(\$291)	(\$48)	(\$92)	(\$251)	(\$668)
15001 County Counsel	\$186,82	2 -			\$16,560	-	-	-	\$131,631
11301 Human Resources	\$60,02	9 -		- \$4,436	\$17,481	\$3,222	\$3,374	\$9,971	-
73001 Purchasing	\$16,26	-		- \$785	\$847	\$124	\$141	\$582	\$3,194
72001 EDA FM - Admin	\$44,33	-			-	-	-	-	-
72006 EDA Energy	\$407,55	2 -			\$66,310	\$8,621	\$12,892	\$3,144	\$110,342
72007 EDA Parking	\$8,77	-			\$387	-	-	\$1,284	\$870
	Totals \$2,349,45	- 3		- \$141,820	\$371,372	(\$17,218)	(\$119,179)	\$374,393	\$468,908

Date Printed: 6/21/2017

Exhibit C

Service to Service Allocations (continued)

Department	Total CSD Allocated	73001 Purchasing	72001 EDA FM - Admin	72006 EDA Energy	72007 EDA Parking
1 Building Depreciation	\$1,232,120	-	\$32,970	-	\$543,972
2 Equipment Depreciation	\$27,574		\$7,113	-	-
11001 County Executive Office	\$102,814	\$3,405	\$4,566	\$25,635	\$1,765
13001 Auditor-Controller	\$67,734	\$4,277	\$13,738	\$71,484	\$10,012
13002 Audits and Specialized Accounting	\$197,231	\$32,117	\$27,222	\$7,970	\$15,855
13003 Payroll	(\$1,796	(\$92)	(\$138)	(\$16)	(\$74)
15001 County Counsel	\$186,822	\$38,417	-	\$208	\$5
11301 Human Resources	\$60,029	\$10,765	\$6,241	\$1,149	\$3,390
73001 Purchasing	\$16,266	\$35	\$8,158	\$1,553	\$847
72001 EDA FM - Admin	\$44,334		-	\$37,995	\$6,339
72006 EDA Energy	\$407,552	-	\$42,619	-	\$163,624
72007 EDA Parking	\$8,774	\$812	\$5,421	-	-
	Totals \$2,349,453	\$89,738	\$147,909	\$145,978	\$745,734

County of Riverside OMB A-87 Cost Allocation Plan

Date Printed: 6/21/2017

Exhibit D

Significant Changes from Prior Year

No noted changes.

Narratives

County of Riverside OMB A-87 Cost Allocation Plan

Date Printed: 6/21/2017

1 Building Depreciation Schedule 1.1


The County has now moved to a building depreciation by department spread to reflect the depreciation of structure costs and improvements. The cost of county structures is obtained from the Auditor-Controller's Office. Structures are recorded at the original cost of construction or acquisition with cost adjustments made when projects extend or increase the useful life of the building. All structures purchased with federal or grant funds are excluded from the allocations, as are the purchases by other department/funds using depreciation methods.

Buildings HM 601-603, MU 1301-1317 and TM 1501-1503 were separately combined into their own function because the building costs for those ranges were not all allocated to the proper facility in the Building list. All costs for the three functions were added together and spread based on square footage.

Buildings that have more than one department occupant are shown separately and allocated based on square footage. Buildings that are occupied by one department are included in the "Buildings Direct" function and represent the depreciation cost for that department.

Bldgs Direct -	Allocates the cost based on direct building costs to single occupant department.
BA101 Banning CAC - BA170 Banning CAC	Allocates facility cost to multiple department occupants based on building square footage.
West - BL301 Blythe Sheriff	Allocates facility cost to multiple department occupants based on building square footage.
Station/Jail -	Allocates facility cost to multiple department occupants based on building square footage.
BL316 Blythe CAC B -	Allocates facility cost to multiple department occupants based on building square footage.
BL317 Blythe CAC C - CB3108 Hadley's	Allocates facility cost to multiple department occupants based on building square footage.
Warehouse -	Allocates facility cost to multiple department occupants based on building square footage.
CR403 Corona CAC -	Allocates facility cost to multiple department occupants based on building square footage.
HM602-603 Hemet CAC - HM618 Hemet Service	Allocates facility cost to multiple department occupants based on building square footage. Allocates facility cost directly to EDA Real Estate where the rent is collected except for Board of
Center - IN707 Fair and Date	Supervisor.
Festival	
Maintenance/Livestock - IN 735 44199 Monroe	Allocates facility cost to multiple department occupants based on building square footage. Allocates facility costs directly to Facilities Management Real Estate to further allocate to building

occupants paying rent to Real Estate.



Street -

County of Riverside OMB A-87 Cost Allocation Plan

Date Printed: 6/21/2017

1 Building Depreciation

Narratives (continued)	
Narrauves (Continued)	

Schedule 1.1

IN/38 Vanir Arabia #1 -	Allocates facility cost to multiple department occupants based on building square footage.
IN781 Indio Law Building	Allocates facility cost to multiple department occupants based on building square footage.
ME2004 Mecca Clinic -	Allocates facility cost to multiple department occupants based on building square footage.
ME2007 Mecca Library	
and Sheriff Station -	Allocates facility cost to multiple department occupants based on building square footage.
MU1301- 1306, MU1309,	Allocates facility cost based on Building Depreciation to multiple department occupants based on
MU1311-1316 -	building square footage.
MU1307 -	Allocates facility cost to multiple department occupants based on building square footage.



County of Riverside OMB A-87 Cost Allocation Plan

Date Printed: 6/21/2017

1 Building Depreciation Schedule 1.1

Narratives (continued)

MU1319 French Valley Fire Station -Allocates facility cost to multiple department occupants based on building square footage. **MU1326 French Valley** Allocates facility cost to multiple department occupants based on building square footage. Airport -PR 808 -Allocates facility cost to multiple department occupants based on building square footage. PR831 Mead Valley **Community Center -**Allocates facility cost to multiple department occupants based on building square footage. **RV 901 Riverside Historical Courthouse -**Allocates facility cost to multiple department occupants based on building square footage. **RV 904 Riverside Criminal Justice Building** -Allocates facility cost to multiple department occupants based on cost per department occupied. Allocates the costs of this facility based on actual building use cost per department within this facility (Transportation and Surveyor square footage put in All Other because they own their portion of the building.) RV 905 Riverside CAC -RV 908-911 **Communications Center** Allocates facility cost to multiple department occupants based on building square footage. **RV917 DPSS Client** Services -Allocates direct cost per department occupied. **RV919 9990 County** Farm Road -Allocates direct cost per department. **RV 922 Riverside Health** Administration -Allocates facility cost to multiple department occupants based on building square footage. **RV 924 Riverside Central** Plant -Allocates facility cost to multiple department occupants based on building square footage. **RV 925 Riverside** Facilities Management -Allocates facility cost to multiple department occupants based on building square footage. **RV927 Riverside Health**

Allocates facility cost to multiple department occupants based on building square footage.

Allocates facility cost to multiple department occupants based on direct cost per department.



Clinic -

Avenue -

RV 990 3021 Franklin

County of Riverside OMB A-87 Cost Allocation Plan

Date Printed: 6/21/2017

1 Building Depreciation Schedule 1.1

Narratives (continued)	Schedule 1.1
RV 995 5950 Wilderness Avenue -	Allocates facility cost to multiple department occupants based on building square footage.
RV 996 4075 Main Street RV1001 Bankruptcy	Allocates facility cost to multiple department occupants based on building square footage.
Court - RV1005 Riverside CAC	Allocates facility cost to multiple department occupants based on building square footage.
Annex - RV1019 Riverside EDA-	Allocates facility cost to multiple department occupants based on building square footage.
FM Maintenance -	Allocates facility cost to multiple department occupants based on building square footage.
RV 1044 Riverside Centre #A - RV 1045-1046 Riverside	Allocates facility costs directly to Facilities Management Real Estate to further allocate to building occupants paying rent to Real Estate.
Centre #B-C - RV1058 + RV1065	Allocates facility cost to multiple department occupants based on building square footage.
Riverside Law Building - RV 1066 Gateway Office	Allocates facility cost to multiple department occupants based on building square footage. Allocates facility cost directly to EDA Real Estate which is the department that collects the rent
Building - RV1078 Riverside	for the occupants of the facility.
County Innovation SJ1403 San Jacinto	Allocates facility cost to multiple department occupants based on building square footage.
Valley Animal Shelter	
Bldg. A - TM1501-1503 Temecula	Allocates facility cost to multiple department occupants based on building square footage.
CAC -	Allocates facility cost to multiple department occupants based on building square footage.

County of Riverside OMB A-87 Cost Allocation Plan

Date Printed: 6/21/2017

1 Building Depreciation Schedule 1.2

Revenue Reconciliation

Accoun	nt	Account Description	Amount	Off the Top	Direct Billed	General Government	Description
C/A	N/A	·	-	-	-	-	·
		Total for C/A	-	-	-	-	
REV	N/A		-	-	-	-	
		Total for REV	-	-	-	-	

Total per Books	-
Less General Government	-
Less Off the Top	-
Less Direct Billed	
Difference	-

County of Riverside OMB A-87 Cost Allocation Plan

Date Printed: 6/21/2017

1 Building Depreciation Schedule 1.3

Labor Distribution Summary No Labor Distribution

Date Printed: 6/21/2017

1 Building Depreciation Schedule 1.4

Schedule of costs to be allocated

		Amount	General & Admin	Bldgs Direct	BA101 Banning CAC	BA170 Banning CAC West	BL301 Blythe Sheriff Station/Jail	BL316 Blythe CAC B	BL317 Blythe CAC C
	Total %		-	-	-	-	-	-	-
Wages and Benefits Salaries		-	-	-	-	. <u>-</u>	-	-	-
Benefits		-	-		-	-	-	-	-
Wages and Benefits Subtotal	_	-	-	-	-	-	-	-	-
Services and Supplies Services and Supplies Subtotal	Dist_	-	-		-	. <u>-</u>	-	-	-
Cost Adjustments		¢25 020 720		¢42.040.770	\$7,006	\$40,00G	\$57.064	POE 674	¢72.772
Building Use Allow Cost Adjustments Subtotal	_	\$25,920,720 \$25,920,720	<u>-</u>	Φ12,0+0,770					
Reallocate Admin			-	· -	-	-	-	-	-
Functional Costs	_	\$25,920,720	-	\$12,040,778	\$7,806	\$10,096	\$57,364	\$85,674	\$73,772

Date Printed: 6/21/2017

1 Building Depreciation Schedule 1.4

		Amount	CB3108 Hadley's Warehouse	CR403 Corona CAC	HM602-603 Hemet CAC	HM618 Hemet Service Center	IN707 Fair and Date Festival Maintenance/Li vestock	IN 735 44199 Monroe Street	
	Total %		-	-		-	-	-	
Wages and Benefits Salaries		-						-	
Benefits		-					-	-	
Wages and Benefits Subtotal	_	-		-		-	-	-	
Services and Supplies Services and Supplies Subtotal	Dist_	-					-	-	
Cost Adjustments		.							
Building Use Allow	_	\$25,920,720	\$41,721		\$4,077				
Cost Adjustments Subtotal	_	\$25,920,720	\$41,721	\$8,816	\$4,077	\$56,057	\$14,185	\$325,204	
Reallocate Admin		1					-	-	
Functional Costs	_	\$25,920,720	\$41,721	\$8,816	\$4,077	7 \$56,057	\$14,185	\$325,204	

Date Printed: 6/21/2017

1 Building Depreciation Schedule 1.4

		Amount	IN738 Vanir Arabia #1	IN781 Indio Law Building	ME2004 Mecca Clinic		MU1301- 1306, MU1309, MU1311-1316	MU1307	
	Total %		-	-	-	-	-	-	
Wages and Benefits									
Salaries		-	-				-	-	
Benefits		-	-				-	-	
Wages and Benefits Subtotal	_	-	-				-	-	
Services and Supplies Services and Supplies Subtotal	Dist_	-					-	-	
Cost Adjustments Building Use Allow	_	\$25,920,720	\$145,577	\$741,404	\$135,496	S \$114,614	\$2,341,568	\$109,413	
Cost Adjustments Subtotal	_	\$25,920,720	\$145,577					\$109,413	
oos / ajasso oubtotal	_	Ψ20,020,120	ψ1 4 0,077	Ψ1-11,-10-	Ψ100,400	, ψ11 1 ,011	ΨΞ,041,000	ψ100,410	
Reallocate Admin			-				-	-	
Functional Costs		\$25,920,720	\$145,577	\$741,404	\$135,496	\$114,614	\$2,341,568	\$109,413	

Date Printed: 6/21/2017

1 Building Depreciation Schedule 1.4

			MU1319	MU1326		PR831 Mead Valley	RV 901 Riverside	Riverside Criminal	
			French Valley	French Valley		Community	Historical	Justice	
		Amount	Fire Station	Airport	PR 808	Center	Courthouse	Building	
	Total %		-	-	-	-	=	-	_
Wages and Benefits									
Salaries		-	-	-	-	-	-	-	
Benefits		-	-	=	-	-	-	-	
Wages and Benefits Subtotal	_	-	-	-	-	-	-	-	
Services and Supplies	Dist								
Services and Supplies Subtotal	_	-	-	-	-	-	-	-	
Cost Adjustments									
Building Use Allow		\$25,920,720	\$17,394	-	\$131,639	\$436,398	\$798,888	\$19,301	
Cost Adjustments Subtotal	_	\$25,920,720	\$17,394	-	\$131,639	\$436,398	\$798,888	\$19,301	
Reallocate Admin			-	-	-	-	-	-	
Functional Costs	_	\$25,920,720	\$17,394	-	\$131,639	\$436,398	\$798,888	\$19,301	

Date Printed: 6/21/2017

1 Building Depreciation Schedule 1.4

		Amount	RV 905 Riverside CAC	RV 908-911 Communicatio ns Center	RV917 DPSS Client Services	RV919 9990 County Farm Road	RV 922 Riverside Health Administration	RV 924 Riverside Central Plant	
	Total %		-	-	-	-	-	-	
Wages and Benefits Salaries Benefits		-	-	-		-		-	
Wages and Benefits Subtotal	_	-	-	-		-	<u>-</u> 	-	
Services and Supplies Services and Supplies Subtotal	Dist_	-	-	-	-	-		-	
Cost Adjustments Building Use Allow		\$25,920,720	\$418,672	\$202,017	\$131,666	\$148,335	5 \$104,793	\$180,014	
Cost Adjustments Subtotal	_	\$25,920,720							
Reallocate Admin			-	-	-	-		-	
Functional Costs	_	\$25,920,720	\$418,672	\$202,017	\$131,666	\$148,335	\$104,793	\$180,014	

Date Printed: 6/21/2017

1 Building Depreciation Schedule 1.4

		Amount	RV 925 Riverside Facilities Management	RV927 Riverside Health Clinic	RV 990 3021 Franklin Avenue	RV 995 5950 Wilderness Avenue	RV 996 4075 Main Street	RV1001 Bankruptcy Court	
	Total %		-	-	-	-	-	-	
Wages and Benefits Salaries Benefits		- -	-	-	-	-	- -	- -	
Wages and Benefits Subtotal	_	-	-	-	-	-	-	-	
Services and Supplies Services and Supplies Subtotal	Dist_	-	-	-	-	-	-	-	
Cost Adjustments Building Use Allow		\$25,920,720	\$42,019	\$70,510	\$114,390	\$73,105	\$190,000	\$302,031	
Cost Adjustments Subtotal	_	\$25,920,720	\$42,019	\$70,510	\$114,390	\$73,105	\$190,000	\$302,031	
Reallocate Admin								<u> </u>	
Functional Costs	_	\$25,920,720	\$42,019	\$70,510	\$114,390	\$73,105	\$190,000	\$302,031	

Date Printed: 6/21/2017

1 Building Depreciation Schedule 1.4

		Amount	RV1005 Riverside CAC Annex	RV1019 Riverside EDA- FM Maintenance	RV 1044 Riverside Centre #A	RV 1045-1046 Riverside Centre #B-C	RV1058 + RV1065 Riverside Law Building	RV 1066 Gateway Office Building	
	Total %		-	-	-	-	-	-	
Wages and Benefits Salaries Benefits		-	-	. <u>-</u>	-	-	-	- -	
Wages and Benefits Subtotal	_	-	-	-	-	-	-	-	
Services and Supplies Services and Supplies Subtotal	Dist_	-	-	-	-	-	-		
Cost Adjustments Building Use Allow		\$25,920,720	\$634,582	\$45,545	\$953,355	\$143,235	\$2,576,029	\$395,324	
Cost Adjustments Subtotal	_	\$25,920,720	\$634,582	\$45,545	\$953,355	\$143,235	\$2,576,029	\$395,324	
Reallocate Admin	_	\$25 920 720	- \$634 582	- \$45,545	\$953 355	- \$143 235	\$2 576 029	- \$395 324	
Functional Costs	_	\$25,920,720	\$634,582	\$45,545	\$953,355	\$143,235	\$2,576,029	\$395,324	

Date Printed: 6/21/2017

1 Building Depreciation Schedule 1.4

			RV1078 Riverside County Innovation	SJ1403 San Jacinto Valley Animal Shelter	TM1501-1503	
		Amount	Center	Bldg. A	Temecula CAC	
	Total %		-	-	-	
Wages and Benefits						
Salaries		-]	-	-		
Benefits	_	-	=	-	=	
Wages and Benefits Subtotal	_	-	-	-	-	
Services and Supplies	Dist	I				
Services and Supplies Subtotal		-	-	. <u>-</u>	-	
Cost Adjustments	_					
-		¢25 020 720	¢4 220 446	¢1.40.701	¢00.010	
Building Use Allow	_	\$25,920,720	\$1,239,116			
Cost Adjustments Subtotal	_	\$25,920,720	\$1,239,116	\$148,721	\$90,019	
Reallocate Admin			-	. <u>-</u>	-	
Functional Costs	_	\$25,920,720	\$1,239,116	\$148,721	\$90,019	

County of Riverside OMB A-87 Cost Allocation Plan

Date Printed: 6/21/2017

1 Building Depreciation Schedule 1.5

Service to Service Costs
No Service to Service Costs



Date Printed: 6/21/2017

1 Building Depreciation Schedule 1.6.1

Detail Allocations - Bldgs Direct

	Allocation	Allocation			Department		
Department	Units	Percent	1st Allocation	Direct Billed	Allocation	2nd Allocation	Total
15001 County Counsel	1,971	0.016%	\$1,971	-	\$1,971	-	\$1,971
72001 EDA FM - Admin	17,671	0.147%	\$17,671	-	\$17,671	-	\$17,671
72007 EDA Parking	543,972	4.518%	\$543,972	-	\$543,972	-	\$543,972
12001 Assessor	157,174	1.305%	\$157,174	-	\$157,174	-	\$157,174
22200-19201 Fair And National Date Fest	129,409	1.075%	\$129,409	-	\$129,409	-	\$129,409
22001 District Attorney	40,844	0.339%	\$40,844	-	\$40,844	-	\$40,844
24001 Public Defender	16,031	0.133%	\$16,031	-	\$16,031	-	\$16,031
25003 Sheriff Patrol	2,267,304	18.830%	\$2,267,304	-	\$2,267,304	-	\$2,267,304
25004 Sheriff Corrections	3,484,988	28.943%	\$3,484,988	-	\$3,484,988	-	\$3,484,988
25007 Ben Clark Training Center	192,661	1.600%	\$192,661	-	\$192,661	-	\$192,661
25010 Sheriff Coroner	3,875	0.032%	\$3,875	-	\$3,875	-	\$3,875
37200-26001 Juvenile Hall	409,806	3.403%	\$409,806	-	\$409,806	-	\$409,806
26002 Probation	130,883	1.087%	\$130,883	-	\$130,883	=	\$130,883
27002 Fire Protection	1,222,313	10.151%	\$1,222,313	-	\$1,222,313	-	\$1,222,313
28001 Agricultural Commisioner	889	0.007%	\$889	-	\$889	=	\$889
20000-31301 Transportation	43,200	0.359%	\$43,200	-	\$43,200	-	\$43,200
41002 RUHS- Behavioral Health Treatment	1,066,668	8.859%	\$1,066,668	-	\$1,066,668	-	\$1,066,668
42001 RUHS- Public Health	368,272	3.059%	\$368,272	-	\$368,272	-	\$368,272
42006 Animal Control Services	1,007,644	8.369%	\$1,007,644	-	\$1,007,644	-	\$1,007,644
65730-51001 DPSS Administration	218,213	1.812%	\$218,213	-	\$218,213	-	\$218,213
54001 Veterans Services	13,164	0.109%	\$13,164	-	\$13,164	-	\$13,164
47200-72002 EDA-Custodial Services	10,223	0.085%	\$10,223	-	\$10,223	-	\$10,223
47210-72003 EDA-Maintenance Services	45,913	0.381%	\$45,913	-	\$45,913	-	\$45,913
47220-72004 EDA-Real Estate	44,357	0.368%	\$44,357	-	\$44,357	-	\$44,357
45300-73005 Fleet Services	461,316	3.831%	\$461,316	-	\$461,316	-	\$461,316
900101-915301 Various CSAs	142,017	1.179%	\$142,017	-	\$142,017	-	\$142,017
Subtotals	12,040,778	100.000%	\$12,040,778	-	\$12,040,778	-	\$12,040,778
Direct Billed					-		-
Total Full Functional Cost					\$12,040,778		\$12,040,778

Allocation Basis: Direct Building Cost



Date Printed: 6/21/2017

1 Building Depreciation Schedule 1.6.2

Detail Allocations - BA101 Banning CAC

	Allocation	Allocation			Department		
Department	Units	Percent	1st Allocation	Direct Billed	Allocation	2nd Allocation	Total
22001 District Attorney	3,841	18.500%	\$1,444	-	\$1,444	-	\$1,444
24001 Public Defender	847	4.080%	\$318	-	\$318	-	\$318
26002 Probation	3,777	18.192%	\$1,420	-	\$1,420	-	\$1,420
00 All Other	12,297	59.228%	\$4,623	-	\$4,623	-	\$4,623
Subtota	als 20,762	100.000%	\$7,806	-	\$7,806	-	\$7,806
Direct Bill	led				-		-
Total Full Functional Co	ost				\$7,806		\$7,806

Date Printed: 6/21/2017

1 Building Depreciation Schedule 1.6.3

Detail Allocations - BA170 Banning CAC West

	Allocation	Allocation			Department		
Department	Units	Percent	1st Allocation	Direct Billed	Allocation	2nd Allocation	Total
25003 Sheriff Patrol	5,836	43.979%	\$4,440	=	\$4,440	-	\$4,440
47210-72003 EDA-Maintenance Services	183	1.379%	\$139	-	\$139	-	\$139
00 All Other	7,251	54.642%	\$5,517	-	\$5,517	· -	\$5,517
Subtotals	13,270	100.000%	\$10,096	-	\$10,096	-	\$10,096
Direct Billed					-	•	-
Total Full Functional Cost					\$10,096	;	\$10,096

Date Printed: 6/21/2017

1 Building Depreciation Schedule 1.6.4

Detail Allocations - BL301 Blythe Sheriff Station/Jail

	Allocation	Allocation			Department		
Department	Units	Percent	1st Allocation	Direct Billed	Allocation	2nd Allocation	Total
25003 Sheriff Patrol	12,386	67.999%	\$39,007	-	\$39,007	-	\$39,007
25004 Sheriff Corrections	5,829	32.001%	\$18,357	-	\$18,357	· <u>-</u>	\$18,357
Subtotals	18,215	100.000%	\$57,364	-	\$57,364	-	\$57,364
Direct Billed					-		-
Total Full Functional Cost					\$57,364		\$57,364

Date Printed: 6/21/2017

1 Building Depreciation Schedule 1.6.5

Detail Allocations - BL316 Blythe CAC B

	Allocation	Allocation			Department		
Department	Units	Percent	1st Allocation	Direct Billed	Allocation	2nd Allocation	Total
22001 District Attorney	4,950	33.259%	\$28,495	-	\$28,495	-	\$28,495
24001 Public Defender	2,977	20.003%	\$17,137	-	\$17,137	-	\$17,137
26002 Probation	5,656	38.003%	\$32,559	-	\$32,559	-	\$32,559
00 All Other	1,300	8.735%	\$7,483	-	\$7,483	-	\$7,483
Subtotal	s 14,883	100.000%	\$85,674	-	\$85,674	-	\$85,674
Direct Bille	d				-		-
Total Full Functional Cos	st				\$85,674		\$85,674

Date Printed: 6/21/2017

1 Building Depreciation Schedule 1.6.6

Detail Allocations - BL317 Blythe CAC C

	Allocation	Allocation			Department		
Department	Units	Percent	1st Allocation	Direct Billed	Allocation	2nd Allocation	Total
10001 Board of Supervisors	721	5.567%	\$4,107	-	\$4,107	-	\$4,107
12002 County Clerk-Recorder	1,933	14.925%	\$11,011	-	\$11,011	=	\$11,011
23001 Riv Co Dep of Child Supt Svcs	1,695	13.088%	\$9,655	-	\$9,655	-	\$9,655
28001 Agricultural Commisioner	2,833	21.875%	\$16,137	-	\$16,137	-	\$16,137
42004 Environmental Health	1,340	10.347%	\$7,633	-	\$7,633	-	\$7,633
21050-52002 DCA-Local Initiative Program	101	0.780%	\$575	-	\$575	=	\$575
63001 Cooperative Extension	2,428	18.748%	\$13,830	-	\$13,830	-	\$13,830
47200-72002 EDA-Custodial Services	265	2.046%	\$1,510	-	\$1,510	-	\$1,510
47210-72003 EDA-Maintenance Services	1,214	9.374%	\$6,915	-	\$6,915	-	\$6,915
00 All Other	421	3.251%	\$2,398	-	\$2,398	-	\$2,398
Subtotals	12,951	100.000%	\$73,772	-	\$73,772	-	\$73,772
Direct Billed					-		-
Total Full Functional Cost					\$73,772		\$73,772

Date Printed: 6/21/2017

1 Building Depreciation Schedule 1.6.7

Detail Allocations - CB3108 Hadley's Warehouse

	Allocation	Allocation			Department		
Department	Units	Percent	1st Allocation	Direct Billed	Allocation	2nd Allocation	Total
22001 District Attorney	7,425	15.681%	\$6,542	-	\$6,542	-	\$6,542
00 All Other	39,925	84.319%	\$35,179	-	\$35,179	-	\$35,179
Subtotals	47,350	100.000%	\$41,721	-	\$41,721	-	\$41,721
Direct Billed					-		-
Total Full Functional Cost					\$41,721		\$41,721

Date Printed: 6/21/2017

1 Building Depreciation Schedule 1.6.8

Detail Allocations - CR403 Corona CAC

	Allocation	Allocation			Department		
Department	Units	Percent	1st Allocation	Direct Billed	Allocation	2nd Allocation	Total
24001 Public Defender	137	0.291%	\$26	=	\$26	=	\$26
25005 Sheriff Court Services	747	1.587%	\$140	-	\$140	-	\$140
26002 Probation	6,355	13.501%	\$1,190	-	\$1,190	-	\$1,190
42001 RUHS- Public Health	778	1.653%	\$146	-	\$146	-	\$146
00 All Other	39,052	82.968%	\$7,314	-	\$7,314	-	\$7,314
Subtotals	47,069	100.000%	\$8,816	-	\$8,816	-	\$8,816
Direct Billed					-		-
Total Full Functional Cost					\$8,816	i	\$8,816

Date Printed: 6/21/2017

1 Building Depreciation Schedule 1.6.9

Detail Allocations - HM602-603 Hemet CAC

	Allocation	Allocation			Department		
Department	Units	Percent	1st Allocation	Direct Billed	Allocation	2nd Allocation	Total
12001 Assessor	5,732	40.566%	\$1,654	-	\$1,654	-	\$1,654
23001 Riv Co Dep of Child Supt Svcs	1,339	9.476%	\$386	-	\$386	-	\$386
42001 RUHS- Public Health	948	6.709%	\$274	-	\$274	-	\$274
00 All Other	6,111	43.248%	\$1,763	-	\$1,763	-	\$1,763
Subtotals	14,130	100.000%	\$4,077	-	\$4,077	-	\$4,077
Direct Billed					-		-
Total Full Functional Cost					\$4,077		\$4,077

Date Printed: 6/21/2017

1 Building Depreciation Schedule 1.6.10

Detail Allocations - HM618 Hemet Service Center

	Allocation	Allocation			Department		
Department	Units	Percent	1st Allocation	Direct Billed	Allocation	2nd Allocation	Total
10001 Board of Supervisors	1,620	12.230%	\$6,856	-	\$6,856	-	\$6,856
47220-72004 EDA-Real Estate	10,547	79.624%	\$44,635	-	\$44,635	-	\$44,635
00 All Other	1,079	8.146%	\$4,566	-	\$4,566	-	\$4,566
Subtotals	13,246	100.000%	\$56,057	-	\$56,057	-	\$56,057
Direct Billed					-		-
Total Full Functional Cost					\$56,057		\$56,057

Allocation Basis: Rent is paid to EDA Real Estate. County department portion charged to EDA Real Estate except Bd of Sup.

Date Printed: 6/21/2017

1 Building Depreciation Schedule 1.6.11

Detail Allocations - IN707 Fair and Date Festival Maintenance/Livestock

	Allocation	Allocation			Department		
Department	Units	Percent	1st Allocation	Direct Billed	Allocation	2nd Allocation	Total
22200-19201 Fair And National Date Fest	39,082	74.727%	\$10,600	-	\$10,600	-	\$10,600
47200-72002 EDA-Custodial Services	4,272	8.168%	\$1,159	-	\$1,159	-	\$1,159
47210-72003 EDA-Maintenance Services	8,946	17.105%	\$2,426	-	\$2,426	-	\$2,426
Subtotals	52,300	100.000%	\$14,185	-	\$14,185	-	\$14,185
Direct Billed					-		-
Total Full Functional Cost					\$14,185		\$14,185

Date Printed: 6/21/2017

1 Building Depreciation Schedule 1.6.12

Detail Allocations - IN 735 44199 Monroe Street

	Allocation	Allocation			Department		
Department	Units	Percent	1st Allocation	Direct Billed	Allocation	2nd Allocation	Total
47220-72004 EDA-Real Estate	100,964	94.829%	\$308,389	-	\$308,389	-	\$308,389
00 All Other	5,505	5.171%	\$16,815	-	\$16,815	-	\$16,815
Subtotals	106,469	100.000%	\$325,204	-	\$325,204	-	\$325,204
Direct Billed					-		-
Total Full Functional Cost					\$325,204		\$325,204

Allocation Basis: Rent is paid to EDA Real Estate. County department portion changed to EDA Real Estate.

Date Printed: 6/21/2017

1 Building Depreciation Schedule 1.6.13

Detail Allocations - IN738 Vanir Arabia #1

	Allocation	Allocation			Department		
Department	Units	Percent	1st Allocation	Direct Billed	Allocation	2nd Allocation	Total
23001 Riv Co Dep of Child Supt Svcs	26,000	76.471%	\$111,324	-	\$111,324	-	\$111,324
42004 Environmental Health	8,000	23.529%	\$34,253	-	\$34,253	-	\$34,253
Subtotals	34,000	100.000%	\$145,577	-	\$145,577	-	\$145,577
Direct Billed					-		-
Total Full Functional Cost					\$145,577		\$145,577

Date Printed: 6/21/2017

1 Building Depreciation Schedule 1.6.14

Detail Allocations - IN781 Indio Law Building

		Allocation	Allocation			Department		
Department		Units	Percent	1st Allocation	Direct Billed	Allocation	2nd Allocation	Total
15001 County Counsel		1,668	1.787%	\$13,249	=	\$13,249	-	\$13,249
22001 District Attorney		55,873	59.860%	\$443,802	-	\$443,802	-	\$443,802
24001 Public Defender		27,622	29.593%	\$219,403	-	\$219,403	-	\$219,403
00 All Other		8,177	8.760%	\$64,950	-	\$64,950	-	\$64,950
	Subtotals	93,340	100.000%	\$741,404	=	\$741,404	-	\$741,404
	Direct Billed					-		-
Total Full Fun	ctional Cost					\$741,404		\$741,404

Date Printed: 6/21/2017

1 Building Depreciation Schedule 1.6.15

Detail Allocations - ME2004 Mecca Clinic

	Allocation	Allocation			Department		
Department	Units	Percent	1st Allocation	Direct Billed	Allocation	2nd Allocation	Total
41002 RUHS- Behavioral Health Treatment	1,297	5.756%	\$7,799	-	\$7,799	-	\$7,799
42001 RUHS- Public Health	4,574	20.300%	\$27,506	-	\$27,506	=	\$27,506
42007 RUHS- Ambulatory Care	11,120	49.352%	\$66,870	-	\$66,870	-	\$66,870
65730-51001 DPSS Administration	3,473	15.414%	\$20,885	-	\$20,885	-	\$20,885
00 All Other	2,068	9.178%	\$12,436	-	\$12,436	=	\$12,436
Subtotals	22,532	100.000%	\$135,496	-	\$135,496	-	\$135,496
Direct Billed					-		-
Total Full Functional Cost					\$135,496		\$135,496

Date Printed: 6/21/2017

1 Building Depreciation Schedule 1.6.16

Detail Allocations - ME2007 Mecca Library and Sheriff Station

	Allocation	Allocation			Department		
Department	Units	Percent	1st Allocation	Direct Billed	Allocation	2nd Allocation	Total
10001 Board of Supervisors	135	1.190%	\$1,364	-	\$1,364	-	\$1,364
21200-19007 EDA/County Free Library	5,943	52.384%	\$60,040	-	\$60,040	-	\$60,040
25003 Sheriff Patrol	4,052	35.716%	\$40,936	-	\$40,936	=	\$40,936
00 All Other	1,215	10.710%	\$12,275	-	\$12,275	-	\$12,275
Subtotals	11,345	100.000%	\$114,614	-	\$114,614	-	\$114,614
Direct Billed					-		-
Total Full Functional Cost					\$114,614		\$114,614

Date Printed: 6/21/2017

1 Building Depreciation Schedule 1.6.17

Detail Allocations - MU1301- 1306, MU1309, MU1311-1316

	Allocation	Allocation			Department		
Department	Units	Percent	1st Allocation	Direct Billed	Allocation	2nd Allocation	Total
25004 Sheriff Corrections	1,683,625	71.902%	\$1,683,625	-	\$1,683,625	-	\$1,683,625
37200-26001 Juvenile Hall	654,778	27.963%	\$654,778	-	\$654,778	-	\$654,778
45300-73005 Fleet Services	3,165	0.135%	\$3,165	-	\$3,165	-	\$3,165
Subtotals	2,341,568	100.000%	\$2,341,568	_	\$2,341,568	-	\$2,341,568
Direct Billed					-		-
Total Full Functional Cost					\$2,341,568	i	\$2,341,568

Allocation Basis: Building Depreciation Per Department based on Square Footage Per Department

Date Printed: 6/21/2017

1 Building Depreciation Schedule 1.6.18

Detail Allocations - MU1307

		Allocation	Allocation			Department		
Department		Units	Percent	1st Allocation	Direct Billed	Allocation	2nd Allocation	Total
25004 Sheriff Corrections		248,923	78.498%	\$85,887	-	\$85,887	-	\$85,887
37200-26001 Juvenile Hall		62,262	19.634%	\$21,482	-	\$21,482	=	\$21,482
20000-31301 Transportation		3,780	1.192%	\$1,304	-	\$1,304	-	\$1,304
45300-73005 Fleet Services		2,144	0.676%	\$740	-	\$740	=	\$740
	Subtotals	317,109	100.000%	\$109,413	-	\$109,413	-	\$109,413
Di	rect Billed					-		_
Total Full Functi	ional Cost					\$109,413		\$109,413

Allocation Basis: Building Depreciation per Department based on Square Footage per Department

Date Printed: 6/21/2017

1 Building Depreciation Schedule 1.6.19

Detail Allocations - MU1319 French Valley Fire Station

	Allocation	Allocation			Department		
Department	Units	Percent	1st Allocation	Direct Billed	Allocation	2nd Allocation	Total
22100-19107 County Airports	100	1.351%	\$235	-	\$235	-	\$235
27002 Fire Protection	7,300	98.649%	\$17,159	-	\$17,159	-	\$17,159
Subtotals	7,400	100.000%	\$17,394	-	\$17,394	-	\$17,394
Direct Billed					-		-
Total Full Functional Cost					\$17,394		\$17,394

Date Printed: 6/21/2017

1 Building Depreciation Schedule 1.6.20

Detail Allocations - MU1326 French Valley Airport

		Allocation	Allocation			Department		
Department		Units	Percent	1st Allocation	Direct Billed	Allocation	2nd Allocation	Total
10001 Board of Supervisors		3,183	25.472%	-	-			-
22100-19107 County Airports		442	3.537%	-	-			-
31401 Code Enforcement		3,258	26.072%	-	-			-
00 All Other		5,613	44.918%	-	-			-
	Subtotals	12,496	100.000%	-	-			
	Direct Billed						-	-
Total Full Fur	nctional Cost						-	-

Date Printed: 6/21/2017

1 Building Depreciation Schedule 1.6.21

Detail Allocations - PR 808

	Allocation	Allocation			Department		
Department	Units	Percent	1st Allocation	Direct Billed	Allocation	2nd Allocation	Total
25010 Sheriff Coroner	29,350	79.999%	\$105,310	-	\$105,310	-	\$105,310
25011 Sheriff -Public Administrator	7,338	20.001%	\$26,329	-	\$26,329	-	\$26,329
Subtotals	36,688	100.000%	\$131,639	-	\$131,639	-	\$131,639
Direct Billed					-		-
Total Full Functional Cost					\$131,639		\$131,639

Date Printed: 6/21/2017

1 Building Depreciation Schedule 1.6.22

Detail Allocations - PR831 Mead Valley Community Center

	Allocation	Allocation			Department		
Department	Units	Percent	1st Allocation	Direct Billed	Allocation	2nd Allocation	Total
31401 Code Enforcement	335	0.759%	\$3,312	-	\$3,312	-	\$3,312
65730-51001 DPSS Administration	7,023	15.912%	\$69,440	-	\$69,440	-	\$69,440
00 All Other	36,778	83.329%	\$363,645	-	\$363,645	-	\$363,645
Subtotals	44,136	100.000%	\$436,398	-	\$436,398	-	\$436,398
Direct Billed					-		-
Total Full Functional Cost					\$436,398	1	\$436,398

Date Printed: 6/21/2017

1 Building Depreciation Schedule 1.6.23

Detail Allocations - RV 901 Riverside Historical Courthouse

	Allocation	Allocation			Department		
Department	Units	Percent	1st Allocation	Direct Billed	Allocation	2nd Allocation	Total
25005 Sheriff Court Services	617	0.449%	\$3,589	-	\$3,589	-	\$3,589
00 All Other	136,724	99.551%	\$795,299	-	\$795,299	-	\$795,299
Subtotals	137,341	100.000%	\$798,888	-	\$798,888	-	\$798,888
Direct Billed					-		-
Total Full Functional Cost					\$798,888		\$798,888

Date Printed: 6/21/2017

1 Building Depreciation Schedule 1.6.24

Detail Allocations - RV 904 Riverside Criminal Justice Building

	Allocation	Allocation			Department		
Department	Units	Percent	1st Allocation	Direct Billed	Allocation	2nd Allocation	Total
25001 Sheriff Administration	23,356	32.880%	\$6,346	-	\$6,346	-	\$6,346
25002 Sheriff Support	25,768	36.276%	\$7,002	-	\$7,002	=	\$7,002
25003 Sheriff Patrol	5,033	7.085%	\$1,368	-	\$1,368	-	\$1,368
25004 Sheriff Corrections	6,429	9.051%	\$1,747	-	\$1,747	-	\$1,747
25005 Sheriff Court Services	9,602	13.517%	\$2,609	-	\$2,609	-	\$2,609
00 All Other	846	1.191%	\$230	-	\$230	=	\$230
Subtotals	71,034	100.000%	\$19,301	-	\$19,301	-	\$19,301
Direct Billed					-		-
Total Full Functional Cost					\$19,301		\$19,301

Allocation Basis: Cost per Department

Date Printed: 6/21/2017

1 Building Depreciation Schedule 1.6.25

Detail Allocations - RV 905 Riverside CAC

	Allocation	Allocation			Department		
Department	Units	Percent	1st Allocation	Direct Billed	Allocation	2nd Allocation	Total
13001 Auditor-Controller	78,418	18.730%	\$78,418	-	\$78,418	-	\$78,418
13002 Audits and Specialized Accounting	242	0.058%	\$242	-	\$242	-	\$242
13003 Payroll	19,063	4.553%	\$19,063	-	\$19,063	-	\$19,063
11301 Human Resources	162,235	38.750%	\$162,235	-	\$162,235	-	\$162,235
10002 Assessment Appeals Board	240	0.057%	\$240	-	\$240	-	\$240
12001 Assessor	137,733	32.898%	\$137,733	-	\$137,733	-	\$137,733
12002 County Clerk-Recorder	409	0.098%	\$409	-	\$409	-	\$409
33600-12004 CREST	66	0.016%	\$66	-	\$66	-	\$66
14001 Treasurer-Tax Collector	9,334	2.229%	\$9,334	-	\$9,334	-	\$9,334
25006 CAC Security	60	0.014%	\$60	-	\$60	-	\$60
27002 Fire Protection	754	0.180%	\$754	-	\$754	-	\$754
28001 Agricultural Commisioner	502	0.120%	\$502	-	\$502	-	\$502
20200-31002 TLMA Administrative Services	1,225	0.293%	\$1,225	-	\$1,225	-	\$1,225
20200-31003 Consolidated Counter Services	407	0.097%	\$407	-	\$407	-	\$407
20250-31101 Building & Safety	965	0.230%	\$965	-	\$965	-	\$965
31201 Planning	794	0.190%	\$794	-	\$794	-	\$794
20000-31301 Transportation	885	0.211%	\$885	-	\$885	-	\$885
20260-31302 Surveyor	357	0.085%	\$357	-	\$357	-	\$357
31401 Code Enforcement	443	0.106%	\$443	-	\$443	-	\$443
47210-72003 EDA-Maintenance Services	638	0.152%	\$638	-	\$638	-	\$638
45500-74001 Information Technology	1,331	0.318%	\$1,331	-	\$1,331	-	\$1,331
00 All Other	2,571	0.614%	\$2,571	-	\$2,571	-	\$2,571
Subtotals	418,672	100.000%	\$418,672	-	\$418,672	=	\$418,672
Direct Billed					-		-
Total Full Functional Cost					\$418,672		\$418,672

Allocation Basis: Direct Building Use Cost per department

Date Printed: 6/21/2017

1 Building Depreciation Schedule 1.6.26

Detail Allocations - RV 908-911 Communications Center

	Allocation	Allocation			Department		
Department	Units	Percent	1st Allocation	Direct Billed	Allocation	2nd Allocation	Total
25002 Sheriff Support	14,155	42.515%	\$85,888	-	\$85,888	-	\$85,888
45520-74006 RCIT Communications Solutions	18,627	55.947%	\$113,022	-	\$113,022	-	\$113,022
00 All Other	512	1.538%	\$3,107	-	\$3,107	-	\$3,107
Subtotals	33,294	100.000%	\$202,017	-	\$202,017	-	\$202,017
Direct Billed					-		-
Total Full Functional Cost					\$202,017		\$202,017

Date Printed: 6/21/2017

1 Building Depreciation Schedule 1.6.27

Detail Allocations - RV917 DPSS Client Services

	Allocation	Allocation			Department		
Department	Units	Percent	1st Allocation	Direct Billed	Allocation	2nd Allocation	Total
24001 Public Defender	22,645	26.312%	\$34,643	-	\$34,643	-	\$34,643
65730-51001 DPSS Administration	63,420	73.688%	\$97,023	-	\$97,023	-	\$97,023
Subtotals	86,065	100.000%	\$131,666	-	\$131,666	-	\$131,666
Direct Billed					-		-
Total Full Functional Cost					\$131,666		\$131,666

Allocation Basis: Direct Building Use Cost per Department

Date Printed: 6/21/2017

1 Building Depreciation Schedule 1.6.28

Detail Allocations - RV919 9990 County Farm Road

	Allocation	Allocation			Department		
Department	Units	Percent	1st Allocation	Direct Billed	Allocation	2nd Allocation	Total
41002 RUHS- Behavioral Health Treatment	12,819	25.000%	\$37,083	-	\$37,083	-	\$37,083
40050-43001 RUHS - Medical Center	38,458	75.000%	\$111,252	-	\$111,252	-	\$111,252
Subtotals	51,277	100.000%	\$148,335	-	\$148,335	-	\$148,335
Direct Billed					-		-
Total Full Functional Cost					\$148,335		\$148,335

Allocation Basis: Direct Building Use Cost per Department

Date Printed: 6/21/2017

1 Building Depreciation Schedule 1.6.29

Detail Allocations - RV 922 Riverside Health Administration

	Allocation	Allocation			Department		
Department	Units	Percent	1st Allocation	Direct Billed	Allocation	2nd Allocation	Total
42001 RUHS- Public Health	54,626	65.218%	\$68,344	-	\$68,344	-	\$68,344
42004 Environmental Health	23,097	27.576%	\$28,897	-	\$28,897	·	\$28,897
00 All Other	6,036	7.206%	\$7,552	-	\$7,552	-	\$7,552
Subtotals	83,759	100.000%	\$104,793	-	\$104,793	-	\$104,793
Direct Billed					-		-
Total Full Functional Cost					\$104,793		\$104,793

Date Printed: 6/21/2017

1 Building Depreciation Schedule 1.6.30

Detail Allocations - RV 924 Riverside Central Plant

	Allocation	Allocation			Department		
Department	Units	Percent	1st Allocation	Direct Billed	Allocation	2nd Allocation	Total
24001 Public Defender	22,645	7.056%	\$12,702	-	\$12,702	-	\$12,702
41002 RUHS- Behavioral Health Treatment	33,002	10.283%	\$18,511	=	\$18,511	=	\$18,511
42001 RUHS- Public Health	54,626	17.021%	\$30,641	-	\$30,641	-	\$30,641
42004 Environmental Health	23,097	7.197%	\$12,956	-	\$12,956	-	\$12,956
40050-43001 RUHS - Medical Center	38,458	11.983%	\$21,572	-	\$21,572	-	\$21,572
65730-51001 DPSS Administration	138,420	43.131%	\$77,642	-	\$77,642	-	\$77,642
47210-72003 EDA-Maintenance Services	3,866	1.205%	\$2,169	-	\$2,169	-	\$2,169
45300-73005 Fleet Services	568	0.177%	\$319	-	\$319	-	\$319
45500-74001 Information Technology	210	0.065%	\$118	-	\$118	-	\$118
00 All Other	6,035	1.880%	\$3,385	-	\$3,385	-	\$3,385
Subtotals	320,927	100.000%	\$180,014	=	\$180,014	-	\$180,014
Direct Billed					-		-
Total Full Functional Cost					\$180,014		\$180,014

Date Printed: 6/21/2017

1 Building Depreciation Schedule 1.6.31

Detail Allocations - RV 925 Riverside Facilities Management

	Allocation	Allocation			Department		
Department	Units	Percent	1st Allocation	Direct Billed	Allocation	2nd Allocation	Total
72001 EDA FM - Admin	11,738	36.409%	\$15,299	-	\$15,299	-	\$15,299
21100-19001 AgencyAdministration	3,644	11.303%	\$4,749	=	\$4,749	=	\$4,749
21550-19003 Workforce Development	2,891	8.967%	\$3,768	-	\$3,768	-	\$3,768
21200-19007 EDA/County Free Library	285	0.884%	\$371	-	\$371	-	\$371
22100-19107 County Airports	783	2.429%	\$1,021	-	\$1,021	-	\$1,021
22200-19201 Fair And National Date Fest	441	1.368%	\$575	-	\$575	-	\$575
19301 Edward Dean Museum	181	0.561%	\$236	-	\$236	-	\$236
900101-915301 Various CSAs	608	1.886%	\$792	=	\$792	=	\$792
00 All Other	11,668	36.192%	\$15,208	-	\$15,208	-	\$15,208
Subtotals	32,239	100.000%	\$42,019	-	\$42,019	-	\$42,019
Direct Billed					-		-
Total Full Functional Cost					\$42,019		\$42,019

Date Printed: 6/21/2017

1 Building Depreciation Schedule 1.6.32

Detail Allocations - RV927 Riverside Health Clinic

	Allocation	Allocation			Department		
Department	Units	Percent	1st Allocation	Direct Billed	Allocation	2nd Allocation	Total
42001 RUHS- Public Health	8,611	39.466%	\$27,827	=	\$27,827	-	\$27,827
40050-43001 RUHS - Medical Center	620	2.842%	\$2,004	-	\$2,004	. <u>-</u>	\$2,004
00 All Other	12,588	57.693%	\$40,679	-	\$40,679	-	\$40,679
Subtotals	21,819	100.000%	\$70,510	-	\$70,510	-	\$70,510
Direct Billed					-		-
Total Full Functional Cost					\$70,510	1	\$70,510

Date Printed: 6/21/2017

1 Building Depreciation Schedule 1.6.33

Detail Allocations - RV 990 3021 Franklin Avenue

	Allocation	Allocation			Department		
Department	Units	Percent	1st Allocation	Direct Billed	Allocation	2nd Allocation	Total
21200-19007 EDA/County Free Library	15,040	13.148%	\$15,040	=	\$15,040	-	\$15,040
26002 Probation	37,298	32.606%	\$37,298	-	\$37,298	-	\$37,298
65730-51001 DPSS Administration	10,757	9.404%	\$10,757	-	\$10,757	-	\$10,757
00 All Other	51,295	44.842%	\$51,295	-	\$51,295	-	\$51,295
Subtotals	114,390	100.000%	\$114,390	=	\$114,390	-	\$114,390
Direct Billed					-		-
Total Full Functional Cost					\$114,390		\$114,390

Allocation Basis: Direct Building Cost per Department

Date Printed: 6/21/2017

1 Building Depreciation Schedule 1.6.34

Detail Allocations - RV 995 5950 Wilderness Avenue

	Allocation	Allocation			Department		
Department	Units	Percent	1st Allocation	Direct Billed	Allocation	2nd Allocation	Total
45100-12003 Records Mgmt & Archives Program	22,325	45.836%	\$33,509	-	\$33,509	-	\$33,509
00 All Other	26,381	54.164%	\$39,596	-	\$39,596	-	\$39,596
Subtotals	48,706	100.000%	\$73,105	-	\$73,105	-	\$73,105
Direct Billed					-		-
Total Full Functional Cost					\$73,105		\$73,105

Date Printed: 6/21/2017

1 Building Depreciation Schedule 1.6.35

Detail Allocations - RV 996 4075 Main Street

		Allocation	Allocation			Department		
	Department	Units	Percent	1st Allocation	Direct Billed	Allocation	2nd Allocation	Total
00 All Other		74,552	100.000%	\$190,000	-	\$190,000	-	\$190,000
	Subtotals	74,552	100.000%	\$190,000	-	\$190,000	-	\$190,000
	Direct Billed					-		-
	Total Full Functional Cost					\$190,000		\$190,000

Date Printed: 6/21/2017

1 Building Depreciation Schedule 1.6.36

Detail Allocations - RV1001 Bankruptcy Court

	Allocation	Allocation			Department		
Department	Units	Percent	1st Allocation	Direct Billed	Allocation	2nd Allocation	Total
47210-72003 EDA-Maintenance Services	175	0.206%	\$624	-	\$624	-	\$624
00 All Other	84,571	99.794%	\$301,407	-	\$301,407	-	\$301,407
Subtotals	84,746	100.000%	\$302,031	-	\$302,031	-	\$302,031
Direct Billed					-		-
Total Full Functional Cost					\$302,031		\$302,031

Date Printed: 6/21/2017

1 Building Depreciation Schedule 1.6.37

Detail Allocations - RV1005 Riverside CAC Annex

	Allocation	Allocation			Department		
Department	Units	Percent	1st Allocation	Direct Billed	Allocation	2nd Allocation	Total
11001 County Executive Office	19,270	18.158%	\$115,230	-	\$115,230	-	\$115,230
10001 Board of Supervisors	43,146	40.657%	\$258,002	-	\$258,002	=	\$258,002
25006 CAC Security	713	0.672%	\$4,264	-	\$4,264	-	\$4,264
20200-31002 TLMA Administrative Services	302	0.285%	\$1,806	-	\$1,806	-	\$1,806
47200-72002 EDA-Custodial Services	102	0.096%	\$610	-	\$610	-	\$610
47210-72003 EDA-Maintenance Services	9,031	8.510%	\$54,003	-	\$54,003	=	\$54,003
45500-74001 Information Technology	240	0.226%	\$1,435	-	\$1,435	-	\$1,435
00 All Other	33,318	31.396%	\$199,233	-	\$199,233	-	\$199,233
Subtotals	106,122	100.000%	\$634,582	-	\$634,582	-	\$634,582
Direct Billed					-		-
Total Full Functional Cost					\$634,582		\$634,582

Date Printed: 6/21/2017

1 Building Depreciation Schedule 1.6.38

Detail Allocations - RV1019 Riverside EDA-FM Maintenance

	Allocation	Allocation			Department		
Department	Units	Percent	1st Allocation	Direct Billed	Allocation	2nd Allocation	Total
47210-72003 EDA-Maintenance Services	14,091	79.592%	\$36,250	-	\$36,250	-	\$36,250
900101-915301 Various CSAs	3,613	20.408%	\$9,295	-	\$9,295	-	\$9,295
Subtotals	17,704	100.000%	\$45,545	-	\$45,545	-	\$45,545
Direct Billed					-		-
Total Full Functional Cost					\$45,545		\$45,545

Date Printed: 6/21/2017

1 Building Depreciation Schedule 1.6.39

Detail Allocations - RV 1044 Riverside Centre #A

	Allocation	Allocation			Department		
Department	Units	Percent	1st Allocation	Direct Billed	Allocation	2nd Allocation	Total
47220-72004 EDA-Real Estate	40,569	27.835%	\$265,367	-	\$265,367	-	\$265,367
00 All Other	105,179	72.165%	\$687,988	-	\$687,988	-	\$687,988
Subtotals	145,748	100.000%	\$953,355	-	\$953,355	-	\$953,355
Direct Billed					-		-
Total Full Functional Cost					\$953,355		\$953,355

Allocation Basis: Rent is paid to EDA Real Estate. County portion charged to EDA Real Estate.

Date Printed: 6/21/2017

1 Building Depreciation Schedule 1.6.40

Detail Allocations - RV 1045-1046 Riverside Centre #B-C

	Allocation	Allocation			Department		
Department	Units	Percent	1st Allocation	Direct Billed	Allocation	2nd Allocation	Total
47220-72004 EDA-Real Estate	11,183	50.987%	\$73,031	-	\$73,031	-	\$73,031
00 All Other	10,750	49.013%	\$70,204	-	\$70,204	-	\$70,204
Subtotals	21,933	100.000%	\$143,235	-	\$143,235	-	\$143,235
Direct Billed					-		-
Total Full Functional Cost					\$143,235		\$143,235

Date Printed: 6/21/2017

1 Building Depreciation Schedule 1.6.41

Detail Allocations - RV1058 + RV1065 Riverside Law Building

	Allocation	Allocation			Department		
Department	Units	Percent	1st Allocation	Direct Billed	Allocation	2nd Allocation	Total
15001 County Counsel	38,109	10.278%	\$264,771	-	\$264,771	-	\$264,771
22001 District Attorney	294,555	79.443%	\$2,046,487	-	\$2,046,487	· -	\$2,046,487
26007 Administration & Support	38,109	10.278%	\$264,771	-	\$264,771	-	\$264,771
Subtotals	370,773	100.000%	\$2,576,029	-	\$2,576,029	-	\$2,576,029
Direct Billed					-		-
Total Full Functional Cost					\$2,576,029)	\$2,576,029

Date Printed: 6/21/2017

1 Building Depreciation Schedule 1.6.42

Detail Allocations - RV 1066 Gateway Office Building

	Allocation	Allocation			Department		
Department	Units	Percent	1st Allocation	Direct Billed	Allocation	2nd Allocation	Total
47220-72004 EDA-Real Estate	103,000	100.000%	\$395,324	-	\$395,324	-	\$395,324
Subtotals	103,000	100.000%	\$395,324	-	\$395,324	-	\$395,324
Direct Billed					-		-
Total Full Functional Cost					\$395,324		\$395,324

Allocation Basis: Rent is paid to EDA Real Estate. County Department portion charged to EDA Real Estate.

Date Printed: 6/21/2017

1 Building Depreciation Schedule 1.6.43

Detail Allocations - RV1078 Riverside County Innovation Center

	Allocation	Allocation			Department		
Department	Units	Percent	1st Allocation	Direct Billed	Allocation	2nd Allocation	Total
45500-74001 Information Technology	128,951	89.751%	\$1,112,122	-	\$1,112,122	-	\$1,112,122
00 All Other	14,725	10.249%	\$126,994	-	\$126,994	-	\$126,994
Subtotals	143,676	100.000%	\$1,239,116	-	\$1,239,116	-	\$1,239,116
Direct Billed					-		-
Total Full Functional Cost					\$1,239,116		\$1,239,116

Date Printed: 6/21/2017

1 Building Depreciation Schedule 1.6.44

Detail Allocations - SJ1403 San Jacinto Valley Animal Shelter Bldg. A

	Allocation	Allocation			Department		
Department	Units	Percent	1st Allocation	Direct Billed	Allocation	2nd Allocation	Total
31401 Code Enforcement	4,733	23.834%	\$35,446	-	\$35,446	-	\$35,446
42006 Animal Control Services	14,964	75.355%	\$112,069	-	\$112,069	-	\$112,069
47210-72003 EDA-Maintenance Services	161	0.811%	\$1,206	-	\$1,206	-	\$1,206
Subtotals	19,858	100.000%	\$148,721	-	\$148,721	-	\$148,721
Direct Billed					-		-
Total Full Functional Cost					\$148,721		\$148,721

Date Printed: 6/21/2017

1 Building Depreciation Schedule 1.6.45

Detail Allocations - TM1501-1503 Temecula CAC

	Allocation	Allocation			Department		
Department	Units	Percent	1st Allocation	Direct Billed	Allocation	2nd Allocation	Total
12001 Assessor	6,905	19.289%	\$17,364	-	\$17,364	-	\$17,364
26002 Probation	3,909	10.920%	\$9,830	-	\$9,830	-	\$9,830
41002 RUHS- Behavioral Health Treatment	5,149	14.383%	\$12,948	-	\$12,948	-	\$12,948
42001 RUHS- Public Health	7,652	21.375%	\$19,242	-	\$19,242	-	\$19,242
47210-72003 EDA-Maintenance Services	2,691	7.517%	\$6,767	-	\$6,767	-	\$6,767
45500-74001 Information Technology	614	1.715%	\$1,544	-	\$1,544	-	\$1,544
00 All Other	8,878	24.800%	\$22,325	-	\$22,325	-	\$22,325
Subtotals	35,798	100.000%	\$90,019	-	\$90,019	-	\$90,019
Direct Billed					-		-
Total Full Functional Cost					\$90,019		\$90,019

Date Printed: 6/21/2017

1 Building Depreciation Schedule 1.7

Summary of Allocated Costs

Department	Total	Bldgs Direct	BA101 Banning CAC	BA170 Banning CAC West	BL301 Blythe Sheriff Station/Jail	BL316 Blythe CAC B	BL317 Blythe CAC C
11001 County Executive Office	\$115,230	-	-	-	-	-	-
13001 Auditor-Controller	\$78,418	-	-	-	-	-	-
13002 Audits and Specialized Accounting	\$242	-	-	-	-	-	-
13003 Payroll	\$19,063	-	-	-	-	-	-
15001 County Counsel	\$279,991	\$1,971	-	-	-	-	-
11301 Human Resources	\$162,235	-	-	-	-	-	-
72001 EDA FM - Admin	\$32,970	\$17,671	-	-	-	-	-
72007 EDA Parking	\$543,972	\$543,972	-	-	-	-	-
Subtotal for CSD	\$1,232,120	\$563,614	-	-	-	-	-
10001 Board of Supervisors	\$270,329	-	-	-	-	-	\$4,107
10002 Assessment Appeals Board	\$240	-	-	-	-	-	-
12001 Assessor	\$313,924	\$157,174	-	-	-	-	-
12002 County Clerk-Recorder	\$11,420	-	-	-	-	-	\$11,011
45100-12003 Records Mgmt & Archives Program	\$33,509	-	-	-	-	-	-
33600-12004 CREST	\$66	-	-	-	-	-	-
14001 Treasurer-Tax Collector	\$9,334	-	-	-	-	-	-
21100-19001 AgencyAdministration	\$4,749	-	-	-	-	-	-
21550-19003 Workforce Development	\$3,768	-	-	-	-	-	-
21200-19007 EDA/County Free Library	\$75,451	-	-	-	-	-	-
22100-19107 County Airports	\$1,256	-	-	-	-	-	-
22200-19201 Fair And National Date Fest	\$140,584	\$129,409	-	-	-	-	-
19301 Edward Dean Museum	\$236	-	-	-	-	-	-
22001 District Attorney	\$2,567,614	\$40,844	\$1,444	-	-	\$28,495	-
23001 Riv Co Dep of Child Supt Svcs	\$121,365	-	-	-	-	-	\$9,655
24001 Public Defender	\$300,260	\$16,031	\$318	-	-	\$17,137	-

Date Printed: 6/21/2017

1 Building Depreciation Schedule 1.7

. , ,			BA101	BA170 Banning CAC	BL301 Blythe Sheriff	BL316 Blythe	BL317 Blythe
Department	Total	Bldgs Direct	Banning CAC	West	Station/Jail	CAC B	CAC C
25001 Sheriff Administration	\$6,346	-	-	-	-	-	-
25002 Sheriff Support	\$92,889	-	-	-	-	-	-
25003 Sheriff Patrol	\$2,353,054	\$2,267,304	-	\$4,440	\$39,007	-	-
25004 Sheriff Corrections	\$5,274,604	\$3,484,988	-	-	\$18,357	-	-
25005 Sheriff Court Services	\$6,338	-	-	=	-	-	=
25006 CAC Security	\$4,324	-	-	-	-	-	-
25007 Ben Clark Training Center	\$192,661	\$192,661	-	-	-	-	-
25010 Sheriff Coroner	\$109,185	\$3,875	-	-	-	-	-
25011 Sheriff -Public Administrator	\$26,329	-	-	-	-	-	-
37200-26001 Juvenile Hall	\$1,086,066	\$409,806	-	-	-	-	=
26002 Probation	\$213,180	\$130,883	\$1,420	-	-	\$32,559	-
26007 Administration & Support	\$264,771	-	-	-	-	-	-
27002 Fire Protection	\$1,240,226	\$1,222,313	-	-	-	-	-
28001 Agricultural Commisioner	\$17,528	\$889	-	-	-	-	\$16,137
20200-31002 TLMA Administrative Services	\$3,031	-	-	-	-	-	-
20200-31003 Consolidated Counter Services	\$407	-	-	-	-	-	-
20250-31101 Building & Safety	\$965	-	-	=	-	-	=
31201 Planning	\$794	-	-	=	-	-	=
20000-31301 Transportation	\$45,389	\$43,200	-	=	-	-	=
20260-31302 Surveyor	\$357	-	-	-	-	-	-
31401 Code Enforcement	\$39,202	-	-	-	-	-	-
41002 RUHS- Behavioral Health Treatment	\$1,143,010	\$1,066,668	-	-	-	-	-
42001 RUHS- Public Health	\$542,251	\$368,272	-	-	-	-	-
42004 Environmental Health	\$83,739	-	-	-	-	-	\$7,633
42006 Animal Control Services	\$1,119,713	\$1,007,644	-	-	-	-	-
42007 RUHS- Ambulatory Care	\$66,870	-	-	-	-	-	-
40050-43001 RUHS - Medical Center	\$134,827	-	-	-	-	-	-
65730-51001 DPSS Administration	\$493,960	\$218,213	-	-	-	-	-
21050-52002 DCA-Local Initiative Program	\$575	-	-	-	-	-	\$575
54001 Veterans Services	\$13,164	\$13,164	-	-	-	-	-

Date Printed: 6/21/2017

1 Building Depreciation Schedule 1.7

			BA101	BA170 Banning CAC	BL301 Blythe Sheriff	BL316 Blythe	BL317 Blythe
Department	Total	Bldgs Direct	Banning CAC	West	Station/Jail	CAC B	CAC C
63001 Cooperative Extension	\$13,830	-	-	-	-	-	\$13,830
47200-72002 EDA-Custodial Services	\$13,501	\$10,223	-	-	-	-	\$1,510
47210-72003 EDA-Maintenance Services	\$157,050	\$45,913	-	\$139	-	-	\$6,915
47220-72004 EDA-Real Estate	\$1,131,103	\$44,357	-	-	-	-	-
45300-73005 Fleet Services	\$465,539	\$461,316	-	-	-	-	-
45500-74001 Information Technology	\$1,116,550	-	-	-	-	-	-
45520-74006 RCIT Communications Solutions	\$113,022	-	-	-	-	-	-
900101-915301 Various CSAs	\$152,104	\$142,017	-	-	-	-	-
00 All Other	\$3,096,038	-	\$4,623	\$5,517	-	\$7,483	\$2,398
Totals	\$25,920,720	\$12,040,778	\$7,806	\$10,096	\$57,364	\$85,674	\$73,772
Direct Billed	-	-	-	-	-	-	-
Total Full Functional Cost	\$25,920,720	\$12,040,778	\$7,806	\$10,096	\$57,364	\$85,674	\$73,772
Less Direct Billed	-	-	-	-	-	-	-
Less CSD Amounts	(\$1,232,120)	(\$563,614)	-	-	-	-	-
Total Receiving Department Allocation	\$24,688,600	\$11,477,164	\$7,806	\$10,096	\$57,364	\$85,674	\$73,772

Date Printed: 6/21/2017

1 Building Depreciation Schedule 1.7

Califfication Cools (Collination)		CB3108 Hadley's	CR403 Corona	HM602-603	HM618 Homet	IN707 Fair and Date Festival Maintenance/Li	IN 735 44199
Department	Total	Warehouse	CAC	Hemet CAC	Service Center		Monroe Street
11001 County Executive Office	\$115,230			-	-	-	-
13001 Auditor-Controller	\$78,418			-	-	-	-
13002 Audits and Specialized Accounting	\$242			-	-	-	-
13003 Payroll	\$19,063			-	-	-	-
15001 County Counsel	\$279,991			-	-	-	-
11301 Human Resources	\$162,235			-	-	-	-
72001 EDA FM - Admin	\$32,970			-	-	-	-
72007 EDA Parking	\$543,972		.	-	-	=	-
Subtotal for CSD	\$1,232,120			-	-	-	-
10001 Board of Supervisors	\$270,329		. <u>.</u>	_	\$6,856	_	_
10002 Assessment Appeals Board	\$240			_	-	_	-
12001 Assessor	\$313,924			\$1,654	-		-
12002 County Clerk-Recorder	\$11,420		<u> </u>	-	-	-	-
45100-12003 Records Mgmt & Archives Program	\$33,509		- <u>-</u>	-	-	-	-
33600-12004 CREST	\$66		- <u>-</u>	_	_	-	-
14001 Treasurer-Tax Collector	\$9,334			_	_	-	-
21100-19001 AgencyAdministration	\$4,749			-	-	-	-
21550-19003 Workforce Development	\$3,768			-	-	-	-
21200-19007 EDA/County Free Library	\$75,451			-	-	-	-
22100-19107 County Airports	\$1,256			-	-	-	-
22200-19201 Fair And National Date Fest	\$140,584			-	-	\$10,600	-
19301 Edward Dean Museum	\$236			-	-	-	-
22001 District Attorney	\$2,567,614	\$6,542	2 -	-	-	-	-
23001 Riv Co Dep of Child Supt Svcs	\$121,365			\$386	-	-	-

Date Printed: 6/21/2017

1 Building Depreciation Schedule 1.7

Department	Total	CB3108 Hadley's Warehouse	CR403 Corona CAC	HM602-603 Hemet CAC	HM618 Hemet Service Center	IN707 Fair and Date Festival Maintenance/Li vestock	IN 735 44199 Monroe Street
24001 Public Defender	\$300,260		- \$26			-	-
25001 Sheriff Administration	\$6,346					-	-
25002 Sheriff Support	\$92,889					-	-
25003 Sheriff Patrol	\$2,353,054					-	-
25004 Sheriff Corrections	\$5,274,604				-	-	-
25005 Sheriff Court Services	\$6,338		- \$140			-	-
25006 CAC Security	\$4,324					-	-
25007 Ben Clark Training Center	\$192,661					-	-
25010 Sheriff Coroner	\$109,185					-	-
25011 Sheriff -Public Administrator	\$26,329					-	-
37200-26001 Juvenile Hall	\$1,086,066					-	-
26002 Probation	\$213,180		- \$1,190			-	-
26007 Administration & Support	\$264,771					-	-
27002 Fire Protection	\$1,240,226					-	-
28001 Agricultural Commisioner	\$17,528					-	-
20200-31002 TLMA Administrative Services	\$3,031					-	-
20200-31003 Consolidated Counter Services	\$407					-	-
20250-31101 Building & Safety	\$965					-	-
31201 Planning	\$794					-	-
20000-31301 Transportation	\$45,389					-	-
20260-31302 Surveyor	\$357					-	-
31401 Code Enforcement	\$39,202					-	-
41002 RUHS- Behavioral Health Treatment	\$1,143,010					-	-
42001 RUHS- Public Health	\$542,251		- \$146	\$274		-	-
42004 Environmental Health	\$83,739					-	-
42006 Animal Control Services	\$1,119,713					-	-
42007 RUHS- Ambulatory Care	\$66,870					-	-
40050-43001 RUHS - Medical Center	\$134,827				-	-	-
65730-51001 DPSS Administration	\$493,960				-	-	-
21050-52002 DCA-Local Initiative Program	\$575				-	-	-



Date Printed: 6/21/2017

1 Building Depreciation Schedule 1.7

Department	Total	CB3108 Hadley's Warehouse	CR403 Corona CAC	HM602-603 Hemet CAC	HM618 Hemet Service Center		IN 735 44199 Monroe Street
54001 Veterans Services	\$13,164	-	-	-	-	-	_
63001 Cooperative Extension	\$13,830	-	-	-	-	-	-
47200-72002 EDA-Custodial Services	\$13,501	-	-	-	-	\$1,159	-
47210-72003 EDA-Maintenance Services	\$157,050	-	-	-	-	\$2,426	-
47220-72004 EDA-Real Estate	\$1,131,103	-	-	-	\$44,635	-	\$308,389
45300-73005 Fleet Services	\$465,539	-	-	-	-	-	-
45500-74001 Information Technology	\$1,116,550	-	-	-	-	-	-
45520-74006 RCIT Communications Solutions	\$113,022	-	-	-	-	-	-
900101-915301 Various CSAs	\$152,104	-	-	-	-	-	-
00 All Other	\$3,096,038	\$35,179	\$7,314	\$1,763	\$4,566	-	\$16,815
Totals	\$25,920,720	\$41,721	\$8,816	\$4,077	\$56,057	\$14,185	\$325,204
Direct Billed	-	-	-	-	-	-	-
Total Full Functional Cost	\$25,920,720	\$41,721	\$8,816	\$4,077	\$56,057	\$14,185	\$325,204
Less Direct Billed	-	-	-	-	-	-	-
Less CSD Amounts	(\$1,232,120)	-	-	-	-	-	-
Total Receiving Department Allocation	\$24,688,600	\$41,721	\$8,816	\$4,077	\$56,057	\$14,185	\$325,204

Date Printed: 6/21/2017

1 Building Depreciation Schedule 1.7

Department	Total	IN738 Vanir Arabia #1	IN781 Indio Law Building	ME2004 Mecca Clinic	ME2007 Mecca Library and Sheriff Station	MU1309,	MU1307
11001 County Executive Office	\$115,230	=	-	-	-	-	=
13001 Auditor-Controller	\$78,418	-	-	-	-	-	-
13002 Audits and Specialized Accounting	\$242	-	-	-	-	-	-
13003 Payroll	\$19,063	-	-	-	-	-	-
15001 County Counsel	\$279,991	-	\$13,249	-	-	-	-
11301 Human Resources	\$162,235	-	-	-	-	-	-
72001 EDA FM - Admin	\$32,970	-	-	-	-	-	-
72007 EDA Parking	\$543,972	-	-	-	-	-	
Subtotal for CSD	\$1,232,120	-	\$13,249	-	-	-	-
10001 Board of Supervisors 10002 Assessment Appeals Board 12001 Assessor 12002 County Clerk-Recorder	\$270,329 \$240 \$313,924 \$11,420	- - -	- - -	- - -	\$1,364 - - -	- - -	- - -
45100-12003 Records Mgmt & Archives Program	\$33,509	_	_	<u>-</u>	_	-	_
33600-12004 CREST	\$66	-	_	_	_	_	_
14001 Treasurer-Tax Collector	\$9,334	-	-	-	-	-	-
21100-19001 AgencyAdministration	\$4,749	-	-	-	-	-	-
21550-19003 Workforce Development	\$3,768	-	-	-	-	-	-
21200-19007 EDA/County Free Library	\$75,451	-	-	_	\$60,040	-	-
22100-19107 County Airports	\$1,256	-	-	_	-	-	-
22200-19201 Fair And National Date Fest	\$140,584	-	-	-	-	-	-
19301 Edward Dean Museum	\$236	-	-	-	-	-	-
22001 District Attorney	\$2,567,614	-	\$443,802	-	-	-	-
23001 Riv Co Dep of Child Supt Svcs	\$121,365	\$111,324	-	-	-	-	-

Date Printed: 6/21/2017

1 Building Depreciation Schedule 1.7

Department	Total	IN738 Vanir Arabia #1	IN781 Indio Law Building	ME2004 Mecca Clinic	ME2007 Mecca Library and Sheriff Station	MU1309,	MU1307
24001 Public Defender	\$300,260	-	\$219,403	-	-	-	-
25001 Sheriff Administration	\$6,346	-	-	-	-	-	-
25002 Sheriff Support	\$92,889	-	-	-	-	-	-
25003 Sheriff Patrol	\$2,353,054	-	-	-	\$40,936	-	-
25004 Sheriff Corrections	\$5,274,604	-	-	-	-	\$1,683,625	\$85,887
25005 Sheriff Court Services	\$6,338	-	-	-	-	-	-
25006 CAC Security	\$4,324	-	-	-	-	-	-
25007 Ben Clark Training Center	\$192,661	-	-	-	-	-	-
25010 Sheriff Coroner	\$109,185	-	-	-	-	-	-
25011 Sheriff -Public Administrator	\$26,329	-	-	-	-	-	-
37200-26001 Juvenile Hall	\$1,086,066	-	-	-	-	\$654,778	\$21,482
26002 Probation	\$213,180	-	-	-	-	-	-
26007 Administration & Support	\$264,771	-	-	-	-	-	-
27002 Fire Protection	\$1,240,226	-	-	-	-	-	-
28001 Agricultural Commisioner	\$17,528	-	-	-	-	-	-
20200-31002 TLMA Administrative Services	\$3,031	-	-	-	-	-	-
20200-31003 Consolidated Counter Services	\$407	-	-	-	-	-	-
20250-31101 Building & Safety	\$965	-	-	-	-	-	-
31201 Planning	\$794	-	-	-	-	-	-
20000-31301 Transportation	\$45,389	-	-	-	-	-	\$1,304
20260-31302 Surveyor	\$357	-	-	-	-	-	-
31401 Code Enforcement	\$39,202	-	-	-	-	-	-
41002 RUHS- Behavioral Health Treatment	\$1,143,010	-	-	\$7,799	-	-	-
42001 RUHS- Public Health	\$542,251	-	-	\$27,506	-	-	-
42004 Environmental Health	\$83,739	\$34,253	-	-	-	-	-
42006 Animal Control Services	\$1,119,713	-	-	-	-	-	-
42007 RUHS- Ambulatory Care	\$66,870	-	-	\$66,870	-	-	-
40050-43001 RUHS - Medical Center	\$134,827	-	-	-	-	-	-
65730-51001 DPSS Administration	\$493,960	-	-	\$20,885	-	-	-
21050-52002 DCA-Local Initiative Program	\$575	-	-	-	-	-	-

Date Printed: 6/21/2017

1 Building Depreciation Schedule 1.7

Department	Total	IN738 Vanir Arabia #1	IN781 Indio Law Building	ME2004 Mecca Clinic	ME2007 Mecca Library and Sheriff Station	MU1301- 1306, MU1309, MU1311-1316	MU1307
54001 Veterans Services	\$13,164	-	-	-	-	-	
63001 Cooperative Extension	\$13,830	-	-	· -	-	-	-
47200-72002 EDA-Custodial Services	\$13,501	-	-	· -	=	-	=
47210-72003 EDA-Maintenance Services	\$157,050	-	-		-	-	-
47220-72004 EDA-Real Estate	\$1,131,103	-	-	-	-	-	-
45300-73005 Fleet Services	\$465,539	-	-		-	\$3,165	\$740
45500-74001 Information Technology	\$1,116,550	-	-	· -	-	-	-
45520-74006 RCIT Communications Solutions	\$113,022	-	-	· -	=	-	=
900101-915301 Various CSAs	\$152,104	-	-		-	-	-
00 All Other	\$3,096,038	-	\$64,950	\$12,436	\$12,275	-	-
Totals	\$25,920,720	\$145,577	\$741,404	\$135,496	\$114,614	\$2,341,568	\$109,413
Direct Billed	-	-	-	-	-	-	-
Total Full Functional Cost	\$25,920,720	\$145,577	\$741,404	\$135,496	\$114,614	\$2,341,568	\$109,413
Less Direct Billed	-	-	-	-	-	-	
Less CSD Amounts	(\$1,232,120)	-	(\$13,249)	-	-	-	-
Total Receiving Department Allocation	\$24,688,600	\$145,577	\$728,155	\$135,496	\$114,614	\$2,341,568	\$109,413

Date Printed: 6/21/2017

1 Building Depreciation Schedule 1.7

Department	Total	MU1319 French Valley Fire Station	MU1326 French Valley Airport	PR 808	PR831 Mead Valley Community Center	RV 901 Riverside Historical Courthouse	RV 904 Riverside Criminal Justice Building
11001 County Executive Office	\$115,230	-	-			-	-
13001 Auditor-Controller	\$78,418	-	-			-	-
13002 Audits and Specialized Accounting	\$242	-	-			-	-
13003 Payroll	\$19,063	-	-			-	-
15001 County Counsel	\$279,991	-	-			-	-
11301 Human Resources	\$162,235	-	-			-	-
72001 EDA FM - Admin	\$32,970	-	-			-	-
72007 EDA Parking	\$543,972	-	-			-	-
Subtotal for CSD	\$1,232,120	-	-			-	-
10001 Board of Supervisors	\$270,329	-	-			-	-
10002 Assessment Appeals Board	\$240	-	-			-	-
12001 Assessor	\$313,924	-	-			-	-
12002 County Clerk-Recorder	\$11,420	-	-			-	-
45100-12003 Records Mgmt & Archives Program	\$33,509	-	-			-	-
33600-12004 CREST	\$66	-	-			-	-
14001 Treasurer-Tax Collector	\$9,334	-	-			-	-
21100-19001 AgencyAdministration	\$4,749	-	-			-	-
21550-19003 Workforce Development	\$3,768	-	-			-	-
21200-19007 EDA/County Free Library	\$75,451	-	-			-	-
22100-19107 County Airports	\$1,256	\$235	-			-	-
22200-19201 Fair And National Date Fest	\$140,584	-	-			-	-
19301 Edward Dean Museum	\$236	-	-			-	-
22001 District Attorney	\$2,567,614	-	-			-	-
23001 Riv Co Dep of Child Supt Svcs	\$121,365	-	-			-	-

Date Printed: 6/21/2017

1 Building Depreciation Schedule 1.7

Department	Total	MU1319 French Valley Fire Station	MU1326 French Valley Airport	PR 808	PR831 Mead Valley Community Center	RV 901 Riverside Historical Courthouse	RV 904 Riverside Criminal Justice Building
24001 Public Defender	\$300,260		•	-	-	-	-
25001 Sheriff Administration	\$6,346	-	-	-	-	-	\$6,346
25002 Sheriff Support	\$92,889	-	-	-	-	-	\$7,002
25003 Sheriff Patrol	\$2,353,054	-	-	-	-	-	\$1,368
25004 Sheriff Corrections	\$5,274,604	-	-	-	-	-	\$1,747
25005 Sheriff Court Services	\$6,338	-	-	-	-	\$3,589	\$2,609
25006 CAC Security	\$4,324	-	-	-	-	-	-
25007 Ben Clark Training Center	\$192,661	-	-	-	-	-	-
25010 Sheriff Coroner	\$109,185	-	-	\$105,310	-	-	-
25011 Sheriff -Public Administrator	\$26,329	-	-	\$26,329	-	-	-
37200-26001 Juvenile Hall	\$1,086,066	-	-	-	-	-	-
26002 Probation	\$213,180	-	-	-	-	-	-
26007 Administration & Support	\$264,771	-	-	-	-	-	-
27002 Fire Protection	\$1,240,226	\$17,159	-	-	-	-	-
28001 Agricultural Commisioner	\$17,528	-	-	-	-	-	-
20200-31002 TLMA Administrative Services	\$3,031	-	-	-	-	-	-
20200-31003 Consolidated Counter Services	\$407	-	-	-	-	-	-
20250-31101 Building & Safety	\$965	-	-	-	-	-	-
31201 Planning	\$794	-	-	-	-	-	-
20000-31301 Transportation	\$45,389	-	-	-	-	-	-
20260-31302 Surveyor	\$357	-	-	-	-	-	-
31401 Code Enforcement	\$39,202	-	-	-	\$3,312	-	-
41002 RUHS- Behavioral Health Treatment	\$1,143,010	-	-	-	-	-	-
42001 RUHS- Public Health	\$542,251	-	-	-	-	-	-
42004 Environmental Health	\$83,739	-	-	-	-	-	-
42006 Animal Control Services	\$1,119,713	-	-	-	-	-	-
42007 RUHS- Ambulatory Care	\$66,870	-	-	-	-	-	-
40050-43001 RUHS - Medical Center	\$134,827	-	-	-	-	-	-
65730-51001 DPSS Administration	\$493,960	-	-	-	\$69,440	-	-
21050-52002 DCA-Local Initiative Program	\$575	-	-	-	-	-	-

Date Printed: 6/21/2017

1 Building Depreciation Schedule 1.7

Department	Total	MU1319 French Valley Fire Station	MU1326 French Valley Airport	PR 808	PR831 Mead Valley Community Center	RV 901 Riverside Historical Courthouse	Riverside Criminal Justice Building
54001 Veterans Services	\$13,164	-	-	-	-	-	
63001 Cooperative Extension	\$13,830	-	-	-	-	-	-
47200-72002 EDA-Custodial Services	\$13,501	-	-	-	-	-	-
47210-72003 EDA-Maintenance Services	\$157,050	-	-	-	-	-	-
47220-72004 EDA-Real Estate	\$1,131,103	-	-	-	-	-	-
45300-73005 Fleet Services	\$465,539	-	-	-	-	-	-
45500-74001 Information Technology	\$1,116,550	-	-	-	-	-	-
45520-74006 RCIT Communications Solutions	\$113,022	-	-	-	-	-	-
900101-915301 Various CSAs	\$152,104	-	-	-	-	-	-
00 All Other	\$3,096,038	-	-	-	\$363,645	\$795,299	\$230
Totals	\$25,920,720	\$17,394	-	\$131,639	\$436,398	\$798,888	\$19,301
Direct Billed	-	-	-	-	-	-	-
Total Full Functional Cost	\$25,920,720	\$17,394	-	\$131,639	\$436,398	\$798,888	\$19,301
Less Direct Billed	-	-	-	-	-	-	_
Less CSD Amounts	(\$1,232,120)	-	-	-	-	-	-
Total Receiving Department Allocation	\$24,688,600	\$17,394	-	\$131,639	\$436,398	\$798,888	\$19,301

Date Printed: 6/21/2017

1 Building Depreciation Schedule 1.7

Department	Total	RV 905 Riverside CAC	RV 908-911 Communicatio ns Center	RV917 DPSS Client Services	RV919 9990 County Farm Road	RV 922 Riverside Health Administration	RV 924 Riverside Central Plant
11001 County Executive Office	\$115,230	-	-	-	-	-	-
13001 Auditor-Controller	\$78,418	\$78,418	-	-	-	-	-
13002 Audits and Specialized Accounting	\$242	\$242	-	-	-	-	-
13003 Payroll	\$19,063	\$19,063	-	-	-	-	-
15001 County Counsel	\$279,991	-	-	-	-	-	-
11301 Human Resources	\$162,235	\$162,235	-	-	-	-	-
72001 EDA FM - Admin	\$32,970	-	-	-	-	-	-
72007 EDA Parking	\$543,972	-	-	-	-	-	-
Subtotal for CSD	\$1,232,120	\$259,958	-	-	-	-	-
10001 Board of Supervisors 10002 Assessment Appeals Board	\$270,329 \$240	\$240	-	 	-	. <u>-</u>	-
12001 Assessor	\$313,924	' '	-	-	-	-	-
12002 County Clerk-Recorder	\$11,420	,	-	-	-	-	-
45100-12003 Records Mgmt & Archives Program	\$33,509		-	-	-	-	-
33600-12004 CREST	\$66	\$66	-	-	-	-	-
14001 Treasurer-Tax Collector	\$9,334	\$9,334	-	-	-	-	-
21100-19001 AgencyAdministration	\$4,749	-	-	-	-	-	-
21550-19003 Workforce Development	\$3,768	-	-	-	-	-	-
21200-19007 EDA/County Free Library	\$75,451	-	-	-	-	-	-
22100-19107 County Airports	\$1,256		-	-	-	-	-
22200-19201 Fair And National Date Fest	\$140,584		-	-	-	-	-
19301 Edward Dean Museum	\$236	-	-	-	-	-	-
22001 District Attorney	\$2,567,614		-	-	-	-	-
23001 Riv Co Dep of Child Supt Svcs	\$121,365	-	-	-	-	-	-

Date Printed: 6/21/2017

1 Building Depreciation Schedule 1.7

		RV 905	RV 908-911 Communicatio	RV917 DPSS	RV919 9990 County Farm	RV 922 Riverside Health	RV 924 Riverside
Department	Total	Riverside CAC	ns Center	Client Services	Road	Administration	Central Plant
24001 Public Defender	\$300,260		-	\$34,643	-	-	\$12,702
25001 Sheriff Administration	\$6,346	-	-	-	-	-	-
25002 Sheriff Support	\$92,889	-	\$85,888	-	-	-	=
25003 Sheriff Patrol	\$2,353,054		-	-	-	-	=
25004 Sheriff Corrections	\$5,274,604	-	-	-	-	-	=
25005 Sheriff Court Services	\$6,338	-	-	-	-	-	-
25006 CAC Security	\$4,324	\$60	-	-	-	-	-
25007 Ben Clark Training Center	\$192,661	-	-	-	-	-	-
25010 Sheriff Coroner	\$109,185		-	-	-	-	-
25011 Sheriff -Public Administrator	\$26,329		-	-	-	-	-
37200-26001 Juvenile Hall	\$1,086,066		-	-	-	-	-
26002 Probation	\$213,180	-	-	-	-	_	-
26007 Administration & Support	\$264,771	-	-	=	-	=	-
27002 Fire Protection	\$1,240,226	\$754	-	-	-	-	-
28001 Agricultural Commisioner	\$17,528	\$502	-	-	-	-	-
20200-31002 TLMA Administrative Services	\$3,031	\$1,225	-	-	-	-	-
20200-31003 Consolidated Counter Services	\$407	\$407	-	-	-	-	-
20250-31101 Building & Safety	\$965	\$965	-	-	-	-	-
31201 Planning	\$794	\$794	-	-	-	-	-
20000-31301 Transportation	\$45,389	\$885	-	-	-	-	-
20260-31302 Surveyor	\$357	\$357	-	-	-	_	-
31401 Code Enforcement	\$39,202	\$443	-	-	-	_	-
41002 RUHS- Behavioral Health Treatment	\$1,143,010	-	-	-	\$37,083	-	\$18,511
42001 RUHS- Public Health	\$542,251	-	-	-	-	\$68,344	\$30,641
42004 Environmental Health	\$83,739	-	=	=	-	\$28,897	\$12,956
42006 Animal Control Services	\$1,119,713	-	-	-	-	-	-
42007 RUHS- Ambulatory Care	\$66,870	-	-	-	-	-	-
40050-43001 RUHS - Medical Center	\$134,827	-	-	-	\$111,252	-	\$21,572
65730-51001 DPSS Administration	\$493,960	-	-	\$97,023	-	-	\$77,642
21050-52002 DCA-Local Initiative Program	\$575	-	-	-	-	_	-

Date Printed: 6/21/2017

1 Building Depreciation Schedule 1.7

Department	Total	RV 905 Riverside CAC	RV 908-911 Communicatio ns Center	RV917 DPSS Client Services	RV919 9990 County Farm Road	RV 922 Riverside Health Administration	RV 924 Riverside Central Plant
54001 Veterans Services	\$13,164	-	-	-	_	-	-
63001 Cooperative Extension	\$13,830	-	-	-	-	-	-
47200-72002 EDA-Custodial Services	\$13,501	-	=	-	-	-	-
47210-72003 EDA-Maintenance Services	\$157,050	\$638	-	-	-	-	\$2,169
47220-72004 EDA-Real Estate	\$1,131,103	-	-	-	-	-	-
45300-73005 Fleet Services	\$465,539	-	-	-	-	-	\$319
45500-74001 Information Technology	\$1,116,550	\$1,331	-	-	-	-	\$118
45520-74006 RCIT Communications Solutions	\$113,022	-	\$113,022	-	-	-	-
900101-915301 Various CSAs	\$152,104	-	-	-	-	-	-
00 All Other	\$3,096,038	\$2,571	\$3,107	-	-	\$7,552	\$3,385
Totals	\$25,920,720	\$418,672	\$202,017	\$131,666	\$148,335	\$104,793	\$180,014
Direct Billed	-	-	-	-	-	-	-
Total Full Functional Cost	\$25,920,720	\$418,672	\$202,017	\$131,666	\$148,335	\$104,793	\$180,014
Less Direct Billed	-	-	-	-	_	-	-
Less CSD Amounts	(\$1,232,120)	(\$259,958)	-	-	-	-	-
Total Receiving Department Allocation	\$24,688,600	\$158,714	\$202,017	\$131,666	\$148,335	\$104,793	\$180,014

Date Printed: 6/21/2017

1 Building Depreciation Schedule 1.7

Department	Total	RV 925 Riverside Facilities Management	RV927 Riverside Health Clinic	RV 990 3021 Franklin Avenue	RV 995 5950 Wilderness Avenue	RV 996 4075 Main Street	RV1001 Bankruptcy Court
11001 County Executive Office	\$115,230	-	-	-	-	-	-
13001 Auditor-Controller	\$78,418	-	-	-	-	-	-
13002 Audits and Specialized Accounting	\$242	-	-	-	-	-	-
13003 Payroll	\$19,063	-	-	-	-	-	-
15001 County Counsel	\$279,991	-	-	-	-	-	-
11301 Human Resources	\$162,235	-	-	-	-	-	-
72001 EDA FM - Admin	\$32,970	\$15,299	-	-	-	-	-
72007 EDA Parking	\$543,972	-	-	-	-	-	-
Subtotal for CSD	\$1,232,120	\$15,299	-	-	-	-	-
10001 Board of Supervisors	\$270,329	-	-	-	-	-	-
10002 Assessment Appeals Board	\$240	-	-	-	-	-	-
12001 Assessor	\$313,924	-	-	-	-	-	-
12002 County Clerk-Recorder	\$11,420	-	-	-	-	-	-
45100-12003 Records Mgmt & Archives Program	\$33,509	-	-	-	\$33,509	-	-
33600-12004 CREST	\$66	-	-	-	-	-	-
14001 Treasurer-Tax Collector	\$9,334	-	-	-	-	-	-
21100-19001 AgencyAdministration	\$4,749	\$4,749	-	-	-	-	-
21550-19003 Workforce Development	\$3,768	\$3,768	-	-	-	-	-
21200-19007 EDA/County Free Library	\$75,451	\$371	-	\$15,040	-	-	-
22100-19107 County Airports	\$1,256	\$1,021	-	-	-	-	-
22200-19201 Fair And National Date Fest	\$140,584	\$575	-	-	-	-	-
19301 Edward Dean Museum	\$236	\$236	-	-	-	-	-
22001 District Attorney	\$2,567,614	-	-	-	-	-	-
23001 Riv Co Dep of Child Supt Svcs	\$121,365	-	-	-	-	-	-

Date Printed: 6/21/2017

1 Building Depreciation Schedule 1.7

Department	Total	RV 925 Riverside Facilities Management	RV927 Riverside Health Clinic	RV 990 3021 Franklin Avenue	RV 995 5950 Wilderness Avenue	RV 996 4075 Main Street	RV1001 Bankruptcy Court
24001 Public Defender	\$300,260	•	-	-	-	-	-
25001 Sheriff Administration	\$6,346	-	-	-	-	-	-
25002 Sheriff Support	\$92,889	-	-	-	-	-	-
25003 Sheriff Patrol	\$2,353,054	-	-	-	-	-	-
25004 Sheriff Corrections	\$5,274,604	-	-	-	-	-	-
25005 Sheriff Court Services	\$6,338	-	-	-	-	-	-
25006 CAC Security	\$4,324	-	-	-	-	-	-
25007 Ben Clark Training Center	\$192,661	-	-	-	-	-	-
25010 Sheriff Coroner	\$109,185	-	-	-	-	-	-
25011 Sheriff -Public Administrator	\$26,329	-	-	-	-	-	-
37200-26001 Juvenile Hall	\$1,086,066	-	-	-	-	-	-
26002 Probation	\$213,180	-	-	\$37,298	-	-	-
26007 Administration & Support	\$264,771	-	-	-	-	-	-
27002 Fire Protection	\$1,240,226	-	-	-	-	-	-
28001 Agricultural Commisioner	\$17,528	-	-	-	-	-	-
20200-31002 TLMA Administrative Services	\$3,031	-	-	-	-	-	-
20200-31003 Consolidated Counter Services	\$407	-	-	-	-	-	-
20250-31101 Building & Safety	\$965	-	-	-	-	-	-
31201 Planning	\$794	-	-	-	-	-	-
20000-31301 Transportation	\$45,389	-	-	-	-	-	-
20260-31302 Surveyor	\$357	-	-	-	-	-	-
31401 Code Enforcement	\$39,202	-	-	-	-	-	-
41002 RUHS- Behavioral Health Treatment	\$1,143,010	-	-	-	-	-	-
42001 RUHS- Public Health	\$542,251	-	\$27,827	-	-	-	-
42004 Environmental Health	\$83,739	-	-	-	-	-	-
42006 Animal Control Services	\$1,119,713	-	-	-	-	-	-
42007 RUHS- Ambulatory Care	\$66,870	-	-	-	-	-	-
40050-43001 RUHS - Medical Center	\$134,827	-	\$2,004	-	-	-	-
65730-51001 DPSS Administration	\$493,960	-	-	\$10,757	-	-	-
21050-52002 DCA-Local Initiative Program	\$575	-	-	-	-	-	-

Date Printed: 6/21/2017

1 Building Depreciation Schedule 1.7

Department	Total	RV 925 Riverside Facilities Management	RV927 Riverside Health Clinic	RV 990 3021 Franklin Avenue	RV 995 5950 Wilderness Avenue	RV 996 4075 Main Street	RV1001 Bankruptcy Court
54001 Veterans Services	\$13,164	-	-	-	-	-	_
63001 Cooperative Extension	\$13,830	-	-	-	-	-	-
47200-72002 EDA-Custodial Services	\$13,501	-	-	-	-	-	-
47210-72003 EDA-Maintenance Services	\$157,050	-	=	-	-	-	\$624
47220-72004 EDA-Real Estate	\$1,131,103	-	-	-	-	-	-
45300-73005 Fleet Services	\$465,539	-	-	-	-	-	-
45500-74001 Information Technology	\$1,116,550	-	-	-	-	-	-
45520-74006 RCIT Communications Solutions	\$113,022	-	-	-	-	-	-
900101-915301 Various CSAs	\$152,104	\$792	-	-	-	-	-
00 All Other	\$3,096,038	\$15,208	\$40,679	\$51,295	\$39,596	\$190,000	\$301,407
Totals	\$25,920,720	\$42,019	\$70,510	\$114,390	\$73,105	\$190,000	\$302,031
Direct Billed	-	-	-	-	-	-	-
Total Full Functional Cost	\$25,920,720	\$42,019	\$70,510	\$114,390	\$73,105	\$190,000	\$302,031
Less Direct Billed	-	-	-	-	-	-	
Less CSD Amounts	(\$1,232,120)	(\$15,299)	-	-	-	-	-
Total Receiving Department Allocation	\$24,688,600	\$26,720	\$70,510	\$114,390	\$73,105	\$190,000	\$302,031

Date Printed: 6/21/2017

1 Building Depreciation Schedule 1.7

		RV1005 Riverside CAC	RV1019 Riverside EDA- FM	RV 1044 Riverside	RV 1045-1046 Riverside	RV1058 + RV1065 Riverside Law	RV 1066 Gateway Office
Department	Total	Annex	Maintenance	Centre #A	Centre #B-C	Building	Building
11001 County Executive Office	\$115,230	\$115,230	-			-	=
13001 Auditor-Controller	\$78,418	-	-			-	-
13002 Audits and Specialized Accounting	\$242	-	-			-	-
13003 Payroll	\$19,063	-	-			-	-
15001 County Counsel	\$279,991	-	-			\$264,771	-
11301 Human Resources	\$162,235	-	-			-	-
72001 EDA FM - Admin	\$32,970	-	-			-	-
72007 EDA Parking	\$543,972	-	-			-	-
Subtotal for CSD	\$1,232,120	\$115,230	-			\$264,771	-
		•					
10001 Board of Supervisors	\$270,329	\$258,002	-			-	-
10002 Assessment Appeals Board	\$240	-	-			-	-
12001 Assessor	\$313,924	-	-			-	-
12002 County Clerk-Recorder	\$11,420	-	-			-	-
45100-12003 Records Mgmt & Archives Program	\$33,509	-	-			-	-
33600-12004 CREST	\$66	-	-			-	-
14001 Treasurer-Tax Collector	\$9,334	-	-			-	-
21100-19001 AgencyAdministration	\$4,749	-	-			-	-
21550-19003 Workforce Development	\$3,768	-	-			-	-
21200-19007 EDA/County Free Library	\$75,451	-	-			-	-
22100-19107 County Airports	\$1,256	-	-			-	-
22200-19201 Fair And National Date Fest	\$140,584	-	-			-	-
19301 Edward Dean Museum	\$236	-	-			-	-
22001 District Attorney	\$2,567,614	-	-			\$2,046,487	-
23001 Riv Co Dep of Child Supt Svcs	\$121,365	-	-			-	-

Date Printed: 6/21/2017

1 Building Depreciation Schedule 1.7

	Total	RV1005 Riverside CAC	RV1019 Riverside EDA- FM	RV 1044 Riverside	RV 1045-1046 Riverside		RV 1066 Gateway Office
Department 24001 Public Defender	Total \$300,260	Annex	Maintenance -	Centre #A	Centre #B-C	Building	Building
25001 Sheriff Administration	\$6,346		-			_	_
25002 Sheriff Support	\$92,889		-			-	_
25003 Sheriff Patrol	\$2,353,054		-			-	-
25004 Sheriff Corrections	\$5,274,604		-			-	-
25005 Sheriff Court Services	\$6,338	-	-			-	-
25006 CAC Security	\$4,324	\$4,264	-			-	-
25007 Ben Clark Training Center	\$192,661	-	-			-	-
25010 Sheriff Coroner	\$109,185	-	-			-	-
25011 Sheriff -Public Administrator	\$26,329	-	=			-	-
37200-26001 Juvenile Hall	\$1,086,066	-	=			-	-
26002 Probation	\$213,180	-	=			-	-
26007 Administration & Support	\$264,771	-	-			\$264,771	-
27002 Fire Protection	\$1,240,226	-	-			-	-
28001 Agricultural Commisioner	\$17,528	-	-			-	-
20200-31002 TLMA Administrative Services	\$3,031	\$1,806	-			-	-
20200-31003 Consolidated Counter Services	\$407	-	-			-	-
20250-31101 Building & Safety	\$965	-	-			-	-
31201 Planning	\$794	-	-			-	-
20000-31301 Transportation	\$45,389	-	-			-	-
20260-31302 Surveyor	\$357	-	-			-	-
31401 Code Enforcement	\$39,202	-	-			-	-
41002 RUHS- Behavioral Health Treatment	\$1,143,010	-	-			-	-
42001 RUHS- Public Health	\$542,251	-	-			-	-
42004 Environmental Health	\$83,739	-	-			-	-
42006 Animal Control Services	\$1,119,713	-	-			-	-
42007 RUHS- Ambulatory Care	\$66,870	-	-			-	-
40050-43001 RUHS - Medical Center	\$134,827	-	-			-	-
65730-51001 DPSS Administration	\$493,960	-	-			-	-
21050-52002 DCA-Local Initiative Program	\$575	-	-			-	-

Date Printed: 6/21/2017

1 Building Depreciation Schedule 1.7

Department	Total	RV1005 Riverside CAC Annex	RV1019 Riverside EDA- FM Maintenance	RV 1044 Riverside Centre #A	RV 1045-1046 Riverside Centre #B-C	RV1058 + RV1065 Riverside Law Building	RV 1066 Gateway Office Building
54001 Veterans Services	\$13,164	-	-	-	-	-	-
63001 Cooperative Extension	\$13,830	-	-	-	=	-	-
47200-72002 EDA-Custodial Services	\$13,501	\$610	-	-	-	-	-
47210-72003 EDA-Maintenance Services	\$157,050	\$54,003	\$36,250	-	-	-	-
47220-72004 EDA-Real Estate	\$1,131,103	-	-	\$265,367	\$73,031	-	\$395,324
45300-73005 Fleet Services	\$465,539	-	-	-	-	-	-
45500-74001 Information Technology	\$1,116,550	\$1,435	-	-	-	-	-
45520-74006 RCIT Communications Solutions	\$113,022	-	-	-	-	-	-
900101-915301 Various CSAs	\$152,104	-	\$9,295	-	-	-	-
00 All Other	\$3,096,038	\$199,233	-	\$687,988	\$70,204	-	-
Totals	\$25,920,720	\$634,582	\$45,545	\$953,355	\$143,235	\$2,576,029	\$395,324
Direct Billed	-	-	-	-	-	-	-
Total Full Functional Cost	\$25,920,720	\$634,582	\$45,545	\$953,355	\$143,235	\$2,576,029	\$395,324
Less Direct Billed	-	-	-	-	-	-	
Less CSD Amounts	(\$1,232,120)	(\$115,230)	-	-	-	(\$264,771)	-
Total Receiving Department Allocation	\$24,688,600	\$519,352	\$45,545	\$953,355	\$143,235	\$2,311,258	\$395,324

Date Printed: 6/21/2017

1 Building Depreciation Schedule 1.7

		RV1078 Riverside County Innovation	SJ1403 San Jacinto Valley Animal Shelter			
Department	Total	Center	Bldg. A	Temecula CAC		
11001 County Executive Office	\$115,230	•	-	-		
13001 Auditor-Controller	\$78,418		-	-		
13002 Audits and Specialized Accounting	\$242	•	-	-		
13003 Payroll	\$19,063	-	· -	=		
15001 County Counsel	\$279,991	•	-	-		
11301 Human Resources	\$162,235	-	. <u>-</u>	-		
72001 EDA FM - Admin	\$32,970	-	-	-		
72007 EDA Parking	\$543,972			-		
Subtotal for CSD	\$1,232,120		-	-		
10001 Board of Supervisors	\$270,329	-	· -	=		
10002 Assessment Appeals Board	\$240	-	· -	=		
12001 Assessor	\$313,924	-	-	\$17,364		
12002 County Clerk-Recorder	\$11,420	-	-	-		
45100-12003 Records Mgmt & Archives Program	\$33,509		-	-		
33600-12004 CREST	\$66	-	-	-		
14001 Treasurer-Tax Collector	\$9,334	-	· -	-		
21100-19001 AgencyAdministration	\$4,749	-	· -	-		
21550-19003 Workforce Development	\$3,768	-	· -	-		
21200-19007 EDA/County Free Library	\$75,451	-		-		
22100-19107 County Airports	\$1,256	-		-		
22200-19201 Fair And National Date Fest	\$140,584	-	-	-		
19301 Edward Dean Museum	\$236			-		
22001 District Attorney	\$2,567,614			-		
23001 Riv Co Dep of Child Supt Svcs	\$121,365			-		

Date Printed: 6/21/2017

1 Building Depreciation Schedule 1.7

	RV1078 Riverside County Innovation	SJ1403 San Jacinto Valley Animal Shelter	TM1501-1503	
Department Total	Center	Bldg. A	Temecula CAC	
24001 Public Defender \$300,260			_	
25001 Sheriff Administration \$6,346			_	
25002 Sheriff Support \$92,889			_	
25003 Sheriff Patrol \$2,353,054			_	
25004 Sheriff Corrections \$5,274,604			-	
25005 Sheriff Court Services \$6,338			-	
25006 CAC Security \$4,324			-	
25007 Ben Clark Training Center \$192,661			-	
25010 Sheriff Coroner \$109,185			-	
25011 Sheriff -Public Administrator \$26,329			-	
37200-26001 Juvenile Hall \$1,086,066			-	
26002 Probation \$213,180			\$9,830	
26007 Administration & Support \$264,771			-	
27002 Fire Protection \$1,240,226			-	
28001 Agricultural Commisioner \$17,528			-	
20200-31002 TLMA Administrative Services \$3,031			-	
20200-31003 Consolidated Counter Services \$407			-	
20250-31101 Building & Safety \$965			-	
31201 Planning \$794			-	
20000-31301 Transportation \$45,389			-	
20260-31302 Surveyor \$357			-	
31401 Code Enforcement \$39,202		- \$35,446	-	
41002 RUHS- Behavioral Health Treatment \$1,143,010			\$12,948	
42001 RUHS- Public Health \$542,251			\$19,242	
42004 Environmental Health \$83,739			-	
42006 Animal Control Services \$1,119,713		- \$112,069	-	
42007 RUHS- Ambulatory Care \$66,870			-	
40050-43001 RUHS - Medical Center \$134,827			-	
65730-51001 DPSS Administration \$493,960			-	
21050-52002 DCA-Local Initiative Program \$575			=	

Date Printed: 6/21/2017

1 Building Depreciation Schedule 1.7

		RV1078 Riverside County	SJ1403 San Jacinto Valley	
		Innovation	Animal Shelter	
Department	Total	Center	Bldg. A	Temecula CAC
54001 Veterans Services	\$13,164	-	-	-
63001 Cooperative Extension	\$13,830	-	-	-
47200-72002 EDA-Custodial Services	\$13,501	-	-	-
47210-72003 EDA-Maintenance Services	\$157,050	-	\$1,206	\$6,767
47220-72004 EDA-Real Estate	\$1,131,103	-	-	-
45300-73005 Fleet Services	\$465,539	-	-	-
45500-74001 Information Technology	\$1,116,550	\$1,112,122	-	\$1,544
45520-74006 RCIT Communications Solutions	\$113,022	=	-	-
900101-915301 Various CSAs	\$152,104	-	-	-
00 All Other	\$3,096,038	\$126,994	. -	\$22,325
Totals	\$25,920,720	\$1,239,116	\$148,721	\$90,019
Direct Billed	-	-	-	-
Total Full Functional Cost	\$25,920,720	\$1,239,116	\$148,721	\$90,019
Less Direct Billed	-	-	-	-
Less CSD Amounts	(\$1,232,120)	-	-	-
Total Receiving Department Allocation	\$24,688,600	\$1,239,116	\$148,721	\$90,019

County of Riverside OMB A-87 Cost Allocation Plan

Date Printed: 6/21/2017

2 Equipment Depreciation Narratives Schedule 2.1

The County has changed to a actual equipment depreciation schedule to reflect the depreciation of its assets. The Asset Module accounts for equipment by fund and department and is updated for acquisition and retirement of equipment. Only General Fund equipment used for general government purposes are included in the cost plan. Assets purchased with federal or grant funds are excluded from the allocation.

Allocates cost based on the equipment depreciation per general fund department equipment **Equipment Depreciation -** inventory.



County of Riverside OMB A-87 Cost Allocation Plan

Date Printed: 6/21/2017

2 Equipment Depreciation Schedule 2.2

Revenue Reconciliation

Accou	nt	Account Description	Amount	Off the Top	Direct Billed	General Government	Description
C/A	N/A		-	-	-	-	
		Total for C/A		-	-	-	
REV	N/A		-		-	-	
	_	Total for REV		-	-	-	

Total per Books	-
Less General Government	<u>-</u>
Less Off the Top	-
Less Direct Billed	
Difference	-

County of Riverside OMB A-87 Cost Allocation Plan

Date Printed: 6/21/2017

2 Equipment Depreciation Schedule 2.3

Labor Distribution Summary No Labor Distribution

Date Printed: 6/21/2017

2 Equipment Depreciation Schedule 2.4

Schedule of costs to be allocated

			General &	Equipment	
		Amount	Admin	Depreciation	
	Total %		-	· -	
Wages and Benefits					
Salaries		-	-	<u>-</u>	
Benefits		-	-	<u>-</u>	
Wages and Benefits Subtotal	_	-	-		
Services and Supplies	Dist	I			
Services and Supplies Subtotal	_ _	-	-		
Cost Adjustments		I			
Equipment Use Allow		\$11,702,295	-	- \$11,702,295	
Cost Adjustments Subtotal		\$11,702,295	-	- \$11,702,295	
Reallocate Admin		İ	-	- <u>-</u>	
Functional Costs	_	\$11,702,295		- \$11,702,295	

County of Riverside OMB A-87 Cost Allocation Plan

Date Printed: 6/21/2017

2 Equipment Depreciation Schedule 2.5

Service to Service Costs
No Service to Service Costs

Date Printed: 6/21/2017

2 Equipment Depreciation Schedule 2.6.1

Detail Allocations - Equipment Depreciation

4.1	Allocation	Allocation			Department		
Department	Units	Percent	1st Allocation	Direct Billed	Allocation	2nd Allocation	Total
11001 County Executive Office	213.76	0.002%	\$214	-	\$214	-	\$214
13001 Auditor-Controller	8,582.73	0.073%	\$8,583	-	\$8,583	-	\$8,583
13003 Payroll	5,123.05	0.044%	\$5,123	-	\$5,123	-	\$5,123
15001 County Counsel	5,235.2	0.045%	\$5,235	-	\$5,235	-	\$5,235
11301 Human Resources	1,306.35	0.011%	\$1,306	-	\$1,306	-	\$1,306
72001 EDA FM - Admin	7,112.88	0.061%	\$7,113	-	\$7,113	-	\$7,113
12001 Assessor	84,108.86	0.719%	\$84,109	-	\$84,109	-	\$84,109
12002 County Clerk-Recorder	589,168.51	5.035%	\$589,168	-	\$589,168	-	\$589,168
14001 Treasurer-Tax Collector	36,148.86	0.309%	\$36,149	-	\$36,149	-	\$36,149
17001 Registrar of Voters	108,463.76	0.927%	\$108,464	-	\$108,464	-	\$108,464
20001 Emergency Management	86,141.4	0.736%	\$86,141	-	\$86,141	-	\$86,141
22001 District Attorney	149,579.25	1.278%	\$149,579	-	\$149,579	-	\$149,579
25001 Sheriff Administration	52,782.98	0.451%	\$52,783	-	\$52,783	-	\$52,783
25002 Sheriff Support	2,274,848.08	19.439%	\$2,274,848	-	\$2,274,848	-	\$2,274,848
25003 Sheriff Patrol	3,047,721.72	26.044%	\$3,047,722	-	\$3,047,722	-	\$3,047,722
25004 Sheriff Corrections	837,269.47	7.155%	\$837,269	-	\$837,269	-	\$837,269
25005 Sheriff Court Services	144,544.94	1.235%	\$144,545	-	\$144,545	-	\$144,545
25006 CAC Security	2,237.48	0.019%	\$2,237	-	\$2,237	-	\$2,237
25007 Ben Clark Training Center	126,093.4	1.078%	\$126,093	-	\$126,093	-	\$126,093
25010 Sheriff Coroner	57,705.12	0.493%	\$57,705	-	\$57,705	-	\$57,705
25011 Sheriff -Public Administrator	1,625.81	0.014%	\$1,626	-	\$1,626	-	\$1,626
37200-26001 Juvenile Hall	29,082.56	0.249%	\$29,083	-	\$29,083	-	\$29,083
26002 Probation	165,312.36	1.413%	\$165,312	-	\$165,312	-	\$165,312
26007 Administration & Support	21,277.2	0.182%	\$21,277	-	\$21,277	=	\$21,277
27002 Fire Protection	2,901,576.3	24.795%	\$2,901,576	-	\$2,901,576	=	\$2,901,576
28001 Agricultural Commisioner	15,125.37	0.129%	\$15,125	-	\$15,125	-	\$15,125
31201 Planning	4,650.13	0.040%	\$4,650	-	\$4,650	-	\$4,650
31401 Code Enforcement	10,167.7	0.087%	\$10,168	-	\$10,168	-	\$10,168

Date Printed: 6/21/2017

2 Equipment Depreciation Schedule 2.6.1

Detail Allocations - Equipment Depreciation (continued)

	Allocation	Allocation			Department		
Department	Units	Percent	1st Allocation	Direct Billed	Allocation	2nd Allocation	Total
42001 RUHS- Public Health	66,668.56	0.570%	\$66,669	-	\$66,669	-	\$66,669
42004 Environmental Health	81,845.24	0.699%	\$81,845	-	\$81,845	-	\$81,845
42006 Animal Control Services	60,208.65	0.515%	\$60,209	-	\$60,209	-	\$60,209
42007 RUHS- Ambulatory Care	19,224.71	0.164%	\$19,225	-	\$19,225	-	\$19,225
43003 Correctional Health Systems	178,925.02	1.529%	\$178,925	-	\$178,925	-	\$178,925
72005 EDA-Project Management	134.9	0.001%	\$135	-	\$135	-	\$135
30100-72008 EDA-Capital Projects	522,082.96	4.461%	\$522,083	-	\$522,083	-	\$522,083
Subtotals	11,702,295.27	100.000%	\$11,702,295	-	\$11,702,295	-	\$11,702,295
Direct Billed	l				-		-
Total Full Functional Cos	t				\$11,702,295		\$11,702,295

Allocation Basis: Equipment Depreciation per Dept ID



Date Printed: 6/21/2017

2 Equipment Depreciation Schedule 2.7

Summary of Allocated Costs

·	ĺ	
		Equipment
Department	Total	Depreciation
11001 County Executive Office	\$214	\$214
13001 Auditor-Controller	\$8,583	\$8,583
13003 Payroll	\$5,123	\$5,123
15001 County Counsel	\$5,235	\$5,235
11301 Human Resources	\$1,306	\$1,306
72001 EDA FM - Admin	\$7,113	\$7,113
Subtotal for CSD	\$27,574	\$27,574
	'	
12001 Assessor	\$84,109	\$84,109
12002 County Clerk-Recorder	\$589,168	\$589,168
14001 Treasurer-Tax Collector	\$36,149	\$36,149
17001 Registrar of Voters	\$108,464	\$108,464
20001 Emergency Management	\$86,141	\$86,141
22001 District Attorney	\$149,579	\$149,579
25001 Sheriff Administration	\$52,783	\$52,783
25002 Sheriff Support	\$2,274,848	\$2,274,848
25003 Sheriff Patrol	\$3,047,722	\$3,047,722
25004 Sheriff Corrections	\$837,269	\$837,269
25005 Sheriff Court Services	\$144,545	\$144,545
25006 CAC Security	\$2,237	\$2,237
25007 Ben Clark Training Center	\$126,093	\$126,093
25010 Sheriff Coroner	\$57,705	\$57,705
25011 Sheriff -Public Administrator	\$1,626	\$1,626
37200-26001 Juvenile Hall	\$29,083	\$29,083
26002 Probation	\$165,312	\$165,312
26007 Administration & Support	\$21,277	\$21,277
27002 Fire Protection	\$2,901,576	\$2,901,576

Date Printed: 6/21/2017

2 Equipment Depreciation Schedule 2.7

		Equipment
Department	Total	Depreciation
28001 Agricultural Commisioner	\$15,125	\$15,125
31201 Planning	\$4,650	\$4,650
31401 Code Enforcement	\$10,168	\$10,168
42001 RUHS- Public Health	\$66,669	\$66,669
42004 Environmental Health	\$81,845	\$81,845
42006 Animal Control Services	\$60,209	\$60,209
42007 RUHS- Ambulatory Care	\$19,225	\$19,225
43003 Correctional Health Systems	\$178,925	\$178,925
72005 EDA-Project Management	\$135	\$135
30100-72008 EDA-Capital Projects	\$522,083	\$522,083
Totals	\$11,702,295	\$11,702,295
Direct Billed	-	-
Total Full Functional Cost	\$11,702,295	\$11,702,295
Less Direct Billed	-	-
Less CSD Amounts	(\$27,574)	(\$27,574)
Total Receiving Department Allocation	\$11,674,721	\$11,674,721

Narratives

County of Riverside OMB A-87 Cost Allocation Plan

Date Printed: 6/21/2017

11001 County Executive Office Schedule 3.1

Executive office costs were allocated into multiple functions, as shown below, based on a summary of employee time charges. Charges incurred for general government operation were either recorded as Board of Supervisors cost or listed as unallowed as required.

CEO Admin Services - Allocates administrative costs based on direct hour costs charged per department. **Coral Accounting -** Allocates accounting cost for CORAL based on direct hours per department.

Flood Control - Allocates costs based on direct hours charged to Flood Control.

Allocates general County administration cost based on department expenditures excluding

Gen County Admin - capital, transfers, and debt expenditures.

Criminal Justice System Allocates the cost of the Criminal Justice System consultants directly to the deptID's supported

Dir - based on expenditures per deptID.

Successor Agency - Allocates cost directly to the Redevelopment Successor Agency based on direct charges.

Allocates the cost directly to the RUHS Riverside University Health System based on direct

RUHS - charges.

Indigent Defense - Allocates the cost directly to Indigent Defense based on direct charges.

Unallowed - Not further allocated

Date Printed: 6/21/2017

11001 County Executive Office Schedule 3.2

Revenue Reconciliation

					General	
Account	Account Description	Amount	Off the Top	Direct Billed	Government	Description
						One percent administration fee of Debt Service
C/A	572800 Intra-Miscellaneous	\$676,920	-	-	\$676,920	Projects
C/A	573400 Intra-Salary & Benefit Reimb	\$133,094	-	\$133,094	-	POB related - unallowed
	Total for C/A	\$810,014	-	\$133,094	\$676,920	
REV	740020 Interest Invested Funds	\$16,461	-	=	\$16,461	Interest - unallowed
REV	741270 Landfill Lease Agreement	\$8,576,338	-	-	\$8,576,338	bsd onBurtec Ind del tonnage
REV	741460 Rental of Buildings	\$508,184	-	-	\$508,184	Rental payments received from RCTC and WROG
REV	771460 Public Defender Service	\$11,101	-	-	\$11,101	Public Defender Service Fees
REV	774710 Mobile Home Park	\$26,052	-	-	\$26,052	Stabilization
REV	95800 Other Environmental Services	-	-	-	-	
REV	777520 Reimbursement for Services	\$597,832	-	-	\$597,832	Projects
REV	777540 Reimbursement of Salaries	\$1,117,309	-	\$1,117,309	-	
REV	778150 Interfund Leases	\$100,000	-	-	\$100,000	office space in the Executive Office
REV	778200 Interfund Miscellaneous	\$423,437	-	-	\$423,437	Projects
REV	778410 Interfund Admim Services	\$177,936	-	-	\$177,936	Administrative fee on Pension Obligations Bonds
REV	781360 Other Misc Revenue	\$9,451	-	=	\$9,451	from Cities
REV	781680 Admin Charges	\$5,898	-	=	\$5,898	Air Quality Improvement
REV	790600 Contrib From Other County Funds	\$4,016,405	-	-	\$4,016,405	Solar Pyts Funds 31542 & 22840
	Total for REV	\$15,586,404	-	\$1,117,309	\$14,469,095	

\$16,396,418	Total per Books	
(\$15,146,015)	Less General Government	
-	Less Off the Top	
(\$1,250,403)	Less Direct Billed	
-	Difference	



County of Riverside OMB A-87 Cost Allocation Plan

Date Printed: 6/21/2017

11001 County Executive Office Schedule 3.3

Labor Distribution Summary

							Criminal	
			CEO Admin	Coral		Gen County	Justice System	Successor
Staff Name	Salary	General Admin	Services	Accounting	Flood Control	Admin	Dir	Agency
All Exec Staff	\$2,804,970	-	\$378,150	\$61,115	\$1,836	\$1,840,003	-	
Total	\$2,804,970	-	\$378,150	\$61,115	\$1,836	\$1,840,003	-	-
Total Percentage	100.000%	-	13.481%	2.179%	0.065%	65.598%	-	-

County of Riverside OMB A-87 Cost Allocation Plan

Date Printed: 6/21/2017

11001 County Executive Office Schedule 3.3

Labor Distribution Summary (continued)

			Indigent		
Staff Name	Salary	RUHS	Defense	Unallowed	
All Exec Staff	\$2,804,970		-	\$523,866	
Total	\$2,804,970	-	-	\$523,866	
Total Percentage	100.000%	-	-	18.676%	

Date Printed: 6/21/2017

11001 County Executive Office Schedule 3.4

Schedule of costs to be allocated

		Amount	General & Admin	CEO Admin Services	Coral Accounting	Flood Control	Gen County Admin	Criminal Justice System Dir	Successor Agency
	Total %		-	13.481%	2.179%	0.065%	65.598%	=	-
Wages and Benefits									
Salaries		\$2,298,422	-	\$309,860	\$50,078	\$1,504	\$1,507,718	-	-
Benefits		\$1,159,089	-	\$156,262	\$25,254	\$759	\$760,339	-	-
Wages and Benefits Subtotal	_	\$3,457,511	-	\$466,122	\$75,333	\$2,263	\$2,268,057	-	-
Services and Supplies	Dist	ĺ							
Salaries and Benefits Direct to Su	PROP	\$842,659	-	-	-	-	-	<u>-</u>	\$842,659
Salaries & Benefits direct to RCRN	PROP	\$274,650	-	-	-	-	-	-	-
Salaries & Benefits Indigent Def D	PROP	\$133,094	-	-	-	-	-	-	-
Other Services & Supplies	SAL	\$1,155,663	-	\$155,800	\$25,180	\$756	\$758,091	-	-
537260 Interfund Exp	SAL	\$523	-	\$71	\$11	\$0	\$343	-	=
572800 Intra Misc	DISA	(\$676,920)	-	-	-	-	-	-	-
573400 Intra Salary	DISA	(\$133,094)	-	-	-	-	-	-	-
524560 Consultants	PROP	\$1,013,222	-	-	-	-	-	\$1,013,222	-
Services and Supplies Subtotal	_	\$2,609,797	-	\$155,870	\$25,191	\$757	\$758,434	\$1,013,222	\$842,659
Cost Adjustments		1							
572800 Intra Misc		\$676,920	-	-	-	-	-	-	-
573400 Intra Salary		\$133,094	-	-	-	-	-	-	-
Cost Adjustments Subtotal	_	\$810,014	-	-	-	-	-	-	
Reallocate Admin		I	-	-	-	-	-	-	-
Functional Costs		\$6,877,322	-	\$621,992	\$100,524	\$3,020	\$3,026,491	\$1,013,222	\$842,659

Date Printed: 6/21/2017

11001 County Executive Office Schedule 3.4

Schedule of costs to be allocated (continued)

	•	ĺ				
				Indigent		
		Amount	RUHS	Defense	Unallowed	
	Total %		=	-	18.676%	
Wages and Benefits						
Salaries		\$2,298,422	-	-	\$429,261	
Benefits		\$1,159,089	-	-	\$216,476	
Wages and Benefits Subtotal	_	\$3,457,511	-	-	\$645,737	
Services and Supplies	Dist	1				
Salaries and Benefits Direct to Su	PROP	\$842,659	=	-	-	
Salaries & Benefits direct to RCRN	PROP	\$274,650	\$274,650	-	-	
Salaries & Benefits Indigent Def D	PROP	\$133,094	-	\$133,094	-	
Other Services & Supplies	SAL	\$1,155,663	-	-	\$215,836	
537260 Interfund Exp	SAL	\$523	-	-	\$98	
572800 Intra Misc	DISA	(\$676,920)	-	-	-	
573400 Intra Salary	DISA	(\$133,094)	-	-	-	
524560 Consultants	PROP	\$1,013,222	-	-	-	
Services and Supplies Subtotal	_	\$2,609,797	\$274,650	\$133,094	\$215,933	
Cost Adjustments		I				
572800 Intra Misc		\$676,920	-	-	-	
573400 Intra Salary		\$133,094	-	-	-	
Cost Adjustments Subtotal	_	\$810,014	-	-	-	
Reallocate Admin			-	-	-	
Functional Costs		\$6,877,322	\$274,650	\$133,094	\$861,670	
	_					

Date Printed: 6/21/2017

11001 County Executive Office Schedule 3.5

Service to Service Costs

		0	050 Admin	0		0	Criminal	0
Department	First Incoming	Second Incoming	CEO Admin Services	Coral Accounting	Flood Control	Gen County Admin	Justice System Dir	Successor Agency
1 Building Depreciation	\$115,230	-	\$10,421	\$1,684	\$51	\$50,709	\$16,977	\$14,119
2 Equipment Depreciation	\$214	-	\$19	\$3	\$0	\$94	\$31	\$26
11001 County Executive Office	-	\$6,500	\$588	\$95	\$3	\$2,860	\$958	\$796
13001 Auditor-Controller	-	\$4,981	\$450	\$73	\$2	\$2,192	\$734	\$610
13002 Audits and Specialized Accounting	-	\$9,802	\$886	\$143	\$4	\$4,313	\$1,444	\$1,201
13003 Payroll	-	(\$127)	(\$11)	(\$2)	\$0	(\$56)	(\$19)	(\$16)
11301 Human Resources	-	\$4,436	\$401	\$65	\$2	\$1,952	\$654	\$544
73001 Purchasing	-	\$785	\$71	\$11	\$0	\$346	\$116	\$96
Subtotals	\$115,443	\$26,376	\$12,826	\$2,073	\$62	\$62,410	\$20,894	\$17,377
Functional Costs	\$6,877	,322	\$621,992	\$100,524	\$3,020	\$3,026,491	\$1,013,222	\$842,659
Total Allocated Costs	\$7,019	,142	\$634,819	\$102,597	\$3,082	\$3,088,901	\$1,034,116	\$860,036

Default Expenditure Distribution

Date Printed: 6/21/2017

11001 County Executive Office Schedule 3.5

Service to Service Costs (continued)

		Second		Indigent	
Department	First Incoming	Incoming	RUHS	Defense	Unallowed
1 Building Depreciation	\$115,230	-	\$4,602	\$2,230	\$14,437
2 Equipment Depreciation	\$214	-	\$9	\$4	\$27
11001 County Executive Office	-	\$6,500	\$260	\$126	\$814
13001 Auditor-Controller	-	\$4,981	\$199	\$96	\$624
13002 Audits and Specialized Accounting	-	\$9,802	\$391	\$190	\$1,228
13003 Payroll	-	(\$127)	(\$5)	(\$2)	(\$16)
11301 Human Resources	-	\$4,436	\$177	\$86	\$556
73001 Purchasing	-	\$785	\$31	\$15	\$98
Subtotals	\$115,443	\$26,376	\$5,664	\$2,745	\$17,769
Functional Costs	\$6,877	,322	\$274,650	\$133,094	\$861,670
Total Allocated Costs	\$7,019	,142	\$280,314	\$135,839	\$879,439
		•			Not Allocated

Default Expenditure Distribution

Date Printed: 6/21/2017

11001 County Executive Office Schedule 3.6.1

Detail Allocations - CEO Admin Services

_	Allocation	Allocation			Department		
Department	Units	Percent	1st Allocation	Direct Billed	Allocation	2nd Allocation	Total
15001 County Counsel	6,914	1.828%	\$11,563	-	\$11,563		\$11,607
11301 Human Resources	3,841	1.016%	\$6,424	-	\$6,424	•	\$6,448
10001 Board of Supervisors	29,102	7.696%	\$48,671	-	\$48,671	\$184	\$48,855
11099 Indigent Defense	8,795	2.326%	\$14,709	=	\$14,709	\$55	\$14,764
22001 District Attorney	18,469	4.884%	\$30,888	-	\$30,888	\$117	\$31,005
23001 Riv Co Dep of Child Supt Svcs	6,177	1.633%	\$10,331	-	\$10,331	\$39	\$10,370
24001 Public Defender	918	0.243%	\$1,535	-	\$1,535	\$6	\$1,541
25001 Sheriff Administration	25,088	6.634%	\$41,958	-	\$41,958	\$158	\$42,116
26002 Probation	18,406	4.867%	\$30,783	-	\$30,783	\$116	\$30,899
27002 Fire Protection	51,054	13.501%	\$85,385	-	\$85,385	\$322	\$85,707
28001 Agricultural Commisioner	193	0.051%	\$323	-	\$323	\$1	\$324
20200-31002 TLMA Administrative Services	48,395	12.798%	\$80,938	=	\$80,938	\$305	\$81,243
41001 MH-Public Guardian	13,944	3.687%	\$23,320	-	\$23,320	\$88	\$23,408
42001 RUHS- Public Health	13,377	3.537%	\$22,372	-	\$22,372	\$84	\$22,456
42004 Environmental Health	6,597	1.745%	\$11,033	-	\$11,033	\$42	\$11,075
42006 Animal Control Services	21,925	5.798%	\$36,668	-	\$36,668	\$138	\$36,806
42007 RUHS- Ambulatory Care	248	0.066%	\$415	-	\$415	\$2	\$417
43003 Correctional Health Systems	826	0.218%	\$1,381	-	\$1,381	\$5	\$1,386
40200-45001 Department of Waste Resources	3,051	0.807%	\$5,103	-	\$5,103	\$19	\$5,122
65730-51001 DPSS Administration	33,239	8.790%	\$55,590	-	\$55,590	\$210	\$55,800
21450-53001 Office of Aging-Title III	2,968	0.785%	\$4,964	-	\$4,964	\$19	\$4,983
54001 Veterans Services	932	0.246%	\$1,559	-	\$1,559	\$6	\$1,565
63001 Cooperative Extension	48	0.013%	\$80	-	\$80	-	\$80
45500-74001 Information Technology	50,589	13.378%	\$84,607	-	\$84,607	\$319	\$84,926
25400-931104 Regnl Parks & Open-Space Dist	2,969	0.785%	\$4,965	-	\$4,965	\$19	\$4,984
00 All Other	10,085	2.667%	\$16,867	-	\$16,867	\$64	\$16,931
Subtotals	378,150	100.000%	\$632,433	-	\$632,433	\$2,386	\$634,819
Direct Billed					-		-
Total Full Functional Cost					\$632,433		\$634,819

Allocation Basis: Direct Cost



County of Riverside OMB A-87 Cost Allocation Plan

Date Printed: 6/21/2017

11001 County Executive Office Schedule 3.6.2

Detail Allocations - Coral Accounting

	Allocation	Allocation			Department		
Department	Units	Percent	1st Allocation	Direct Billed	Allocation	2nd Allocation	Total
925002 CORAL-General Govt	61,115	100.000%	\$102,211	-	\$102,211	\$386	\$102,597
Subtotals	61,115	100.000%	\$102,211	-	\$102,211	\$386	\$102,597
Direct Billed					-		-
Total Full Functional Cost					\$102,211		\$102,597

Allocation Basis: Direct Hours

County of Riverside OMB A-87 Cost Allocation Plan

Date Printed: 6/21/2017

11001 County Executive Office Schedule 3.6.3

Detail Allocations - Flood Control

	Allocation	Allocation			Department		
Department	Units	Percent	1st Allocation	Direct Billed	Allocation	2nd Allocation	Total
15100-947200 Flood Cont Dist Admin	1,836	100.000%	\$3,071	-	\$3,071	\$12	\$3,083
Subtotals	1,836	100.000%	\$3,071	-	\$3,071	\$12	\$3,082
Direct Billed					-		-
Total Full Functional Cost					\$3,071		\$3,082

Allocation Basis: Direct Hours

Date Printed: 6/21/2017

11001 County Executive Office Schedule 3.6.4

Detail Allocations - Gen County Admin

•	Allocation	Allocation			Department		
Department	Units	Percent	1st Allocation	Direct Billed	Allocation	2nd Allocation	Total
11001 County Executive Office	7,324,289	0.211%	\$6,500	-	\$6,500	-	\$6,500
13001 Auditor-Controller	7,671,636	0.221%	\$6,808	-	\$6,808	\$26	\$6,834
13002 Audits and Specialized Accounting	1,545,791	0.045%	\$1,372	-	\$1,372	\$5	\$1,377
13003 Payroll	2,512,687	0.072%	\$2,230	-	\$2,230	\$8	\$2,238
15001 County Counsel	13,057,529	0.377%	\$11,587	-	\$11,587	\$44	\$11,631
11301 Human Resources	23,361,798	0.674%	\$20,731	-	\$20,731	\$78	\$20,809
73001 Purchasing	3,822,918	0.110%	\$3,392	-	\$3,392	\$13	\$3,405
72001 EDA FM - Admin	5,125,829	0.148%	\$4,549	-	\$4,549	\$17	\$4,566
72006 EDA Energy	28,778,640	0.830%	\$25,538	-	\$25,538	\$97	\$25,635
72007 EDA Parking	1,980,681	0.057%	\$1,758	-	\$1,758	\$7	\$1,765
10001 Board of Supervisors	8,079,038	0.233%	\$7,169	-	\$7,169	\$27	\$7,196
10002 Assessment Appeals Board	987,073	0.028%	\$876	-	\$876	\$3	\$879
11009 Contrib To Trial Court Funding	2,015	0.000%	\$2	-	\$2	-	\$2
11010 Contribution to Other Funds	187	0.000%	\$0	-	\$0	-	\$0
11014 County Contrib to Hlth & MH	149	0.000%	\$0	-	\$0	-	\$0
11021 Interest on Trans & Teeter	75,017	0.002%	\$67	-	\$67	-	\$67
11029 Legislative-Admin Support	3,353,389	0.097%	\$2,976	-	\$2,976	\$11	\$2,987
11033 Confidential Court Orders	261,237	0.008%	\$232	-	\$232	\$1	\$233
22450-11036 Wc-Mshcp	3,314,126	0.096%	\$2,941	-	\$2,941	\$11	\$2,952
30500-11037 Devel. Impact Fee Op Org	251,287	0.007%	\$223	-	\$223	\$1	\$224
11038 EO Subfund Operations	365,864	0.011%	\$325	-	\$325	\$1	\$326
11039 Court Facilities	1,752,972	0.051%	\$1,556	-	\$1,556	\$6	\$1,562
35000-11040 Pension Obligation Bonds	3,332,102	0.096%	\$2,957	-	\$2,957	\$11	\$2,968
11043 Court Reporting Transcripts	1,216,957	0.035%	\$1,080	-	\$1,080	\$4	\$1,084
11044 Grand Jury Admin	451,800	0.013%	\$401	-	\$401	\$2	\$403
11050 Natl Pollutant Dschrg Elim Sys	788,410	0.023%	\$700	-	\$700	\$3	\$703
11099 Indigent Defense	10,189,602	0.294%	\$9,042	-	\$9,042	\$34	\$9,076
22000-11303 Air Quality Division	463,886	0.013%	\$412	-	\$412	\$2	\$414



Date Printed: 6/21/2017

11001 County Executive Office Schedule 3.6.4

Detail Allocations - Gen County Admin (continued)

Detail Allocations - Gen County Admin (continu	Allocation	Allocation			Department		
Department	Units	Percent	1st Allocation	Direct Billed	Allocation	2nd Allocation	Total
45860-11306 Delta Dental PPO	491,311	0.014%	\$436	-	\$436	\$2	\$438
46020-11307 Property Insurance	6,507,612	0.188%	\$5,775	-	\$5,775	\$22	\$5,797
46100-11308 Workers Compensation	7,944,400	0.229%	\$7,050	-	\$7,050	\$27	\$7,077
46000-11309 Malpractice Insurance	2,686,117	0.077%	\$2,384	-	\$2,384	\$9	\$2,393
45960-11310 Liability Insurance	10,808,039	0.312%	\$9,591	-	\$9,591	\$36	\$9,627
46080-11311 Unemployment Insurance	140,373	0.004%	\$125	-	\$125	-	\$125
46060-11312 STD Disability Insurance	348,582	0.010%	\$309	-	\$309	\$1	\$310
46040-11313 Safety Loss Control	2,066,822	0.060%	\$1,834	-	\$1,834	\$7	\$1,841
47000-11318 Temporary Assistance	4,681,073	0.135%	\$4,154	-	\$4,154	\$16	\$4,170
45800-11320 Exclusive Provider Option	16,867,443	0.486%	\$14,968	-	\$14,968	\$57	\$15,025
46100-11322 Employee Assistance Services	1,343,232	0.039%	\$1,192	-	\$1,192	\$5	\$1,197
45920-11325 Local Advantage Blythe Dental	2,704	0.000%	\$2	-	\$2	-	\$2
45900-11326 Local Advantage Plus Dental	64,519	0.002%	\$57	-	\$57	-	\$57
46120-11329 Occupational Health & Wellness	3,453,794	0.100%	\$3,065	-	\$3,065	\$12	\$3,077
46100-11330 Culture of Health	770,748	0.022%	\$684	-	\$684	\$3	\$687
22050-11501 CFD Assessment Dist Admin	669,070	0.019%	\$594	-	\$594	\$2	\$596
12001 Assessor	26,710,515	0.770%	\$23,703	-	\$23,703	\$90	\$23,793
12002 County Clerk-Recorder	17,013,449	0.491%	\$15,098	-	\$15,098	\$57	\$15,155
45100-12003 Records Mgmt & Archives Program	1,641,880	0.047%	\$1,457	-	\$1,457	\$6	\$1,463
33600-12004 CREST	5,623,021	0.162%	\$4,990	-	\$4,990	\$19	\$5,009
14001 Treasurer-Tax Collector	12,994,448	0.375%	\$11,531	-	\$11,531	\$44	\$11,575
17001 Registrar of Voters	10,712,799	0.309%	\$9,506	-	\$9,506	\$36	\$9,542
21100-19001 AgencyAdministration	3,973,205	0.115%	\$3,526	-	\$3,526	\$13	\$3,539
21350-19002 HUD-CDBG Home Grants	2,114,976	0.061%	\$1,877	-	\$1,877	\$7	\$1,884
21550-19003 Workforce Development	14,724,912	0.425%	\$13,067	-	\$13,067	\$49	\$13,116
40600-19004 Housing Authority (County)	11,600,230	0.335%	\$10,294	-	\$10,294	\$39	\$10,333
21100-19005 Single Family Revenue Bond	674,811	0.019%	\$599	-	\$599	\$2	\$601
21250-19006 Home Grant Program	358,248	0.010%	\$318	-	\$318	\$1	\$319
21200-19007 EDA/County Free Library	5,922,761	0.171%	\$5,256	-	\$5,256	\$20	\$5,276
60045-19009 Successor Agency to the RDA	1,282,554	0.037%	\$1,138	-	\$1,138	\$4	\$1,142



Date Printed: 6/21/2017

11001 County Executive Office Schedule 3.6.4

Detail Allocations - Gen County Admin (continued)

	Allocation	Allocation			Department		
Department	Units	Percent	1st Allocation	Direct Billed	Allocation	2nd Allocation	Total
19010 Economic Development	4,298,010	0.124%	\$3,814	-	\$3,814	\$14	\$3,828
22100-19107 County Airports	2,652,124	0.076%	\$2,353	-	\$2,353	\$9	\$2,362
22200-19201 Fair And National Date Fest	3,688,394	0.106%	\$3,273	-	\$3,273	\$12	\$3,285
19301 Edward Dean Museum	326,762	0.009%	\$290	-	\$290	\$1	\$291
20001 Emergency Management	16,279,759	0.469%	\$14,447	-	\$14,447	\$55	\$14,502
22001 District Attorney	116,010,276	3.345%	\$102,947	-	\$102,947	\$389	\$103,336
22002 District Attorney Forensic	491,364	0.014%	\$436	-	\$436	\$2	\$438
23001 Riv Co Dep of Child Supt Svcs	34,594,420	0.998%	\$30,699	-	\$30,699	\$116	\$30,815
24001 Public Defender	38,495,622	1.110%	\$34,161	-	\$34,161	\$129	\$34,290
25001 Sheriff Administration	12,960,985	0.374%	\$11,501	-	\$11,501	\$43	\$11,544
25002 Sheriff Support	46,329,095	1.336%	\$41,112	-	\$41,112	\$155	\$41,267
25003 Sheriff Patrol	336,096,978	9.692%	\$298,250	-	\$298,250	\$1,127	\$299,377
25004 Sheriff Corrections	214,028,485	6.172%	\$189,927	-	\$189,927	\$718	\$190,645
25005 Sheriff Court Services	30,555,880	0.881%	\$27,115	-	\$27,115	\$102	\$27,217
25006 CAC Security	840,656	0.024%	\$746	-	\$746	\$3	\$749
25007 Ben Clark Training Center	13,392,380	0.386%	\$11,884	-	\$11,884	\$45	\$11,929
25010 Sheriff Coroner	10,119,349	0.292%	\$8,980	-	\$8,980	\$34	\$9,014
25011 Sheriff -Public Administrator	1,829,935	0.053%	\$1,624	-	\$1,624	\$6	\$1,630
22250-25051 Sheriff Cal-ID	4,523,023	0.130%	\$4,014	-	\$4,014	\$15	\$4,029
22250-25052 Sheriff Cal-DNA	243,000	0.007%	\$216	-	\$216	\$1	\$217
22250-25053 Sheriff Cal-Photo	114,805	0.003%	\$102	-	\$102	-	\$102
37200-26001 Juvenile Hall	40,015,470	1.154%	\$35,509	-	\$35,509	\$134	\$35,643
26002 Probation	56,760,785	1.637%	\$50,369	-	\$50,369	\$190	\$50,559
26004 Court Placement Care	9,154	0.000%	\$8	-	\$8	-	\$8
26007 Administration & Support	11,776,131	0.340%	\$10,450	-	\$10,450	\$40	\$10,490
30300-27001 Cont & Land Aqu-Fire	285	0.000%	\$0	-	\$0	-	\$0
27002 Fire Protection	94,470,409	2.724%	\$83,832	-	\$83,832	\$317	\$84,149
27004 Fire Protection-Contract Svc	81,266,285	2.343%	\$72,115	-	\$72,115	\$273	\$72,388
28001 Agricultural Commisioner	5,610,791	0.162%	\$4,979	-	\$4,979	\$19	\$4,998
51215-29001 Local Agency Formation Comm	791,435	0.023%	\$702	-	\$702	\$3	\$705

Date Printed: 6/21/2017

11001 County Executive Office Schedule 3.6.4

Detail Allocations - Gen County Admin (continued)

betan Anocations - Gen County Admin (continu	Allocation	Allocation			Department		
Department	Units	Percent	1st Allocation	Direct Billed	Allocation	2nd Allocation	Total
20200-31002 TLMA Administrative Services	7,128,998	0.206%	\$6,326	-	\$6,326	\$24	\$6,350
20200-31003 Consolidated Counter Services	2,179,290	0.063%	\$1,934	-	\$1,934	\$7	\$1,941
20200-31005 Environmental Programs	639,517	0.018%	\$568	-	\$568	\$2	\$570
20250-31101 Building & Safety	5,396,512	0.156%	\$4,789	-	\$4,789	\$18	\$4,807
31201 Planning	6,624,295	0.191%	\$5,878	-	\$5,878	\$22	\$5,900
20000-31301 Transportation	51,112,788	1.474%	\$45,357	-	\$45,357	\$171	\$45,528
20260-31302 Surveyor	4,065,922	0.117%	\$3,608	-	\$3,608	\$14	\$3,622
22400-31304 Supervisorial Dist No 4	788,900	0.023%	\$700	-	\$700	\$3	\$703
20000-31305 Transportation Const Projects	154,895,302	4.467%	\$137,453	-	\$137,453	\$520	\$137,973
20000-31307 Transportation Equipment	5,882,531	0.170%	\$5,220	-	\$5,220	\$20	\$5,240
22650-31308 TLMA ALUC	433,982	0.013%	\$385	-	\$385	\$1	\$386
31401 Code Enforcement	11,602,100	0.335%	\$10,296	-	\$10,296	\$39	\$10,335
41001 MH-Public Guardian	4,782,641	0.138%	\$4,244	-	\$4,244	\$16	\$4,260
41002 RUHS- Behavioral Health Treatment	141,843,856	4.090%	\$125,871	-	\$125,871	\$476	\$126,347
41003 Detention	11,376,910	0.328%	\$10,096	-	\$10,096	\$38	\$10,134
41004 MH Administration	34,361,947	0.991%	\$30,493	=	\$30,493	\$115	\$30,608
41005 Mental Health Substance Abuse	14,923,901	0.430%	\$13,243	-	\$13,243	\$50	\$13,293
42001 RUHS- Public Health	62,591,407	1.805%	\$55,543	-	\$55,543	\$210	\$55,753
42002 California Childrens Services	21,401,140	0.617%	\$18,991	=	\$18,991	\$72	\$19,063
42004 Environmental Health	25,758,290	0.743%	\$22,858	-	\$22,858	\$86	\$22,944
42006 Animal Control Services	23,780,062	0.686%	\$21,102	-	\$21,102	\$80	\$21,182
42007 RUHS- Ambulatory Care	37,871,536	1.092%	\$33,607	=	\$33,607	\$127	\$33,734
40050-43001 RUHS - Medical Center	464,814,981	13.404%	\$412,473	-	\$412,473	\$1,559	\$414,032
43002 Med Indigent Services Program	2,618,078	0.075%	\$2,323	-	\$2,323	\$9	\$2,332
43003 Correctional Health Systems	37,231,600	1.074%	\$33,039	-	\$33,039	\$125	\$33,164
40200-45001 Department of Waste Resources	71,705,712	2.068%	\$63,631	-	\$63,631	\$241	\$63,872
65730-51001 DPSS Administration	449,926,447	12.974%	\$399,261	-	\$399,261	\$1,509	\$400,770
21300-51006 DPSS - Homeless	287,720	0.008%	\$255	-	\$255	\$1	\$256
21050-52001 Local Initiative Admin DCA	1,931,372	0.056%	\$1,714	-	\$1,714	\$6	\$1,720
21050-52002 DCA-Local Initiative Program	2,738,597	0.079%	\$2,430	-	\$2,430	\$9	\$2,439

Date Printed: 6/21/2017

11001 County Executive Office Schedule 3.6.4

Detail Allocations - Gen County Admin (continued)

Donostmont	Allocation Units	Allocation Percent	1st Allocation	Direct Billed	Department Allocation	2nd Allocation	Total
Department 21050-52003 DCA-Other Programs	424,133	0.012%	\$376	Direct Billed	\$376		\$377
21450-53001 Office of Aging-Title III	7,873,819	0.227%	\$6,987	_	\$6,987	•	\$7,013
54001 Veterans Services	1,386,135	0.040%	\$1,230	_	\$1,230	•	\$1,235
63001 Cooperative Extension	674,986	0.019%	\$599	_	\$599		\$601
47200-72002 EDA-Custodial Services	12,444,622	0.359%	\$11,043	_	\$11,043	*	\$11,085
47210-72003 EDA-Maintenance Services	23,456,125	0.676%	\$20,815	-	\$20,815	•	\$20,894
47220-72004 EDA-Real Estate	66,038,114	1.904%	\$58,602	-	\$58,602	•	\$58,824
72005 EDA-Project Management	6,576,123	0.190%	\$5,836	-	\$5,836		\$5,858
45600-73003 Printing Services	2,715,763	0.078%	\$2,410	-	\$2,410	\$9	\$2,419
45700-73004 Supply Services	15,208,606	0.439%	\$13,496	-	\$13,496		\$13,547
45300-73005 Fleet Services	18,850,664	0.544%	\$16,728	-	\$16,728	\$63	\$16,791
45620-73006 Central Mail Services	2,771,483	0.080%	\$2,459	-	\$2,459	\$9	\$2,468
45500-74001 Information Technology	71,724,729	2.068%	\$63,648	-	\$63,648	\$241	\$63,889
74004 RCIT Pass Thru	9,630,546	0.278%	\$8,546	-	\$8,546	\$32	\$8,578
45520-74006 RCIT Communications Solutions	10,335,025	0.298%	\$9,171	-	\$9,171	\$35	\$9,206
22570-74009 RCIT Geographical Info System	1,751,379	0.051%	\$1,554	-	\$1,554	\$6	\$1,560
925002 CORAL-General Govt	487,796	0.014%	\$433	-	\$433	\$2	\$435
25400-931104 Regnl Parks & Open-Space Dist	20,696,288	0.597%	\$18,366	-	\$18,366	\$69	\$18,435
51220-933201 Riverside County Trans Comm	2,762	0.000%	\$2	-	\$2	-	\$2
51470-937001 Van Horn Regional Treatment	46,371	0.001%	\$41	-	\$41	-	\$41
25800-938001 RCCFC - Agency	21,117,935	0.609%	\$18,740	-	\$18,740	\$71	\$18,811
15100-947200 Flood Cont Dist Admin	10,322,993	0.298%	\$9,161	-	\$9,161	\$35	\$9,196
51360-960001 Law Library	1,142,403	0.033%	\$1,014	-	\$1,014	\$4	\$1,018
900101-915301 Various CSAs	7,166,421	0.207%	\$6,359	-	\$6,359	\$24	\$6,383
00 All Other	11,419,563	0.329%	\$10,134	-	\$10,134	\$38	\$10,172
Subtotals	3,467,793,722	100.000%	\$3,077,294	-	\$3,077,294	\$11,607	\$3,088,901
Direct Billed					-		-
Total Full Functional Cost					\$3,077,294		\$3,088,901

Allocation Basis: Expenditures per dept ID excluding, capital, transfers and debt

Date Printed: 6/21/2017

11001 County Executive Office Schedule 3.6.5

Detail Allocations - Criminal Justice System Dir

	Allocation	Allocation			Department		
Department	Units	Percent	1st Allocation	Direct Billed	Allocation	2nd Allocation	Total
22001 District Attorney	116,010,276	14.982%	\$154,345	-	\$154,345	\$582	\$154,927
24001 Public Defender	38,495,622	4.971%	\$51,216	=	\$51,216	\$193	\$51,409
25001 Sheriff Administration	12,960,985	1.674%	\$17,244	-	\$17,244	\$65	\$17,309
25003 Sheriff Patrol	336,096,978	43.404%	\$447,157	-	\$447,157	\$1,687	\$448,844
25004 Sheriff Corrections	214,028,485	27.640%	\$284,752	-	\$284,752	\$1,074	\$285,826
26002 Probation	56,760,785	7.330%	\$75,517	-	\$75,517	\$285	\$75,802
Subtotals	774,353,131	100.000%	\$1,030,230	-	\$1,030,230	\$3,886	\$1,034,116
Direct Billed					-		-
Total Full Functional Cost					\$1,030,230		\$1,034,116

Allocation Basis: Direct to deptID supported based on expenditures per deptID

County of Riverside OMB A-87 Cost Allocation Plan

Date Printed: 6/21/2017

11001 County Executive Office Schedule 3.6.6

Detail Allocations - Successor Agency

	Allocation	Allocation			Department		
Department	Units	Percent	1st Allocation	Direct Billed	Allocation	2nd Allocation	Total
60045-19009 Successor Agency to the RDA	100	100.000%	\$856,804	(\$842,659)	\$14,145	\$3,232	\$17,377
Subtotals	100	100.000%	\$856,804	(\$842,659)	\$14,145	\$3,232	\$17,377
Direct Billed					\$842,659		\$842,659
Total Full Functional Cost					\$856,804		\$860,036

Allocation Basis: Direct cost

County of Riverside OMB A-87 Cost Allocation Plan

Date Printed: 6/21/2017

11001 County Executive Office Schedule 3.6.7

Detail Allocations - RUHS

	Allocation	Allocation			Department		
Department	Units	Percent	1st Allocation	Direct Billed	Allocation	2nd Allocation	Total
40050-43001 RUHS - Medical Center	100	100.000%	\$279,260	(\$274,650)	\$4,610	\$1,053	\$5,663
Subtotals	100	100.000%	\$279,260	(\$274,650)	\$4,610	\$1,053	\$5,664
Direct Billed					\$274,650		\$274,650
Total Full Functional Cost					\$279,260		\$280,314

Allocation Basis: Direct Cost

County of Riverside OMB A-87 Cost Allocation Plan

Date Printed: 6/21/2017

11001 County Executive Office Schedule 3.6.8

Detail Allocations - Indigent Defense

	Allocation	Allocation			Department		
Department	Units	Percent	1st Allocation	Direct Billed	Allocation	2nd Allocation	Total
11099 Indigent Defense	100	100.000%	\$135,328	(\$133,094)	\$2,234	\$510	\$2,744
Subtotals	100	100.000%	\$135,328	(\$133,094)	\$2,234	\$510	\$2,745
Direct Billed					\$133,094		\$133,094
Total Full Functional Cost					\$135,328		\$135,839

Allocation Basis: Direct Cost

Date Printed: 6/21/2017

11001 County Executive Office Schedule 3.7

Summary of Allocated Costs

Department Total	CEO Admin Services	Coral Accounting	Flood Control	Gen County Admin	Criminal Justice System Dir	Successor Agency
11001 County Executive Office \$6,5	- 00	-	-	\$6,500	-	-
13001 Auditor-Controller \$6,8	- 34	-	-	\$6,834	-	-
13002 Audits and Specialized Accounting \$1,3		-	-	\$1,377	-	-
13003 Payroll \$2,2	- 38	-	-	\$2,238	-	-
15001 County Counsel \$23,2	38 \$11,607	-	-	\$11,631	-	-
11301 Human Resources \$27,2	57 \$6,448	-	-	\$20,809	-	-
73001 Purchasing \$3,4	- 05	-	-	\$3,405	-	-
72001 EDA FM - Admin \$4,5	- 66	-	-	\$4,566	-	-
72006 EDA Energy \$25,6	35 -	-	-	\$25,635	-	-
72007 EDA Parking \$1,7	- 65	-	-	\$1,765	-	-
Subtotal for CSD \$102,8	14 \$18,055	-	-	\$84,759	-	-
10001 Board of Supervisors \$56,0	52 \$48,855	-	-	\$7,196	-	-
10002 Assessment Appeals Board \$8	79 -	-	-	\$879	-	-
11009 Contrib To Trial Court Funding	\$2 -	-	-	\$2	-	-
11010 Contribution to Other Funds	\$0 -	-	=	\$0	=	-
11014 County Contrib to HIth & MH	\$0 -	-	-	\$0	-	-
11021 Interest on Trans & Teeter \$	- 67	-	-	\$67	-	-
11029 Legislative-Admin Support \$2,9	87 -	-	-	\$2,987	-	-
11033 Confidential Court Orders \$2	- 33	-	-	\$233	-	-
22450-11036 Wc-Mshcp \$2,9	52 -	-	-	\$2,952	-	-
30500-11037 Devel. Impact Fee Op Org \$2	- 24	-	-	\$224	-	-
11038 EO Subfund Operations \$3	26 -	-	=	\$326	=	-
11039 Court Facilities \$1,5	62 -	-	-	\$1,562	-	-
35000-11040 Pension Obligation Bonds \$2,9	- 68	-	-	\$2,968	-	-
11043 Court Reporting Transcripts \$1,0	- 84	-	-	\$1,084	-	-
11044 Grand Jury Admin \$4	03 -	-	-	\$403	-	-



Date Printed: 6/21/2017

11001 County Executive Office Schedule 3.7

Department	Total	CEO Admin Services	Coral Accounting	Flood Control	Gen County Admin	Criminal Justice System Dir	Successor Agency
11050 Natl Pollutant Dschrg Elim Sys	\$703	-	-	-	\$703	-	-
11099 Indigent Defense	\$26,584	\$14,764	-		\$9,076	-	-
22000-11303 Air Quality Division	\$414	-	-		\$414	-	-
45860-11306 Delta Dental PPO	\$438	-	-		\$438	-	-
46020-11307 Property Insurance	\$5,797	-	-		\$5,797	-	-
46100-11308 Workers Compensation	\$7,077	-	-	-	\$7,077	-	-
46000-11309 Malpractice Insurance	\$2,393	-	-	-	\$2,393	-	-
45960-11310 Liability Insurance	\$9,627	-	-	-	\$9,627	-	-
46080-11311 Unemployment Insurance	\$125	-	-	-	\$125	-	-
46060-11312 STD Disability Insurance	\$310	-	-	-	\$310	-	-
46040-11313 Safety Loss Control	\$1,841	-	-	-	\$1,841	-	-
47000-11318 Temporary Assistance	\$4,170	-	-	-	\$4,170	-	-
45800-11320 Exclusive Provider Option	\$15,025	-	-	-	\$15,025	-	-
46100-11322 Employee Assistance Services	\$1,197	-	-	-	\$1,197	-	-
45920-11325 Local Advantage Blythe Dental	\$2	-	-	-	\$2	-	-
45900-11326 Local Advantage Plus Dental	\$57	-	-	-	\$57	-	-
46120-11329 Occupational Health & Wellness	\$3,077	-	-	-	\$3,077	-	-
46100-11330 Culture of Health	\$687	-	-	-	\$687	-	-
22050-11501 CFD Assessment Dist Admin	\$596	-	-		\$596	-	-
12001 Assessor	\$23,793	-	-	-	\$23,793	-	-
12002 County Clerk-Recorder	\$15,155	-	-	-	\$15,155	-	-
45100-12003 Records Mgmt & Archives Program	\$1,463	-	-	-	\$1,463	-	-
33600-12004 CREST	\$5,009	-	-		\$5,009	-	-
14001 Treasurer-Tax Collector	\$11,575	-	-		\$11,575	-	-
17001 Registrar of Voters	\$9,542	-	-		\$9,542	-	-
21100-19001 AgencyAdministration	\$3,539	-	-	-	\$3,539	-	-
21350-19002 HUD-CDBG Home Grants	\$1,884	-	-		\$1,884	-	-
21550-19003 Workforce Development	\$13,116	-	-		\$13,116	-	-
40600-19004 Housing Authority (County)	\$10,333	-	-		\$10,333	-	-
21100-19005 Single Family Revenue Bond	\$601	-	-		\$601	-	-

Date Printed: 6/21/2017

11001 County Executive Office Schedule 3.7

Department	Total	CEO Admin Services	Coral Accounting	Flood Control	Gen County Admin	Criminal Justice System Dir	Successor Agency
21250-19006 Home Grant Program	\$319	-			\$319	-	-
21200-19007 EDA/County Free Library	\$5,276	-	-		\$5,276	-	-
60045-19009 Successor Agency to the RDA	\$18,519	-	-		\$1,142	-	\$17,377
19010 Economic Development	\$3,828	-	-		\$3,828	-	-
22100-19107 County Airports	\$2,362	-	-		\$2,362	-	-
22200-19201 Fair And National Date Fest	\$3,285	-	-		\$3,285	-	-
19301 Edward Dean Museum	\$291	-	-	<u> </u>	\$291	=	-
20001 Emergency Management	\$14,502	-	-		\$14,502	-	-
22001 District Attorney	\$289,268	\$31,005	-		\$103,336	\$154,927	-
22002 District Attorney Forensic	\$438	-	-		\$438	-	-
23001 Riv Co Dep of Child Supt Svcs	\$41,184	\$10,370	-		\$30,815	-	-
24001 Public Defender	\$87,240	\$1,541	-		\$34,290	\$51,409	-
25001 Sheriff Administration	\$70,969	\$42,116	-		\$11,544	\$17,309	-
25002 Sheriff Support	\$41,267	-	-		\$41,267	· _	-
25003 Sheriff Patrol	\$748,221	-	-		\$299,377	\$448,844	-
25004 Sheriff Corrections	\$476,471	-	-		\$190,645	\$285,826	-
25005 Sheriff Court Services	\$27,217	-	-		\$27,217	· -	-
25006 CAC Security	\$749	-	-		\$749	-	-
25007 Ben Clark Training Center	\$11,929	-	-		\$11,929	-	-
25010 Sheriff Coroner	\$9,014	-	-		\$9,014	. <u>-</u>	-
25011 Sheriff -Public Administrator	\$1,630	-	-		\$1,630	-	-
22250-25051 Sheriff Cal-ID	\$4,029	-	-		\$4,029	-	-
22250-25052 Sheriff Cal-DNA	\$217	-	-		\$217	-	-
22250-25053 Sheriff Cal-Photo	\$102	-	-		\$102	-	-
37200-26001 Juvenile Hall	\$35,643	-	-		\$35,643	-	-
26002 Probation	\$157,260	\$30,899	-		\$50,559	\$75,802	-
26004 Court Placement Care	\$8	-	-		\$8	-	-
26007 Administration & Support	\$10,490	-	-		\$10,490	-	-
30300-27001 Cont & Land Aqu-Fire	\$0	-	-		\$0	-	-
27002 Fire Protection	\$169,856	\$85,707	-		\$84,149	-	-
		•					

Date Printed: 6/21/2017

11001 County Executive Office Schedule 3.7

Department	Total	CEO Admin Services	Coral Accounting	Flood Control	Gen County Admin	Criminal Justice System Dir	Successor Agency
27004 Fire Protection-Contract Svc	\$72,388	-			\$72,388	-	-
28001 Agricultural Commisioner	\$5,322	\$324	-		\$4,998	-	-
51215-29001 Local Agency Formation Comm	\$705	-	-		\$705	-	-
20200-31002 TLMA Administrative Services	\$87,593	\$81,243	-		\$6,350	-	-
20200-31003 Consolidated Counter Services	\$1,941	-	-		\$1,941	-	-
20200-31005 Environmental Programs	\$570	-	-		\$570	-	-
20250-31101 Building & Safety	\$4,807	-	-		\$4,807	-	-
31201 Planning	\$5,900	-	-		\$5,900	-	-
20000-31301 Transportation	\$45,528	-	-		\$45,528	-	-
20260-31302 Surveyor	\$3,622	-	-		\$3,622	-	-
22400-31304 Supervisorial Dist No 4	\$703	-	-		\$703	-	-
20000-31305 Transportation Const Projects	\$137,973	-	-		\$137,973	-	-
20000-31307 Transportation Equipment	\$5,240	-	-		\$5,240	-	-
22650-31308 TLMA ALUC	\$386	-	-		\$386	-	-
31401 Code Enforcement	\$10,335	-	-		\$10,335	-	-
41001 MH-Public Guardian	\$27,669	\$23,408	-		\$4,260	-	-
41002 RUHS- Behavioral Health Treatment	\$126,347	-	-		\$126,347	-	-
41003 Detention	\$10,134	-	-	<u> </u>	\$10,134	-	-
41004 MH Administration	\$30,608	-	-		\$30,608	-	-
41005 Mental Health Substance Abuse	\$13,293	-	-		\$13,293	-	-
42001 RUHS- Public Health	\$78,209	\$22,456	-		\$55,753	-	-
42002 California Childrens Services	\$19,063	-	-		\$19,063	-	-
42004 Environmental Health	\$34,019	\$11,075	-		\$22,944	-	-
42006 Animal Control Services	\$57,988	\$36,806	-		\$21,182	-	-
42007 RUHS- Ambulatory Care	\$34,151	\$417	-		\$33,734	-	-
40050-43001 RUHS - Medical Center	\$419,696	-	-		\$414,032	-	-
43002 Med Indigent Services Program	\$2,332	-	-		\$2,332	-	-
43003 Correctional Health Systems	\$34,550	\$1,386	-		\$33,164	-	-
40200-45001 Department of Waste Resources	\$68,994	\$5,122	-		\$63,872	-	-
65730-51001 DPSS Administration	\$456,571	\$55,800	-		\$400,770	-	-

Date Printed: 6/21/2017

11001 County Executive Office Schedule 3.7

						Criminal	
		CEO Admin	Coral		Gen County	Justice System	Successor
Department	Total	Services	Accounting	Flood Control	Admin	Dir	Agency
21300-51006 DPSS - Homeless	\$256	-	_	-	\$256		-
21050-52001 Local Initiative Admin DCA	\$1,720	-	-	-	\$1,720	-	-
21050-52002 DCA-Local Initiative Program	\$2,439	-	-	-	\$2,439	-	-
21050-52003 DCA-Other Programs	\$377	-	-	-	\$377	-	-
21450-53001 Office of Aging-Title III	\$11,996	\$4,983	-	-	\$7,013	-	-
54001 Veterans Services	\$2,800	\$1,565	_	-	\$1,235	-	-
63001 Cooperative Extension	\$681	\$80	-	-	\$601	-	-
47200-72002 EDA-Custodial Services	\$11,085	-	-	-	\$11,085	-	-
47210-72003 EDA-Maintenance Services	\$20,894	-	-	-	\$20,894	-	-
47220-72004 EDA-Real Estate	\$58,824	-	-	-	\$58,824	-	-
72005 EDA-Project Management	\$5,858	-	-	-	\$5,858	-	-
45600-73003 Printing Services	\$2,419	-	-	-	\$2,419	-	-
45700-73004 Supply Services	\$13,547	-	-	-	\$13,547	-	-
45300-73005 Fleet Services	\$16,791	=	-	-	\$16,791	=	-
45620-73006 Central Mail Services	\$2,468	-	-	-	\$2,468	-	-
45500-74001 Information Technology	\$148,815	\$84,926	-	-	\$63,889	-	-
74004 RCIT Pass Thru	\$8,578	-	-	-	\$8,578	-	-
45520-74006 RCIT Communications Solutions	\$9,206	-	-	-	\$9,206	-	-
22570-74009 RCIT Geographical Info System	\$1,560	-	-	-	\$1,560	-	-
925002 CORAL-General Govt	\$103,032	-	\$102,597	-	\$435	-	-
25400-931104 Regnl Parks & Open-Space Dist	\$23,419	\$4,984	-	-	\$18,435	-	-
51220-933201 Riverside County Trans Comm	\$2	-	-	-	\$2	-	-
51470-937001 Van Horn Regional Treatment	\$41	-	-	-	\$41	-	-
25800-938001 RCCFC - Agency	\$18,811	-	-	-	\$18,811	-	-
15100-947200 Flood Cont Dist Admin	\$12,278	-	-	\$3,083	\$9,196	-	-
51360-960001 Law Library	\$1,018	-	-	-	\$1,018	-	-
900101-915301 Various CSAs	\$6,383	-	-	-	\$6,383	-	-
00 All Other	\$27,102	\$16,931	-	-	\$10,172	-	-
Totals	\$4,889,301	\$634,819	\$102,597	\$3,083	\$3,088,902	\$1,034,116	\$17,377
Direct Billed	\$1,250,403	-	-	-	-	-	\$842,659

Date Printed: 6/21/2017

11001 County Executive Office Schedule 3.7

		CEO Admin	Coral		Gen County	Criminal Justice System	Successor
Department	Total	Services	Accounting	Flood Control	Admin	Dir	Agency
Total Full Functional Cost	\$6,139,704	\$634,819	\$102,597	\$3,083	\$3,088,902	\$1,034,116	\$860,036
Less Direct Billed	(\$1,250,403)	-	-	-	-	-	(\$842,659)
Less CSD Amounts	(\$102,814)	(\$18,055)	-	-	(\$84,759)	-	-
Total Receiving Department Allocation	\$4,786,487	\$616,764	\$102,597	\$3,083	\$3,004,143	\$1,034,116	\$17,377

Date Printed: 6/21/2017

11001 County Executive Office Schedule 3.7

		Indigent	
Department Total	RUHS	Defense	Unallowed
11001 County Executive Office \$6,500	-		
13001 Auditor-Controller \$6,834	-		
13002 Audits and Specialized Accounting \$1,377	-		
13003 Payroll \$2,238	-		
15001 County Counsel \$23,238	-		
11301 Human Resources \$27,257	-		
73001 Purchasing \$3,405	-		
72001 EDA FM - Admin \$4,566	-		
72006 EDA Energy \$25,635	-		
72007 EDA Parking \$1,765	-		
Subtotal for CSD \$102,814	-		
	•		
10001 Board of Supervisors \$56,052	-		
10002 Assessment Appeals Board \$879	-		
11009 Contrib To Trial Court Funding \$2	-		
11010 Contribution to Other Funds \$0	-		
11014 County Contrib to Hlth & MH \$0	-		
11021 Interest on Trans & Teeter \$67	-		
11029 Legislative-Admin Support \$2,987	-		
11033 Confidential Court Orders \$233	-		
22450-11036 Wc-Mshcp \$2,952	-		
30500-11037 Devel. Impact Fee Op Org \$224	-		
11038 EO Subfund Operations \$326	-		
11039 Court Facilities \$1,562	-		
35000-11040 Pension Obligation Bonds \$2,968	-		
11043 Court Reporting Transcripts \$1,084	-		
11044 Grand Jury Admin \$403	-		

Date Printed: 6/21/2017

11001 County Executive Office Schedule 3.7

Department	Total	RUHS	Indigent Defense	Unallowed
11050 Natl Pollutant Dschrg Elim Sys	\$703	KUNS -	Defense -	- Unanowed
11099 Indigent Defense	\$26,584	_	\$2,744	_
22000-11303 Air Quality Division	\$414	_	-	_
45860-11306 Delta Dental PPO	\$438	_	-	_
46020-11307 Property Insurance	\$5,797	_	_	_
46100-11308 Workers Compensation	\$7,077	-	-	_
46000-11309 Malpractice Insurance	\$2,393	-	-	_
45960-11310 Liability Insurance	\$9,627	-	-	-
46080-11311 Unemployment Insurance	\$125	=	-	-
46060-11312 STD Disability Insurance	\$310	-	-	-
46040-11313 Safety Loss Control	\$1,841	=	-	-
47000-11318 Temporary Assistance	\$4,170	=	-	-
45800-11320 Exclusive Provider Option	\$15,025	-	-	-
46100-11322 Employee Assistance Services	\$1,197	-	-	-
45920-11325 Local Advantage Blythe Dental	\$2	-	-	-
45900-11326 Local Advantage Plus Dental	\$57	-	-	-
46120-11329 Occupational Health & Wellness	\$3,077	-	-	-
46100-11330 Culture of Health	\$687	-	-	-
22050-11501 CFD Assessment Dist Admin	\$596	-	-	-
12001 Assessor	\$23,793	_	-	-
12002 County Clerk-Recorder	\$15,155	_	-	_
45100-12003 Records Mgmt & Archives Program	\$1,463	-	-	-
33600-12004 CREST	\$5,009	-	-	-
14001 Treasurer-Tax Collector	\$11,575	-	-	-
17001 Registrar of Voters	\$9,542	_	-	-
21100-19001 AgencyAdministration	\$3,539	_	-	-
21350-19002 HUD-CDBG Home Grants	\$1,884	_	-	-
21550-19003 Workforce Development	\$13,116	-	-	-
40600-19004 Housing Authority (County)	\$10,333	_	-	_
21100-19005 Single Family Revenue Bond	\$601	-	-	-
- ·	ı			

Date Printed: 6/21/2017

11001 County Executive Office Schedule 3.7

			Indigent	
Department Total	RUH	S	Defense	Unallowed
21250-19006 Home Grant Program	\$319	-	-	-
21200-19007 EDA/County Free Library \$	5,276	-	-	-
60045-19009 Successor Agency to the RDA \$1	8,519	-	-	-
19010 Economic Development \$	3,828	-	-	-
22100-19107 County Airports \$	2,362	-	-	-
22200-19201 Fair And National Date Fest \$	3,285	-	-	-
19301 Edward Dean Museum	\$291	-	-	-
20001 Emergency Management \$1	4,502	-	-	-
22001 District Attorney \$28	9,268	-	=	-
22002 District Attorney Forensic	\$438	-	=	-
23001 Riv Co Dep of Child Supt Svcs \$4	1,184	-	-	-
24001 Public Defender \$8	7,240	-	-	-
25001 Sheriff Administration \$7	0,969	-	-	-
25002 Sheriff Support \$4	1,267	-	-	-
25003 Sheriff Patrol \$74	8,221	-	-	-
25004 Sheriff Corrections \$47	6,471	-	-	-
25005 Sheriff Court Services \$2	7,217	-	-	-
25006 CAC Security	\$749	-	-	-
25007 Ben Clark Training Center \$1	1,929	-	-	-
25010 Sheriff Coroner \$	9,014	-	-	-
25011 Sheriff -Public Administrator \$	1,630	-	-	-
22250-25051 Sheriff Cal-ID \$	4,029	-	-	-
22250-25052 Sheriff Cal-DNA	\$217	-	-	-
22250-25053 Sheriff Cal-Photo	\$102	-	-	-
37200-26001 Juvenile Hall \$3	5,643	-	-	-
26002 Probation \$15	7,260	-	-	-
26004 Court Placement Care	\$8	-	-	-
26007 Administration & Support \$1	0,490	-	-	-
30300-27001 Cont & Land Aqu-Fire	\$0	-	-	-
27002 Fire Protection \$16	9,856	-	-	-

Date Printed: 6/21/2017

11001 County Executive Office Schedule 3.7

.	T-1-1		Indigent	Hardley 1
Department 27004 Fire Protection-Contract Svc	Total	RUHS	Defense	Unallowed
	\$72,388	-	-	•
28001 Agricultural Commissioner	\$5,322	-	-	•
51215-29001 Local Agency Formation Comm	\$705	-	-	•
20200-31002 TLMA Administrative Services	\$87,593	-	-	•
20200-31003 Consolidated Counter Services	\$1,941	-	-	•
20200-31005 Environmental Programs	\$570	-	-	
20250-31101 Building & Safety	\$4,807	-	-	
31201 Planning	\$5,900	-	=	
20000-31301 Transportation	\$45,528	-	-	•
20260-31302 Surveyor	\$3,622	-	-	•
22400-31304 Supervisorial Dist No 4	\$703	-	-	
20000-31305 Transportation Const Projects	\$137,973	-	-	•
20000-31307 Transportation Equipment	\$5,240	-	-	•
22650-31308 TLMA ALUC	\$386	-	-	
31401 Code Enforcement	\$10,335	-	-	
41001 MH-Public Guardian	\$27,669	=	-	•
41002 RUHS- Behavioral Health Treatment	\$126,347	-	-	
41003 Detention	\$10,134	-	-	
41004 MH Administration	\$30,608	-	-	
41005 Mental Health Substance Abuse	\$13,293	-	-	
42001 RUHS- Public Health	\$78,209	-	-	•
42002 California Childrens Services	\$19,063	-	-	
42004 Environmental Health	\$34,019	-	=	•
42006 Animal Control Services	\$57,988	-	-	
42007 RUHS- Ambulatory Care	\$34,151	-	-	
40050-43001 RUHS - Medical Center	\$419,696	\$5,663	-	
43002 Med Indigent Services Program	\$2,332	-	-	
43003 Correctional Health Systems	\$34,550	-	-	
40200-45001 Department of Waste Resources	\$68,994	-	-	
65730-51001 DPSS Administration	\$456,571	-	-	
	· · · I			

Date Printed: 6/21/2017

11001 County Executive Office Schedule 3.7

Domostro	Total	RUHS	Indigent Defense	Unallowed
Department 21300-51006 DPSS - Homeless	\$256	KUHS -	Defense _	Unallowed
21050-52001 Local Initiative Admin DCA	\$1,720	_		
21050-52002 DCA-Local Initiative Program	\$2,439	_	_	_
21050-52003 DCA-Other Programs	\$377	_	_	_
21450-53001 Office of Aging-Title III	\$11,996	_		
54001 Veterans Services	\$2,800	_		
63001 Cooperative Extension	\$681	-	_	_
47200-72002 EDA-Custodial Services	\$11,085	-	_	_
47210-72003 EDA-Custodial Services		-	-	-
47220-72003 EDA-Maintenance Services 47220-72004 EDA-Real Estate	\$20,894 \$58,824	-	-	-
	\$5,858	-	-	-
72005 EDA-Project Management		-	-	-
45600-73003 Printing Services	\$2,419	-	-	-
45700-73004 Supply Services	\$13,547	-	-	-
45300-73005 Fleet Services	\$16,791	-	-	-
45620-73006 Central Mail Services	\$2,468	-	-	-
45500-74001 Information Technology	\$148,815	-	-	-
74004 RCIT Pass Thru	\$8,578	-	-	-
45520-74006 RCIT Communications Solutions	\$9,206	-	-	-
22570-74009 RCIT Geographical Info System	\$1,560	-	-	=
925002 CORAL-General Govt	\$103,032	-	-	-
25400-931104 Regnl Parks & Open-Space Dist	\$23,419	-	-	-
51220-933201 Riverside County Trans Comm	\$2	-	-	-
51470-937001 Van Horn Regional Treatment	\$41	-	-	-
25800-938001 RCCFC - Agency	\$18,811	-	-	-
15100-947200 Flood Cont Dist Admin	\$12,278	-	-	-
51360-960001 Law Library	\$1,018	-	-	-
900101-915301 Various CSAs	\$6,383	-	-	-
00 All Other	\$27,102			-
Totals	\$4,889,301	\$5,663	\$2,744	-
Direct Billed	\$1,250,403	\$274,650	\$133,094	-

County of Riverside OMB A-87 Cost Allocation Plan

Date Printed: 6/21/2017

11001 County Executive Office Schedule 3.7

			Indigent		
Department	Total	RUHS	Defense	Unallowed	
Total Full Functional Cost	\$6,139,704	\$280,313	\$135,838	-	
Less Direct Billed	(\$1,250,403)	(\$274,650)	(\$133,094)	-	
Less CSD Amounts	(\$102,814)	-	-	-	
Total Receiving Department Allocation	\$4,786,487	\$5,663	\$2,744	-	

Narratives

County of Riverside OMB A-87 Cost Allocation Plan

Date Printed: 6/21/2017

13001 Auditor-Controller Schedule 4.1

Ine Auditor-Controller is the chief accounting and disbursing officer of the County. The responsibilities of the Controller function includes providing the County of Riverside with professional fiscal leadership through accounting, disbursement and audit services, monitoring financial performance and providing financial reports, information and advice. Further, the Auditor-Controller assists in development of sound financial management policies and procedures. The Auditor-Controller is responsible for reviewing, proposing, and installing accounting systems and improved methods, controls and forms. In addition, the Auditor-Controller maintains appropriation and budgetary controls, provides financial reports, and examines accounting records of departments and special districts for which the Board of Supervisors is the governing body.

Salaries and benefits are analyzed by each employee's time and are allocated by function. Services and supply costs are allocated based on salary distribution percentages except where a cost can be directly identified to a function.

The direct bills recorded in General Accounting include multiple function costs but can not be broken out separately so they are included in the General Accounting function as a whole.

The Auditor-Controller's office is divided into the following functions:

Budget Preparation - Allocates cost based on expenditures per department.

Claims & Disb - Allocates cost based on the number of vendor warrant journal lines by department.

Capital Asset - Allocates cost based on the number of capital assets per department.

General Acctg - Allocates costs based on number of processed journal lines per department.

Allocates Auditor-Controller administrative cost directly to Internal Audit function for further

Internal Audit Support - allocation; see Narrative Schedule 5.1.

Allocates Auditor-Controller administrative cost directly to Specialized Accounting function for

Specialized Acctg Supt - further allocation; See Narrative Schedule 5.1.

Allocates Auditor-Controller administrative cost directly to the Payroll function for further

Internal Payroll Support - allocation; see Narrative Schedule 6.1.

External Audit - Allocates associated cost for external audit based on direct billing per department.

DPSS Administration - Property Tax/

Allocates the cost of DPSS administration based on direct cost identifed through hours worked.

Unallowable - Not further allocated

Date Printed: 6/21/2017

13001 Auditor-Controller Schedule 4.2

Revenue Reconciliation

					General	
Account	Account Description	Amount	Off the Top	Direct Billed	Government	Description
C/A	572000 Intra-DPSS	\$165,000	=	\$165,000	=	_
C/A	574000 Intra-In Direct Costs	\$831,378	-	\$831,378	-	
						redit given in 13002 where expense was applied.
C/A	572800 Intra-Misc.	\$115,821	-	\$4,700	\$111,121 Tr	ansfer revenue to 13002
	Total for C/A	\$1,112,199	-	\$1,001,078	\$111,121	
REV	700020 Prop Tax Current Secured	\$209,175,649	-	-	\$209,175,649 Ta	axes - unallowed
REV	701020 Prop Tax Current Unsecured	\$8,625,101	=	-	\$8,625,101 Ta	axes - unallowed
REV	704000 Prop Tax Current Supplemental	\$2,910,701	=	-	\$2,910,701 Ta	axes - unallowed
REV	705000 Prop Tax Prior Supplemental	\$1,216,516	=	-	\$1,216,516 Ta	axes - unallowed
REV	710020 Sales & Use Taxes	\$29,497,257	=	-	\$29,497,257 Ta	axes - unallowed
REV	714000 Non Commn Aircraft	\$184,980	=	-	\$184,980 Ta	axes - unallowed
REV	715070 RDV Prty Tax, LMIH Resdul Asts	\$10,509,053	=	-	\$10,509,053 Ta	axes - unallowed
REV	750200 CA-Motor Vehicle In-Lieu Tax	\$220,882,441	=	-	\$220,882,441 St	ate Unallowed
REV	750600 CA Undistributed Realignment	\$482,332	-	-	\$482,332	
REV	752800 CA-Homeowners Tax Relief	\$2,538,077	-	-	\$2,538,077 St	ate Unallowed
REV	752820 CA-Suppl Homeowners Tax Relief	\$36,566	=	-	\$36,566 St	ate Unallowed
REV	753620 CA-Mandate Reimbursement	\$11,000,420	=	-	\$11,000,420 St	ate Unallowed
REV	764500 Federal In Lieu Taxes	\$3,595,987	=	-	\$3,595,987 Fe	ederal Unallowed
REV	770020 Correction Of Fixed Charges	\$22,947	=	=	\$22,947 Ou	utside Agency unallowed
REV	770030 Prop Tax Colln Fees R&T 95.2	\$118,886	=	=	\$118,886 Ta	axes Unallowed

Date Printed: 6/21/2017

13001 Auditor-Controller Schedule 4.2

Revenue Reconciliation (continued)

					General	
Account	Account Description	Amount	Off the Top	Direct Billed	Government	Description
REV	770040 R & T 2188 Timeshare Asmnt Fee	\$314,888	-	-	\$314,888 Ou	itside Agency unallowed
REV	770070 Supplemental 5% Charge R&T75.6	\$378,001	-	-	\$378,001 Su	pplemental Tax unallowed
REV	770500 Auditor-Accounting Fees	\$83,995	-	\$83,995	=	
REV	770540 Electronic Payables	\$863,020	-	-	\$863,020 Ou	tside Agency unallowed
REV	770550 Redevelopment ABx1 26	\$727,007	-	-	\$727,007 Ou	tside Agency unallowed
REV	772830 Collection Charges	\$1,577,204	-	-	\$1,577,204 Ou	itside Agency unallowed
REV	772870 Reimb From Trial Court Funding	-	-	-	- Ou	tside Agency unallowed
REV	777520 Reimbursement For Services	\$123,826	-	-	\$123,826 Tax	xes and outside agency unallowed
REV	778200 Interfnd -Miscellaneous	\$34,274	-	\$34,274	-	
REV	778280 Interfnd -Reimb For Service	\$49,284	-	\$29,450	\$19,834 boo	oked. \$1,320 unallowed recovery
REV	780180 Sale Of Books	\$152	-	-	\$152 Sa	le of Prop unallowed
REV	781000 Contractual Revenue	\$97,337,412	-	-	\$97,337,412 Ou	tside Agency unallowed
REV	781080 Cash Over-Short	\$15,305	-	-	\$15,305 Adj	justment unallowed
REV	781100 El Sobrante Land Fill	\$2,891,518	-	-	\$2,891,518 Ou	tside Agency unallowed
REV	781120 Rebates & Refunds	\$13,346	-	-	\$13,346 Re	bates unallowable
REV	781140 Unclaimed Money	\$16	-	=	\$16 und	claimed prop unallowed
REV	781360 Other Misc Revenue	\$118	-	-		claimed prop unallowed
	Total for REV	\$605,206,279	-	\$147,719	\$605,058,560	

\$606,318,478	Total per Books	
(\$605,169,681)	Less General Government	
-	Less Off the Top	
(\$1,148,797)	Less Direct Billed	
-	Difference	

Date Printed: 6/21/2017

13001 Auditor-Controller Schedule 4.3

Labor Distribution Summary

		Dudmet				Intonnal Avalit	Consisting
Staff Name Salary	General Admin	Budget Preparation	Claims & Disb	Capital Asset	General Acctg	Internal Audit Support	Specialized Acctg Supt
	436 \$2,760			-	-	\$430	\$174
Andrew Johnson \$55	- 800		- \$55,008	-	-	-	-
Angelle Straka \$60	468 -		- \$60,468	-	-	-	-
Anthony Blayton \$44	674 \$27,797			-	-	\$4,330	\$1,751
April Ashley \$46	793 -			-	-	-	-
Arcelina Wheeler \$15	862 \$9,869			-	-	\$1,538	\$622
Carnergie Bowen \$65	273 \$40,614			-	-	\$6,327	\$2,558
Caroline Kim \$59	847 -		- \$17,444	-	\$42,403	-	-
Chi Huynh \$43	918 -			-	-	-	-
Christopher Reid \$39	174 -		- \$39,174	-	-	-	-
Crisanta Arandia \$65	105 -			-	-	-	-
Crystal Lee \$59	799 -			-	-	-	-
Denene Guzman \$68	551 -		- \$50,836	-	\$17,716	-	-
Donna Zeeb \$93	739 -			-	-	-	-
Edna Flores \$6	382 -			-	-	-	-
Elsa McKinney \$60	719 -		- \$60,719	-	-	-	-
Esteban Hernandez Flores \$82	236 -	\$642	2 -	\$8,576	\$73,019	-	-
Evangelina Gregorio \$85	595 -			-	\$85,595	-	-
Eveny Salinas \$33	180 -			-	-	-	-
Farzana Ezzat \$168	929 \$105,109			-	-	\$16,374	\$6,620
Feng Ming Kao \$73	022 -	•		-	-	-	-
Genevieve Phelps \$59	390 -		- \$59,390	-	-	-	-
Gladys Smith \$67	872 -			-	\$67,872	-	-
Hablework Mamo \$76	574 -			-	\$76,574	-	-
Harris Leong \$86	814 -			-	-	-	-
Heydee Koury \$75	146 -			-	\$75,146	-	-
Jamal Boyce \$70	580 \$43,916			-	-	\$6,842	\$2,765

Date Printed: 6/21/2017

13001 Auditor-Controller Schedule 4.3

Staff Name Salary	General Admin	Budget Preparation	Claims & Disb	Canital Asset	Canaral Assta	Internal Audit	Specialized
Staff Name Salary Jason King \$49,082		Preparation	A.=	Capital Asset	General Acctg \$13,419	Support	Acctg Supt
Jean Marcynyszyn \$57,498			φ35,002	_	φ13,419 -	\$5,573	\$2,253
Jennifer Baechel \$82,030			-	_	-	φυ,υτυ	φ2,233
Jilly Humbert \$50,496			-	_	-	-	-
Judy Green \$69,890			-	_	_	\$6,775	\$2,739
Karen Johnson \$115,787			-	-	-	\$11,223	\$2,739 \$4,538
•		•	-	-	-	\$11,223	\$4,536
Khanh Truong \$50,359		,	-	=	-	-	-
Kristen Chavez \$76,602		•	-	-	-	-	-
Laura Hosking Deguire \$66,807			-	-	-	- #004	- #400
Lillian Allala \$3,102				-	-	\$301	\$122
Linda Dodson \$60,978			Ψ1-1,000	-	\$46,042	-	-
Louise Roberson \$45,892			ψ.σ,σσ <u>=</u>	-	-	-	-
Lucinda Rizk \$40,124			\$40,124	-	-	-	-
Lynne Howarth \$51,886		,	-	-	-	-	-
Maria Gonzalez \$66,847			- \$65,559	-	\$1,288	-	-
Maria Ybanez \$70,671			-	\$9,472	\$61,200	-	-
Marilou Tolentino \$85,136				-	-	-	-
Mary Yip \$66,267				-	\$66,267	-	-
Michael Nunez \$43,376		,		-	-	-	-
Mishay Perkins \$2,111	-		\$2,111	-	-	-	-
Misley Wang \$75,360	-	\$27,534	-	\$452	\$47,374	-	-
Nhat Nguyen \$45,391	-			-	\$45,391	-	-
Pamela Elias \$131,861	-			-	-	-	-
Patricia Hughes \$64,847	-			-	\$64,847	-	-
Patricia Tuttle \$20,846	-			-	-	-	-
Paul Angulo \$210,063	\$130,703			-	-	\$20,362	\$8,232
Paul Robles \$67,681	-			=	\$67,681	-	-
Raffaal Dominnik Nowden \$30,653	\$19,072			-	-	\$2,971	\$1,201
Reginald Arhin \$77,461	-	\$1,324	-	\$26,811	\$49,325	-	-
Robert Valenson \$85,136	-			-	-	-	-

Date Printed: 6/21/2017

13001 Auditor-Controller Schedule 4.3

			Budget				Internal Audit	Specialized
Staff Name	Salary	General Admin	Preparation	Claims & Disb	Capital Asset	General Acctg	Support	Acctg Supt
Roselyne Prasad	\$37,823	-	-	-	-	-	-	-
Ryan Carter	\$92,601	-	-	-	-	\$92,601	-	-
Sharon Rucker	\$55,757	-	-	-	-	· -	-	-
Shirly Chang	\$105,889	-	-	-	-		-	-
Sommixay Loeun	\$85,136	-	-	-	-		-	-
Susan Porte	\$89,628	-	-	\$89,628	-		-	-
Susana Garcia-Bocanegra	\$90,857	-	\$16,215	-	-	\$74,642	-	-
Tanya Harris	\$113,406	-	\$16,100	\$2,831	-	\$94,475	-	-
Yvonne Beingesser	\$62,442	-	-	\$62,442	-	-	-	-
Total	\$4,366,866	\$533,076	\$61,815	\$702,224	\$45,311	\$1,162,877	\$83,046	\$33,575
Total Percentage	100.000%	12.207%	1.416%	16.081%	1.038%	26.630%	1.902%	0.769%

Date Printed: 6/21/2017

13001 Auditor-Controller Schedule 4.3

	Internal Payroll		DPSS	Property Tax/
Staff Name Salary	Support		Administration	Unallowable
Alisha Darden \$4,43		-	-	-
Andrew Johnson \$55,00		-	-	-
Angelle Straka \$60,46		-	-	-
Anthony Blayton \$44,67	\$10,797	-	-	-
April Ashley \$46,79	3 -	-	-	\$46,793
Arcelina Wheeler \$15,86	2 \$3,833	-	-	-
Carnergie Bowen \$65,27	3 \$15,775	-	-	-
Caroline Kim \$59,84	7 -	-	-	-
Chi Huynh \$43,91	8 -	-	-	\$43,918
Christopher Reid \$39,17	-	-	-	=
Crisanta Arandia \$65,10	5 -	-	-	\$65,105
Crystal Lee \$59,79	9 -	-	-	\$59,799
Denene Guzman \$68,55	- 1	-	-	-
Donna Zeeb \$93,73	9 -	-	-	\$93,739
Edna Flores \$6,38	2 -	-	-	\$6,382
Elsa McKinney \$60,71	9 -	-	-	-
Esteban Hernandez Flores \$82,23	- 6	-	-	-
Evangelina Gregorio \$85,59	5 -	-	-	-
Eveny Salinas \$33,18	о -	-	-	\$33,180
Farzana Ezzat \$168,92	9 \$40,825	-	-	-
Feng Ming Kao \$73,02	2 -	-	-	\$73,022
Genevieve Phelps \$59,39	0 -	-	-	-
Gladys Smith \$67,87	- 2	-	-	-
Hablework Mamo \$76,57	-	-	-	-
Harris Leong \$86,81	4 -	-	-	\$86,814
Heydee Koury \$75,14		-	-	-
Jamal Boyce \$70,58		-	-	-

Date Printed: 6/21/2017

13001 Auditor-Controller Schedule 4.3

		Internal Payroll		Property Tax/
Staff Name	Salary	Support	External Audit Administration	
Jason King	\$49,082			-
Jean Marcynyszyn	\$57,498	i i		-
Jennifer Baechel	\$82,030		-	\$82,030
Jilly Humbert	\$50,496		-	\$50,496
Judy Green	\$69,890	i i	-	-
Karen Johnson	\$115,787	\$27,982	-	=
Khanh Truong	\$50,359			\$50,359
Kristen Chavez	\$76,602	-		\$76,602
Laura Hosking Deguire	\$66,807	-		\$66,807
Lillian Allala	\$3,102	\$750		-
Linda Dodson	\$60,978	-		-
Louise Roberson	\$45,892	-		-
Lucinda Rizk	\$40,124	-		-
Lynne Howarth	\$51,886	-		\$51,886
Maria Gonzalez	\$66,847	-		-
Maria Ybanez	\$70,671	-		-
Marilou Tolentino	\$85,136	-		\$85,136
Mary Yip	\$66,267	-		-
Michael Nunez	\$43,376			\$43,376
Mishay Perkins	\$2,111	-		-
Misley Wang	\$75,360			_
Nhat Nguyen	\$45,391			-
Pamela Elias	\$131,861	-		\$131,861
Patricia Hughes	\$64,847	-		· · · · -
Patricia Tuttle	\$20,846			\$20,846
Paul Angulo	\$210,063			-
Paul Robles	\$67,681			_
Raffaal Dominnik Nowden	\$30,653			_
Reginald Arhin	\$77,461			_
Robert Valenson	\$85,136			\$85,136
	ψοο, 1ου			ψου, 100

Date Printed: 6/21/2017

13001 Auditor-Controller Schedule 4.3

				222	
Staff Name	Salary	Internal Payrol Support		DPSS t Administration	Property Tax/ Unallowable
Roselyne Prasad	\$37,823		-	-	- \$37,823
Ryan Carter	\$92,601		-	=	-
Sharon Rucker	\$55,757		=	=	- \$55,757
Shirly Chang	\$105,889		-	-	- \$105,888
Sommixay Loeun	\$85,136		-	-	- \$85,136
Susan Porte	\$89,628		-	-	-
Susana Garcia-Bocanegra	\$90,857		-	-	-
Tanya Harris	\$113,406		-	-	-
Yvonne Beingesser	\$62,442		-	=	-
Total	\$4,366,866	\$207,053	-	-	\$1,537,891
Total Percentage	100.000%	4.741%	-	-	35.217%

Date Printed: 6/21/2017

13001 Auditor-Controller Schedule 4.4

Schedule of costs to be allocated

			General &	Budget				Internal Audit	Specialized
		Amount	Admin	Preparation	Claims & Disb	Capital Asset	General Acctg	Support	Acctg Supt
	Total %		12.207%	1.416%	16.081%	1.038%	26.630%	1.902%	0.769%
Wages and Benefits									
Salaries		\$4,278,158	\$522,247	\$60,559	\$687,959	\$44,391	\$1,139,255	\$81,359	\$32,892
Benefits		\$1,751,126	\$213,765	\$24,788	\$281,594	\$18,170	\$466,317	\$33,302	\$13,463
Wages and Benefits Subtotal	_	\$6,029,284	\$736,012	\$85,346	\$969,553	\$62,561	\$1,605,572	\$114,660	\$46,355
Services and Supplies	Dist	1							
Salaries/Benefits Direct to DPSS /	PROP	\$165,000	-	-	-	-	-	-	-
524560 Auditing and Acct	PROP	\$218,691	\$6,795	-	-	-	\$93,750	\$4,700	-
524760 DP Charges Prop Tax	PROP	\$448,698	-	-	-	-	-	-	-
Other Svc & Supplies	SAL	\$829,614	\$101,273	\$11,743	\$133,408	\$8,608	\$220,923	\$15,777	\$6,378
525440 Reimbursement for Sales	DISA	(\$116,884)	-	-	-	-	-	-	-
525440 Other Professional Service	PROP	\$97,233	\$77,233	-	-	-	-	-	\$20,000
572000 Intra DPSS	DISA	(\$165,000)	-	-	-	-	-	-	-
574000 Intra In Direct	DISA	(\$831,378)	-	-	-	-	-	-	-
572800 Intra-Misc	DISA	(\$115,821)	-	-	-	-	-	-	-
Services and Supplies Subtotal	_	\$530,153	\$185,301	\$11,743	\$133,408	\$8,608	\$314,673	\$20,477	\$26,378
Cost Adjustments		1							
525440 Reimbursement for Sales		\$116,884	-	-	-	-	-	-	-
572000 Intra DPSS		\$165,000	-	=	-	-	-	-	-
574000 Intra In Direct		\$831,378	-	-	-	-	-	-	-
572800 Intra-Misc		\$115,821	-	-	-	-	-	-	-
IASAD Salaries		(\$52,488)	(\$6,407)	(\$743)	(\$8,440)	(\$545)	(\$13,977)	(\$998)	(\$404)
IASAD Benefits		(\$20,466)	(\$2,498)	(\$290)	(\$3,291)	(\$212)	(\$5,450)	(\$389)	(\$157)
IASAD 525440 Cost Plan Prep		(\$20,000)	(\$2,441)	(\$283)	(\$3,216)	(\$208)	(\$5,326)	(\$380)	(\$154)
Cost Adjustments Subtotal	_	\$1,136,129	(\$11,347)	(\$1,316)	(\$14,948)	(\$965)	(\$24,753)	(\$1,768)	(\$715)
Reallocate Admin	_		(\$909,966)	\$14,672	\$166,676	\$10,755	\$276,014	\$19,711	\$7,969
Functional Costs		\$7,695,566	-	\$110,446	\$1,254,689	\$80,959	\$2,171,506	\$153,081	\$79,988

Date Printed: 6/21/2017

13001 Auditor-Controller Schedule 4.4

Schedule of costs to be allocated (continued)

		A	Internal Payroll	Futamed Audit	DPSS	Property Tax/	
	Total %	Amount	Support 4.741%	External Audit	Administration	Unallowable 35.217%	
Wages and Benefits	70147 70		1.1 1170			00.21770	
Salaries		\$4,278,158	\$202,846	_	-	\$1,506,651	
Benefits		\$1,751,126		-	-	\$616,699	
Wages and Benefits Subtotal	_	\$6,029,284		-	-	\$2,123,349	
Services and Supplies	Dist						
Salaries/Benefits Direct to DPSS /	PROP	\$165,000	-	-	\$165,000	-	
524560 Auditing and Acct	PROP	\$218,691	-	\$113,446	-	-	
524760 DP Charges Prop Tax	PROP	\$448,698	-	-	-	\$448,698	
Other Svc & Supplies	SAL	\$829,614	\$39,336	-	-	\$292,167	
525440 Reimbursement for Sales	DISA	(\$116,884)	-	-	-	-	
525440 Other Professional Service	PROP	\$97,233	-	-	-	-	
572000 Intra DPSS	DISA	(\$165,000)	-	-	-	-	
574000 Intra In Direct	DISA	(\$831,378)	-	-	-	-	
572800 Intra-Misc	DISA	(\$115,821)	-	-	-	-	
Services and Supplies Subtotal	_	\$530,153	\$39,336	\$113,446	\$165,000	\$740,865	
Cost Adjustments							
525440 Reimbursement for Sales		\$116,884	-	-	-	-	
572000 Intra DPSS		\$165,000	-	-	-	-	
574000 Intra In Direct		\$831,378	-	-	-	-	
572800 Intra-Misc		\$115,821	-	-	-	-	
IASAD Salaries		(\$52,488)	(\$2,489)	-	-	(\$18,485)	
IASAD Benefits		(\$20,466)	(\$970)	-	-	(\$7,208)	
IASAD 525440 Cost Plan Prep		(\$20,000)	(\$948)	-	-	(\$7,043)	
Cost Adjustments Subtotal	_	\$1,136,129	(\$4,407)	-	-	(\$32,736)	
Reallocate Admin	_		\$49,145	-	-	\$365,025	
Functional Costs		\$7,695,566	\$369,948	\$113,446	\$165,000	\$3,196,504	

Date Printed: 6/21/2017

13001 Auditor-Controller Schedule 4.5

Service to Service Costs

Department	First Incoming	Second Incoming	Budget Preparation	Claims & Disb	Capital Asset	General Acctg	Internal Audit Support	Specialized Acctg Supt
1 Building Depreciation	\$78,418	-	\$1,125	\$12,785	\$825	\$22,128	\$1,560	\$815
2 Equipment Depreciation	\$8,583	=	\$123	\$1,399	\$90	\$2,422	\$171	\$89
11001 County Executive Office	\$6,808	-	\$98	\$1,110	\$72	\$1,921	\$135	\$71
11001 County Executive Office	-	\$26	\$0	\$4	\$0	\$7	\$1	\$0
13001 Auditor-Controller	-	\$125,580	\$1,802	\$20,475	\$1,321	\$35,436	\$2,498	\$1,305
13002 Audits and Specialized Accounting	-	\$50,664	\$727	\$8,260	\$533	\$14,296	\$1,008	\$527
13003 Payroll	-	(\$291)	(\$4)	(\$47)	(\$3)	(\$82)	(\$6)	(\$3)
15001 County Counsel	-	\$16,560	\$238	\$2,700	\$174	\$4,673	\$329	\$172
11301 Human Resources	-	\$17,481	\$251	\$2,850	\$184	\$4,933	\$348	\$182
73001 Purchasing	-	\$847	\$12	\$138	\$9	\$239	\$17	\$9
72006 EDA Energy	-	\$66,310	\$952	\$10,811	\$698	\$18,711	\$1,319	\$689
72007 EDA Parking	-	\$387	\$6	\$63	\$4	\$109	\$8	\$4
Subtotals	\$93,808	\$277,564	\$5,330	\$60,549	\$3,907	\$104,792	\$7,387	\$3,860
Functional Costs	\$7,695	,566	\$110,446	\$1,254,689	\$80,959	\$2,171,506	\$153,081	\$79,988
Total Allocated Costs	\$8,066	,938	\$115,776	\$1,315,237	\$84,866	\$2,276,298	\$160,468	\$83,848

Default Expenditure Distribution

Date Printed: 6/21/2017

13001 Auditor-Controller Schedule 4.5

Service to Service Costs (continued)

,		Second	Internal Payroll		DPSS	Property Tax/	
Department	First Incoming	Incoming	Support	External Audit	Administration	Unallowable	
1 Building Depreciation	\$78,418	-	\$3,770	\$1,156	\$1,681	\$32,572	
2 Equipment Depreciation	\$8,583	-	\$413	\$127	\$184	\$3,565	
11001 County Executive Office	\$6,808	-	\$327	\$100	\$146	\$2,828	
11001 County Executive Office	-	\$26	\$1	\$0	\$1	\$11	
13001 Auditor-Controller	-	\$125,580	\$6,037	\$1,851	\$2,693	\$52,162	
13002 Audits and Specialized Accounting	-	\$50,664	\$2,436	\$747	\$1,086	\$21,044	
13003 Payroll	-	(\$291)	(\$14)	(\$4)	(\$6)	(\$121)	
15001 County Counsel	-	\$16,560	\$796	\$244	\$355	\$6,879	
11301 Human Resources	-	\$17,481	\$840	\$258	\$375	\$7,261	
73001 Purchasing	-	\$847	\$41	\$12	\$18	\$352	
72006 EDA Energy	-	\$66,310	\$3,188	\$978	\$1,422	\$27,543	
72007 EDA Parking	-	\$387	\$19	\$6	\$8	\$161	
Subtotals	\$93,808	\$277,564	\$17,853	\$5,475	\$7,963	\$154,257	
Functional Costs	\$7,695	,566	\$369,948	\$113,446	\$165,000	\$3,196,504	
Total Allocated Costs	\$8,066	,938	\$387,801	\$118,920	\$172,963	\$3,350,761	
			•			Not Allocated	

Default Expenditure Distribution

Date Printed: 6/21/2017

13001 Auditor-Controller Schedule 4.6.1

Detail Allocations - Budget Preparation

	Allocation	Allocation			Department		
Department	Units	Percent	1st Allocation	Direct Billed	Allocation	2nd Allocation	Total
11001 County Executive Office	7,324,289	0.211%	\$236	-	\$236	-	\$236
13001 Auditor-Controller	7,671,636	0.221%	\$247	-	\$247	-	\$247
13002 Audits and Specialized Accounting	1,545,791	0.045%	\$50	-	\$50	\$2	\$52
13003 Payroll	2,512,687	0.072%	\$81	-	\$81	\$3	\$84
15001 County Counsel	13,057,529	0.377%	\$421	-	\$421	\$15	\$436
11301 Human Resources	23,361,798	0.674%	\$753	-	\$753	\$27	\$780
73001 Purchasing	3,822,918	0.110%	\$123	-	\$123	\$4	\$127
72001 EDA FM - Admin	5,125,829	0.148%	\$165	-	\$165	\$6	\$171
72006 EDA Energy	28,778,640	0.830%	\$928	-	\$928	\$33	\$961
72007 EDA Parking	1,980,681	0.057%	\$64	-	\$64	\$2	\$66
10001 Board of Supervisors	8,079,038	0.233%	\$260	-	\$260	\$9	\$269
10002 Assessment Appeals Board	987,073	0.028%	\$32	-	\$32	\$1	\$33
11009 Contrib To Trial Court Funding	2,015	0.000%	\$0	-	\$0	-	\$0
11010 Contribution to Other Funds	187	0.000%	\$0	-	\$0	-	\$0
11014 County Contrib to HIth & MH	149	0.000%	\$0	-	\$0	-	\$0
11021 Interest on Trans & Teeter	75,017	0.002%	\$2	-	\$2	-	\$2
11029 Legislative-Admin Support	3,353,389	0.097%	\$108	-	\$108	\$4	\$112
11033 Confidential Court Orders	261,237	0.008%	\$8	-	\$8	-	\$8
22450-11036 Wc-Mshcp	3,314,126	0.096%	\$107	-	\$107	\$4	\$111
30500-11037 Devel. Impact Fee Op Org	251,287	0.007%	\$8	-	\$8	-	\$8
11038 EO Subfund Operations	365,864	0.011%	\$12	-	\$12	-	\$12
11039 Court Facilities	1,752,972	0.051%	\$57	-	\$57	\$2	\$59
35000-11040 Pension Obligation Bonds	3,332,102	0.096%	\$107	-	\$107	\$4	\$111
11043 Court Reporting Transcripts	1,216,957	0.035%	\$39	-	\$39	\$1	\$40
11044 Grand Jury Admin	451,800	0.013%	\$15	-	\$15	\$1	\$16
11050 Natl Pollutant Dschrg Elim Sys	788,410	0.023%	\$25	-	\$25	\$1	\$26
11099 Indigent Defense	10,189,602	0.294%	\$328	-	\$328	\$12	\$340
22000-11303 Air Quality Division	463,886	0.013%	\$15	-	\$15	\$1	\$16

Date Printed: 6/21/2017

13001 Auditor-Controller Schedule 4.6.1

Detail Allocations - Budget Preparation (continued)

	Allocation	Allocation			Department		
Department	Units	Percent	1st Allocation	Direct Billed	Allocation	2nd Allocation	Total
45860-11306 Delta Dental PPO	491,311	0.014%	\$16	-	\$16	\$1	\$17
46020-11307 Property Insurance	6,507,612	0.188%	\$210	-	\$210	\$8	\$218
46100-11308 Workers Compensation	7,944,400	0.229%	\$256	-	\$256	\$9	\$265
46000-11309 Malpractice Insurance	2,686,117	0.077%	\$87	-	\$87	\$3	\$90
45960-11310 Liability Insurance	10,808,039	0.312%	\$348	-	\$348	\$12	\$360
46080-11311 Unemployment Insurance	140,373	0.004%	\$5	-	\$5	-	\$5
46060-11312 STD Disability Insurance	348,582	0.010%	\$11	-	\$11	-	\$11
46040-11313 Safety Loss Control	2,066,822	0.060%	\$67	-	\$67	\$2	\$69
47000-11318 Temporary Assistance	4,681,073	0.135%	\$151	-	\$151	\$5	\$156
45800-11320 Exclusive Provider Option	16,867,443	0.486%	\$544	-	\$544	\$19	\$563
46100-11322 Employee Assistance Services	1,343,232	0.039%	\$43	-	\$43	\$2	\$45
45920-11325 Local Advantage Blythe Dental	2,704	0.000%	\$0	-	\$0	=	\$0
45900-11326 Local Advantage Plus Dental	64,519	0.002%	\$2	-	\$2	-	\$2
46120-11329 Occupational Health & Wellness	3,453,794	0.100%	\$111	-	\$111	\$4	\$115
46100-11330 Culture of Health	770,748	0.022%	\$25	-	\$25	\$1	\$26
22050-11501 CFD Assessment Dist Admin	669,070	0.019%	\$22	-	\$22	\$1	\$23
12001 Assessor	26,710,515	0.770%	\$861	-	\$861	\$31	\$892
12002 County Clerk-Recorder	17,013,449	0.491%	\$548	-	\$548	\$20	\$568
45100-12003 Records Mgmt & Archives Program	1,641,880	0.047%	\$53	-	\$53	\$2	\$55
33600-12004 CREST	5,623,021	0.162%	\$181	-	\$181	\$6	\$187
14001 Treasurer-Tax Collector	12,994,448	0.375%	\$419	-	\$419	\$15	\$434
17001 Registrar of Voters	10,712,799	0.309%	\$345	-	\$345	\$12	\$357
21100-19001 AgencyAdministration	3,973,205	0.115%	\$128	-	\$128	\$5	\$133
21350-19002 HUD-CDBG Home Grants	2,114,976	0.061%	\$68	-	\$68	\$2	\$70
21550-19003 Workforce Development	14,724,912	0.425%	\$475	-	\$475	\$17	\$492
40600-19004 Housing Authority (County)	11,600,230	0.335%	\$374	-	\$374	\$13	\$387
21100-19005 Single Family Revenue Bond	674,811	0.019%	\$22	-	\$22	\$1	\$23
21250-19006 Home Grant Program	358,248	0.010%	\$12	-	\$12	-	\$12
21200-19007 EDA/County Free Library	5,922,761	0.171%	\$191	-	\$191	\$7	\$198
60045-19009 Successor Agency to the RDA	1,282,554	0.037%	\$41	-	\$41	\$1	\$42



Date Printed: 6/21/2017

13001 Auditor-Controller Schedule 4.6.1

Detail Allocations - Budget Preparation (continued)

• • • •	Allocation	Allocation			Department		
Department	Units	Percent	1st Allocation	Direct Billed	Allocation	2nd Allocation	Total
19010 Economic Development	4,298,010	0.124%	\$139	-	\$139	\$5	\$144
22100-19107 County Airports	2,652,124	0.076%	\$85	-	\$85	\$3	\$88
22200-19201 Fair And National Date Fest	3,688,394	0.106%	\$119	-	\$119	\$4	\$123
19301 Edward Dean Museum	326,762	0.009%	\$11	-	\$11	-	\$11
20001 Emergency Management	16,279,759	0.469%	\$525	-	\$525	\$19	\$544
22001 District Attorney	116,010,276	3.345%	\$3,739	-	\$3,739	\$134	\$3,873
22002 District Attorney Forensic	491,364	0.014%	\$16	-	\$16	\$1	\$17
23001 Riv Co Dep of Child Supt Svcs	34,594,420	0.998%	\$1,115	-	\$1,115	\$40	\$1,155
24001 Public Defender	38,495,622	1.110%	\$1,241	-	\$1,241	\$44	\$1,285
25001 Sheriff Administration	12,960,985	0.374%	\$418	=	\$418	\$15	\$433
25002 Sheriff Support	46,329,095	1.336%	\$1,493	=	\$1,493	\$53	\$1,546
25003 Sheriff Patrol	336,096,978	9.692%	\$10,833	-	\$10,833	\$388	\$11,221
25004 Sheriff Corrections	214,028,485	6.172%	\$6,899	-	\$6,899	\$247	\$7,146
25005 Sheriff Court Services	30,555,880	0.881%	\$985	-	\$985	\$35	\$1,020
25006 CAC Security	840,656	0.024%	\$27	-	\$27	\$1	\$28
25007 Ben Clark Training Center	13,392,380	0.386%	\$432	-	\$432	\$15	\$447
25010 Sheriff Coroner	10,119,349	0.292%	\$326	-	\$326	\$12	\$338
25011 Sheriff -Public Administrator	1,829,935	0.053%	\$59	-	\$59	\$2	\$61
22250-25051 Sheriff Cal-ID	4,523,023	0.130%	\$146	-	\$146	\$5	\$151
22250-25052 Sheriff Cal-DNA	243,000	0.007%	\$8	-	\$8	-	\$8
22250-25053 Sheriff Cal-Photo	114,805	0.003%	\$4	-	\$4	-	\$4
37200-26001 Juvenile Hall	40,015,470	1.154%	\$1,290	-	\$1,290	\$46	\$1,336
26002 Probation	56,760,785	1.637%	\$1,830	-	\$1,830	\$65	\$1,895
26004 Court Placement Care	9,154	0.000%	\$0	-	\$0	-	\$0
26007 Administration & Support	11,776,131	0.340%	\$380	-	\$380	\$14	\$394
30300-27001 Cont & Land Aqu-Fire	285	0.000%	\$0	-	\$0	-	\$0
27002 Fire Protection	94,470,409	2.724%	\$3,045	-	\$3,045	\$109	\$3,154
27004 Fire Protection-Contract Svc	81,266,285	2.343%	\$2,619	-	\$2,619	\$94	\$2,713
28001 Agricultural Commisioner	5,610,791	0.162%	\$181	-	\$181	\$6	\$187
51215-29001 Local Agency Formation Comm	791,435	0.023%	\$26	-	\$26	\$1	\$27

Date Printed: 6/21/2017

13001 Auditor-Controller Schedule 4.6.1

Detail Allocations - Budget Preparation (continued)

	Allocation	Allocation			Department		
Department	Units	Percent	1st Allocation	Direct Billed	Allocation	2nd Allocation	Total
20200-31002 TLMA Administrative Services	7,128,998	0.206%	\$230	-	\$230	\$8	\$238
20200-31003 Consolidated Counter Services	2,179,290	0.063%	\$70	-	\$70	\$3	\$73
20200-31005 Environmental Programs	639,517	0.018%	\$21	-	\$21	\$1	\$22
20250-31101 Building & Safety	5,396,512	0.156%	\$174	-	\$174	\$6	\$180
31201 Planning	6,624,295	0.191%	\$214	-	\$214	\$8	\$222
20000-31301 Transportation	51,112,788	1.474%	\$1,647	-	\$1,647	\$59	\$1,706
20260-31302 Surveyor	4,065,922	0.117%	\$131	-	\$131	\$5	\$136
22400-31304 Supervisorial Dist No 4	788,900	0.023%	\$25	-	\$25	\$1	\$26
20000-31305 Transportation Const Projects	154,895,302	4.467%	\$4,993	-	\$4,993	\$179	\$5,172
20000-31307 Transportation Equipment	5,882,531	0.170%	\$190	-	\$190	\$7	\$197
22650-31308 TLMA ALUC	433,982	0.013%	\$14	-	\$14	\$1	\$15
31401 Code Enforcement	11,602,100	0.335%	\$374	-	\$374	\$13	\$387
41001 MH-Public Guardian	4,782,641	0.138%	\$154	-	\$154	\$6	\$160
41002 RUHS- Behavioral Health Treatment	141,843,856	4.090%	\$4,572	-	\$4,572	\$164	\$4,736
41003 Detention	11,376,910	0.328%	\$367	=	\$367	\$13	\$380
41004 MH Administration	34,361,947	0.991%	\$1,108	-	\$1,108	\$40	\$1,148
41005 Mental Health Substance Abuse	14,923,901	0.430%	\$481	-	\$481	\$17	\$498
42001 RUHS- Public Health	62,591,407	1.805%	\$2,017	=	\$2,017	\$72	\$2,089
42002 California Childrens Services	21,401,140	0.617%	\$690	-	\$690	\$25	\$715
42004 Environmental Health	25,758,290	0.743%	\$830	-	\$830	\$30	\$860
42006 Animal Control Services	23,780,062	0.686%	\$766	-	\$766	\$27	\$793
42007 RUHS- Ambulatory Care	37,871,536	1.092%	\$1,221	=	\$1,221	\$44	\$1,265
40050-43001 RUHS - Medical Center	464,814,981	13.404%	\$14,982	-	\$14,982	\$536	\$15,518
43002 Med Indigent Services Program	2,618,078	0.075%	\$84	-	\$84	\$3	\$87
43003 Correctional Health Systems	37,231,600	1.074%	\$1,200	-	\$1,200	\$43	\$1,243
40200-45001 Department of Waste Resources	71,705,712	2.068%	\$2,311	-	\$2,311	\$83	\$2,394
65730-51001 DPSS Administration	449,926,447	12.974%	\$14,502	-	\$14,502	\$519	\$15,021
21300-51006 DPSS - Homeless	287,720	0.008%	\$9	-	\$9	-	\$9
21050-52001 Local Initiative Admin DCA	1,931,372	0.056%	\$62	-	\$62	\$2	\$64
21050-52002 DCA-Local Initiative Program	2,738,597	0.079%	\$88	-	\$88	\$3	\$91

Date Printed: 6/21/2017

13001 Auditor-Controller Schedule 4.6.1

Detail Allocations - Budget Preparation (continued)

	Allocation	Allocation			Department		
Department	Units	Percent	1st Allocation	Direct Billed	Allocation	2nd Allocation	Total
21050-52003 DCA-Other Programs	424,133	0.012%	\$14	-	\$14	-	\$14
21450-53001 Office of Aging-Title III	7,873,819	0.227%	\$254	-	\$254	\$9	\$263
54001 Veterans Services	1,386,135	0.040%	\$45	-	\$45	\$2	\$47
63001 Cooperative Extension	674,986	0.019%	\$22	-	\$22	\$1	\$23
47200-72002 EDA-Custodial Services	12,444,622	0.359%	\$401	-	\$401	\$14	\$415
47210-72003 EDA-Maintenance Services	23,456,125	0.676%	\$756	-	\$756	\$27	\$783
47220-72004 EDA-Real Estate	66,038,114	1.904%	\$2,129	-	\$2,129	\$76	\$2,205
72005 EDA-Project Management	6,576,123	0.190%	\$212	-	\$212	\$8	\$220
45600-73003 Printing Services	2,715,763	0.078%	\$88	-	\$88	\$3	\$91
45700-73004 Supply Services	15,208,606	0.439%	\$490	-	\$490	\$18	\$508
45300-73005 Fleet Services	18,850,664	0.544%	\$608	-	\$608	\$22	\$630
45620-73006 Central Mail Services	2,771,483	0.080%	\$89	-	\$89	\$3	\$92
45500-74001 Information Technology	71,724,729	2.068%	\$2,312	-	\$2,312	\$83	\$2,395
74004 RCIT Pass Thru	9,630,546	0.278%	\$310	-	\$310	\$11	\$321
45520-74006 RCIT Communications Solutions	10,335,025	0.298%	\$333	-	\$333	\$12	\$345
22570-74009 RCIT Geographical Info System	1,751,379	0.051%	\$56	-	\$56	\$2	\$58
925002 CORAL-General Govt	487,796	0.014%	\$16	-	\$16	\$1	\$17
25400-931104 Regnl Parks & Open-Space Dist	20,696,288	0.597%	\$667	-	\$667	\$24	\$691
51220-933201 Riverside County Trans Comm	2,762	0.000%	\$0	-	\$0	-	\$0
51470-937001 Van Horn Regional Treatment	46,371	0.001%	\$1	-	\$1	-	\$1
25800-938001 RCCFC - Agency	21,117,935	0.609%	\$681	-	\$681	\$24	\$705
15100-947200 Flood Cont Dist Admin	10,322,993	0.298%	\$333	-	\$333	\$12	\$345
51360-960001 Law Library	1,142,403	0.033%	\$37	-	\$37	\$1	\$38
900101-915301 Various CSAs	7,166,421	0.207%	\$231	-	\$231	\$8	\$239
00 All Other	11,419,563	0.329%	\$368	-	\$368	\$13	\$381
2nd Alloc Remains	-	-	-	-	-	\$3	\$3
Subtotals	3,467,793,722	100.000%	\$111,776	-	\$111,776	\$3,984	\$115,759
Direct Billed					-		-
Total Full Functional Cost					\$111,776		\$115,759

Allocation Basis: Expenditures per dept ID excluding, capital, transfers and debt



Date Printed: 6/21/2017

13001 Auditor-Controller Schedule 4.6.2

Detail Allocations - Claims & Disb

	Allocation	Allocation			Department		
Department	Units	Percent	1st Allocation	Direct Billed	Allocation	2nd Allocation	Total
11001 County Executive Office	222	0.039%	\$490	-	\$490	-	\$490
13001 Auditor-Controller	42,131	7.322%	\$92,974	-	\$92,974	-	\$92,974
15001 County Counsel	1,426	0.248%	\$3,147	-	\$3,147	\$121	\$3,268
11301 Human Resources	1,412	0.245%	\$3,116	-	\$3,116	\$120	\$3,236
73001 Purchasing	398	0.069%	\$878	-	\$878	\$34	\$912
72001 EDA FM - Admin	851	0.148%	\$1,878	-	\$1,878	\$72	\$1,950
72006 EDA Energy	19,534	3.395%	\$43,107	-	\$43,107	\$1,658	\$44,765
72007 EDA Parking	429	0.075%	\$947	-	\$947	\$36	\$983
10001 Board of Supervisors	2,073	0.360%	\$4,575	-	\$4,575	\$176	\$4,751
10002 Assessment Appeals Board	361	0.063%	\$797	-	\$797	\$31	\$828
30000-11003 Cont & Land Acq-ACO	5	0.001%	\$11	-	\$11	-	\$11
11009 Contrib To Trial Court Funding	6	0.001%	\$13	-	\$13	\$1	\$14
11010 Contribution to Other Funds	14	0.002%	\$31	-	\$31	\$1	\$32
11029 Legislative-Admin Support	228	0.040%	\$503	-	\$503	\$19	\$522
11033 Confidential Court Orders	15	0.003%	\$33	-	\$33	\$1	\$34
37050-11034 Teeter Debt Service	3	0.001%	\$7	-	\$7	-	\$7
22450-11036 Wc-Mshcp	1	0.000%	\$2	-	\$2	-	\$2
30500-11037 Devel. Impact Fee Op Org	9	0.002%	\$20	-	\$20	\$1	\$21
11038 EO Subfund Operations	19	0.003%	\$42	-	\$42	\$2	\$44
11039 Court Facilities	132	0.023%	\$291	=	\$291	\$11	\$302
30700-11042 Cap Imp Prg-Capital Projects	3	0.001%	\$7	-	\$7	-	\$7
11043 Court Reporting Transcripts	788	0.137%	\$1,739	-	\$1,739	\$67	\$1,806
11044 Grand Jury Admin	783	0.136%	\$1,728	-	\$1,728	\$66	\$1,794
11050 Natl Pollutant Dschrg Elim Sys	18	0.003%	\$40	-	\$40	\$2	\$42
11099 Indigent Defense	416	0.072%	\$918	-	\$918	\$35	\$953
22000-11303 Air Quality Division	95	0.017%	\$210	-	\$210	\$8	\$218
45860-11306 Delta Dental PPO	116	0.020%	\$256	-	\$256	\$10	\$266
46020-11307 Property Insurance	5	0.001%	\$11	-	\$11	-	\$11



Date Printed: 6/21/2017

13001 Auditor-Controller Schedule 4.6.2

Detail Allocations - Claims & Disb (continued)

Detail Allocations - Glains & Disb (Continued)	Allocation	Allocation			Department		
Department	Units	Percent	1st Allocation	Direct Billed	Allocation	2nd Allocation	Total
46100-11308 Workers Compensation	40,080	6.966%	\$88,448	-	\$88,448	\$3,403	\$91,851
46000-11309 Malpractice Insurance	369	0.064%	\$814	-	\$814	\$31	\$845
45960-11310 Liability Insurance	4,354	0.757%	\$9,608	-	\$9,608	\$370	\$9,978
46080-11311 Unemployment Insurance	21	0.004%	\$46	-	\$46	\$2	\$48
46060-11312 STD Disability Insurance	28	0.005%	\$62	-	\$62	\$2	\$64
46040-11313 Safety Loss Control	164	0.029%	\$362	-	\$362	\$14	\$376
11314 LTD Insurance ISF	65	0.011%	\$143	-	\$143	\$6	\$149
47000-11318 Temporary Assistance	228	0.040%	\$503	-	\$503	\$19	\$522
45800-11320 Exclusive Provider Option	16,754	2.912%	\$36,973	-	\$36,973	\$1,422	\$38,395
50000-11321 Internal Service Fund	14	0.002%	\$31	-	\$31	\$1	\$32
46100-11322 Employee Assistance Services	170	0.030%	\$375	-	\$375	\$14	\$389
45920-11325 Local Advantage Blythe Dental	38	0.007%	\$84	-	\$84	\$3	\$87
45900-11326 Local Advantage Plus Dental	48	0.008%	\$106	-	\$106	\$4	\$110
46120-11329 Occupational Health & Wellness	336	0.058%	\$741	-	\$741	\$29	\$770
46100-11330 Culture of Health	104	0.018%	\$230	-	\$230	\$9	\$239
22050-11501 CFD Assessment Dist Admin	25	0.004%	\$55	-	\$55	\$2	\$57
12001 Assessor	1,389	0.241%	\$3,065	-	\$3,065	\$118	\$3,183
12002 County Clerk-Recorder	3,302	0.574%	\$7,287	-	\$7,287	\$280	\$7,567
45100-12003 Records Mgmt & Archives Program	501	0.087%	\$1,106	-	\$1,106	\$43	\$1,149
33600-12004 CREST	350	0.061%	\$772	-	\$772	\$30	\$802
14001 Treasurer-Tax Collector	10,558	1.835%	\$23,299	-	\$23,299	\$896	\$24,195
17001 Registrar of Voters	1,374	0.239%	\$3,032	-	\$3,032	\$117	\$3,149
21100-19001 AgencyAdministration	369	0.064%	\$814	-	\$814	\$31	\$845
21350-19002 HUD-CDBG Home Grants	696	0.121%	\$1,536	-	\$1,536	\$59	\$1,595
21550-19003 Workforce Development	2,346	0.408%	\$5,177	-	\$5,177	\$199	\$5,376
40600-19004 Housing Authority (County)	4	0.001%	\$9	-	\$9	-	\$9
21100-19005 Single Family Revenue Bond	269	0.047%	\$594	-	\$594	\$23	\$617
21250-19006 Home Grant Program	232	0.040%	\$512	-	\$512	\$20	\$532
21200-19007 EDA/County Free Library	969	0.168%	\$2,138	-	\$2,138	\$82	\$2,220
21140-19008 EDA/Community Centers	2	0.000%	\$4	-	\$4	-	\$4

Date Printed: 6/21/2017

13001 Auditor-Controller Schedule 4.6.2

Detail Allocations - Claims & Disb (continued)

	Allocation	Allocation			Department		
Department	Units	Percent	1st Allocation	Direct Billed	Allocation	2nd Allocation	Total
60045-19009 Successor Agency to the RDA	168	0.029%	\$371	-	\$371	\$14	\$385
19010 Economic Development	706	0.123%	\$1,558	-	\$1,558	\$60	\$1,618
22100-19107 County Airports	1,486	0.258%	\$3,279	-	\$3,279	\$126	\$3,405
22200-19201 Fair And National Date Fest	1,131	0.197%	\$2,496	-	\$2,496	\$96	\$2,592
19301 Edward Dean Museum	227	0.039%	\$501	-	\$501	\$19	\$520
20001 Emergency Management	873	0.152%	\$1,927	-	\$1,927	\$74	\$2,001
22001 District Attorney	6,653	1.156%	\$14,682	-	\$14,682	\$565	\$15,247
22002 District Attorney Forensic	173	0.030%	\$382	-	\$382	\$15	\$397
23001 Riv Co Dep of Child Supt Svcs	1,408	0.245%	\$3,107	-	\$3,107	\$120	\$3,227
24001 Public Defender	2,142	0.372%	\$4,727	-	\$4,727	\$182	\$4,909
25001 Sheriff Administration	1,157	0.201%	\$2,553	-	\$2,553	\$98	\$2,651
25002 Sheriff Support	4,250	0.739%	\$9,379	-	\$9,379	\$361	\$9,740
25003 Sheriff Patrol	18,810	3.269%	\$41,510	-	\$41,510	\$1,597	\$43,107
25004 Sheriff Corrections	13,860	2.409%	\$30,586	-	\$30,586	\$1,177	\$31,763
25005 Sheriff Court Services	1,733	0.301%	\$3,824	-	\$3,824	\$147	\$3,971
25006 CAC Security	71	0.012%	\$157	-	\$157	\$6	\$163
25007 Ben Clark Training Center	2,419	0.420%	\$5,338	-	\$5,338	\$205	\$5,543
25010 Sheriff Coroner	1,118	0.194%	\$2,467	-	\$2,467	\$95	\$2,562
25011 Sheriff -Public Administrator	665	0.116%	\$1,468	-	\$1,468	\$56	\$1,524
22250-25051 Sheriff Cal-ID	673	0.117%	\$1,485	-	\$1,485	\$57	\$1,542
22250-25052 Sheriff Cal-DNA	1	0.000%	\$2	-	\$2	-	\$2
22250-25053 Sheriff Cal-Photo	13	0.002%	\$29	-	\$29	\$1	\$30
37200-26001 Juvenile Hall	12,275	2.133%	\$27,088	-	\$27,088	\$1,042	\$28,130
26002 Probation	6,246	1.085%	\$13,784	-	\$13,784	\$530	\$14,314
26004 Court Placement Care	211	0.037%	\$466	-	\$466	\$18	\$484
26007 Administration & Support	1,060	0.184%	\$2,339	-	\$2,339	\$90	\$2,429
30300-27001 Cont & Land Aqu-Fire	5	0.001%	\$11	-	\$11	-	\$11
27002 Fire Protection	27,722	4.818%	\$61,177	-	\$61,177	\$2,353	\$63,530
27004 Fire Protection-Contract Svc	6,180	1.074%	\$13,638	-	\$13,638	\$525	\$14,163
28001 Agricultural Commisioner	286	0.050%	\$631	-	\$631	\$24	\$655

Date Printed: 6/21/2017

13001 Auditor-Controller Schedule 4.6.2

Detail Allocations - Claims & Disb (continued)

	Allocation	Allocation			Department		
Department	Units	Percent	1st Allocation	Direct Billed	Allocation	2nd Allocation	Total
51215-29001 Local Agency Formation Comm	194	0.034%	\$428	-	\$428	\$16	\$444
20200-31002 TLMA Administrative Services	343	0.060%	\$757	-	\$757	\$29	\$786
20200-31003 Consolidated Counter Services	4,484	0.779%	\$9,895	-	\$9,895	\$381	\$10,276
20200-31005 Environmental Programs	10	0.002%	\$22	-	\$22	\$1	\$23
20250-31101 Building & Safety	9,873	1.716%	\$21,788	-	\$21,788	\$838	\$22,626
31201 Planning	8,824	1.534%	\$19,473	-	\$19,473	\$749	\$20,222
20000-31301 Transportation	15,742	2.736%	\$34,739	-	\$34,739	\$1,336	\$36,075
20260-31302 Surveyor	288	0.050%	\$636	-	\$636	\$24	\$660
22400-31304 Supervisorial Dist No 4	1	0.000%	\$2	-	\$2	-	\$2
20000-31305 Transportation Const Projects	2,816	0.489%	\$6,214	-	\$6,214	\$239	\$6,453
20000-31307 Transportation Equipment	6,154	1.070%	\$13,581	-	\$13,581	\$522	\$14,103
22650-31308 TLMA ALUC	380	0.066%	\$839	=	\$839	\$32	\$871
31401 Code Enforcement	1,282	0.223%	\$2,829	-	\$2,829	\$109	\$2,938
41001 MH-Public Guardian	592	0.103%	\$1,306	-	\$1,306	\$50	\$1,356
41002 RUHS- Behavioral Health Treatment	19,989	3.474%	\$44,112	-	\$44,112	\$1,697	\$45,809
41003 Detention	313	0.054%	\$691	-	\$691	\$27	\$718
41004 MH Administration	1,736	0.302%	\$3,831	-	\$3,831	\$147	\$3,978
41005 Mental Health Substance Abuse	2,257	0.392%	\$4,981	-	\$4,981	\$192	\$5,173
42001 RUHS- Public Health	11,393	1.980%	\$25,142	-	\$25,142	\$967	\$26,109
42002 California Childrens Services	1,039	0.181%	\$2,293	-	\$2,293	\$88	\$2,381
42004 Environmental Health	2,225	0.387%	\$4,910	-	\$4,910	\$189	\$5,099
42006 Animal Control Services	5,299	0.921%	\$11,694	-	\$11,694	\$450	\$12,144
42007 RUHS- Ambulatory Care	5,021	0.873%	\$11,080	-	\$11,080	\$426	\$11,506
40050-43001 RUHS - Medical Center	66,050	11.479%	\$145,758	-	\$145,758	\$5,607	\$151,365
43002 Med Indigent Services Program	11,500	1.999%	\$25,378	-	\$25,378	\$976	\$26,354
43003 Correctional Health Systems	916	0.159%	\$2,021	-	\$2,021	\$78	\$2,099
40200-45001 Department of Waste Resources	15,368	2.671%	\$33,914	-	\$33,914	\$1,305	\$35,219
65730-51001 DPSS Administration	15,315	2.662%	\$33,797	-	\$33,797	\$1,300	\$35,097
51003 DPSS Categorical Aid	670	0.116%	\$1,479	-	\$1,479	\$57	\$1,536
51004 DPSS Other Aid	53	0.009%	\$117	-	\$117	\$4	\$121




Date Printed: 6/21/2017

13001 Auditor-Controller Schedule 4.6.2

Detail Allocations - Claims & Disb (continued)

	Allocation	Allocation			Department		
Department	Units	Percent	1st Allocation	Direct Billed	Allocation	2nd Allocation	Total
21300-51006 DPSS - Homeless	171	0.030%	\$377	-	\$377	\$15	\$392
21050-52001 Local Initiative Admin DCA	967	0.168%	\$2,134	-	\$2,134	\$82	\$2,216
21050-52002 DCA-Local Initiative Program	1,517	0.264%	\$3,348	-	\$3,348	\$129	\$3,477
21050-52003 DCA-Other Programs	210	0.036%	\$463	-	\$463	\$18	\$481
21450-53001 Office of Aging-Title III	6,769	1.176%	\$14,938	=	\$14,938	\$575	\$15,513
54001 Veterans Services	187	0.032%	\$413	-	\$413	\$16	\$429
63001 Cooperative Extension	173	0.030%	\$382	-	\$382	\$15	\$397
47200-72002 EDA-Custodial Services	705	0.123%	\$1,556	=	\$1,556	\$60	\$1,616
47210-72003 EDA-Maintenance Services	17,296	3.006%	\$38,169	-	\$38,169	\$1,468	\$39,637
47220-72004 EDA-Real Estate	4,030	0.700%	\$8,893	-	\$8,893	\$342	\$9,235
72005 EDA-Project Management	561	0.097%	\$1,238	-	\$1,238	\$48	\$1,286
30100-72008 EDA-Capital Projects	1,663	0.289%	\$3,670	-	\$3,670	\$141	\$3,811
45600-73003 Printing Services	1,274	0.221%	\$2,811	-	\$2,811	\$108	\$2,919
45700-73004 Supply Services	1,606	0.279%	\$3,544	-	\$3,544	\$136	\$3,680
45300-73005 Fleet Services	10,602	1.843%	\$23,396	-	\$23,396	\$900	\$24,296
45620-73006 Central Mail Services	914	0.159%	\$2,017	-	\$2,017	\$78	\$2,095
45500-74001 Information Technology	3,113	0.541%	\$6,870	-	\$6,870	\$264	\$7,134
45520-74006 RCIT Communications Solutions	3,883	0.675%	\$8,569	-	\$8,569	\$330	\$8,899
22570-74009 RCIT Geographical Info System	71	0.012%	\$157	-	\$157	\$6	\$163
25400-931104 Regnl Parks & Open-Space Dist	17,241	2.996%	\$38,047	(\$31,994)	\$6,053	\$1,464	\$7,517
51220-933201 Riverside County Trans Comm	35	0.006%	\$77	-	\$77	\$3	\$80
51470-937001 Van Horn Regional Treatment	9	0.002%	\$20	-	\$20	\$1	\$21
25800-938001 RCCFC - Agency	1,197	0.208%	\$2,642	-	\$2,642	\$102	\$2,744
15100-947200 Flood Cont Dist Admin	9,509	1.653%	\$20,984	-	\$20,984	\$807	\$21,791
51360-960001 Law Library	299	0.052%	\$660	-	\$660	\$25	\$685
900101-915301 Various CSAs	5,314	0.924%	\$11,727	-	\$11,727	\$451	\$12,178
00 All Other	5,587	0.971%	\$12,329	-	\$12,329	\$474	\$12,803
2nd Alloc Remains	-	-	-	-	-	\$6	\$6
Subtotals	575,404	100.000%	\$1,269,796	(\$31,994)	\$1,237,802	\$45,254	\$1,283,056
Direct Billed					\$31,994		\$31,994
Total Full Functional Cost					\$1,269,796		\$1,315,050

Allocation Basis: # of B Warrant journal lines processed



Date Printed: 6/21/2017

13001 Auditor-Controller Schedule 4.6.3

Detail Allocations - Capital Asset

Department Units Percent 1st Allocation Direct Bit 11001 County Executive Office 2 0.020% \$16 13001 Auditor-Controller 11 0.107% \$88 13003 Payroll 3 0.029% \$24 15001 County Counsel 8 0.078% \$64 11301 Human Resources 6 0.059% \$48 73001 Purchasing 2 0.020% \$16 72001 EDA FM - Admin 16 0.156% \$128	- - - -	n 2nd Allocation \$16 - \$88 - \$24 \$1 \$64 \$2 \$48 \$2 \$16 \$1 \$128 \$5	\$16 \$88 \$25 \$66 \$50 \$17
13001 Auditor-Controller 11 0.107% \$88 13003 Payroll 3 0.029% \$24 15001 County Counsel 8 0.078% \$64 11301 Human Resources 6 0.059% \$48 73001 Purchasing 2 0.020% \$16 72001 EDA FM - Admin 16 0.156% \$128		\$888 - \$24 \$1 \$64 \$2 \$48 \$2 \$16 \$1	\$88 \$25 \$66 \$50 \$17
13003 Payroll 3 0.029% \$24 15001 County Counsel 8 0.078% \$64 11301 Human Resources 6 0.059% \$48 73001 Purchasing 2 0.020% \$16 72001 EDA FM - Admin 16 0.156% \$128		\$24 \$1 \$64 \$2 \$48 \$2 \$16 \$1	\$25 \$66 \$50 \$17
15001 County Counsel 8 0.078% \$64 11301 Human Resources 6 0.059% \$48 73001 Purchasing 2 0.020% \$16 72001 EDA FM - Admin 16 0.156% \$128	- -	\$64 \$2 \$48 \$2 \$16 \$1	\$66 \$50 \$17
11301 Human Resources 6 0.059% \$48 73001 Purchasing 2 0.020% \$16 72001 EDA FM - Admin 16 0.156% \$128	- .	\$48 \$2 \$16 \$1	\$50 \$17
73001 Purchasing 2 0.020% \$16 72001 EDA FM - Admin 16 0.156% \$128	-	\$16 \$1	\$17
72001 EDA FM - Admin 16 0.156% \$128			•
• • • • • • • • • • • • • • • • • • • •	- -	\$128 \$5	A
	-		\$133
72006 EDA Energy 1 0.010% \$8		\$8 -	\$8
72007 EDA Parking 1 0.010% \$8	-	\$8 -	\$8
10001 Board of Supervisors 11 0.107% \$88	-	\$88 \$3	\$91
10002 Assessment Appeals Board 5 0.049% \$40	-	\$40 \$1	\$41
12001 Assessor 118 1.151% \$943	- \$	\$943 \$34	\$977
12002 County Clerk-Recorder 206 2.009% \$1,646	- \$1,	,646 \$59	\$1,705
14001 Treasurer-Tax Collector 46 0.449% \$368	- \$	368 \$13	\$381
17001 Registrar of Voters 53 0.517% \$423	- \$	\$423 \$15	\$438
20001 Emergency Management 94 0.917% \$751	- \$	\$751 \$27	\$778
22001 District Attorney 210 2.048% \$1,678	- \$1,	,678 \$60	\$1,738
23001 Riv Co Dep of Child Supt Svcs 20 0.195% \$160	- \$	\$160 \$6	\$166
24001 Public Defender 21 0.205% \$168	- \$	\$168 \$6	\$174
25001 Sheriff Administration 24 0.234% \$192	- \$	\$192 \$7	\$199
25002 Sheriff Support 2,652 25.863% \$21,191	- \$21,	,191 \$756	\$21,947
25003 Sheriff Patrol 1,961 19.124% \$15,669	- \$15,	,669 \$559	\$16,228
25004 Sheriff Corrections 877 8.553% \$7,008	- \$7,	,008 \$250	\$7,258
25005 Sheriff Court Services 228 2.224% \$1,822	- \$1,	,822 \$65	\$1,887
25006 CAC Security 7 0.068% \$56	-	\$56 \$2	\$58
25007 Ben Clark Training Center 58 0.566% \$463	- \$	\$463 \$17	\$480
25010 Sheriff Coroner 24 0.234% \$192	- \$	\$192 \$7	\$199
25011 Sheriff -Public Administrator 2 0.020% \$16	-	\$16 \$1	\$17



Date Printed: 6/21/2017

13001 Auditor-Controller Schedule 4.6.3

Detail Allocations - Capital Asset (continued)

	Allocation	Allocation			Department		
Department	Units	Percent	1st Allocation	Direct Billed	Allocation	2nd Allocation	Total
22250-25051 Sheriff Cal-ID	3	0.029%	\$24	-	\$24	*	\$25
37200-26001 Juvenile Hall	47	0.458%	\$376	-	\$376	·	\$389
26002 Probation	187	1.824%	\$1,494	-	\$1,494	•	\$1,547
26007 Administration & Support	22	0.215%	\$176	-	\$176	·	\$182
27002 Fire Protection	873	8.514%	\$6,976	-	\$6,976	\$249	\$7,225
28001 Agricultural Commisioner	9	0.088%	\$72	-	\$72	\$3	\$75
31201 Planning	8	0.078%	\$64	-	\$64	\$2	\$66
31401 Code Enforcement	8	0.078%	\$64	-	\$64	\$2	\$66
41001 MH-Public Guardian	5	0.049%	\$40	-	\$40	\$1	\$41
41002 RUHS- Behavioral Health Treatment	152	1.482%	\$1,215	-	\$1,215	\$43	\$1,258
41003 Detention	3	0.029%	\$24	-	\$24	\$1	\$25
41004 MH Administration	124	1.209%	\$991	-	\$991	\$35	\$1,026
41005 Mental Health Substance Abuse	17	0.166%	\$136	-	\$136	\$5	\$141
42001 RUHS- Public Health	165	1.609%	\$1,318	-	\$1,318	\$47	\$1,365
42002 California Childrens Services	3	0.029%	\$24	-	\$24	\$1	\$25
42004 Environmental Health	35	0.341%	\$280	-	\$280	\$10	\$290
42006 Animal Control Services	83	0.809%	\$663	-	\$663	\$24	\$687
42007 RUHS- Ambulatory Care	33	0.322%	\$264	-	\$264	\$9	\$273
43002 Med Indigent Services Program	3	0.029%	\$24	-	\$24	\$1	\$25
43003 Correctional Health Systems	2	0.020%	\$16	-	\$16	\$1	\$17
65730-51001 DPSS Administration	559	5.452%	\$4,467	-	\$4,467	\$159	\$4,626
54001 Veterans Services	1	0.010%	\$8	-	\$8	-	\$8
72005 EDA-Project Management	2	0.020%	\$16	-	\$16	\$1	\$17
30100-72008 EDA-Capital Projects	2	0.020%	\$16	-	\$16	\$1	\$17
45500-74001 Information Technology	1,238	12.073%	\$9,892	-	\$9,892	\$353	\$10,245
00 All Other	3	0.029%	\$24	-	\$24	\$1	\$25
Subtotals	10,254	100.000%	\$81,934	-	\$81,934	\$2,920	\$84,854
Direct Billed					-		-
Total Full Functional Cost					\$81,934		\$84,854

Allocation Basis: Number of capital asset items



Date Printed: 6/21/2017

13001 Auditor-Controller Schedule 4.6.4

Detail Allocations - General Acctg

Detail Allocations Contral Acots	Allocation	Allocation			Department		
Department	Units	Percent	1st Allocation	Direct Billed	Allocation	2nd Allocation	Total
11001 County Executive Office	2,555	0.227%	\$4,999	-	\$4,999	-	\$4,999
13001 Auditor-Controller	16,493	1.468%	\$32,270	-	\$32,270	-	\$32,270
13002 Audits and Specialized Accounting	507	0.045%	\$992	-	\$992	\$36	\$1,028
13003 Payroll	925	0.082%	\$1,810	-	\$1,810	\$66	\$1,876
15001 County Counsel	8,395	0.747%	\$16,426	-	\$16,426	\$595	\$17,021
11301 Human Resources	4,018	0.358%	\$7,862	-	\$7,862	\$285	\$8,147
73001 Purchasing	1,588	0.141%	\$3,107	-	\$3,107	\$113	\$3,220
72001 EDA FM - Admin	5,664	0.504%	\$11,082	-	\$11,082	\$402	\$11,484
72006 EDA Energy	12,700	1.131%	\$24,849	-	\$24,849	\$901	\$25,750
72007 EDA Parking	4,417	0.393%	\$8,642	-	\$8,642	\$313	\$8,955
10001 Board of Supervisors	2,968	0.264%	\$5,807	-	\$5,807	\$211	\$6,018
10002 Assessment Appeals Board	793	0.071%	\$1,552	-	\$1,552	\$56	\$1,608
30000-11003 Cont & Land Acq-ACO	36	0.003%	\$70	-	\$70	\$3	\$73
35000-11004 Pension Obligation	4	0.000%	\$8	-	\$8	-	\$8
11009 Contrib To Trial Court Funding	1,250	0.111%	\$2,446	-	\$2,446	\$89	\$2,535
11010 Contribution to Other Funds	303	0.027%	\$593	-	\$593	\$21	\$614
11011 Contribution to Com	4	0.000%	\$8	-	\$8	-	\$8
11014 County Contrib to Hlth & MH	140	0.012%	\$274	-	\$274	\$10	\$284
11017 Domestic Violence	8	0.001%	\$16	-	\$16	\$1	\$17
11021 Interest on Trans & Teeter	85	0.008%	\$166	-	\$166	\$6	\$172
11022 Lease-Purchase Long Term	8	0.001%	\$16	-	\$16	\$1	\$17
11029 Legislative-Admin Support	247	0.022%	\$483	-	\$483	\$18	\$501
11030 Leased Court Facilities	4	0.000%	\$8	-	\$8	-	\$8
11033 Confidential Court Orders	34	0.003%	\$67	-	\$67	\$2	\$69
37050-11034 Teeter Debt Service	76	0.007%	\$149	-	\$149	\$5	\$154
30500-11035 Mitigation Project Operation	434	0.039%	\$849	-	\$849	\$31	\$880
22450-11036 Wc-Mshcp	116	0.010%	\$227	-	\$227	\$8	\$235
30500-11037 Devel. Impact Fee Op Org	1,478	0.132%	\$2,892	-	\$2,892	\$105	\$2,997



Date Printed: 6/21/2017

13001 Auditor-Controller Schedule 4.6.4

betail Allocations - General Accig (Continued)	Allocation	Allocation			Department		
Department	Units	Percent	1st Allocation	Direct Billed	Allocation	2nd Allocation	Total
11038 EO Subfund Operations	313	0.028%	\$612	-	\$612	\$22	\$634
11039 Court Facilities	168	0.015%	\$329	-	\$329	\$12	\$341
35000-11040 Pension Obligation Bonds	460	0.041%	\$900	-	\$900	\$33	\$933
30700-11042 Cap Imp Prg-Capital Projects	330	0.029%	\$646	-	\$646	\$23	\$669
11043 Court Reporting Transcripts	236	0.021%	\$462	-	\$462	\$17	\$479
11044 Grand Jury Admin	472	0.042%	\$924	-	\$924	\$33	\$957
11050 Natl Pollutant Dschrg Elim Sys	289	0.026%	\$565	-	\$565	\$20	\$585
30120-11051 Tobacco Settlement	58	0.005%	\$113	-	\$113	\$4	\$117
11060 Riv Co Low Income Health Prog	16	0.001%	\$31	-	\$31	\$1	\$32
11099 Indigent Defense	191	0.017%	\$374	-	\$374	\$14	\$388
22000-11303 Air Quality Division	1,055	0.094%	\$2,064	-	\$2,064	\$75	\$2,139
45860-11306 Delta Dental PPO	135	0.012%	\$264	-	\$264	\$10	\$274
46020-11307 Property Insurance	333	0.030%	\$652	-	\$652	\$24	\$676
46100-11308 Workers Compensation	4,650	0.414%	\$9,098	-	\$9,098	\$330	\$9,428
46000-11309 Malpractice Insurance	511	0.045%	\$1,000	-	\$1,000	\$36	\$1,036
45960-11310 Liability Insurance	1,713	0.153%	\$3,352	-	\$3,352	\$122	\$3,474
46080-11311 Unemployment Insurance	109	0.010%	\$213	-	\$213	\$8	\$221
46060-11312 STD Disability Insurance	99	0.009%	\$194	-	\$194	\$7	\$201
46040-11313 Safety Loss Control	751	0.067%	\$1,469	-	\$1,469	\$53	\$1,522
11314 LTD Insurance ISF	17	0.002%	\$33	-	\$33	\$1	\$34
47000-11318 Temporary Assistance	1,609	0.143%	\$3,148	-	\$3,148	\$114	\$3,262
45800-11320 Exclusive Provider Option	1,503	0.134%	\$2,941	-	\$2,941	\$107	\$3,048
50000-11321 Internal Service Fund	107	0.010%	\$209	-	\$209	\$8	\$217
46100-11322 Employee Assistance Services	699	0.062%	\$1,368	-	\$1,368	\$50	\$1,418
11324 United Concordia Preferred	4	0.000%	\$8	-	\$8	-	\$8
45920-11325 Local Advantage Blythe Dental	88	0.008%	\$172	-	\$172	\$6	\$178
45900-11326 Local Advantage Plus Dental	95	0.008%	\$186	-	\$186	\$7	\$193
11328 Freedom Dental Plan	4	0.000%	\$8	-	\$8	-	\$8
46120-11329 Occupational Health & Wellness	870	0.077%	\$1,702	-	\$1,702	\$62	\$1,764
46100-11330 Culture of Health	378	0.034%	\$740	-	\$740	\$27	\$767

Date Printed: 6/21/2017

13001 Auditor-Controller Schedule 4.6.4

betail Allocations - Scheral Acots (continued)	Allocation	Allocation			Department		
Department	Units	Percent	1st Allocation	Direct Billed	Allocation	2nd Allocation	Total
22050-11501 CFD Assessment Dist Admin	467	0.042%	\$914	-	\$914	\$33	\$947
12001 Assessor	5,146	0.458%	\$10,069	-	\$10,069	\$365	\$10,434
12002 County Clerk-Recorder	12,857	1.145%	\$25,156	-	\$25,156	\$912	\$26,068
45100-12003 Records Mgmt & Archives Program	1,487	0.132%	\$2,909	-	\$2,909	\$105	\$3,014
33600-12004 CREST	1,220	0.109%	\$2,387	-	\$2,387	\$87	\$2,474
14001 Treasurer-Tax Collector	3,140	0.280%	\$6,144	-	\$6,144	\$223	\$6,367
17001 Registrar of Voters	6,583	0.586%	\$12,880	-	\$12,880	\$467	\$13,347
21100-19001 AgencyAdministration	4,844	0.431%	\$9,478	-	\$9,478	\$344	\$9,822
21350-19002 HUD-CDBG Home Grants	3,852	0.343%	\$7,537	-	\$7,537	\$273	\$7,810
21550-19003 Workforce Development	2,879	0.256%	\$5,633	-	\$5,633	\$204	\$5,837
40600-19004 Housing Authority (County)	1,153	0.103%	\$2,256	-	\$2,256	\$82	\$2,338
21100-19005 Single Family Revenue Bond	635	0.057%	\$1,242	-	\$1,242	\$45	\$1,287
21250-19006 Home Grant Program	546	0.049%	\$1,068	-	\$1,068	\$39	\$1,107
21200-19007 EDA/County Free Library	5,262	0.468%	\$10,296	-	\$10,296	\$373	\$10,669
21140-19008 EDA/Community Centers	52	0.005%	\$102	-	\$102	\$4	\$106
60045-19009 Successor Agency to the RDA	1,156	0.103%	\$2,262	-	\$2,262	\$82	\$2,344
19010 Economic Development	2,887	0.257%	\$5,649	-	\$5,649	\$205	\$5,854
22100-19107 County Airports	2,964	0.264%	\$5,799	-	\$5,799	\$210	\$6,009
22200-19201 Fair And National Date Fest	1,515	0.135%	\$2,964	-	\$2,964	\$107	\$3,071
19301 Edward Dean Museum	1,078	0.096%	\$2,109	-	\$2,109	\$76	\$2,185
20001 Emergency Management	7,993	0.712%	\$15,639	-	\$15,639	\$567	\$16,206
22001 District Attorney	6,841	0.609%	\$13,385	-	\$13,385	\$485	\$13,870
22002 District Attorney Forensic	97	0.009%	\$190	-	\$190	\$7	\$197
23001 Riv Co Dep of Child Supt Svcs	3,713	0.331%	\$7,265	-	\$7,265	\$263	\$7,528
24001 Public Defender	2,530	0.225%	\$4,950	=	\$4,950	\$179	\$5,129
25001 Sheriff Administration	2,979	0.265%	\$5,829	-	\$5,829	\$211	\$6,040
25002 Sheriff Support	9,964	0.887%	\$19,496	-	\$19,496	\$707	\$20,203
25003 Sheriff Patrol	41,253	3.673%	\$80,716	-	\$80,716	\$2,926	\$83,642
25004 Sheriff Corrections	18,116	1.613%	\$35,446	-	\$35,446	\$1,285	\$36,731
25005 Sheriff Court Services	4,000	0.356%	\$7,826	-	\$7,826	\$284	\$8,110



Date Printed: 6/21/2017

13001 Auditor-Controller Schedule 4.6.4

Detail Allocations - General Acoty (continued)	Allocation	Allocation			Department		
Department	Units	Percent	1st Allocation	Direct Billed	Allocation	2nd Allocation	Total
25006 CAC Security	828	0.074%	\$1,620	-	\$1,620	\$59	\$1,679
25007 Ben Clark Training Center	5,478	0.488%	\$10,718	-	\$10,718	\$389	\$11,107
25010 Sheriff Coroner	2,170	0.193%	\$4,246	-	\$4,246	\$154	\$4,400
25011 Sheriff -Public Administrator	930	0.083%	\$1,820	-	\$1,820	\$66	\$1,886
22250-25051 Sheriff Cal-ID	1,500	0.134%	\$2,935	-	\$2,935	\$106	\$3,041
22250-25052 Sheriff Cal-DNA	68	0.006%	\$133	-	\$133	\$5	\$138
22250-25053 Sheriff Cal-Photo	60	0.005%	\$117	-	\$117	\$4	\$121
37200-26001 Juvenile Hall	7,797	0.694%	\$15,256	-	\$15,256	\$553	\$15,809
26002 Probation	19,343	1.722%	\$37,847	-	\$37,847	\$1,372	\$39,219
26004 Court Placement Care	103	0.009%	\$202	-	\$202	\$7	\$209
26007 Administration & Support	2,430	0.216%	\$4,755	-	\$4,755	\$172	\$4,927
30300-27001 Cont & Land Aqu-Fire	270	0.024%	\$528	-	\$528	\$19	\$547
27002 Fire Protection	18,009	1.603%	\$35,236	-	\$35,236	\$1,277	\$36,513
27004 Fire Protection-Contract Svc	2,364	0.210%	\$4,625	-	\$4,625	\$168	\$4,793
28001 Agricultural Commisioner	1,845	0.164%	\$3,610	-	\$3,610	\$131	\$3,741
51215-29001 Local Agency Formation Comm	342	0.030%	\$669	-	\$669	\$24	\$693
20200-31002 TLMA Administrative Services	4,548	0.405%	\$8,899	-	\$8,899	\$323	\$9,222
20200-31003 Consolidated Counter Services	3,778	0.336%	\$7,392	-	\$7,392	\$268	\$7,660
20200-31005 Environmental Programs	360	0.032%	\$704	-	\$704	\$26	\$730
20250-31101 Building & Safety	5,344	0.476%	\$10,456	-	\$10,456	\$379	\$10,835
31201 Planning	7,094	0.632%	\$13,880	-	\$13,880	\$503	\$14,383
20000-31301 Transportation	24,496	2.181%	\$47,929	-	\$47,929	\$1,738	\$49,667
20260-31302 Surveyor	2,413	0.215%	\$4,721	-	\$4,721	\$171	\$4,892
22400-31304 Supervisorial Dist No 4	216	0.019%	\$423	-	\$423	\$15	\$438
20000-31305 Transportation Const Projects	7,255	0.646%	\$14,195	-	\$14,195	\$515	\$14,710
20000-31307 Transportation Equipment	4,254	0.379%	\$8,323	-	\$8,323	\$302	\$8,625
22650-31308 TLMA ALUC	912	0.081%	\$1,784	-	\$1,784	\$65	\$1,849
31401 Code Enforcement	4,109	0.366%	\$8,040	-	\$8,040	\$291	\$8,331
41001 MH-Public Guardian	1,114	0.099%	\$2,180	-	\$2,180	\$79	\$2,259
41002 RUHS- Behavioral Health Treatment	24,460	2.178%	\$47,858	-	\$47,858	\$1,735	\$49,593

Date Printed: 6/21/2017

13001 Auditor-Controller Schedule 4.6.4

Detail Allocations - General Access (continued)	Allocation	Allocation			Department		
Department	Units	Percent	1st Allocation	Direct Billed	Allocation	2nd Allocation	Total
41003 Detention	1,555	0.138%	\$3,043	-	\$3,043	\$110	\$3,153
41004 MH Administration	4,383	0.390%	\$8,576	-	\$8,576	\$311	\$8,887
41005 Mental Health Substance Abuse	3,024	0.269%	\$5,917	-	\$5,917	\$214	\$6,131
42001 RUHS- Public Health	52,555	4.679%	\$102,829	-	\$102,829	\$3,728	\$106,557
42002 California Childrens Services	2,390	0.213%	\$4,676	-	\$4,676	\$170	\$4,846
42004 Environmental Health	7,419	0.661%	\$14,516	-	\$14,516	\$526	\$15,042
42006 Animal Control Services	19,445	1.731%	\$38,046	-	\$38,046	\$1,379	\$39,425
42007 RUHS- Ambulatory Care	31,351	2.791%	\$61,341	-	\$61,341	\$2,224	\$63,565
40050-43001 RUHS - Medical Center	286,812	25.535%	\$561,177	-	\$561,177	\$20,344	\$581,521
43002 Med Indigent Services Program	1,093	0.097%	\$2,139	-	\$2,139	\$78	\$2,217
43003 Correctional Health Systems	2,335	0.208%	\$4,569	-	\$4,569	\$166	\$4,735
40200-45001 Department of Waste Resources	8,647	0.770%	\$16,919	-	\$16,919	\$613	\$17,532
65730-51001 DPSS Administration	35,720	3.180%	\$69,890	-	\$69,890	\$2,534	\$72,424
51003 DPSS Categorical Aid	7,078	0.630%	\$13,849	-	\$13,849	\$502	\$14,351
51004 DPSS Other Aid	1,979	0.176%	\$3,872	-	\$3,872	\$140	\$4,012
21300-51006 DPSS - Homeless	239	0.021%	\$468	-	\$468	\$17	\$485
21050-52001 Local Initiative Admin DCA	1,693	0.151%	\$3,313	-	\$3,313	\$120	\$3,433
21050-52002 DCA-Local Initiative Program	1,484	0.132%	\$2,904	-	\$2,904	\$105	\$3,009
21050-52003 DCA-Other Programs	678	0.060%	\$1,327	=	\$1,327	\$48	\$1,375
21450-53001 Office of Aging-Title III	11,309	1.007%	\$22,127	-	\$22,127	\$802	\$22,929
54001 Veterans Services	838	0.075%	\$1,640	-	\$1,640	\$59	\$1,699
63001 Cooperative Extension	778	0.069%	\$1,522	=	\$1,522	\$55	\$1,577
47200-72002 EDA-Custodial Services	13,696	1.219%	\$26,798	-	\$26,798	\$971	\$27,769
47210-72003 EDA-Maintenance Services	25,787	2.296%	\$50,455	-	\$50,455	\$1,829	\$52,284
47220-72004 EDA-Real Estate	15,852	1.411%	\$31,016	-	\$31,016	\$1,124	\$32,140
72005 EDA-Project Management	7,509	0.669%	\$14,692	-	\$14,692	\$533	\$15,225
30100-72008 EDA-Capital Projects	8,537	0.760%	\$16,704	-	\$16,704	\$606	\$17,310
45600-73003 Printing Services	1,385	0.123%	\$2,710	-	\$2,710	\$98	\$2,808
45700-73004 Supply Services	1,315	0.117%	\$2,573	-	\$2,573	\$93	\$2,666
45300-73005 Fleet Services	5,710	0.508%	\$11,172	-	\$11,172	\$405	\$11,577

Date Printed: 6/21/2017

13001 Auditor-Controller Schedule 4.6.4

Detail Allocations - General Acctg (continued)

	Allocation	Allocation			Department		
Department	Units	Percent	1st Allocation	Direct Billed	Allocation	2nd Allocation	Total
45620-73006 Central Mail Services	776	0.069%	\$1,518	-	\$1,518	\$55	\$1,573
22300-73007 AB2766 Air Quality	29	0.003%	\$57	-	\$57	\$2	\$59
45500-74001 Information Technology	55,044	4.901%	\$107,699	-	\$107,699	\$3,904	\$111,603
74005 Business Systems Tech Architct	12	0.001%	\$23	-	\$23	\$1	\$24
45520-74006 RCIT Communications Solutions	9,781	0.871%	\$19,138	-	\$19,138	\$694	\$19,832
22570-74009 RCIT Geographical Info System	2,228	0.198%	\$4,359	-	\$4,359	\$158	\$4,517
25400-931104 Regnl Parks & Open-Space Dist	23,657	2.106%	\$46,287	(\$2,280)	\$44,007	\$1,678	\$45,685
51220-933201 Riverside County Trans Comm	350	0.031%	\$685	-	\$685	\$25	\$710
25800-938001 RCCFC - Agency	1,792	0.160%	\$3,506	-	\$3,506	\$127	\$3,633
40250-943001 WRMD Operations	118	0.011%	\$231	-	\$231	\$8	\$239
15100-947200 Flood Cont Dist Admin	35,476	3.158%	\$69,412	-	\$69,412	\$2,516	\$71,928
51360-960001 Law Library	522	0.046%	\$1,021	-	\$1,021	\$37	\$1,058
900101-915301 Various CSAs	10,592	0.943%	\$20,724	-	\$20,724	\$751	\$21,475
00 All Other	26,639	2.372%	\$52,122	-	\$52,122	\$1,890	\$54,012
2nd Alloc Remains	-	-	-	-	-	\$2	\$2
Subtotals	1,123,224	100.000%	\$2,197,702	(\$2,280)	\$2,195,422	\$78,322	\$2,273,744
Direct Billed					\$2,280		\$2,280
Total Full Functional Cost					\$2,197,702		\$2,276,024

Allocation Basis: # of Journal Lines per department

Fiscal Year 2015/2016 Actual For Use In Year 2017/2018

County of Riverside OMB A-87 Cost Allocation Plan

Date Printed: 6/21/2017

13001 Auditor-Controller Schedule 4.6.5

Detail Allocations - Internal Audit Support

	Allocation	Allocation			Department		
Department	Units	Percent	1st Allocation	Direct Billed	Allocation	2nd Allocation	Total
13002 Audits and Specialized Accounting	100	100.000%	\$154,926	-	\$154,926	\$5,521	\$160,447
Subtotals	100	100.000%	\$154,926	-	\$154,926	\$5,521	\$160,448
Direct Billed					-		-
Total Full Functional Cost					\$154,926		\$160,448

Date Printed: 6/21/2017

13001 Auditor-Controller Schedule 4.6.6

Detail Allocations - Specialized Acctg Supt

	Allocation	Allocation			Department		
Department	Units	Percent	1st Allocation	Direct Billed	Allocation	2nd Allocation	Total
13002 Audits and Specialized Accounting	100	100.000%	\$81,896	(\$277,133)	(\$195,237)	\$2,885	(\$192,352)
Subtotals	100	100.000%	\$81,896	(\$277,133)	(\$195,237)	\$2,885	(\$192,352)
Direct Billed					\$277,133		\$277,133
Total Full Functional Cost					\$81,896		\$84,781

Date Printed: 6/21/2017

13001 Auditor-Controller Schedule 4.6.7

Detail Allocations - Internal Payroll Support

		Allocation	Allocation			Department		
	Department	Units	Percent	1st Allocation	Direct Billed	Allocation	2nd Allocation	Total
13003 Payroll		100	100.000%	\$374,402	(\$554,245)	(\$179,843)	\$13,343	(\$166,500)
	Subtotals	100	100.000%	\$374,402	(\$554,245)	(\$179,843)	\$13,343	(\$166,499)
	Direct Billed					\$554,245		\$554,245
	Total Full Functional Cost					\$374,402		\$387,746

Date Printed: 6/21/2017

13001 Auditor-Controller Schedule 4.6.8

Detail Allocations - External Audit

	Allocation	Allocation			Department		
Department	Units	Percent	1st Allocation	Direct Billed	Allocation	2nd Allocation	Total
11001 County Executive Office	5,870	4.448%	\$5,110	(\$5,870)	(\$760)	-	(\$760)
47000-11318 Temporary Assistance	21,000	15.914%	\$18,281	(\$21,000)	(\$2,719)	\$681	(\$2,038)
14001 Treasurer-Tax Collector	-	-	-	(\$4,700)	(\$4,700)	=	(\$4,700)
21550-19003 Workforce Development	7,676	5.817%	\$6,682	-	\$6,682	\$249	\$6,931
40050-43001 RUHS - Medical Center	42,500	32.207%	\$36,997	(\$42,500)	(\$5,503)	\$1,379	(\$4,124)
40200-45001 Department of Waste Resources	14,425	10.931%	\$12,557	(\$14,425)	(\$1,868)	\$468	(\$1,400)
21050-52002 DCA-Local Initiative Program	10,792	8.178%	\$9,395	-	\$9,395	\$350	\$9,745
21450-53001 Office of Aging-Title III	46	0.035%	\$40	-	\$40	\$1	\$41
51470-937001 Van Horn Regional Treatment	6,070	4.600%	\$5,284	(\$6,070)	(\$786)	\$197	(\$589)
00 All Other	23,580	17.869%	\$20,527	(\$23,580)	(\$3,053)	\$765	(\$2,288)
2nd Alloc Remains	-	-	-	-	-	\$2	\$2
Subtotals	131,959	100.000%	\$114,873	(\$118,145)	(\$3,272)	\$4,092	\$820
Direct Billed					\$118,145		\$118,145
Total Full Functional Cost					\$114,873	i	\$118,965

Fiscal Year 2015/2016 Actual For Use In Year 2017/2018

County of Riverside OMB A-87 Cost Allocation Plan

Date Printed: 6/21/2017

13001 Auditor-Controller Schedule 4.6.9

Detail Allocations - DPSS Administration

	Allocation	Allocation			Department		
Department	Units	Percent	1st Allocation	Direct Billed	Allocation	2nd Allocation	Total
65730-51001 DPSS Administration	100	100.000%	\$167,011	(\$165,000)	\$2,011	\$5,951	\$7,962
Subtotals	100	100.000%	\$167,011	(\$165,000)	\$2,011	\$5,951	\$7,963
Direct Billed					\$165,000)	\$165,000
Total Full Functional Cost					\$167,011		\$172,963

Allocation Basis: Direct Cost of Service

Date Printed: 6/21/2017

13001 Auditor-Controller Schedule 4.7

Summary of Allocated Costs

•							
		Budget				Internal Audit	Specialized
Department	Total	Preparation	Claims & Disb	•	General Acctg	Support	Acctg Supt
11001 County Executive Office	\$4,981	\$236	\$490	\$16	\$4,999	-	-
13001 Auditor-Controller	\$125,580	\$247	\$92,974	\$88	\$32,270	-	-
13002 Audits and Specialized Accounting	(\$30,825)	\$52	-	-	\$1,028	\$160,447	(\$192,352)
13003 Payroll	(\$164,515)	\$84	-	\$25	\$1,876	-	-
15001 County Counsel	\$20,790	\$436	\$3,268	\$66	\$17,021	-	-
11301 Human Resources	\$12,213	\$780	\$3,236	\$50	\$8,147	-	-
73001 Purchasing	\$4,277	\$127	\$912	\$17	\$3,220	-	-
72001 EDA FM - Admin	\$13,738	\$171	\$1,950	\$133	\$11,484	-	-
72006 EDA Energy	\$71,484	\$961	\$44,765	\$8	\$25,750	-	-
72007 EDA Parking	\$10,012	\$66	\$983	\$8	\$8,955	-	-
Subtotal for CSD	\$67,734	\$3,160	\$148,578	\$411	\$114,750	\$160,447	(\$192,352)
10001 Board of Supervisors	\$11,129	\$269	\$4,751	\$91	\$6,018	-	-
10002 Assessment Appeals Board	\$2,509	\$33	\$828	\$41	\$1,608	-	-
30000-11003 Cont & Land Acq-ACO	\$84	-	\$11	=	\$73	-	-
35000-11004 Pension Obligation	\$8	-	-	-	\$8	-	-
11009 Contrib To Trial Court Funding	\$2,549	\$0	\$14	-	\$2,535	-	-
11010 Contribution to Other Funds	\$646	\$0	\$32	-	\$614	-	-
11011 Contribution to Com	\$8	-	-	-	\$8	-	-
11014 County Contrib to Hlth & MH	\$284	\$0	-	-	\$284	-	-
11017 Domestic Violence	\$17	-	-	-	\$17	-	-
11021 Interest on Trans & Teeter	\$175	\$2	-	-	\$172	-	-
11022 Lease-Purchase Long Term	\$17	-	-	-	\$17	-	-
11029 Legislative-Admin Support	\$1,136	\$112	\$522	-	\$501	-	-
11030 Leased Court Facilities	\$8	-	-	-	\$8	-	-
11033 Confidential Court Orders	\$111	\$8	\$34	-	\$69	-	-
37050-11034 Teeter Debt Service	\$160	-	\$7	-	\$154	-	-

Date Printed: 6/21/2017

13001 Auditor-Controller Schedule 4.7

Department	Total	Budget Preparation	Claims & Disb	Capital Asset	General Acctg	Internal Audit Support	Specialized Acctg Supt
30500-11035 Mitigation Project Operation	\$880	<u> </u>	-	· -	\$880		 -
22450-11036 Wc-Mshcp	\$348	\$111	\$2	-	\$235	-	-
30500-11037 Devel. Impact Fee Op Org	\$3,026	\$8	\$21	-	\$2,997	-	-
11038 EO Subfund Operations	\$690	\$12	\$44	-	\$634	-	-
11039 Court Facilities	\$702	\$59	\$302	-	\$341	-	-
35000-11040 Pension Obligation Bonds	\$1,044	\$111	-	-	\$933	-	-
30700-11042 Cap Imp Prg-Capital Projects	\$675	-	\$7	-	\$669	-	-
11043 Court Reporting Transcripts	\$2,325	\$40	\$1,806	-	\$479	-	-
11044 Grand Jury Admin	\$2,766	\$16	\$1,794	-	\$957	-	-
11050 Natl Pollutant Dschrg Elim Sys	\$654	\$26	\$42	-	\$585	-	-
30120-11051 Tobacco Settlement	\$117	-	-	-	\$117	-	-
11060 Riv Co Low Income Health Prog	\$32	-	-	-	\$32	-	-
11099 Indigent Defense	\$1,681	\$340	\$953	-	\$388	-	-
22000-11303 Air Quality Division	\$2,373	\$16	\$218	-	\$2,139	-	-
45860-11306 Delta Dental PPO	\$557	\$17	\$266	-	\$274	-	-
46020-11307 Property Insurance	\$904	\$218	\$11	-	\$676	-	-
46100-11308 Workers Compensation	\$101,544	\$265	\$91,851	-	\$9,428	-	-
46000-11309 Malpractice Insurance	\$1,971	\$90	\$845	-	\$1,036	-	-
45960-11310 Liability Insurance	\$13,812	\$360	\$9,978	-	\$3,474	-	-
46080-11311 Unemployment Insurance	\$274	\$5	\$48	-	\$221	-	-
46060-11312 STD Disability Insurance	\$276	\$11	\$64	-	\$201	-	-
46040-11313 Safety Loss Control	\$1,967	\$69	\$376	-	\$1,522	-	-
11314 LTD Insurance ISF	\$184	-	\$149	-	\$34	-	-
47000-11318 Temporary Assistance	\$1,902	\$156	\$522	-	\$3,262	-	-
45800-11320 Exclusive Provider Option	\$42,005	\$563	\$38,395	-	\$3,048	-	-
50000-11321 Internal Service Fund	\$249	-	\$32	-	\$217	-	-
46100-11322 Employee Assistance Services	\$1,852	\$45	\$389	-	\$1,418	-	-
11324 United Concordia Preferred	\$8	-	-	-	\$8	-	-
45920-11325 Local Advantage Blythe Dental	\$265	\$0	\$87	-	\$178	-	-
45900-11326 Local Advantage Plus Dental	\$305	\$2	\$110	-	\$193	-	-

Date Printed: 6/21/2017

13001 Auditor-Controller Schedule 4.7

		Budget				Internal Audit	Specialized
Department	Total	Preparation	Claims & Disb	Capital Asset	General Acctg	Support	Acctg Supt
11328 Freedom Dental Plan	\$8	-	-	-	\$8	-	-
46120-11329 Occupational Health & Wellness	\$2,650	\$115	\$770	-	\$1,764	-	-
46100-11330 Culture of Health	\$1,031	\$26	\$239	-	\$767	-	-
22050-11501 CFD Assessment Dist Admin	\$1,026	\$23	\$57	-	\$947	-	-
12001 Assessor	\$15,486	\$892	\$3,183	\$977	\$10,434	-	-
12002 County Clerk-Recorder	\$35,908	\$568	\$7,567	\$1,705	\$26,068	-	-
45100-12003 Records Mgmt & Archives Program	\$4,218	\$55	\$1,149	-	\$3,014	-	-
33600-12004 CREST	\$3,464	\$187	\$802	-	\$2,474	-	-
14001 Treasurer-Tax Collector	\$26,676	\$434	\$24,195	\$381	\$6,367	-	-
17001 Registrar of Voters	\$17,292	\$357	\$3,149	\$438	\$13,347	-	-
21100-19001 AgencyAdministration	\$10,800	\$133	\$845	-	\$9,822	-	-
21350-19002 HUD-CDBG Home Grants	\$9,475	\$70	\$1,595	-	\$7,810	-	-
21550-19003 Workforce Development	\$18,636	\$492	\$5,376	-	\$5,837	-	-
40600-19004 Housing Authority (County)	\$2,734	\$387	\$9	-	\$2,338	-	-
21100-19005 Single Family Revenue Bond	\$1,927	\$23	\$617	-	\$1,287	-	-
21250-19006 Home Grant Program	\$1,651	\$12	\$532	-	\$1,107	-	-
21200-19007 EDA/County Free Library	\$13,087	\$198	\$2,220	-	\$10,669	-	-
21140-19008 EDA/Community Centers	\$110	-	\$4	-	\$106	-	-
60045-19009 Successor Agency to the RDA	\$2,771	\$42	\$385	-	\$2,344	-	-
19010 Economic Development	\$7,615	\$144	\$1,618	-	\$5,854	-	-
22100-19107 County Airports	\$9,503	\$88	\$3,405	-	\$6,009	-	-
22200-19201 Fair And National Date Fest	\$5,786	\$123	\$2,592	-	\$3,071	-	-
19301 Edward Dean Museum	\$2,716	\$11	\$520	-	\$2,185	-	-
20001 Emergency Management	\$19,528	\$544	\$2,001	\$778	\$16,206	-	-
22001 District Attorney	\$34,728	\$3,873	\$15,247	\$1,738	\$13,870	-	-
22002 District Attorney Forensic	\$610	\$17	\$397	-	\$197	-	-
23001 Riv Co Dep of Child Supt Svcs	\$12,076	\$1,155	\$3,227	\$166	\$7,528	-	-
24001 Public Defender	\$11,497	\$1,285	\$4,909	\$174	\$5,129	-	-
25001 Sheriff Administration	\$9,323	\$433	\$2,651	\$199	\$6,040	-	-
25002 Sheriff Support	\$53,435	\$1,546	\$9,740	\$21,947	\$20,203	-	-

Date Printed: 6/21/2017

13001 Auditor-Controller Schedule 4.7

, ,							
		Budget				Internal Audit	Specialized
Department	Total	Preparation	Claims & Disb	•	General Acctg	Support	Acctg Supt
25003 Sheriff Patrol	\$154,198	\$11,221	\$43,107	\$16,228	\$83,642	-	-
25004 Sheriff Corrections	\$82,897	\$7,146	\$31,763	\$7,258	\$36,731	-	-
25005 Sheriff Court Services	\$14,988	\$1,020	\$3,971	\$1,887	\$8,110	-	-
25006 CAC Security	\$1,928	\$28	\$163	\$58	\$1,679	-	-
25007 Ben Clark Training Center	\$17,578	\$447	\$5,543	\$480	\$11,107	-	-
25010 Sheriff Coroner	\$7,499	\$338	\$2,562	\$199	\$4,400	-	-
25011 Sheriff -Public Administrator	\$3,487	\$61	\$1,524	\$17	\$1,886	-	-
22250-25051 Sheriff Cal-ID	\$4,759	\$151	\$1,542	\$25	\$3,041	-	-
22250-25052 Sheriff Cal-DNA	\$148	\$8	\$2	-	\$138	-	-
22250-25053 Sheriff Cal-Photo	\$155	\$4	\$30	-	\$121	-	-
37200-26001 Juvenile Hall	\$45,663	\$1,336	\$28,130	\$389	\$15,809	-	-
26002 Probation	\$56,974	\$1,895	\$14,314	\$1,547	\$39,219	-	-
26004 Court Placement Care	\$692	\$0	\$484	=	\$209	=	-
26007 Administration & Support	\$7,931	\$394	\$2,429	\$182	\$4,927	-	-
30300-27001 Cont & Land Aqu-Fire	\$558	\$0	\$11	-	\$547	-	-
27002 Fire Protection	\$110,422	\$3,154	\$63,530	\$7,225	\$36,513	-	-
27004 Fire Protection-Contract Svc	\$21,670	\$2,713	\$14,163	-	\$4,793	-	-
28001 Agricultural Commisioner	\$4,658	\$187	\$655	\$75	\$3,741	-	-
51215-29001 Local Agency Formation Comm	\$1,164	\$27	\$444	-	\$693	-	-
20200-31002 TLMA Administrative Services	\$10,245	\$238	\$786	-	\$9,222	-	-
20200-31003 Consolidated Counter Services	\$18,010	\$73	\$10,276	-	\$7,660	-	-
20200-31005 Environmental Programs	\$775	\$22	\$23	-	\$730	-	-
20250-31101 Building & Safety	\$33,641	\$180	\$22,626	-	\$10,835	-	-
31201 Planning	\$34,892	\$222	\$20,222	\$66	\$14,383	-	-
20000-31301 Transportation	\$87,449	\$1,706	\$36,075	-	\$49,667	-	-
20260-31302 Surveyor	\$5,688	\$136	\$660	-	\$4,892	-	-
22400-31304 Supervisorial Dist No 4	\$466	\$26	\$2	-	\$438	-	-
20000-31305 Transportation Const Projects	\$26,335	\$5,172	\$6,453	-	\$14,710	-	-
20000-31307 Transportation Equipment	\$22,925	\$197	\$14,103	-	\$8,625	-	-
22650-31308 TLMA ALUC	\$2,735	\$15	\$871	-	\$1,849	-	-

Date Printed: 6/21/2017

13001 Auditor-Controller Schedule 4.7

		Budget				Internal Audit	Specialized
Department	Total	Preparation	Claims & Disb	•	General Acctg	Support	Acctg Supt
31401 Code Enforcement	\$11,722	\$387	\$2,938	\$66	\$8,331	-	-
41001 MH-Public Guardian	\$3,816		\$1,356	\$41	\$2,259	-	-
41002 RUHS- Behavioral Health Treatment	\$101,396	\$4,736	\$45,809	\$1,258	\$49,593	-	-
41003 Detention	\$4,275	\$380	\$718	\$25	\$3,153	-	-
41004 MH Administration	\$15,038	\$1,148	\$3,978	\$1,026	\$8,887	-	-
41005 Mental Health Substance Abuse	\$11,942	\$498	\$5,173	\$141	\$6,131	-	-
42001 RUHS- Public Health	\$136,121	\$2,089	\$26,109	\$1,365	\$106,557	-	-
42002 California Childrens Services	\$7,967	\$715	\$2,381	\$25	\$4,846	-	-
42004 Environmental Health	\$21,291	\$860	\$5,099	\$290	\$15,042	-	-
42006 Animal Control Services	\$53,050	\$793	\$12,144	\$687	\$39,425	-	-
42007 RUHS- Ambulatory Care	\$76,609	\$1,265	\$11,506	\$273	\$63,565	-	-
40050-43001 RUHS - Medical Center	\$744,281	\$15,518	\$151,365	-	\$581,521	-	-
43002 Med Indigent Services Program	\$28,683	\$87	\$26,354	\$25	\$2,217	-	-
43003 Correctional Health Systems	\$8,094	\$1,243	\$2,099	\$17	\$4,735	-	-
40200-45001 Department of Waste Resources	\$53,745	\$2,394	\$35,219	-	\$17,532	-	-
65730-51001 DPSS Administration	\$135,130	\$15,021	\$35,097	\$4,626	\$72,424	-	-
51003 DPSS Categorical Aid	\$15,886	-	\$1,536	-	\$14,351	-	-
51004 DPSS Other Aid	\$4,133	-	\$121	-	\$4,012	-	-
21300-51006 DPSS - Homeless	\$886	\$9	\$392	-	\$485	-	-
21050-52001 Local Initiative Admin DCA	\$5,713	\$64	\$2,216	-	\$3,433	-	-
21050-52002 DCA-Local Initiative Program	\$16,321	\$91	\$3,477	-	\$3,009	-	-
21050-52003 DCA-Other Programs	\$1,870	\$14	\$481	-	\$1,375	-	-
21450-53001 Office of Aging-Title III	\$38,746	\$263	\$15,513	-	\$22,929	-	-
54001 Veterans Services	\$2,182	\$47	\$429	\$8	\$1,699	-	-
63001 Cooperative Extension	\$1,997	\$23	\$397	-	\$1,577	-	-
47200-72002 EDA-Custodial Services	\$29,800	\$415	\$1,616	-	\$27,769	-	-
47210-72003 EDA-Maintenance Services	\$92,704	\$783	\$39,637	-	\$52,284	-	-
47220-72004 EDA-Real Estate	\$43,580	\$2,205	\$9,235	-	\$32,140	-	-
72005 EDA-Project Management	\$16,748	\$220	\$1,286	\$17	\$15,225	-	-
30100-72008 EDA-Capital Projects	\$21,137	-	\$3,811	\$17	\$17,310	-	-

Date Printed: 6/21/2017

13001 Auditor-Controller Schedule 4.7

		Budget				Internal Audit	Specialized
Department	Total	Preparation	Claims & Disb	Capital Asset	General Acctg	Support	Acctg Supt
45600-73003 Printing Services	\$5,818	\$91	\$2,919	-	\$2,808	-	-
45700-73004 Supply Services	\$6,854	\$508	\$508 \$3,680 - \$2,60		\$2,666	-	-
45300-73005 Fleet Services	\$36,503	\$630	\$24,296	-	\$11,577	-	-
45620-73006 Central Mail Services	\$3,761	\$92	\$2,095	-	\$1,573	-	-
22300-73007 AB2766 Air Quality	\$59	-	-	-	\$59	-	-
45500-74001 Information Technology	\$131,377	\$2,395	\$7,134	\$10,245	\$111,603	-	-
74004 RCIT Pass Thru	\$321	\$321	-	-	-	-	-
74005 Business Systems Tech Architct	\$24	-	-	-	\$24	-	-
45520-74006 RCIT Communications Solutions	\$29,076	\$345	\$8,899	-	\$19,832	-	-
22570-74009 RCIT Geographical Info System	\$4,738	\$58	\$163	-	\$4,517	-	-
925002 CORAL-General Govt	\$17	\$17	-	-	-	-	-
25400-931104 Regnl Parks & Open-Space Dist	\$53,894	\$691	\$7,517	=	\$45,685	-	-
51220-933201 Riverside County Trans Comm	\$790	\$0	\$80	-	\$710	-	-
51470-937001 Van Horn Regional Treatment	(\$567)	\$1	\$21	-	-	-	-
25800-938001 RCCFC - Agency	\$7,081	\$705	\$2,744	-	\$3,633	-	-
40250-943001 WRMD Operations	\$239	-	-	-	\$239	-	-
15100-947200 Flood Cont Dist Admin	\$94,065	\$345	\$21,791	=	\$71,928	-	-
51360-960001 Law Library	\$1,781	\$38	\$685	-	\$1,058	-	-
900101-915301 Various CSAs	\$33,892	\$239	\$12,178	=	\$21,475	-	-
00 All Other	\$64,933	\$381	\$12,803	\$25	\$54,012	-	-
2nd Alloc Remains	\$13	\$3	\$6	=	\$2	-	-
Totals	\$3,567,792	\$115,760	\$1,283,056	\$84,855	\$2,273,744	\$160,447	(\$192,352)
Direct Billed	\$1,148,797	-	\$31,994	-	\$2,280	-	\$277,133
Total Full Functional Cost	\$4,716,589	\$115,760	\$1,315,050	\$84,855	\$2,276,024	\$160,447	\$84,781
Less Direct Billed	(\$1,148,797)	-	(\$31,994)	-	(\$2,280)	-	(\$277,133)
Less CSD Amounts	(\$67,734)	(\$3,160)	(\$148,578)	(\$411)	(\$114,750)	(\$160,447)	\$192,352
Total Receiving Department Allocation	\$3,500,058	\$112,600	\$1,134,477	\$84,444	\$2,158,994		



Date Printed: 6/21/2017

13001 Auditor-Controller Schedule 4.7

		Internal Payroll		DPSS	Property Tax/	
Department	Total	Support		Administration	Unallowable	
11001 County Executive Office	\$4,981	-	(\$760)	-	-	
13001 Auditor-Controller	\$125,580	-	-	-	-	
13002 Audits and Specialized Accounting	(\$30,825)	-	-	-	-	
13003 Payroll	(\$164,515)	(\$166,500)	-	-	-	
15001 County Counsel	\$20,790	-	-	-	-	
11301 Human Resources	\$12,213	-	-	-	-	
73001 Purchasing	\$4,277	-	-	-	-	
72001 EDA FM - Admin	\$13,738	-	-	-	-	
72006 EDA Energy	\$71,484	-	-	-	-	
72007 EDA Parking	\$10,012	-	-	-	-	
Subtotal for CSD	\$67,734	(\$166,500)	(\$760)	-	-	
		•				
10001 Board of Supervisors	\$11,129	-	-	-	-	
10002 Assessment Appeals Board	\$2,509	-	-	-	-	
30000-11003 Cont & Land Acq-ACO	\$84	-	-	-	-	
35000-11004 Pension Obligation	\$8	-	-	-	-	
11009 Contrib To Trial Court Funding	\$2,549	-	-	-	-	
11010 Contribution to Other Funds	\$646	-	-	-	-	
11011 Contribution to Com	\$8	-	-	-	-	
11014 County Contrib to Hlth & MH	\$284	-	-	-	-	
11017 Domestic Violence	\$17	-	-	-	-	
11021 Interest on Trans & Teeter	\$175	-	-	-	-	
11022 Lease-Purchase Long Term	\$17	-	-	-	-	
11029 Legislative-Admin Support	\$1,136	-	-	-	-	
11030 Leased Court Facilities	\$8	-	-	-	-	
11033 Confidential Court Orders	\$111	-	-	-	-	
37050-11034 Teeter Debt Service	\$160	-	-	-	-	

Date Printed: 6/21/2017

13001 Auditor-Controller Schedule 4.7

	Internal Payrol		DPSS	Property Tax/	
Department Total	Support		Administration	Unallowable	
30500-11035 Mitigation Project Operation \$88		-	-	-	
22450-11036 Wc-Mshcp \$3		-	-	-	
30500-11037 Devel. Impact Fee Op Org \$3,02		- -	-	-	
11038 EO Subfund Operations \$69		-	-	-	
11039 Court Facilities \$70		· -	-	-	
35000-11040 Pension Obligation Bonds \$1,04		-	-	-	
30700-11042 Cap Imp Prg-Capital Projects \$6		-	-	-	
11043 Court Reporting Transcripts \$2,33		-	-	-	
11044 Grand Jury Admin \$2,76	6	-	-	-	
11050 Natl Pollutant Dschrg Elim Sys \$69	4	-	-	-	
30120-11051 Tobacco Settlement \$1	7	-	-	-	
11060 Riv Co Low Income Health Prog \$3	2 -	-	-	-	
11099 Indigent Defense \$1,68	- 1	-	-	-	
22000-11303 Air Quality Division \$2,3	3 -	-	-	-	
45860-11306 Delta Dental PPO \$55	7	-	-	-	
46020-11307 Property Insurance \$90	4 -	-	-	-	
46100-11308 Workers Compensation \$101,54	4 -	-	-	-	
46000-11309 Malpractice Insurance \$1,9	-1	. <u>-</u>	-	-	
45960-11310 Liability Insurance \$13,8	2 -	-	-	-	
46080-11311 Unemployment Insurance \$2	4	-	-	-	
46060-11312 STD Disability Insurance \$2	-6	-	-	-	
46040-11313 Safety Loss Control \$1,96	7 -		-	-	
11314 LTD Insurance ISF \$18	4 -	-	-	-	
47000-11318 Temporary Assistance \$1,90	2 -	(\$2,038)	-	-	
45800-11320 Exclusive Provider Option \$42,00	5 -	-	-	-	
50000-11321 Internal Service Fund \$24	9		-	-	
46100-11322 Employee Assistance Services \$1,88	2		-	-	
	8 -	. <u>-</u>	-	<u>-</u>	
45920-11325 Local Advantage Blythe Dental \$20	5	-	-	-	
45900-11326 Local Advantage Plus Dental \$30	5		-	-	

Date Printed: 6/21/2017

13001 Auditor-Controller Schedule 4.7

		Internal Payroll		DPSS	Property Tax/
Department	Total	Support	External Audit	Administration	Unallowable
11328 Freedom Dental Plan	\$8		-	-	-
46120-11329 Occupational Health & Wellness	\$2,650	-	-	-	-
46100-11330 Culture of Health	\$1,031	-	-	-	-
22050-11501 CFD Assessment Dist Admin	\$1,026	-	-	-	-
12001 Assessor	\$15,486	-	-	-	-
12002 County Clerk-Recorder	\$35,908	-	-	-	-
45100-12003 Records Mgmt & Archives Program	\$4,218	-	-	-	-
33600-12004 CREST	\$3,464	-	-	-	-
14001 Treasurer-Tax Collector	\$26,676	-	(\$4,700)	-	-
17001 Registrar of Voters	\$17,292	-	-	-	-
21100-19001 AgencyAdministration	\$10,800	-	-	-	-
21350-19002 HUD-CDBG Home Grants	\$9,475	-	-	-	-
21550-19003 Workforce Development	\$18,636	-	\$6,931	-	=
40600-19004 Housing Authority (County)	\$2,734	-	-	-	-
21100-19005 Single Family Revenue Bond	\$1,927	-	-	-	-
21250-19006 Home Grant Program	\$1,651	-	-	-	-
21200-19007 EDA/County Free Library	\$13,087	-	-	-	-
21140-19008 EDA/Community Centers	\$110	-	-	-	-
60045-19009 Successor Agency to the RDA	\$2,771	-	-	-	-
19010 Economic Development	\$7,615	-	-	-	-
22100-19107 County Airports	\$9,503	-	-	_	-
22200-19201 Fair And National Date Fest	\$5,786	-	-	_	-
19301 Edward Dean Museum	\$2,716	-	-	_	-
20001 Emergency Management	\$19,528	-	-	_	-
22001 District Attorney	\$34,728		-	_	-
22002 District Attorney Forensic	\$610	-	-	-	-
23001 Riv Co Dep of Child Supt Svcs	\$12,076	-	-	-	-
24001 Public Defender	\$11,497	-	-	-	-
25001 Sheriff Administration	\$9,323	-	-	-	-
25002 Sheriff Support	\$53,435	-	-	-	-

Date Printed: 6/21/2017

13001 Auditor-Controller Schedule 4.7

	Internal Payroll		Property Tax/	
Department Total	Support	External Audit Administratio	n Unallowable	
25003 Sheriff Patrol \$154,1		-	-	
25004 Sheriff Corrections \$82,8		-	-	
25005 Sheriff Court Services \$14,9		-	-	
25006 CAC Security \$1,9		-		
25007 Ben Clark Training Center \$17,5		-		
25010 Sheriff Coroner \$7,4		-		
25011 Sheriff -Public Administrator \$3,4		-		
22250-25051 Sheriff Cal-ID \$4,7		-		
22250-25052 Sheriff Cal-DNA \$1	- 18	-	<u>-</u>	
22250-25053 Sheriff Cal-Photo \$1	-	-		
37200-26001 Juvenile Hall \$45,6	- 53	-		
26002 Probation \$56,9		-		
26004 Court Placement Care \$6	-	-		
26007 Administration & Support \$7,9	- 31	-		
30300-27001 Cont & Land Aqu-Fire \$5	- 58	-		
27002 Fire Protection \$110,4	- 22	-		
27004 Fire Protection-Contract Svc \$21,6	70 -	-		
28001 Agricultural Commisioner \$4,6	- 58	-		
51215-29001 Local Agency Formation Comm \$1,1	-	-		
20200-31002 TLMA Administrative Services \$10,2	-	-		
20200-31003 Consolidated Counter Services \$18,0	-	-		
20200-31005 Environmental Programs \$7	7 5 -	-		
20250-31101 Building & Safety \$33,6	-	-		
31201 Planning \$34,8		-		
20000-31301 Transportation \$87,4		-		
20260-31302 Surveyor \$5,6		-		
22400-31304 Supervisorial Dist No 4 \$4		-		
20000-31305 Transportation Const Projects \$26,3		-	_	
20000-31307 Transportation Equipment \$22,9		-	_	
22650-31308 TLMA ALUC \$2,7		-	_	

Date Printed: 6/21/2017

13001 Auditor-Controller Schedule 4.7

	Internal Payre		DPSS	Property Tax/
Department Total	Support		Administration	Unallowable
	,722	-		-
	,816	-		-
41002 RUHS- Behavioral Health Treatment \$101		-	-	-
	,275	-	-	-
	,038	-		-
41005 Mental Health Substance Abuse \$11	,942	-		-
42001 RUHS- Public Health \$136	,121	-		-
42002 California Childrens Services \$7	,967	-		-
42004 Environmental Health \$21	,291	-		-
42006 Animal Control Services \$53	,050	-		-
42007 RUHS- Ambulatory Care \$76	,609	-		-
40050-43001 RUHS - Medical Center \$744	,281	- (\$4,124)	-	-
43002 Med Indigent Services Program \$28	,683	-		-
43003 Correctional Health Systems \$8	,094	-		-
40200-45001 Department of Waste Resources \$53	,745	- (\$1,400)	-	-
65730-51001 DPSS Administration \$135	,130	-	- \$7,962	-
51003 DPSS Categorical Aid \$15	,886	-		-
51004 DPSS Other Aid \$4	,133		-	-
21300-51006 DPSS - Homeless	8886			-
21050-52001 Local Initiative Admin DCA \$5	,713			-
21050-52002 DCA-Local Initiative Program \$16	,321	- \$9,745	5 -	-
21050-52003 DCA-Other Programs \$1	,870			-
21450-53001 Office of Aging-Title III \$38	,746	- \$41	-	-
	,182			-
	,997			-
	,800			-
	,704			-
·	,580			-
	,748			-
	,137			-

Date Printed: 6/21/2017

13001 Auditor-Controller Schedule 4.7

		Internal Payroll		DPSS	Property Tax/	
Department	Total	Support	External Audit	Administration	Unallowable	
45600-73003 Printing Services	\$5,818		-	-	-	
45700-73004 Supply Services	\$6,854		-	-	-	
45300-73005 Fleet Services	\$36,503		-	-	-	
45620-73006 Central Mail Services	\$3,761	-	=	-	-	
22300-73007 AB2766 Air Quality	\$59	-	-	-	-	
45500-74001 Information Technology	\$131,377	-	-	-	-	
74004 RCIT Pass Thru	\$321	-	-	-	-	
74005 Business Systems Tech Architct	\$24	-	-	-	-	
45520-74006 RCIT Communications Solutions	\$29,076	-	-	-	-	
22570-74009 RCIT Geographical Info System	\$4,738	-	-	-	-	
925002 CORAL-General Govt	\$17	-	-	-	-	
25400-931104 Regnl Parks & Open-Space Dist	\$53,894	-	-	-	-	
51220-933201 Riverside County Trans Comm	\$790	-	-	-	-	
51470-937001 Van Horn Regional Treatment	(\$567)	-	(\$589)	-	-	
25800-938001 RCCFC - Agency	\$7,081	-	-	-	-	
40250-943001 WRMD Operations	\$239	-	-	-	-	
15100-947200 Flood Cont Dist Admin	\$94,065	-	-	-	-	
51360-960001 Law Library	\$1,781	-	-	-	-	
900101-915301 Various CSAs	\$33,892	-	-	_	-	
00 All Other	\$64,933	-	(\$2,288)	_	-	
2nd Alloc Remains	\$13	-	\$2	-	-	
Totals	\$3,567,792	(\$166,500)	\$820	\$7,962	-	
Direct Billed	\$1,148,797	\$554,245	\$118,145	\$165,000	-	
Total Full Functional Cost	\$4,716,589	\$387,745	\$118,965	\$172,962	-	
Less Direct Billed	(\$1,148,797)	(\$554,245)	(\$118,145)	(\$165,000)	-	
Less CSD Amounts	(\$67,734)	\$166,500	\$760	-	-	
Total Receiving Department Allocation	\$3,500,058	-	\$1,580	\$7,962	-	

Narratives

County of Riverside OMB A-87 Cost Allocation Plan

Date Printed: 6/21/2017

13002 Audits and Specialized Accounting Schedule 5.1

The Riverside County Audits and Specialized Accounting Division operates two countywide functional units; Internal Audits and Specialized Accounting. Internal Audits conducts independent, objective financial and operational audits of departments, offices, boards, and institutions under the Board of Supervisors control, and of any district maintaining money in the County treasury. The unit provides consulting services to assist management in bringing systematic and disciplined approach to risk management and control.

Specialized Accounting prepares, reviews and certifies countywide cost and revenue reimbursement reports. In addition to exercising oversight over state mandated cost programs and inter-governmental cost recovery programs, the unit reviews and makes recommendations on rate proposals, cost studies and cost allocations affecting County operations.

The Audits and Specialized Accounting Division costs are represented by the following functions:

Internal Audit Services - Allocates cost of Internal Audit Services based on the number of hours spent per department.

Allocates cost to prepare cost plan based on expenditures per department, excluding capital and

Cost Plan Prep - transfers.

Rate Review - Allocates cost based on number of rate review hours charged per department.

Single Audit - Allocates single audit cost based on number of County administered Federal programs.

Allocated single audit contract cost based on actual audit hours per federal program. Audit

hours for federal programs involving multiple departments are further allocated by federal

Single Audit Contract - expenditure.

Courts - Allocates cost of distributing court collections based on employee direct time.

SB 90/Unallow - Not further allocated

Date Printed: 6/21/2017

13002 Audits and Specialized Accounting Schedule 5.2

Revenue Reconciliation

					General	
Account	Account Description	Amount	Off the Top	Direct Billed	Government	Description
	13001 - 572800 Intra-Miscellaneous (Transfer					
C/A	from 13001)	\$111,121	-	\$45,886	\$65,235 Una	llowed SB 90 Reimbusement
	Total for C/A	\$111,121	-	\$45,886	\$65,235	
REV	770500 Auditor - Accounting Fees	-	-	-	-	
	13001- 778280 Interfnd - Reimb. for Service					
REV	(Transfer from 13001)	\$18,514	-	\$18,514	-	
	Total for REV	\$18,514	-	\$18,514	-	

	Total per Books Less General Government	\$129,635 (\$65,235)
	Less Off the Top	-
_	Less Direct Billed	(\$64,400)
_	D:#famanaa	

Difference -

Date Printed: 6/21/2017

13002 Audits and Specialized Accounting Schedule 5.3

Labor Distribution Summary

Labor Distribution Cammary	ı							
		Internal Audit			Single Audit			
Staff Name	Salary	General Admin	Services	Cost Plan Prep	Rate Review	Single Audit	Contract	Courts
Markwardt, Beverly	\$76,574	\$16,205	-	\$9,336	\$14,699	\$21	-	\$22,491
Soriano, Teresita	\$77,163	\$7,692	-	\$38,893	\$16,064	\$14,418	-	\$96
Pendleton, Marla	\$98,838	\$37,397	\$9,695	\$22,336	\$13,250	\$854	-	\$9,097
Dominski, Russell	\$91,478	-	\$91,478	-	-	-	-	-
Casillas, Rene	\$91,373	-	\$90,023	\$870	\$480	-	-	-
Gonzalez, Anabel	\$26,671	-	\$26,671	-	-	-	-	-
Bartha, Brigitta	\$2,377	-	\$2,377	-	-	-	-	-
McGowin-Paul, Carmen	\$84,239	-	\$80,632	-	\$3,607	-	-	-
Santos, Caroline	\$50,992	-	\$49,072	-	\$1,920	-	-	-
Grau, Gerardo	\$73,265	-	\$72,027	-	\$1,238	-	-	-
Ranosa, Maria Agnes	\$67,930	-	\$67,930	-	-	-	-	-
Ornelas, Thomas	\$74,148	-	\$71,528	-	\$2,620	-	-	-
Total	\$815,048	\$61,294	\$561,433	\$71,435	\$53,878	\$15,293	-	\$31,684
Total Percentage	100.000%	7.520%	68.883%	8.765%	6.610%	1.876%	-	3.887%

Date Printed: 6/21/2017

13002 Audits and Specialized Accounting Schedule 5.3

Labor Distribution Summary (continued)

zazor ziourization dammary (dominiada)	i	
Staff Name	Salary	SB 90/Unallow
Markwardt, Beverly	\$76,574	\$13,82
Soriano, Teresita	\$77,163	
Pendleton, Marla	\$98,838	\$6,20
Dominski, Russell	\$91,478	
Casillas, Rene	\$91,373	
Gonzalez, Anabel	\$26,671	
Bartha, Brigitta	\$2,377	
McGowin-Paul, Carmen	\$84,239	
Santos, Caroline	\$50,992	
Grau, Gerardo	\$73,265	
Ranosa, Maria Agnes	\$67,930	
Ornelas, Thomas	\$74,148	
Total	\$815,048	\$20,031
Total Percentage	100.000%	2.458%

Date Printed: 6/21/2017

13002 Audits and Specialized Accounting Schedule 5.4

Schedule of costs to be allocated

		A	General &	Internal Audit	Coot Plan Pron	Data Daview	Cimala Avulit	Single Audit	C
	-	Amount	Admin	Services	Cost Plan Prep		Single Audit	Contract	Courts
	Total %		7.520%	68.883%	8.765%	6.610%	1.876%	=	3.887%
Wages and Benefits									
Salaries		\$772,589	\$58,101	\$532,186	\$67,714	\$51,071	\$14,496	-	\$30,033
Benefits		\$282,893	\$21,274	\$194,866	\$24,794	\$18,700	\$5,308	-	\$10,997
Wages and Benefits Subtotal	_	\$1,055,482	\$79,375	\$727,052	\$92,508	\$69,772	\$19,804	-	\$41,031
Services and Supplies	Dist	1							
524560 Auditing & Accounting	PROP	\$65,511	\$1,111	-	-	-	-	\$64,400	-
525440 Professional Services	PROP	\$86,241	-	-	-	-	-	-	-
Other Services & Supplies	SAL	\$338,557	\$25,460	\$233,210	\$29,673	\$22,380	\$6,352	=	\$13,161
Services and Supplies Subtotal	_	\$490,309	\$26,571	\$233,210	\$29,673	\$22,380	\$6,352	\$64,400	\$13,161
Cost Adjustments		1							
ACO Transfer Salaries		\$52,488	\$3,947	\$36,156	\$4,600	\$3,470	\$985	-	\$2,040
ACO Transfer Benefits		\$20,466	\$1,539	\$14,098	\$1,794	\$1,353	\$384	-	\$796
ACO 525440 Cost Allocation Plan		\$20,000	-	-	\$20,000	-	-	=	-
Cost Adjustments Subtotal	_	\$92,954	\$5,486	\$50,253	\$26,394	\$4,823	\$1,369	-	\$2,836
Reallocate Admin		1	(\$111,433)	\$83,001	\$10,561	\$7,965	\$2,261	-	\$4,684
Functional Costs	_	\$1,638,745	-	\$1,093,516	\$159,135	\$104,939	\$29,787	\$64,400	\$61,712

Date Printed: 6/21/2017

13002 Audits and Specialized Accounting Schedule 5.4

Schedule of costs to be allocated (continued)

Wages and Benefits Salaries Benefits Wages and Benefits Subtotal Services and Supplies 524560 Auditing & Accounting 525440 Professional Services Other Services & Supplies Services and Supplies Subtotal	Total % Dist	\$772,589 \$282,893 \$1,055,482	\$8 90/Unallow 2.458% \$18,988 \$6,953 \$25,940
Salaries Benefits Wages and Benefits Subtotal Services and Supplies 524560 Auditing & Accounting 525440 Professional Services Other Services & Supplies	<u>-</u>	\$772,589 \$282,893	2.458% \$18,988 \$6,953
Salaries Benefits Wages and Benefits Subtotal Services and Supplies 524560 Auditing & Accounting 525440 Professional Services Other Services & Supplies	<u>-</u>	\$282,893	\$18,988 \$6,953
Salaries Benefits Wages and Benefits Subtotal Services and Supplies 524560 Auditing & Accounting 525440 Professional Services Other Services & Supplies	– – Dist	\$282,893	\$6,953
Benefits Wages and Benefits Subtotal Services and Supplies 524560 Auditing & Accounting 525440 Professional Services Other Services & Supplies	_ _ Dist	\$282,893	\$6,953
Wages and Benefits Subtotal Services and Supplies 524560 Auditing & Accounting 525440 Professional Services Other Services & Supplies	– Dist		
Services and Supplies 524560 Auditing & Accounting 525440 Professional Services Other Services & Supplies	– Dist	\$1,055,482	\$25,940
524560 Auditing & Accounting 525440 Professional Services Other Services & Supplies	– Dist	•	
524560 Auditing & Accounting 525440 Professional Services Other Services & Supplies	Dist		
524560 Auditing & Accounting 525440 Professional Services Other Services & Supplies	Dist	Ī	
Other Services & Supplies	PROP	\$65,511	-
	PROP	\$86,241	\$86,241
Services and Supplies Subtotal	SAL	\$338,557	\$8,321
	_	\$490,309	\$94,562
Cost Adjustments			
ACO Transfer Salaries		\$52,488	\$1,290
ACO Transfer Benefits		\$20,466	\$503
ACO 525440 Cost Allocation Plan		\$20,000	-
Cost Adjustments Subtotal	_	\$92,954	\$1,793
	_	•	
Reallocate Admin			\$2,961
Functional Costs	_	\$1,638,745	\$125,256

Date Printed: 6/21/2017

13002 Audits and Specialized Accounting Schedule 5.5

Service to Service Costs

		Second	Internal Audit				Single Audit	
Department	First Incoming	Incoming	Services	Cost Plan Prep	Rate Review	Single Audit	Contract	Courts
1 Building Depreciation	\$242	-	\$180	\$23	\$17	\$5	-	\$10
11001 County Executive Office	\$1,372	-	\$1,022	\$130	\$98	\$28	-	\$58
11001 County Executive Office	=	\$5	\$4	\$0	\$0	\$0	=	\$0
13001 Auditor-Controller	(\$39,269)	-	(\$29,250)	(\$3,722)	(\$2,807)	(\$797)	-	(\$1,651)
13001 Auditor-Controller	-	\$8,444	\$6,290	\$800	\$604	\$171	-	\$355
13002 Audits and Specialized Accounting	-	\$69	\$52	\$7	\$5	\$1	-	\$3
13003 Payroll	-	(\$48)	(\$36)	(\$5)	(\$3)	(\$1)	-	(\$2)
11301 Human Resources	-	\$3,222	\$2,400	\$305	\$230	\$65	-	\$135
73001 Purchasing	-	\$124	\$92	\$12	\$9	\$3	-	\$5
72006 EDA Energy	-	\$8,621	\$6,422	\$817	\$616	\$175	-	\$362
Subtotals	(\$37,655)	\$20,438	(\$12,825)	(\$1,632)	(\$1,231)	(\$349)	=	(\$724)
Functional Costs	\$1,638,	,745	\$1,093,516	\$159,135	\$104,939	\$29,787	\$64,400	\$61,712
Total Allocated Costs	\$1,621,	,527	\$1,080,692	\$157,504	\$103,709	\$29,437	\$64,400	\$60,988

Default Salary Distribution

Date Printed: 6/21/2017

13002 Audits and Specialized Accounting Schedule 5.5

Service to Service Costs (continued)

	-	Second	00.00#1 #
Department	First Incoming	Incoming	SB 90/Unallow
1 Building Depreciation	\$242	-	\$6
11001 County Executive Office	\$1,372	-	\$36
11001 County Executive Office	-	\$5	\$0
13001 Auditor-Controller	(\$39,269)	-	(\$1,044)
13001 Auditor-Controller	-	\$8,444	\$224
13002 Audits and Specialized Accounting	-	\$69	\$2
13003 Payroll	-	(\$48)	(\$1)
11301 Human Resources	-	\$3,222	\$86
73001 Purchasing	-	\$124	\$3
72006 EDA Energy	-	\$8,621	\$229
Subtotals	s (\$37,655)	\$20,438	(\$458)
Functional Costs	\$1,638,	745	\$125,256
Total Allocated Costs	\$1,621,	527	\$124,798
			Not Allocated

Default Salary Distribution

Date Printed: 6/21/2017

13002 Audits and Specialized Accounting Schedule 5.6.1

Detail Allocations - Internal Audit Services

	Allocation	Allocation			Department		
Department	Units	Percent	1st Allocation	Direct Billed	Allocation	2nd Allocation	Total
11001 County Executive Office	71.8	0.889%	\$9,473	-	\$9,473	-	\$9,473
13001 Auditor-Controller	373.75	4.628%	\$49,313	-	\$49,313	-	\$49,313
13003 Payroll	13	0.161%	\$1,715	-	\$1,715	\$26	\$1,741
15001 County Counsel	205.45	2.544%	\$27,107	-	\$27,107	\$410	\$27,517
11301 Human Resources	142.51	1.765%	\$18,803	-	\$18,803	\$284	\$19,087
73001 Purchasing	238.5	2.953%	\$31,468	-	\$31,468	\$476	\$31,944
72001 EDA FM - Admin	201.51	2.495%	\$26,587	-	\$26,587	\$402	\$26,989
72006 EDA Energy	49.75	0.616%	\$6,564	-	\$6,564	\$99	\$6,663
72007 EDA Parking	103	1.275%	\$13,590	-	\$13,590	\$206	\$13,796
10001 Board of Supervisors	71	0.879%	\$9,368	-	\$9,368	\$142	\$9,510
46100-11308 Workers Compensation	243	3.009%	\$32,061	-	\$32,061	\$485	\$32,546
12002 County Clerk-Recorder	178	2.204%	\$23,485	-	\$23,485	\$355	\$23,840
14001 Treasurer-Tax Collector	432.5	5.356%	\$57,064	-	\$57,064	\$863	\$57,927
21100-19001 AgencyAdministration	47.25	0.585%	\$6,234	-	\$6,234	\$94	\$6,328
40600-19004 Housing Authority (County)	297.29	3.681%	\$39,224	-	\$39,224	\$593	\$39,817
21200-19007 EDA/County Free Library	142.51	1.765%	\$18,803	-	\$18,803	\$284	\$19,087
19301 Edward Dean Museum	3	0.037%	\$396	-	\$396	\$6	\$402
22001 District Attorney	144.64	1.791%	\$19,084	-	\$19,084	\$289	\$19,373
23001 Riv Co Dep of Child Supt Svcs	93.5	1.158%	\$12,336	-	\$12,336	\$187	\$12,523
24001 Public Defender	215.75	2.672%	\$28,466	-	\$28,466	\$430	\$28,896
25001 Sheriff Administration	191.49	2.371%	\$25,265	-	\$25,265	\$382	\$25,647
26002 Probation	77.26	0.957%	\$10,194	-	\$10,194	\$154	\$10,348
27002 Fire Protection	123.81	1.533%	\$16,335	-	\$16,335	\$247	\$16,582
28001 Agricultural Commisioner	121.5	1.505%	\$16,031	-	\$16,031	\$242	\$16,273
20200-31002 TLMA Administrative Services	144.02	1.783%	\$19,002	-	\$19,002	\$287	\$19,289
20260-31302 Surveyor	3.35	0.041%	\$442	-	\$442	\$7	\$449
41004 MH Administration	334.71	4.145%	\$44,162	-	\$44,162	\$668	\$44,830
42001 RUHS- Public Health	132.56	1.642%	\$17,490	-	\$17,490	\$264	\$17,754



Date Printed: 6/21/2017

13002 Audits and Specialized Accounting Schedule 5.6.1

Detail Allocations - Internal Audit Services (continued)

	Allocation	Allocation			Department		
Department	Units	Percent	1st Allocation	Direct Billed	Allocation	2nd Allocation	Total
42004 Environmental Health	73.1	0.905%	\$9,645	-	\$9,645	\$146	\$9,791
42006 Animal Control Services	253.25	3.136%	\$33,414	-	\$33,414	\$505	\$33,919
40050-43001 RUHS - Medical Center	675.06	8.359%	\$89,067	-	\$89,067	\$1,347	\$90,414
40200-45001 Department of Waste Resources	142.01	1.759%	\$18,737	-	\$18,737	\$283	\$19,020
65730-51001 DPSS Administration	381.87	4.729%	\$50,384	-	\$50,384	\$762	\$51,146
21050-52001 Local Initiative Admin DCA	276.5	3.424%	\$36,481	-	\$36,481	\$552	\$37,033
21450-53001 Office of Aging-Title III	51.34	0.636%	\$6,774	-	\$6,774	\$102	\$6,876
54001 Veterans Services	352.45	4.364%	\$46,502	-	\$46,502	\$703	\$47,205
47200-72002 EDA-Custodial Services	90.1	1.116%	\$11,888	-	\$11,888	\$180	\$12,068
47210-72003 EDA-Maintenance Services	312.97	3.876%	\$41,293	-	\$41,293	\$624	\$41,917
45600-73003 Printing Services	40	0.495%	\$5,278	-	\$5,278	\$80	\$5,358
45520-74006 RCIT Communications Solutions	291.46	3.609%	\$38,455	-	\$38,455	\$582	\$39,037
25400-931104 Regnl Parks & Open-Space Dist	326.23	4.040%	\$43,043	-	\$43,043	\$651	\$43,694
15100-947200 Flood Cont Dist Admin	98.65	1.222%	\$13,016	-	\$13,016	\$197	\$13,213
900101-915301 Various CSAs	65.5	0.811%	\$8,642	-	\$8,642	\$131	\$8,773
00 All Other	248.5	3.077%	\$32,787	-	\$32,787	\$496	\$33,283
Subtotals	8,075.4	100.000%	\$1,065,469	-	\$1,065,469	\$15,223	\$1,080,692
Direct Billed					-		-
Total Full Functional Cost					\$1,065,469)	\$1,080,692

Allocation Basis: Audit hours spent per dept ID

Date Printed: 6/21/2017

13002 Audits and Specialized Accounting Schedule 5.6.2

Detail Allocations - Cost Plan Prep

	Allocation	Allocation			Department		
Department	Units	Percent	1st Allocation	Direct Billed	Allocation	2nd Allocation	Total
11001 County Executive Office	7,324,289	0.211%	\$329	-	\$329	-	\$329
13001 Auditor-Controller	7,671,636	0.221%	\$344	-	\$344	-	\$344
13002 Audits and Specialized Accounting	1,545,791	0.045%	\$69	-	\$69	-	\$69
13003 Payroll	2,512,687	0.072%	\$113	-	\$113	\$1	\$114
15001 County Counsel	13,057,529	0.377%	\$586	-	\$586	\$7	\$593
11301 Human Resources	23,361,798	0.674%	\$1,048	-	\$1,048	\$13	\$1,061
73001 Purchasing	3,822,918	0.110%	\$171	-	\$171	\$2	\$173
72001 EDA FM - Admin	5,125,829	0.148%	\$230	-	\$230	\$3	\$233
72006 EDA Energy	28,778,640	0.830%	\$1,291	-	\$1,291	\$16	\$1,307
72007 EDA Parking	1,980,681	0.057%	\$89	-	\$89	\$1	\$90
10001 Board of Supervisors	8,079,038	0.233%	\$362	-	\$362	\$5	\$367
10002 Assessment Appeals Board	987,073	0.028%	\$44	-	\$44	\$1	\$45
11009 Contrib To Trial Court Funding	2,015	0.000%	\$0	-	\$0	-	\$0
11010 Contribution to Other Funds	187	0.000%	\$0	-	\$0	-	\$0
11014 County Contrib to HIth & MH	149	0.000%	\$0	-	\$0	-	\$0
11021 Interest on Trans & Teeter	75,017	0.002%	\$3	-	\$3	-	\$3
11029 Legislative-Admin Support	3,353,389	0.097%	\$150	-	\$150	\$2	\$152
11033 Confidential Court Orders	261,237	0.008%	\$12	-	\$12	-	\$12
22450-11036 Wc-Mshcp	3,314,126	0.096%	\$149	-	\$149	\$2	\$151
30500-11037 Devel. Impact Fee Op Org	251,287	0.007%	\$11	-	\$11	-	\$11
11038 EO Subfund Operations	365,864	0.011%	\$16	-	\$16	-	\$16
11039 Court Facilities	1,752,972	0.051%	\$79	-	\$79	\$1	\$80
35000-11040 Pension Obligation Bonds	3,332,102	0.096%	\$149	-	\$149	\$2	\$151
11043 Court Reporting Transcripts	1,216,957	0.035%	\$55	-	\$55	\$1	\$56
11044 Grand Jury Admin	451,800	0.013%	\$20	-	\$20	=	\$20
11050 Natl Pollutant Dschrg Elim Sys	788,410	0.023%	\$35	-	\$35	=	\$35
11099 Indigent Defense	10,189,602	0.294%	\$457	-	\$457	\$6	\$463
22000-11303 Air Quality Division	463,886	0.013%	\$21	-	\$21	-	\$21

Date Printed: 6/21/2017

13002 Audits and Specialized Accounting Schedule 5.6.2

Detail Allocations - Cost Plan Prep (continued)

,	Allocation	Allocation			Department		
Department	Units	Percent	1st Allocation	Direct Billed	Allocation	2nd Allocation	Total
45860-11306 Delta Dental PPO	491,311	0.014%	\$22	-	\$22	-	\$22
46020-11307 Property Insurance	6,507,612	0.188%	\$292	-	\$292	\$4	\$296
46100-11308 Workers Compensation	7,944,400	0.229%	\$356	-	\$356	\$4	\$360
46000-11309 Malpractice Insurance	2,686,117	0.077%	\$121	-	\$121	\$2	\$123
45960-11310 Liability Insurance	10,808,039	0.312%	\$485	-	\$485	\$6	\$491
46080-11311 Unemployment Insurance	140,373	0.004%	\$6	-	\$6	-	\$6
46060-11312 STD Disability Insurance	348,582	0.010%	\$16	-	\$16	-	\$16
46040-11313 Safety Loss Control	2,066,822	0.060%	\$93	-	\$93	\$1	\$94
47000-11318 Temporary Assistance	4,681,073	0.135%	\$210	-	\$210	\$3	\$213
45800-11320 Exclusive Provider Option	16,867,443	0.486%	\$757	-	\$757	\$9	\$766
46100-11322 Employee Assistance Services	1,343,232	0.039%	\$60	-	\$60	\$1	\$61
45920-11325 Local Advantage Blythe Dental	2,704	0.000%	\$0	-	\$0	-	\$0
45900-11326 Local Advantage Plus Dental	64,519	0.002%	\$3	-	\$3	-	\$3
46120-11329 Occupational Health & Wellness	3,453,794	0.100%	\$155	-	\$155	\$2	\$157
46100-11330 Culture of Health	770,748	0.022%	\$35	-	\$35	-	\$35
22050-11501 CFD Assessment Dist Admin	669,070	0.019%	\$30	-	\$30	-	\$30
12001 Assessor	26,710,515	0.770%	\$1,198	-	\$1,198	\$15	\$1,213
12002 County Clerk-Recorder	17,013,449	0.491%	\$763	-	\$763	\$10	\$773
45100-12003 Records Mgmt & Archives Program	1,641,880	0.047%	\$74	-	\$74	\$1	\$75
33600-12004 CREST	5,623,021	0.162%	\$252	-	\$252	\$3	\$255
14001 Treasurer-Tax Collector	12,994,448	0.375%	\$583	-	\$583	\$7	\$590
17001 Registrar of Voters	10,712,799	0.309%	\$481	-	\$481	\$6	\$487
21100-19001 AgencyAdministration	3,973,205	0.115%	\$178	-	\$178	\$2	\$180
21350-19002 HUD-CDBG Home Grants	2,114,976	0.061%	\$95	-	\$95	\$1	\$96
21550-19003 Workforce Development	14,724,912	0.425%	\$661	-	\$661	\$8	\$669
40600-19004 Housing Authority (County)	11,600,230	0.335%	\$520	-	\$520	\$7	\$527
21100-19005 Single Family Revenue Bond	674,811	0.019%	\$30	-	\$30	-	\$30
21250-19006 Home Grant Program	358,248	0.010%	\$16	-	\$16	-	\$16
21200-19007 EDA/County Free Library	5,922,761	0.171%	\$266	-	\$266	\$3	\$269
60045-19009 Successor Agency to the RDA	1,282,554	0.037%	\$58	-	\$58	\$1	\$59



Date Printed: 6/21/2017

13002 Audits and Specialized Accounting Schedule 5.6.2

Detail Allocations - Cost Plan Prep (continued)

, , , , , , , , , , , , , , , , , , , ,	Allocation	Allocation			Department		
Department	Units	Percent	1st Allocation	Direct Billed	Allocation	2nd Allocation	Total
19010 Economic Development	4,298,010	0.124%	\$193	-	\$193	\$2	\$195
22100-19107 County Airports	2,652,124	0.076%	\$119	-	\$119	\$1	\$120
22200-19201 Fair And National Date Fest	3,688,394	0.106%	\$165	-	\$165	\$2	\$167
19301 Edward Dean Museum	326,762	0.009%	\$15	-	\$15	-	\$15
20001 Emergency Management	16,279,759	0.469%	\$730	-	\$730	\$9	\$739
22001 District Attorney	116,010,276	3.345%	\$5,204	-	\$5,204	\$65	\$5,269
22002 District Attorney Forensic	491,364	0.014%	\$22	-	\$22	-	\$22
23001 Riv Co Dep of Child Supt Svcs	34,594,420	0.998%	\$1,552	-	\$1,552	\$19	\$1,571
24001 Public Defender	38,495,622	1.110%	\$1,727	-	\$1,727	\$22	\$1,749
25001 Sheriff Administration	12,960,985	0.374%	\$581	-	\$581	\$7	\$588
25002 Sheriff Support	46,329,095	1.336%	\$2,078	-	\$2,078	\$26	\$2,104
25003 Sheriff Patrol	336,096,978	9.692%	\$15,077	-	\$15,077	\$189	\$15,266
25004 Sheriff Corrections	214,028,485	6.172%	\$9,601	-	\$9,601	\$120	\$9,721
25005 Sheriff Court Services	30,555,880	0.881%	\$1,371	-	\$1,371	\$17	\$1,388
25006 CAC Security	840,656	0.024%	\$38	-	\$38	-	\$38
25007 Ben Clark Training Center	13,392,380	0.386%	\$601	-	\$601	\$8	\$609
25010 Sheriff Coroner	10,119,349	0.292%	\$454	-	\$454	\$6	\$460
25011 Sheriff -Public Administrator	1,829,935	0.053%	\$82	-	\$82	\$1	\$83
22250-25051 Sheriff Cal-ID	4,523,023	0.130%	\$203	-	\$203	\$3	\$206
22250-25052 Sheriff Cal-DNA	243,000	0.007%	\$11	-	\$11	-	\$11
22250-25053 Sheriff Cal-Photo	114,805	0.003%	\$5	-	\$5	-	\$5
37200-26001 Juvenile Hall	40,015,470	1.154%	\$1,795	-	\$1,795	\$22	\$1,817
26002 Probation	56,760,785	1.637%	\$2,546	-	\$2,546	\$32	\$2,578
26004 Court Placement Care	9,154	0.000%	\$0	-	\$0	-	\$0
26007 Administration & Support	11,776,131	0.340%	\$528	-	\$528	\$7	\$535
30300-27001 Cont & Land Aqu-Fire	285	0.000%	\$0	-	\$0	-	\$0
27002 Fire Protection	94,470,409	2.724%	\$4,238	-	\$4,238	\$53	\$4,291
27004 Fire Protection-Contract Svc	81,266,285	2.343%	\$3,646	-	\$3,646	\$46	\$3,692
28001 Agricultural Commisioner	5,610,791	0.162%	\$252	-	\$252	\$3	\$255
51215-29001 Local Agency Formation Comm	791,435	0.023%	\$36	-	\$36	-	\$36

Date Printed: 6/21/2017

13002 Audits and Specialized Accounting Schedule 5.6.2

Detail Allocations - Cost Plan Prep (continued)

, , ,	Allocation	Allocation			Department		
Department	Units	Percent	1st Allocation	Direct Billed	Allocation	2nd Allocation	Total
20200-31002 TLMA Administrative Services	7,128,998	0.206%	\$320	-	\$320	\$4	\$324
20200-31003 Consolidated Counter Services	2,179,290	0.063%	\$98	-	\$98	\$1	\$99
20200-31005 Environmental Programs	639,517	0.018%	\$29	-	\$29	-	\$29
20250-31101 Building & Safety	5,396,512	0.156%	\$242	-	\$242	\$3	\$245
31201 Planning	6,624,295	0.191%	\$297	-	\$297	\$4	\$301
20000-31301 Transportation	51,112,788	1.474%	\$2,293	-	\$2,293	\$29	\$2,322
20260-31302 Surveyor	4,065,922	0.117%	\$182	-	\$182	\$2	\$184
22400-31304 Supervisorial Dist No 4	788,900	0.023%	\$35	-	\$35	-	\$35
20000-31305 Transportation Const Projects	154,895,302	4.467%	\$6,949	-	\$6,949	\$87	\$7,036
20000-31307 Transportation Equipment	5,882,531	0.170%	\$264	-	\$264	\$3	\$267
22650-31308 TLMA ALUC	433,982	0.013%	\$19	-	\$19	-	\$19
31401 Code Enforcement	11,602,100	0.335%	\$520	-	\$520	\$7	\$527
41001 MH-Public Guardian	4,782,641	0.138%	\$215	-	\$215	\$3	\$218
41002 RUHS- Behavioral Health Treatment	141,843,856	4.090%	\$6,363	-	\$6,363	\$80	\$6,443
41003 Detention	11,376,910	0.328%	\$510	-	\$510	\$6	\$516
41004 MH Administration	34,361,947	0.991%	\$1,541	-	\$1,541	\$19	\$1,560
41005 Mental Health Substance Abuse	14,923,901	0.430%	\$669	-	\$669	\$8	\$677
42001 RUHS- Public Health	62,591,407	1.805%	\$2,808	-	\$2,808	\$35	\$2,843
42002 California Childrens Services	21,401,140	0.617%	\$960	-	\$960	\$12	\$972
42004 Environmental Health	25,758,290	0.743%	\$1,156	-	\$1,156	\$14	\$1,170
42006 Animal Control Services	23,780,062	0.686%	\$1,067	-	\$1,067	\$13	\$1,080
42007 RUHS- Ambulatory Care	37,871,536	1.092%	\$1,699	-	\$1,699	\$21	\$1,720
40050-43001 RUHS - Medical Center	464,814,981	13.404%	\$20,852	-	\$20,852	\$261	\$21,113
43002 Med Indigent Services Program	2,618,078	0.075%	\$117	-	\$117	\$1	\$118
43003 Correctional Health Systems	37,231,600	1.074%	\$1,670	-	\$1,670	\$21	\$1,691
40200-45001 Department of Waste Resources	71,705,712	2.068%	\$3,217	-	\$3,217	\$40	\$3,257
65730-51001 DPSS Administration	449,926,447	12.974%	\$20,184	-	\$20,184	\$253	\$20,437
21300-51006 DPSS - Homeless	287,720	0.008%	\$13	-	\$13	-	\$13
21050-52001 Local Initiative Admin DCA	1,931,372	0.056%	\$87	-	\$87	\$1	\$88
21050-52002 DCA-Local Initiative Program	2,738,597	0.079%	\$123	-	\$123	\$2	\$125

Date Printed: 6/21/2017

13002 Audits and Specialized Accounting Schedule 5.6.2

Detail Allocations - Cost Plan Prep (continued)

	Allocation	Allocation			Department		
Department	Units	Percent	1st Allocation	Direct Billed	Allocation	2nd Allocation	Total
21050-52003 DCA-Other Programs	424,133	0.012%	\$19	-	\$19	=	\$19
21450-53001 Office of Aging-Title III	7,873,819	0.227%	\$353	-	\$353	\$4	\$357
54001 Veterans Services	1,386,135	0.040%	\$62	-	\$62	\$1	\$63
63001 Cooperative Extension	674,986	0.019%	\$30	-	\$30	-	\$30
47200-72002 EDA-Custodial Services	12,444,622	0.359%	\$558	-	\$558	\$7	\$565
47210-72003 EDA-Maintenance Services	23,456,125	0.676%	\$1,052	-	\$1,052	\$13	\$1,065
47220-72004 EDA-Real Estate	66,038,114	1.904%	\$2,962	-	\$2,962	\$37	\$2,999
72005 EDA-Project Management	6,576,123	0.190%	\$295	-	\$295	\$4	\$299
45600-73003 Printing Services	2,715,763	0.078%	\$122	-	\$122	\$2	\$124
45700-73004 Supply Services	15,208,606	0.439%	\$682	-	\$682	\$9	\$691
45300-73005 Fleet Services	18,850,664	0.544%	\$846	-	\$846	\$11	\$857
45620-73006 Central Mail Services	2,771,483	0.080%	\$124	-	\$124	\$2	\$126
45500-74001 Information Technology	71,724,729	2.068%	\$3,218	-	\$3,218	\$40	\$3,258
74004 RCIT Pass Thru	9,630,546	0.278%	\$432	-	\$432	\$5	\$437
45520-74006 RCIT Communications Solutions	10,335,025	0.298%	\$464	-	\$464	\$6	\$470
22570-74009 RCIT Geographical Info System	1,751,379	0.051%	\$79	-	\$79	\$1	\$80
925002 CORAL-General Govt	487,796	0.014%	\$22	-	\$22	=	\$22
25400-931104 Regnl Parks & Open-Space Dist	20,696,288	0.597%	\$928	-	\$928	\$12	\$940
51220-933201 Riverside County Trans Comm	2,762	0.000%	\$0	-	\$0	-	\$0
51470-937001 Van Horn Regional Treatment	46,371	0.001%	\$2	-	\$2	-	\$2
25800-938001 RCCFC - Agency	21,117,935	0.609%	\$947	-	\$947	\$12	\$959
15100-947200 Flood Cont Dist Admin	10,322,993	0.298%	\$463	-	\$463	\$6	\$469
51360-960001 Law Library	1,142,403	0.033%	\$51	-	\$51	\$1	\$52
900101-915301 Various CSAs	7,166,421	0.207%	\$321	-	\$321	\$4	\$325
00 All Other	11,419,563	0.329%	\$512	-	\$512	\$6	\$518
2nd Alloc Remains	-	-	-	-	-	\$5	\$5
Subtotals	3,467,793,722	100.000%	\$155,567	-	\$155,567	\$1,937	\$157,504
Direct Billed					-		-
Total Full Functional Cost					\$155,567		\$157,504

Allocation Basis: Expenditures per dept ID excluding, capital, transfers and debt

Date Printed: 6/21/2017

13002 Audits and Specialized Accounting Schedule 5.6.3

Detail Allocations - Rate Review

	Allocation	Allocation			Department		
Department	Units	Percent	1st Allocation	Direct Billed	Allocation	2nd Allocation	Total
13001 Auditor-Controller	12.4	0.985%	\$1,007	-	\$1,007	-	\$1,007
13003 Payroll	9	0.715%	\$731	-	\$731	\$11	\$742
15001 County Counsel	27.9	2.216%	\$2,266	-	\$2,266	\$33	\$2,299
11301 Human Resources	4.6	0.365%	\$374	-	\$374	\$5	\$379
72007 EDA Parking	23.9	1.898%	\$1,941	-	\$1,941	\$28	\$1,969
46020-11307 Property Insurance	4.6	0.365%	\$374	-	\$374	\$5	\$379
46100-11308 Workers Compensation	4.6	0.365%	\$374	-	\$374	\$5	\$379
46000-11309 Malpractice Insurance	4.6	0.365%	\$374	-	\$374	\$5	\$379
45960-11310 Liability Insurance	4.6	0.365%	\$374	-	\$374	\$5	\$379
46080-11311 Unemployment Insurance	4.6	0.365%	\$374	-	\$374	\$5	\$379
46060-11312 STD Disability Insurance	4.6	0.365%	\$374	-	\$374	\$5	\$379
47000-11318 Temporary Assistance	4.6	0.365%	\$374	-	\$374	\$5	\$379
45100-12003 Records Mgmt & Archives Program	44.5	3.534%	\$3,614	-	\$3,614	\$52	\$3,666
14001 Treasurer-Tax Collector	18.5	1.469%	\$1,502	-	\$1,502	\$22	\$1,524
22100-19107 County Airports	35.7	2.835%	\$2,899	-	\$2,899	\$42	\$2,941
22200-19201 Fair And National Date Fest	28.8	2.287%	\$2,339	-	\$2,339	\$34	\$2,373
25003 Sheriff Patrol	153.3	12.175%	\$12,449	-	\$12,449	\$180	\$12,629
25004 Sheriff Corrections	64.2	5.099%	\$5,213	-	\$5,213	\$75	\$5,288
25005 Sheriff Court Services	41.4	3.288%	\$3,362	-	\$3,362	\$49	\$3,411
27002 Fire Protection	55.3	4.392%	\$4,491	-	\$4,491	\$65	\$4,556
20200-31003 Consolidated Counter Services	24.1	1.914%	\$1,957	-	\$1,957	\$28	\$1,985
20250-31101 Building & Safety	24.1	1.914%	\$1,957	-	\$1,957	\$28	\$1,985
31201 Planning	24.1	1.914%	\$1,957	-	\$1,957	\$28	\$1,985
20000-31301 Transportation	24.1	1.914%	\$1,957	-	\$1,957	\$28	\$1,985
20260-31302 Surveyor	24.1	1.914%	\$1,957	-	\$1,957	\$28	\$1,985
42004 Environmental Health	81.9	6.505%	\$6,651	-	\$6,651	\$96	\$6,747
40050-43001 RUHS - Medical Center	24.9	1.978%	\$2,022	-	\$2,022	\$29	\$2,051
40200-45001 Department of Waste Resources	35.8	2.843%	\$2,907	-	\$2,907	\$42	\$2,949

Date Printed: 6/21/2017

13002 Audits and Specialized Accounting Schedule 5.6.3

Detail Allocations - Rate Review (continued)

	Allocation	Allocation			Department		
Department	Units	Percent	1st Allocation	Direct Billed	Allocation	2nd Allocation	Total
47200-72002 EDA-Custodial Services	43.7	3.471%	\$3,549	-	\$3,549	\$51	\$3,600
47210-72003 EDA-Maintenance Services	43.7	3.471%	\$3,549	-	\$3,549	\$51	\$3,600
47220-72004 EDA-Real Estate	50.9	4.043%	\$4,133	-	\$4,133	\$60	\$4,193
72005 EDA-Project Management	50.9	4.043%	\$4,133	-	\$4,133	\$60	\$4,193
45600-73003 Printing Services	45.9	3.645%	\$3,727	-	\$3,727	\$54	\$3,781
45700-73004 Supply Services	45.9	3.645%	\$3,727	-	\$3,727	\$54	\$3,781
45300-73005 Fleet Services	45.9	3.645%	\$3,727	-	\$3,727	\$54	\$3,781
45620-73006 Central Mail Services	45.9	3.645%	\$3,727	-	\$3,727	\$54	\$3,781
45500-74001 Information Technology	71.5	5.679%	\$5,806	-	\$5,806	\$84	\$5,890
2nd Alloc Remains	-	-	-	-	-	\$1	\$1
Subtotals	1,259.1	100.000%	\$102,248	-	\$102,248	\$1,461	\$103,709
Direct Billed					-		-
Total Full Functional Cost					\$102,248		\$103,709

Allocation Basis: Direct hours based on rate review

Date Printed: 6/21/2017

13002 Audits and Specialized Accounting Schedule 5.6.4

Detail Allocations - Single Audit

	Allocation	Allocation			Department		
Department	Units	Percent	1st Allocation	Direct Billed	Allocation	2nd Allocation	Total
21350-19002 HUD-CDBG Home Grants	5	2.564%	\$744	=	\$744	\$11	\$755
21550-19003 Workforce Development	6	3.077%	\$893	-	\$893	\$13	\$906
21250-19006 Home Grant Program	1	0.513%	\$149	-	\$149	\$2	\$151
22100-19107 County Airports	7	3.590%	\$1,042	-	\$1,042	\$15	\$1,057
20001 Emergency Management	16	8.205%	\$2,381	-	\$2,381	\$34	\$2,415
22001 District Attorney	17	8.718%	\$2,530	-	\$2,530	\$36	\$2,566
23001 Riv Co Dep of Child Supt Svcs	1	0.513%	\$149	-	\$149	\$2	\$151
25003 Sheriff Patrol	25	12.821%	\$3,721	-	\$3,721	\$53	\$3,774
25004 Sheriff Corrections	4	2.051%	\$595	-	\$595	\$9	\$604
25007 Ben Clark Training Center	1	0.513%	\$149	-	\$149	\$2	\$151
25010 Sheriff Coroner	1	0.513%	\$149	-	\$149	\$2	\$151
37200-26001 Juvenile Hall	1	0.513%	\$149	-	\$149	\$2	\$151
26002 Probation	1	0.513%	\$149	-	\$149	\$2	\$151
27002 Fire Protection	2	1.026%	\$298	-	\$298	\$4	\$302
20000-31305 Transportation Const Projects	7	3.590%	\$1,042	-	\$1,042	\$15	\$1,057
41002 RUHS- Behavioral Health Treatment	11	5.641%	\$1,637	-	\$1,637	\$23	\$1,660
41005 Mental Health Substance Abuse	1	0.513%	\$149	-	\$149	\$2	\$151
42001 RUHS- Public Health	38	19.487%	\$5,656	-	\$5,656	\$81	\$5,737
42002 California Childrens Services	1	0.513%	\$149	-	\$149	\$2	\$151
42004 Environmental Health	1	0.513%	\$149	-	\$149	\$2	\$151
40050-43001 RUHS - Medical Center	1	0.513%	\$149	-	\$149	\$2	\$151
65730-51001 DPSS Administration	11	5.641%	\$1,637	-	\$1,637	\$23	\$1,660
51003 DPSS Categorical Aid	6	3.077%	\$893	-	\$893	\$13	\$906
21300-51006 DPSS - Homeless	4	2.051%	\$595	-	\$595	\$9	\$604
21050-52001 Local Initiative Admin DCA	3	1.538%	\$447	-	\$447	\$6	\$453
21050-52002 DCA-Local Initiative Program	3	1.538%	\$447	-	\$447	\$6	\$453
21450-53001 Office of Aging-Title III	19	9.744%	\$2,828	-	\$2,828	\$40	\$2,868
00 All Other	1	0.513%	\$149	-	\$149	\$2	\$151
2nd Alloc Remains	-		-	-	<u> </u>	\$2	\$2
Subtotals	195	100.000%	\$29,023	-	\$29,023	\$415	\$29,437
Direct Billed					-		-
Total Full Functional Cost					\$29,023		\$29,437

Allocation Basis: Number of programs by department



Date Printed: 6/21/2017

13002 Audits and Specialized Accounting Schedule 5.6.5

Detail Allocations - Single Audit Contract

	Allocation	Allocation			Department		
Department	Units	Percent	1st Allocation	Direct Billed	Allocation	2nd Allocation	Total
21550-19003 Workforce Development	64	11.918%	\$7,675	(\$7,676)	(\$1)	-	(\$1)
26002 Probation	1	0.186%	\$120	(\$136)	(\$16)	-	(\$16)
41005 Mental Health Substance Abuse	64	11.918%	\$7,675	(\$7,675)	\$0	-	\$0
42001 RUHS- Public Health	2	0.372%	\$240	(\$222)	\$18	-	\$18
42002 California Childrens Services	4	0.745%	\$480	(\$445)	\$35	-	\$35
65730-51001 DPSS Administration	312	58.101%	\$37,417	(\$37,408)	\$9	-	\$9
21050-52002 DCA-Local Initiative Program	90	16.760%	\$10,793	(\$10,792)	\$1	-	\$1
21450-53001 Office of Aging-Title III	-	-	-	(\$46)	(\$46)	-	(\$46)
Subtotals	537	100.000%	\$64,400	(\$64,400)	\$0	-	\$0
Direct Billed					\$64,400		\$64,400
Total Full Functional Cost					\$64,400		\$64,400

Allocation Basis: Program audit hours per department

Date Printed: 6/21/2017

13002 Audits and Specialized Accounting Schedule 5.6.6

Detail Allocations - Courts

		Allocation	Allocation			Department		
	Department	Units	Percent	1st Allocation	Direct Billed	Allocation	2nd Allocation	Total
00 All Other		100	100.000%	\$60,129	-	\$60,129	\$859	\$60,988
	Subtotals	100	100.000%	\$60,129	-	\$60,129	\$859	\$60,988
	Direct Billed					-		-
	Total Full Functional Cost					\$60,129		\$60,988

Allocation Basis: Direct Identified

Date Printed: 6/21/2017

13002 Audits and Specialized Accounting Schedule 5.7

Summary of Allocated Costs

Deventure	Total	Internal Audit Services	Cost Plan Prep	Rate Review	Cinalo Audit	Single Audit Contract	Courts
Department 11001 County Executive Office	\$9,802	Services \$9,473		Rate Review	Single Audit	Contract	Courts
13001 Auditor-Controller	\$50,664			\$1,007	_	_	
13002 Audits and Specialized Accounting	\$69	Ψ+3,513	\$69	Ψ1,007	_	_	
13003 Payroll	\$2,597	\$1,741	*	\$742	_	_	
15001 County Counsel	\$30,409	, ,	*	\$2,299	_	_	
11301 Human Resources	\$20,526		,	\$379	_	_	
73001 Purchasing	\$32,117	\$31,944		φο, σ	_	_	
72001 EDA FM - Admin	\$27,222	\$26,989	,	_	_	_	
72006 EDA Energy	\$7,970		,	_	_	_	
72007 EDA Parking	\$15,855	\$13,796	. ,	\$1,969	_	-	
Subtotal for CSD	\$197,231	\$186,523		\$6,395	-		
Subtotal for Gob	¥ · · · · ,= · ·	, , , , , , , , , , , , , , , , , , ,	+ 1,5 15	4 -,			
10001 Board of Supervisors	\$9,877	\$9,510	\$367	-	-	-	
10002 Assessment Appeals Board	\$45	-	\$45	-	-	-	
11009 Contrib To Trial Court Funding	\$0	-	\$0	-	-	-	
11010 Contribution to Other Funds	\$0	-	\$0	-	-	-	
11014 County Contrib to Hlth & MH	\$0	-	\$0	-	-	-	
1021 Interest on Trans & Teeter	\$3	-	\$3	-	-	-	
1029 Legislative-Admin Support	\$152	-	\$152	-	-	-	
1033 Confidential Court Orders	\$12	-	\$12	-	-	-	
2450-11036 Wc-Mshcp	\$151	-	\$151	-	-	-	
30500-11037 Devel. Impact Fee Op Org	\$11	-	\$11	-	-	-	
1038 EO Subfund Operations	\$16	-	\$16	-	-	-	
1039 Court Facilities	\$80	-	\$80	-	-	-	
35000-11040 Pension Obligation Bonds	\$151	-	\$151	-	-	-	
1043 Court Reporting Transcripts	\$56	-	\$56	-	-	-	
1044 Grand Jury Admin	\$20	-	\$20	-	-	-	
The state of the s							

Date Printed: 6/21/2017

13002 Audits and Specialized Accounting Schedule 5.7

,							
		Internal Audit				Single Audit	
Department	Total	Services	Cost Plan Prep	Rate Review	Single Audit	Contract	Courts
11050 Natl Pollutant Dschrg Elim Sys	\$35		\$35	-	-	-	-
11099 Indigent Defense	\$463	-	\$463	-	-	-	-
22000-11303 Air Quality Division	\$21	-	\$21	-	-	-	-
45860-11306 Delta Dental PPO	\$22	-	\$22	-	-	-	-
46020-11307 Property Insurance	\$674	-	\$296	\$379	-	-	-
46100-11308 Workers Compensation	\$33,285	\$32,546	\$360	\$379	-	-	-
46000-11309 Malpractice Insurance	\$501	-	\$123	\$379	-	-	-
45960-11310 Liability Insurance	\$869	-	\$491	\$379	-	-	-
46080-11311 Unemployment Insurance	\$385	-	\$6	\$379	-	-	-
46060-11312 STD Disability Insurance	\$394	-	\$16	\$379	-	-	-
46040-11313 Safety Loss Control	\$94	-	\$94	-	-	-	-
47000-11318 Temporary Assistance	\$592	-	\$213	\$379	-	-	-
45800-11320 Exclusive Provider Option	\$766	-	\$766	-	-	-	-
46100-11322 Employee Assistance Services	\$61	-	\$61	-	-	-	=
45920-11325 Local Advantage Blythe Dental	\$0	-	\$0	-	-	-	=
45900-11326 Local Advantage Plus Dental	\$3	-	\$3	-	-	-	-
46120-11329 Occupational Health & Wellness	\$157	-	\$157	-	-	-	-
46100-11330 Culture of Health	\$35	-	\$35	-	-	-	-
22050-11501 CFD Assessment Dist Admin	\$30	-	\$30	-	-	-	-
12001 Assessor	\$1,213	-	\$1,213	-	-	-	-
12002 County Clerk-Recorder	\$24,614	\$23,840	\$773	-	-	-	-
45100-12003 Records Mgmt & Archives Program	\$3,740	-	\$75	\$3,666	-	-	-
33600-12004 CREST	\$255	-	\$255	-	-	-	-
14001 Treasurer-Tax Collector	\$60,041	\$57,927	\$590	\$1,524	-	-	-
17001 Registrar of Voters	\$487	-	\$487	-	-	-	-
21100-19001 AgencyAdministration	\$6,508	\$6,328	\$180	-	-	-	-
21350-19002 HUD-CDBG Home Grants	\$851	-	\$96	-	\$755	-	-
21550-19003 Workforce Development	\$1,574	-	\$669	-	\$906	(\$1)	-
40600-19004 Housing Authority (County)	\$40,345	\$39,817	\$527	-	-	-	-
21100-19005 Single Family Revenue Bond	\$30	-	\$30	-	-	-	-

Date Printed: 6/21/2017

13002 Audits and Specialized Accounting Schedule 5.7

		lost a moral A coults				Olas arta - Assatis	
Department	Total	Internal Audit Services	Cost Plan Prep	Rate Review	Single Audit	Single Audit Contract	Courts
21250-19006 Home Grant Program	\$167	-	\$16	-	\$151	-	-
21200-19007 EDA/County Free Library	\$19,355	\$19,087	\$269	-	-	-	-
60045-19009 Successor Agency to the RDA	\$59	-	\$59	-	-	-	-
19010 Economic Development	\$195	-	\$195	-	-	-	-
22100-19107 County Airports	\$4,118	-	\$120	\$2,941	\$1,057	-	-
22200-19201 Fair And National Date Fest	\$2,540	-	\$167	\$2,373	-	-	-
19301 Edward Dean Museum	\$416	\$402	\$15	-	-	-	-
20001 Emergency Management	\$3,155	-	\$739	-	\$2,415	-	-
22001 District Attorney	\$27,208	\$19,373	\$5,269	-	\$2,566	-	-
22002 District Attorney Forensic	\$22	-	\$22	-	=	-	-
23001 Riv Co Dep of Child Supt Svcs	\$14,245	\$12,523	\$1,571	-	\$151	-	-
24001 Public Defender	\$30,645	\$28,896	\$1,749	-	-	-	-
25001 Sheriff Administration	\$26,236	\$25,647	\$588	-	-	-	-
25002 Sheriff Support	\$2,104	-	\$2,104	-	-	-	-
25003 Sheriff Patrol	\$31,669	-	\$15,266	\$12,629	\$3,774	-	-
25004 Sheriff Corrections	\$15,614	-	\$9,721	\$5,288	\$604	-	-
25005 Sheriff Court Services	\$4,799	-	\$1,388	\$3,411	-	-	-
25006 CAC Security	\$38	-	\$38	-	-	-	-
25007 Ben Clark Training Center	\$760	-	\$609	-	\$151	-	-
25010 Sheriff Coroner	\$611	-	\$460	-	\$151	-	-
25011 Sheriff -Public Administrator	\$83	-	\$83	-	-	-	-
22250-25051 Sheriff Cal-ID	\$206	-	\$206	-	-	-	-
22250-25052 Sheriff Cal-DNA	\$11	-	\$11	-	-	-	-
22250-25053 Sheriff Cal-Photo	\$5	-	\$5	-	-	-	-
37200-26001 Juvenile Hall	\$1,968	-	\$1,817	-	\$151	-	-
26002 Probation	\$13,061	\$10,348	\$2,578	-	\$151	(\$16)	-
26004 Court Placement Care	\$0	-	\$0	-	-	-	-
26007 Administration & Support	\$535	-	\$535	-	-	-	-
30300-27001 Cont & Land Aqu-Fire	\$0	-	\$0	-	-	-	-
27002 Fire Protection	\$25,731	\$16,582	\$4,291	\$4,556	\$302	-	-

Date Printed: 6/21/2017

13002 Audits and Specialized Accounting Schedule 5.7

	Internal Audit				Cinala Audit	
Department Total	Services	Cost Plan Prep	Rate Review	Single Audit	Single Audit Contract	Courts
27004 Fire Protection-Contract Svc \$3,69	2 -	\$3,692	-	-	-	-
28001 Agricultural Commisioner \$16,52	7 \$16,273	\$255	-	-	-	-
51215-29001 Local Agency Formation Comm \$3	6 -	\$36	-	-	-	-
20200-31002 TLMA Administrative Services \$19,61	3 \$19,289	\$324	-	-	-	-
20200-31003 Consolidated Counter Services \$2,08	4 -	\$99	\$1,985	-	-	-
20200-31005 Environmental Programs \$2	9 -	\$29	-	-	-	-
20250-31101 Building & Safety \$2,23	-	\$245	\$1,985	-	-	-
31201 Planning \$2,28	6 -	\$301	\$1,985	-	-	-
20000-31301 Transportation \$4,30	7 -	\$2,322	\$1,985	-	-	-
20260-31302 Surveyor \$2,61	\$449	\$184	\$1,985	-	-	-
22400-31304 Supervisorial Dist No 4 \$3:	5 -	\$35	-	-	-	-
20000-31305 Transportation Const Projects \$8,09	-	\$7,036	-	\$1,057	-	-
20000-31307 Transportation Equipment \$26	7 -	\$267	-	-	-	-
22650-31308 TLMA ALUC \$15	9 -	\$19	-	-	-	-
31401 Code Enforcement \$52	7 -	\$527	-	-	-	-
41001 MH-Public Guardian \$21	-	\$218	-	-	-	-
41002 RUHS- Behavioral Health Treatment \$8,100	-	\$6,443	-	\$1,660	-	-
41003 Detention \$510	6 -	\$516	-	-	-	-
41004 MH Administration \$46,39	\$44,830	\$1,560	-	-	-	-
41005 Mental Health Substance Abuse \$82	9 -	\$677	-	\$151	\$0	-
42001 RUHS- Public Health \$26,35	1 \$17,754	\$2,843	-	\$5,737	\$18	-
42002 California Childrens Services \$1,15	-	\$972	-	\$151	\$35	-
42004 Environmental Health \$17,85	8 \$9,791	\$1,170	\$6,747	\$151	-	-
42006 Animal Control Services \$34,99	9 \$33,919	\$1,080	-	-	-	-
42007 RUHS- Ambulatory Care \$1,72	o -	\$1,720	-	-	-	-
40050-43001 RUHS - Medical Center \$113,72	9 \$90,414	\$21,113	\$2,051	\$151	-	-
43002 Med Indigent Services Program \$11	-	\$118	-	-	=	-
43003 Correctional Health Systems \$1,69	1 -	\$1,691	-	-	-	-
40200-45001 Department of Waste Resources \$25,22	6 \$19,020	\$3,257	\$2,949	-	-	-
65730-51001 DPSS Administration \$73,25.	2 \$51,146	\$20,437	-	\$1,660	\$9	-

Date Printed: 6/21/2017

13002 Audits and Specialized Accounting Schedule 5.7

		Internal Audit				Single Audit	
Department	Total	Services	Cost Plan Prep	Rate Review	Single Audit	Contract	Courts
51003 DPSS Categorical Aid	\$906	-	-	-	\$906	=	-
21300-51006 DPSS - Homeless	\$617	-	\$13	-	\$604	-	-
21050-52001 Local Initiative Admin DCA	\$37,574	\$37,033	\$88	-	\$453	-	-
21050-52002 DCA-Local Initiative Program	\$579	-	\$125	-	\$453	\$1	-
21050-52003 DCA-Other Programs	\$19	-	\$19	-	-	-	-
21450-53001 Office of Aging-Title III	\$10,055	\$6,876	\$357	-	\$2,868	(\$46)	-
54001 Veterans Services	\$47,268	\$47,205	\$63	-	-	-	-
63001 Cooperative Extension	\$30	-	\$30	-	-	-	-
47200-72002 EDA-Custodial Services	\$16,233	\$12,068	\$565	\$3,600	-	-	-
47210-72003 EDA-Maintenance Services	\$46,582	\$41,917	\$1,065	\$3,600	-	-	-
47220-72004 EDA-Real Estate	\$7,193	-	\$2,999	\$4,193	-	-	-
72005 EDA-Project Management	\$4,492	-	\$299	\$4,193	-	-	-
45600-73003 Printing Services	\$9,263	\$5,358	\$124	\$3,781	-	-	-
45700-73004 Supply Services	\$4,473	-	\$691	\$3,781	-	-	-
45300-73005 Fleet Services	\$4,638	-	\$857	\$3,781	-	-	-
45620-73006 Central Mail Services	\$3,908	-	\$126	\$3,781	-	-	-
45500-74001 Information Technology	\$9,148	-	\$3,258	\$5,890	-	-	-
74004 RCIT Pass Thru	\$437	-	\$437	-	-	-	-
45520-74006 RCIT Communications Solutions	\$39,507	\$39,037	\$470	-	-	-	-
22570-74009 RCIT Geographical Info System	\$80	-	\$80	-	-	-	-
925002 CORAL-General Govt	\$22	-	\$22	-	-	-	-
25400-931104 Regnl Parks & Open-Space Dist	\$44,634	\$43,694	\$940	-	-	-	-
51220-933201 Riverside County Trans Comm	\$0	-	\$0	-	-	-	-
51470-937001 Van Horn Regional Treatment	\$2	-	\$2	-	-	-	-
25800-938001 RCCFC - Agency	\$959	-	\$959	-	-	-	-
15100-947200 Flood Cont Dist Admin	\$13,682	\$13,213	\$469	-	-	-	-
51360-960001 Law Library	\$52	-	\$52	-	-	-	-
900101-915301 Various CSAs	\$9,099	\$8,773	\$325	-	-	-	-
00 All Other	\$94,940	\$33,283	\$518	-	\$151	-	\$60,988
2nd Alloc Remains	\$8	-	\$5	\$1	\$2	-	-

Date Printed: 6/21/2017

13002 Audits and Specialized Accounting Schedule 5.7

		Internal Audit				Single Audit	
Department	Total	Services	Cost Plan Prep	Rate Review	Single Audit	Contract	Courts
Totals	\$1,432,330	\$1,080,692	\$157,504	\$103,709	\$29,438	\$0	\$60,988
Direct Billed	\$64,400	-	-	-	-	\$64,400	-
Total Full Functional Cost	\$1,496,730	\$1,080,692	\$157,504	\$103,709	\$29,438	\$64,400	\$60,988
Less Direct Billed	(\$64,400)	-	-	-	-	(\$64,400)	-
Less CSD Amounts	(\$197,231)	(\$186,523)	(\$4,313)	(\$6,395)	-	-	-
Total Receiving Department Allocation	\$1,235,099	\$894,169	\$153,191	\$97,314	\$29,438	\$0	\$60,988

Date Printed: 6/21/2017

13002 Audits and Specialized Accounting Schedule 5.7

, ,	Ī
Department Total	SB 90/Unallow
11001 County Executive Office \$9,802	-
13001 Auditor-Controller \$50,664	-
13002 Audits and Specialized Accounting \$69	-
13003 Payroll \$2,597	-
15001 County Counsel \$30,409	-
11301 Human Resources \$20,526	-
73001 Purchasing \$32,117	-
72001 EDA FM - Admin \$27,222	-
72006 EDA Energy \$7,970	-
72007 EDA Parking \$15,855	-
Subtotal for CSD \$197,231	-
	•
10001 Board of Supervisors \$9,877	-
10002 Assessment Appeals Board \$45	-
11009 Contrib To Trial Court Funding \$0	-
11010 Contribution to Other Funds \$0	-
11014 County Contrib to Hlth & MH \$0	-
11021 Interest on Trans & Teeter \$3	-
11029 Legislative-Admin Support \$152	-
11033 Confidential Court Orders \$12	-
22450-11036 Wc-Mshcp \$151	-
30500-11037 Devel. Impact Fee Op Org \$11	-
11038 EO Subfund Operations \$16	-
11039 Court Facilities \$80	-
35000-11040 Pension Obligation Bonds \$151	-
11043 Court Reporting Transcripts \$56	-
11044 Grand Jury Admin \$20	-



Date Printed: 6/21/2017

13002 Audits and Specialized Accounting Schedule 5.7

		00.0041 11
Department 11050 Natl Pollutant Dschrg Elim Sys		SB 90/Unallow
	\$35 \$460	-
11099 Indigent Defense	\$463	-
22000-11303 Air Quality Division	\$21	-
45860-11306 Delta Dental PPO	\$22	=
46020-11307 Property Insurance	\$674	-
46100-11308 Workers Compensation	\$33,285	-
46000-11309 Malpractice Insurance	\$501	=
45960-11310 Liability Insurance	\$869	=
46080-11311 Unemployment Insurance	\$385	-
46060-11312 STD Disability Insurance	\$394	-
46040-11313 Safety Loss Control	\$94	-
47000-11318 Temporary Assistance	\$592	-
45800-11320 Exclusive Provider Option	\$766	-
46100-11322 Employee Assistance Services	\$61	-
45920-11325 Local Advantage Blythe Dental	\$0	-
45900-11326 Local Advantage Plus Dental	\$3	-
46120-11329 Occupational Health & Wellness	\$157	-
46100-11330 Culture of Health	\$35	-
22050-11501 CFD Assessment Dist Admin	\$30	-
12001 Assessor	\$1,213	-
12002 County Clerk-Recorder	\$24,614	-
45100-12003 Records Mgmt & Archives Program	\$3,740	_
33600-12004 CREST	\$255	_
14001 Treasurer-Tax Collector	\$60,041	_
17001 Registrar of Voters	\$487	_
21100-19001 AgencyAdministration	\$6,508	_
21350-19002 HUD-CDBG Home Grants	φ0,300 \$851	_
21550-19003 Workforce Development	\$1,574	-
•	\$1,374 \$40,345	-
40600-19004 Housing Authority (County)		-
21100-19005 Single Family Revenue Bond	\$30	-



Date Printed: 6/21/2017

13002 Audits and Specialized Accounting Schedule 5.7

Summary of Allocated Costs (continued)		1
Department	Total	SB 90/Unallow
21250-19006 Home Grant Program	\$167	-
21200-19007 EDA/County Free Library	\$19,355	-
60045-19009 Successor Agency to the RDA	\$59	-
19010 Economic Development	\$195	-
22100-19107 County Airports	\$4,118	-
22200-19201 Fair And National Date Fest	\$2,540	-
19301 Edward Dean Museum	\$416	-
20001 Emergency Management	\$3,155	-
22001 District Attorney	\$27,208	-
22002 District Attorney Forensic	\$22	-
23001 Riv Co Dep of Child Supt Svcs	\$14,245	-
24001 Public Defender	\$30,645	-
25001 Sheriff Administration	\$26,236	-
25002 Sheriff Support	\$2,104	-
25003 Sheriff Patrol	\$31,669	-
25004 Sheriff Corrections	\$15,614	-
25005 Sheriff Court Services	\$4,799	-
25006 CAC Security	\$38	-
25007 Ben Clark Training Center	\$760	-
25010 Sheriff Coroner	\$611	-
25011 Sheriff -Public Administrator	\$83	-
22250-25051 Sheriff Cal-ID	\$206	-
22250-25052 Sheriff Cal-DNA	\$11	-
22250-25053 Sheriff Cal-Photo	\$5	-
37200-26001 Juvenile Hall	\$1,968	-
26002 Probation	\$13,061	-
26004 Court Placement Care	\$0	-
26007 Administration & Support	\$535	-
30300-27001 Cont & Land Aqu-Fire	\$0	-
27002 Fire Protection	\$25,731	-



Date Printed: 6/21/2017

13002 Audits and Specialized Accounting Schedule 5.7

Summary of Allocated Costs (continued)		l
Department	Total	SB 90/Unallow
27004 Fire Protection-Contract Svc	\$3,692	-
28001 Agricultural Commisioner	\$16,527	-
51215-29001 Local Agency Formation Comm	\$36	-
20200-31002 TLMA Administrative Services	\$19,613	-
20200-31003 Consolidated Counter Services	\$2,084	-
20200-31005 Environmental Programs	\$29	-
20250-31101 Building & Safety	\$2,230	-
31201 Planning	\$2,286	-
20000-31301 Transportation	\$4,307	-
20260-31302 Surveyor	\$2,618	-
22400-31304 Supervisorial Dist No 4	\$35	-
20000-31305 Transportation Const Projects	\$8,093	-
20000-31307 Transportation Equipment	\$267	-
22650-31308 TLMA ALUC	\$19	-
31401 Code Enforcement	\$527	-
41001 MH-Public Guardian	\$218	-
41002 RUHS- Behavioral Health Treatment	\$8,103	-
41003 Detention	\$516	-
41004 MH Administration	\$46,390	-
41005 Mental Health Substance Abuse	\$829	
42001 RUHS- Public Health	\$26,351	-
42002 California Childrens Services	\$1,158	-
42004 Environmental Health	\$17,858	
42006 Animal Control Services	\$34,999	
42007 RUHS- Ambulatory Care	\$1,720	-
40050-43001 RUHS - Medical Center	\$113,729	-
43002 Med Indigent Services Program	\$118	-
43003 Correctional Health Systems	\$1,691	-
40200-45001 Department of Waste Resources	\$25,226	-
65730-51001 DPSS Administration	\$73,252	



Date Printed: 6/21/2017

13002 Audits and Specialized Accounting Schedule 5.7

_	Tatal	OD 00/11 11-
Department 51003 DPSS Categorical Aid		SB 90/Unallow
21300-51006 DPSS - Homeless	\$906 \$617	-
	·	-
21050-52001 Local Initiative Admin DCA	\$37,574	-
21050-52002 DCA-Local Initiative Program	\$579	-
21050-52003 DCA-Other Programs	\$19	-
21450-53001 Office of Aging-Title III	\$10,055	-
54001 Veterans Services	\$47,268	-
63001 Cooperative Extension	\$30	-
47200-72002 EDA-Custodial Services	\$16,233	-
47210-72003 EDA-Maintenance Services	\$46,582	-
47220-72004 EDA-Real Estate	\$7,193	-
72005 EDA-Project Management	\$4,492	=
45600-73003 Printing Services	\$9,263	-
45700-73004 Supply Services	\$4,473	-
45300-73005 Fleet Services	\$4,638	-
45620-73006 Central Mail Services	\$3,908	-
45500-74001 Information Technology	\$9,148	-
74004 RCIT Pass Thru	\$437	-
45520-74006 RCIT Communications Solutions	\$39,507	-
22570-74009 RCIT Geographical Info System	\$80	_
925002 CORAL-General Govt	\$22	_
25400-931104 Regnl Parks & Open-Space Dist	\$44,634	_
51220-933201 Riverside County Trans Comm	\$0	_
51470-937001 Van Horn Regional Treatment	\$2	_
25800-938001 RCCFC - Agency	\$959	_
15100-947200 Flood Cont Dist Admin	\$13,682	_
51360-960001 Law Library	, ,	-
900101-915301 Various CSAs	\$52 \$0,000	<u>-</u>
	\$9,099 \$04,040	-
00 All Other	\$94,940	-
2nd Alloc Remains	\$8	-



Fiscal Year 2015/2016 Actual For Use In Year 2017/2018

County of Riverside OMB A-87 Cost Allocation Plan

Date Printed: 6/21/2017

13002 Audits and Specialized Accounting Schedule 5.7

Department	Total	SB 90/Unallow
Totals	\$1,432,330	-
Direct Billed	\$64,400	0 -
Total Full Functional Cost	\$1,496,730	0 -
Less Direct Billed	(\$64,400)	-
Less CSD Amounts	(\$197,231))
Total Receiving Department Allocation	\$1,235,099	9 -

Fiscal Year 2015/2016 Actual For Use In Year 2017/2018

Narratives

County of Riverside OMB A-87 Cost Allocation Plan

Date Printed: 6/21/2017

13003 Payroll Schedule 6.1

Payroll is a division of the Auditor-Controller's office. The division is responsible for processing, reporting and paying Countywide employee pay and related employee withholdings and employer paid benefits.

Payroll - Allocates payroll processing costs by the number of payroll transactions per department.



Date Printed: 6/21/2017

13003 Payroll Schedule 6.2

Revenue Reconciliation

					General	
Account	Account Description	Amount	Off the Top	Direct Billed	Government	Description
C/A	573900 Intra-Payroll Distribution	\$1,765,921	-	\$1,765,917	\$4 Outsid	e Agency-unallow SD
	Total for 0	C/A \$1,765,921	-	\$1,765,917	\$4	
REV	770500 Auditor - Accounting Fees	\$630	-	-	\$630 Subpo	ena fees - unallowed
REV	770510 Auditor - Garnishment Fee	\$32,790	-	-	\$32,790 Garnis	hment - unallowed
REV	770520 Payroll Service - County	\$564,377	-	\$548,869	\$15,508 Outsid	e agency - unallowed SD
REV	777520 Reimb. for Services	\$35,245	-	-	\$35,245 State [Disability Payroll Charges - unallowed
REV	778420 Interfnd Acctg Auditing Fees	\$154,480	-	\$154,480	-	
REV	781500 Outdated Warrants	\$296	-	-	\$296	
	Total for R	EV \$787,818	-	\$703,349	\$84,469	

\$2,553,739	Total per Books	
(\$84,473)	Less General Government	
-	Less Off the Top	
(\$2,469,266)	Less Direct Billed	
-	Difference	

Report Generated by CostTree System.

Fiscal Year 2015/2016 Actual For Use In Year 2017/2018

County of Riverside OMB A-87 Cost Allocation Plan

Date Printed: 6/21/2017

13003 Payroll Schedule 6.3

Labor Distribution Summary No Labor Distribution

Date Printed: 6/21/2017

13003 Payroll Schedule 6.4

Schedule of costs to be allocated

Tota	Amount %	General Admir		Payroll
		Admir	1	Payroll
	%			
Managara Danafita			-	100.000%
Wages and Benefits				
Salaries	\$1,154,0	52	-	\$1,154,052
Benefits	\$488,9	38	-	\$488,938
Wages and Benefits Subtotal	\$1,642,9	90	-	\$1,642,990
		•		
Services and Supplies D	st			
	AL \$869,6	97	-	\$869,697
Office Equipment	AL	-	-	-
573900 Intra Payroll Dist D	SA (\$1,765,92	21)	-	-
Services and Supplies Subtotal	(\$896,22	24)	-	\$869,697
		•		
Cost Adjustments				
573900 Intra Payroll Dist	\$1,765,9	21	-	-
Cost Adjustments Subtotal	\$1,765,9		-	-
-				
Reallocate Admin		1	-	-
Functional Costs	\$2,512,6	87	=	\$2,512,687

Date Printed: 6/21/2017

13003 Payroll Schedule 6.5

Service to Service Costs

		Second	
Department	First Incoming	Incoming	Payroll
1 Building Depreciation	\$19,063	-	\$19,063
2 Equipment Depreciation	\$5,123	-	\$5,123
11001 County Executive Office	\$2,230	-	\$2,230
11001 County Executive Office	-	\$8	\$8
13001 Auditor-Controller	(\$177,928)	-	(\$177,928)
13001 Auditor-Controller	-	\$13,413	\$13,413
13002 Audits and Specialized Accounting	\$2,559	-	\$2,559
13002 Audits and Specialized Accounting	-	\$38	\$38
13003 Payroll	-	(\$92)	(\$92)
11301 Human Resources	-	\$3,374	\$3,374
73001 Purchasing	-	\$141	\$141
72006 EDA Energy	-	\$12,892	\$12,892
Subtotals	(\$148,953)	\$29,774	(\$119,179)
Functional Costs	\$2,512,6	687	\$2,512,687
Total Allocated Costs	\$2,393,5	508	\$2,393,508
Total / modulou doolo	. , ,	I	

Default Proportional Distribution

Date Printed: 6/21/2017

13003 Payroll Schedule 6.6.1

Detail Allocations - Payroll

	Allocation	Allocation	4at Allacation	Direct Billed	Department	Ond Allegation	Total
Department	Units 677	Percent	1st Allocation	Direct Billed	Allocation	2nd Allocation	Total
11001 County Executive Office	_	0.120%	\$2,845	(\$2,972)	(\$127)	-	(\$127)
13001 Auditor-Controller	1,548	0.275%	\$6,505	(\$6,796)	(\$291)	-	(\$291)
13002 Audits and Specialized Accounting	253	0.045%	\$1,063	(\$1,111)	(\$48)	-	(\$48)
13003 Payroll	490	0.087%	\$2,059	(\$2,151)	(\$92)	-	(\$92)
15001 County Counsel	1,867	0.332%	\$7,846	(\$8,196)	(\$350)	\$99	(\$251)
11301 Human Resources	4,973	0.884%	\$20,898	(\$21,831)	(\$933)	\$265	(\$668)
73001 Purchasing	683	0.121%	\$2,870	(\$2,998)	(\$128)	\$36	(\$92)
72001 EDA FM - Admin	1,032	0.183%	\$4,337	(\$4,530)	(\$193)	\$55	(\$138)
72006 EDA Energy	116	0.021%	\$487	(\$509)	(\$22)	\$6	(\$16)
72007 EDA Parking	557	0.099%	\$2,341	(\$2,445)	(\$104)	\$30	(\$74)
10001 Board of Supervisors	1,514	0.269%	\$6,362	(\$6,646)	(\$284)	\$81	(\$203)
10002 Assessment Appeals Board	293	0.052%	\$1,231	(\$1,286)	(\$55)	\$16	(\$39)
11044 Grand Jury Admin	26	0.005%	\$109	(\$114)	(\$5)	\$1	(\$4)
11050 Natl Pollutant Dschrg Elim Sys	31	0.006%	\$130	(\$136)	(\$6)	\$2	(\$4)
22000-11303 Air Quality Division	65	0.012%	\$273	(\$285)	(\$12)	\$3	(\$9)
46020-11307 Property Insurance	26	0.005%	\$109	(\$114)	(\$5)	\$1	(\$4)
46100-11308 Workers Compensation	1,147	0.204%	\$4,820	(\$5,035)	(\$215)	\$61	(\$154)
46000-11309 Malpractice Insurance	52	0.009%	\$219	(\$228)	(\$9)	\$3	(\$6)
45960-11310 Liability Insurance	708	0.126%	\$2,975	(\$3,108)	(\$133)	\$38	(\$95)
46040-11313 Safety Loss Control	397	0.071%	\$1,668	(\$1,743)	(\$75)	\$21	(\$54)
47000-11318 Temporary Assistance	1,212	0.215%	\$5,093	(\$5,321)	(\$228)	\$64	(\$164)
45800-11320 Exclusive Provider Option	1,113	0.198%	\$4,677	(\$4,886)	(\$209)	\$59	(\$150)
46100-11322 Employee Assistance Services	300	0.053%	\$1,261	(\$1,317)	(\$56)	\$16	(\$40)
46120-11329 Occupational Health & Wellness	539	0.096%	\$2,265	(\$2,366)	(\$101)	\$29	(\$72)
46100-11330 Culture of Health	52	0.009%	\$219	(\$228)	(\$9)	\$3	(\$6)
22050-11501 CFD Assessment Dist Admin	104	0.018%	\$437	(\$457)	(\$20)	\$6	(\$14)
12001 Assessor	5,442	0.968%	\$22,869	(\$23,890)	(\$1,021)	\$290	(\$731)
12002 County Clerk-Recorder	4,517	0.803%	\$18,982	(\$19,830)	(\$848)	\$240	(\$608)
County Clotte (Coolean	1,517	0.00070	Ψ10,002	(ψ.ο,οοο)	(ψυ-τυ)	Ψ=+0	(\$000)



Date Printed: 6/21/2017

13003 Payroll Schedule 6.6.1

Detail Allocations - Payroll (continued)

Detail Allocations - Layron (continued)	Allocation	Allocation			Department		
Department	Units	Percent	1st Allocation	Direct Billed	Allocation	2nd Allocation	Total
45100-12003 Records Mgmt & Archives Program	343	0.061%	\$1,441	(\$1,506)	(\$65)	\$18	(\$47)
33600-12004 CREST	592	0.105%	\$2,488	(\$2,599)	(\$111)	\$32	(\$79)
14001 Treasurer-Tax Collector	2,556	0.454%	\$10,741	(\$11,221)	(\$480)	\$136	(\$344)
17001 Registrar of Voters	1,811	0.322%	\$7,611	(\$7,950)	(\$339)	\$96	(\$243)
21100-19001 AgencyAdministration	817	0.145%	\$3,433	(\$3,587)	(\$154)	\$43	(\$111)
21350-19002 HUD-CDBG Home Grants	280	0.050%	\$1,177	(\$1,229)	(\$52)	\$15	(\$37)
21550-19003 Workforce Development	2,650	0.471%	\$11,136	(\$11,634)	(\$498)	\$141	(\$357)
40600-19004 Housing Authority (County)	3,230	0.574%	\$13,574	(\$14,180)	(\$606)	\$172	(\$434)
21200-19007 EDA/County Free Library	125	0.022%	\$525	(\$549)	(\$24)	\$7	(\$17)
19010 Economic Development	435	0.077%	\$1,828	(\$1,910)	(\$82)	\$23	(\$59)
22100-19107 County Airports	280	0.050%	\$1,177	(\$1,229)	(\$52)	\$15	(\$37)
22200-19201 Fair And National Date Fest	554	0.098%	\$2,328	(\$2,432)	(\$104)	\$29	(\$75)
19301 Edward Dean Museum	76	0.014%	\$319	(\$334)	(\$15)	\$4	(\$11)
20001 Emergency Management	1,128	0.201%	\$4,740	(\$4,952)	(\$212)	\$60	(\$152)
22001 District Attorney	18,358	3.264%	\$77,147	(\$80,592)	(\$3,445)	\$977	(\$2,468)
23001 Riv Co Dep of Child Supt Svcs	7,454	1.325%	\$31,325	(\$32,723)	(\$1,398)	\$397	(\$1,001)
24001 Public Defender	5,940	1.056%	\$24,962	(\$26,077)	(\$1,115)	\$316	(\$799)
25001 Sheriff Administration	1,414	0.251%	\$5,942	(\$6,207)	(\$265)	\$75	(\$190)
25002 Sheriff Support	9,058	1.610%	\$38,065	(\$39,765)	(\$1,700)	\$482	(\$1,218)
25003 Sheriff Patrol	46,546	8.275%	\$195,604	(\$204,337)	(\$8,733)	\$2,477	(\$6,256)
25004 Sheriff Corrections	40,373	7.178%	\$169,663	(\$177,237)	(\$7,574)	\$2,148	(\$5,426)
25005 Sheriff Court Services	5,029	0.894%	\$21,134	(\$22,077)	(\$943)	\$268	(\$675)
25006 CAC Security	78	0.014%	\$328	(\$342)	(\$14)	\$4	(\$10)
25007 Ben Clark Training Center	1,696	0.302%	\$7,127	(\$7,445)	(\$318)	\$90	(\$228)
25010 Sheriff Coroner	1,481	0.263%	\$6,224	(\$6,502)	(\$278)	\$79	(\$199)
25011 Sheriff -Public Administrator	422	0.075%	\$1,773	(\$1,853)	(\$80)	\$22	(\$58)
22250-25051 Sheriff Cal-ID	730	0.130%	\$3,068	(\$3,205)	(\$137)	\$39	(\$98)
37200-26001 Juvenile Hall	9,217	1.639%	\$38,733	(\$40,463)	(\$1,730)	\$490	(\$1,240)
26002 Probation	14,116	2.510%	\$59,321	(\$61,969)	(\$2,648)	\$751	(\$1,897)
26007 Administration & Support	2,118	0.377%	\$8,901	(\$9,298)	(\$397)	\$113	(\$284)

Date Printed: 6/21/2017

13003 Payroll Schedule 6.6.1

Detail Allocations - Payroll (continued)

, , , , , , , , , , , , , , , , , , , ,	Allocation	Allocation			Department		
Department	Units	Percent	1st Allocation	Direct Billed	Allocation	2nd Allocation	Total
27002 Fire Protection	5,274	0.938%	\$22,163	(\$23,153)	(\$990)	\$281	(\$709)
27004 Fire Protection-Contract Svc	804	0.143%	\$3,379	(\$3,530)	(\$151)	\$43	(\$108)
28001 Agricultural Commisioner	1,262	0.224%	\$5,303	(\$5,540)	(\$237)	\$67	(\$170)
51215-29001 Local Agency Formation Comm	177	0.031%	\$744	(\$777)	(\$33)	\$9	(\$24)
20200-31002 TLMA Administrative Services	1,296	0.230%	\$5,446	(\$5,689)	(\$243)	\$69	(\$174)
20200-31003 Consolidated Counter Services	472	0.084%	\$1,984	(\$2,072)	(\$88)	\$25	(\$63)
20200-31005 Environmental Programs	132	0.023%	\$555	(\$579)	(\$24)	\$7	(\$17)
20250-31101 Building & Safety	909	0.162%	\$3,820	(\$3,991)	(\$171)	\$48	(\$123)
31201 Planning	742	0.132%	\$3,118	(\$3,257)	(\$139)	\$39	(\$100)
20000-31301 Transportation	7,535	1.340%	\$31,665	(\$33,079)	(\$1,414)	\$401	(\$1,013)
20260-31302 Surveyor	743	0.132%	\$3,122	(\$3,262)	(\$140)	\$40	(\$100)
20000-31307 Transportation Equipment	575	0.102%	\$2,416	(\$2,524)	(\$108)	\$31	(\$77)
22650-31308 TLMA ALUC	124	0.022%	\$521	(\$544)	(\$23)	\$7	(\$16)
31401 Code Enforcement	1,806	0.321%	\$7,589	(\$7,928)	(\$339)	\$96	(\$243)
41001 MH-Public Guardian	925	0.164%	\$3,887	(\$4,061)	(\$174)	\$49	(\$125)
41002 RUHS- Behavioral Health Treatment	27,737	4.931%	\$116,561	(\$121,765)	(\$5,204)	\$1,476	(\$3,728)
41003 Detention	1,909	0.339%	\$8,022	(\$8,381)	(\$359)	\$102	(\$257)
41004 MH Administration	6,258	1.113%	\$26,298	(\$27,473)	(\$1,175)	\$333	(\$842)
41005 Mental Health Substance Abuse	3,639	0.647%	\$15,292	(\$15,975)	(\$683)	\$194	(\$489)
42001 RUHS- Public Health	13,032	2.317%	\$54,765	(\$57,210)	(\$2,445)	\$693	(\$1,752)
42002 California Childrens Services	3,813	0.678%	\$16,024	(\$16,739)	(\$715)	\$203	(\$512)
42004 Environmental Health	4,858	0.864%	\$20,415	(\$21,327)	(\$912)	\$259	(\$653)
42006 Animal Control Services	5,900	1.049%	\$24,794	(\$25,901)	(\$1,107)	\$314	(\$793)
42007 RUHS- Ambulatory Care	7,674	1.364%	\$32,249	(\$33,689)	(\$1,440)	\$408	(\$1,032)
40050-43001 RUHS - Medical Center	79,729	14.175%	\$335,052	(\$350,010)	(\$14,958)	\$4,243	(\$10,715)
43002 Med Indigent Services Program	840	0.149%	\$3,530	(\$3,688)	(\$158)	\$45	(\$113)
43003 Correctional Health Systems	5,389	0.958%	\$22,647	(\$23,658)	(\$1,011)	\$287	(\$724)
40200-45001 Department of Waste Resources	4,503	0.801%	\$18,923	(\$19,768)	(\$845)	\$240	(\$605)
65730-51001 DPSS Administration	116,182	20.655%	\$488,241	(\$510,039)	(\$21,798)	\$6,183	(\$15,615)
21050-52001 Local Initiative Admin DCA	944	0.168%	\$3,967	(\$4,144)	(\$177)	\$50	(\$127)

Date Printed: 6/21/2017

13003 Payroll Schedule 6.6.1

Detail Allocations - Payroll (continued)

	Allocation	Allocation			Department		
Department	Units	Percent	1st Allocation	Direct Billed	Allocation	2nd Allocation	Total
21050-52002 DCA-Local Initiative Program	810	0.144%	\$3,404	(\$3,556)	(\$152)	\$43	(\$109)
21050-52003 DCA-Other Programs	148	0.026%	\$622	(\$650)	(\$28)	\$8	(\$20)
21450-53001 Office of Aging-Title III	3,072	0.546%	\$12,910	(\$13,486)	(\$576)	\$163	(\$413)
54001 Veterans Services	426	0.076%	\$1,790	(\$1,870)	(\$80)	\$23	(\$57)
63001 Cooperative Extension	159	0.028%	\$668	(\$698)	(\$30)	\$8	(\$22)
47200-72002 EDA-Custodial Services	4,559	0.811%	\$19,159	(\$20,014)	(\$855)	\$243	(\$612)
47210-72003 EDA-Maintenance Services	4,264	0.758%	\$17,919	(\$18,719)	(\$800)	\$227	(\$573)
47220-72004 EDA-Real Estate	813	0.145%	\$3,417	(\$3,569)	(\$152)	\$43	(\$109)
72005 EDA-Project Management	740	0.132%	\$3,110	(\$3,249)	(\$139)	\$39	(\$100)
45600-73003 Printing Services	377	0.067%	\$1,584	(\$1,655)	(\$71)	\$20	(\$51)
45700-73004 Supply Services	290	0.052%	\$1,219	(\$1,273)	(\$54)	\$15	(\$39)
45300-73005 Fleet Services	1,387	0.247%	\$5,829	(\$6,089)	(\$260)	\$74	(\$186)
45620-73006 Central Mail Services	259	0.046%	\$1,088	(\$1,137)	(\$49)	\$14	(\$35)
45500-74001 Information Technology	10,847	1.928%	\$45,583	(\$47,618)	(\$2,035)	\$577	(\$1,458)
45520-74006 RCIT Communications Solutions	962	0.171%	\$4,043	(\$4,223)	(\$180)	\$51	(\$129)
22570-74009 RCIT Geographical Info System	203	0.036%	\$853	(\$891)	(\$38)	\$11	(\$27)
25400-931104 Regnl Parks & Open-Space Dist	9,253	1.645%	\$38,885	(\$40,621)	(\$1,736)	\$492	(\$1,244)
25800-938001 RCCFC - Agency	601	0.107%	\$2,526	(\$2,638)	(\$112)	\$32	(\$80)
40250-943001 WRMD Operations	628	0.112%	\$2,639	(\$2,757)	(\$118)	\$33	(\$85)
15100-947200 Flood Cont Dist Admin	6,018	1.070%	\$25,290	(\$26,419)	(\$1,129)	\$320	(\$809)
900101-915301 Various CSAs	768	0.137%	\$3,227	(\$3,372)	(\$145)	\$41	(\$104)
00 All Other	2,067	0.367%	\$8,686	(\$9,076)	(\$390)	\$110	(\$280)
2nd Alloc Remains	-	-	-	-	=	\$1	\$1
Subtotals	562,475	100.000%	\$2,363,734	(\$2,469,266)	(\$105,532)	\$29,774	(\$75,758)
Direct Billed					\$2,469,266		\$2,469,266
Total Full Functional Cost					\$2,363,734		\$2,393,508

Allocation Basis: # of Payroll checks by department

Date Printed: 6/21/2017

13003 Payroll Schedule 6.7

Summary of Allocated Costs

·	
Department Total	Payroll
11001 County Executive Office (\$127)	(\$127)
13001 Auditor-Controller (\$291)	(\$291)
13002 Audits and Specialized Accounting (\$48)	(\$48)
13003 Payroll (\$92)	(\$92)
15001 County Counsel (\$251)	(\$251)
11301 Human Resources (\$668)	(\$668)
73001 Purchasing (\$92)	(\$92)
72001 EDA FM - Admin (\$138)	(\$138)
72006 EDA Energy (\$16)	(\$16)
72007 EDA Parking (\$74)	(\$74)
Subtotal for CSD (\$1,796)	(\$1,796)
· ·	
10001 Board of Supervisors (\$203)	(\$203)
10002 Assessment Appeals Board (\$39)	(\$39)
11044 Grand Jury Admin (\$4)	(\$4)
11050 Natl Pollutant Dschrg Elim Sys (\$4)	(\$4)
22000-11303 Air Quality Division (\$9)	(\$9)
46020-11307 Property Insurance (\$4)	(\$4)
46100-11308 Workers Compensation (\$154)	(\$154)
46000-11309 Malpractice Insurance (\$6)	(\$6)
45960-11310 Liability Insurance (\$95)	(\$95)
46040-11313 Safety Loss Control (\$54)	(\$54)
47000-11318 Temporary Assistance (\$164)	(\$164)
45800-11320 Exclusive Provider Option (\$150)	(\$150)
46100-11322 Employee Assistance Services (\$40)	(\$40)
46120-11329 Occupational Health & Wellness (\$72)	(\$72)
46100-11330 Culture of Health (\$6)	(\$6)
22050-11501 CFD Assessment Dist Admin (\$14)	(\$14)

Date Printed: 6/21/2017

13003 Payroll Schedule 6.7

	1	
Department	Total	Payroll
12001 Assessor	(\$731)	(\$731)
12002 County Clerk-Recorder	(\$608)	(\$608)
45100-12003 Records Mgmt & Archives Program	(\$47)	(\$47)
33600-12004 CREST	(\$79)	(\$79)
14001 Treasurer-Tax Collector	(\$344)	(\$344)
17001 Registrar of Voters	(\$243)	(\$243)
21100-19001 AgencyAdministration	(\$111)	(\$111)
21350-19002 HUD-CDBG Home Grants	(\$37)	(\$37)
21550-19003 Workforce Development	(\$357)	(\$357)
40600-19004 Housing Authority (County)	(\$434)	(\$434)
21200-19007 EDA/County Free Library	(\$17)	(\$17)
19010 Economic Development	(\$59)	(\$59)
22100-19107 County Airports	(\$37)	(\$37)
22200-19201 Fair And National Date Fest	(\$75)	(\$75)
19301 Edward Dean Museum	(\$11)	(\$11)
20001 Emergency Management	(\$152)	(\$152)
22001 District Attorney	(\$2,468)	(\$2,468)
23001 Riv Co Dep of Child Supt Svcs	(\$1,001)	(\$1,001)
24001 Public Defender	(\$799)	(\$799)
25001 Sheriff Administration	(\$190)	(\$190)
25002 Sheriff Support	(\$1,218)	(\$1,218)
25003 Sheriff Patrol	(\$6,256)	(\$6,256)
25004 Sheriff Corrections	(\$5,426)	(\$5,426)
25005 Sheriff Court Services	(\$675)	(\$675)
25006 CAC Security	(\$10)	(\$10)
25007 Ben Clark Training Center	(\$228)	(\$228)
	(\$199)	(\$199)
25010 Sheriff Coroner	(\$199)	
25010 Sheriff Coroner 25011 Sheriff -Public Administrator	(\$199) (\$58)	(\$58)
	` '	,

Date Printed: 6/21/2017

13003 Payroll Schedule 6.7

Summary of Allocated Costs (continued)

Department	Total	Payroll
26002 Probation	(\$1,897)	(\$1,897)
26007 Administration & Support	(\$284)	(\$284)
27002 Fire Protection	(\$709)	(\$709)
27004 Fire Protection-Contract Svc	(\$108)	(\$108)
28001 Agricultural Commisioner	(\$170)	(\$170)
51215-29001 Local Agency Formation Comm	(\$24)	(\$24)
20200-31002 TLMA Administrative Services	(\$174)	(\$174)
20200-31003 Consolidated Counter Services	(\$63)	(\$63)
20200-31005 Environmental Programs	(\$17)	(\$17)
20250-31101 Building & Safety	(\$123)	(\$123)
31201 Planning	(\$100)	(\$100)
20000-31301 Transportation	(\$1,013)	(\$1,013)
20260-31302 Surveyor	(\$100)	(\$100)
20000-31307 Transportation Equipment	(\$77)	(\$77)
22650-31308 TLMA ALUC	(\$16)	(\$16)
31401 Code Enforcement	(\$243)	(\$243)
41001 MH-Public Guardian	(\$125)	(\$125)
41002 RUHS- Behavioral Health Treatment	(\$3,728)	(\$3,728)
41003 Detention	(\$257)	(\$257)
41004 MH Administration	(\$842)	(\$842)
41005 Mental Health Substance Abuse	(\$489)	(\$489)
42001 RUHS- Public Health	(\$1,752)	(\$1,752)
42002 California Childrens Services	(\$512)	(\$512)
42004 Environmental Health	(\$653)	(\$653)
42006 Animal Control Services	(\$793)	(\$793)
42007 RUHS- Ambulatory Care	(\$1,032)	(\$1,032)
40050-43001 RUHS - Medical Center	(\$10,715)	(\$10,715)
43002 Med Indigent Services Program	(\$113)	(\$113)
43003 Correctional Health Systems	(\$724)	(\$724)
40200-45001 Department of Waste Resources	(\$605)	(\$605)

Date Printed: 6/21/2017

13003 Payroll Schedule 6.7

Summary of Allocated Costs (continued)

Department	Total	Payroll
65730-51001 DPSS Administration	(\$15,615)	(\$15,615)
21050-52001 Local Initiative Admin DCA	(\$127)	(\$127)
21050-52002 DCA-Local Initiative Program	(\$109)	(\$109)
21050-52003 DCA-Other Programs	(\$20)	(\$20)
21450-53001 Office of Aging-Title III	(\$413)	(\$413)
54001 Veterans Services	(\$57)	(\$57)
63001 Cooperative Extension	(\$22)	(\$22)
47200-72002 EDA-Custodial Services	(\$612)	(\$612)
47210-72003 EDA-Maintenance Services	(\$573)	(\$573)
47220-72004 EDA-Real Estate	(\$109)	(\$109)
72005 EDA-Project Management	(\$100)	(\$100)
45600-73003 Printing Services	(\$51)	(\$51)
45700-73004 Supply Services	(\$39)	(\$39)
45300-73005 Fleet Services	(\$186)	(\$186)
45620-73006 Central Mail Services	(\$35)	(\$35)
45500-74001 Information Technology	(\$1,458)	(\$1,458)
45520-74006 RCIT Communications Solutions	(\$129)	(\$129)
22570-74009 RCIT Geographical Info System	(\$27)	(\$27)
25400-931104 Regnl Parks & Open-Space Dist	(\$1,244)	(\$1,244)
25800-938001 RCCFC - Agency	(\$80)	(\$80)
40250-943001 WRMD Operations	(\$85)	(\$85)
15100-947200 Flood Cont Dist Admin	(\$809)	(\$809)
900101-915301 Various CSAs	(\$104)	(\$104)
00 All Other	(\$280)	(\$280)
2nd Alloc Remains	\$1	\$1
Totals	(\$75,758)	(\$75,758)
Direct Billed	\$2,469,266	\$2,469,266
Total Full Functional Cost	\$2,393,508	\$2,393,508
Less Direct Billed	(\$2,469,266)	(\$2,469,266)
Less CSD Amounts	\$1,796	\$1,796
Total Receiving Department Allocation	(\$73,963)	(\$73,963)

Fiscal Year 2015/2016 Actual For Use In Year 2017/2018

Narratives

County of Riverside OMB A-87 Cost Allocation Plan

Date Printed: 6/21/2017

15001 County Counsel Schedule 7.1

County Counsel has been considered allowable for inclusion as a support service department. Attorney and paralegal salary costs are supported by time records, which are sufficiently detailed to support charges. The department costs are alllocated based on two functions.

Allocates Attorneys legal service cost based on actual hours billed by the Attorneys per

Attorney Legal Services - department.

Allocates Paralegals legal service cost based on actual hours billed by the Paralegals per

Paralegal Legal Services department.

Date Printed: 6/21/2017

15001 County Counsel Schedule 7.2

Revenue Reconciliation

					General	
Account	Account Description	Amount	Off the Top	Direct Billed	Government	Description
C/A	572000 Intra-DPSS	\$6,039,786	-	\$6,039,786	-	
C/A	572800 Intra-Miscellaneous	\$1,833,414	=	\$1,833,414	-	
C/A	573000 Intra-Planning	\$322,919	-	\$322,919	-	
	Total for C/	\$8,196,119	-	\$8,196,119	-	
REV	755380 CA Penal Code 1305	\$33,778	-	-	\$33,778 Penal	code fines unallowed
REV	771410 Flood Control District	\$200,825	-	\$200,825	-	
REV	771420 Housing Authority	\$122,318	-	\$122,318	-	
REV	771430 Legal Service	\$445,461	=	\$445,461	-	
REV	771440 Liability Insurance	\$332,989	-	-	\$332,989 Unallo	wed Insurance Litigation
REV	771450 LPS Conservatorship	\$137,237	-	\$137,237	-	
REV	771470 School Districts	\$29,055	-	-	\$29,055 Outsid	e agency unallowed
REV	771930 Deposit Based Fee Draws	\$293,784	-	-	\$293,784 Depos	it Fees unallowed
REV	777520 Reimb. for Services	\$504,103	-	\$353,787	\$150,316 Unallo	wed revenue
REV	778160 Interfnd Legal Services	\$765,340	-	\$765,340	- Outsid	e agency unallowed
REV	778280 Interfnd Reimb. for Service	\$87	-	-	\$87 Unallo	wed outside agency
REV	781360 Other Misc Revenue	\$980	-	-	\$980 Outsid	e agency unallowed
REV	790600 Contr. from Other County Funds	\$11,002	-	-	\$11,002 Contril	bution - unallowed
	Total for RE	/ \$2,876,959	-	\$2,024,968	\$851,991	

\$11,073,078	Total per Books	
(\$851,991)	Less General Government	
-	Less Off the Top	
(\$10,221,087)	Less Direct Billed	
-	Difference	



Fiscal Year 2015/2016 Actual For Use In Year 2017/2018

County of Riverside OMB A-87 Cost Allocation Plan

Date Printed: 6/21/2017

15001 County Counsel Schedule 7.3

Labor Distribution Summary No Labor Distribution



Date Printed: 6/21/2017

15001 County Counsel Schedule 7.4

Schedule of costs to be allocated

			General &	Attorney Legal		
		Amount	Admin	Services	Legal Services	
	Total %			- 96.526%	3.474%	
Wages and Benefits						
Salaries		\$8,813,695		- \$8,507,483	\$306,212	
Benefits		\$3,234,551		- \$3,122,174	\$112,377	
Wages and Benefits Subtotal	_	\$12,048,246		- \$11,629,657	\$418,589	
Services and Supplies	Dist	I				
Services & Supplies	SAL	\$1,009,141		- \$974,081	\$35,060	
Equipment	DISA	-			<u>-</u>	
57200 Intra DPSS	DISA	(\$6,039,786)			-	
572800 Intra Misc	DISA	(\$1,833,414)			-	
573000 Intra Planning	DISA	(\$322,919)			-	
Services and Supplies Subtotal	<u>-</u>	(\$7,186,978)		- \$974,081	\$35,060	
Cost Adjustments		Ī				
Equipment		-			<u>-</u>	
57200 Intra DPSS		\$6,039,786			-	
572800 Intra Misc		\$1,833,414			-	
573000 Intra Planning		\$322,919			-	
Cost Adjustments Subtotal	<u> </u>	\$8,196,119			-	
Reallocate Admin		Ī			-	
Functional Costs	_	\$13,057,387		- \$12,603,737	\$453,650	

Date Printed: 6/21/2017

15001 County Counsel Schedule 7.5

Service to Service Costs

2 Equipment Depreciation \$5,235 - \$5,053 \$182 \$11001 County Executive Office \$23,150 - \$22,346 \$804 \$11001 County Executive Office - \$88 \$85 \$3 \$13001 Auditor-Controller \$20,057 - \$19,361 \$697 \$13001 Auditor-Controller - \$733 \$708 \$25 \$13002 Audits and Specialized Accounting \$29,959 - \$28,918 \$1,041 \$13002 Audits and Specialized Accounting - \$450 \$434 \$16 \$13003 Payroll \$13003 P					
Building Depreciation					•
2 Equipment Depreciation \$5,235 - \$5,053 \$182 \$11001 County Executive Office \$23,150 - \$22,346 \$804 \$11001 County Executive Office - \$88 \$85 \$3 \$13001 Auditor-Controller \$20,057 - \$19,361 \$697 \$13001 Auditor-Controller - \$733 \$708 \$25 \$13002 Audits and Specialized Accounting \$29,959 - \$28,918 \$1,041 \$13002 Audits and Specialized Accounting \$29,959 - \$450 \$434 \$16 \$13003 Payroll	Department	First Incoming	Incoming	Services	Legal Services
11001 County Executive Office	1 Building Depreciation	\$279,991	-	\$270,263	\$9,728
11001 County Executive Office	2 Equipment Depreciation	\$5,235	-	\$5,053	\$182
13001 Auditor-Controller \$20,057 - \$19,361 \$697 13001 Auditor-Controller - \$733 \$708 \$25 13002 Audits and Specialized Accounting \$29,959 - \$28,918 \$1,041 13002 Audits and Specialized Accounting - \$450 \$434 \$16 13003 Payroll (\$350) - (\$338) (\$12) 13003 Payroll - \$99 \$96 \$3 11301 Human Resources - \$9,971 \$9,624 \$346 73001 Purchasing - \$582 \$562 \$20 72006 EDA Energy - \$3,144 \$3,034 \$109 72007 EDA Parking - \$1,284 \$1,239 \$45	11001 County Executive Office	\$23,150	-	\$22,346	\$804
13001 Auditor-Controller - \$733 \$708 \$25 13002 Audits and Specialized Accounting \$29,959 - \$28,918 \$1,041 13002 Audits and Specialized Accounting - \$450 \$434 \$16 13003 Payroll (\$350) - (\$338) (\$12) 13003 Payroll - \$99 \$96 \$3 11301 Human Resources - \$9,971 \$9,624 \$346 73001 Purchasing - \$582 \$562 \$20 72006 EDA Energy - \$3,144 \$3,034 \$109 72007 EDA Parking - \$1,284 \$1,239 \$45	11001 County Executive Office	-	\$88	\$85	\$3
13002 Audits and Specialized Accounting \$29,959 - \$28,918 \$1,041 13002 Audits and Specialized Accounting - \$450 \$434 \$16 13003 Payroll (\$350) - (\$338) (\$12) 13003 Payroll - \$99 \$96 \$3 11301 Human Resources - \$9,971 \$9,624 \$346 73001 Purchasing - \$582 \$562 \$20 72006 EDA Energy - \$3,144 \$3,034 \$109 72007 EDA Parking - \$1,284 \$1,239 \$45	13001 Auditor-Controller	\$20,057	-	\$19,361	\$697
13002 Audits and Specialized Accounting - \$450 \$434 \$16 13003 Payroll (\$350) - (\$338) (\$12) 13003 Payroll - \$99 \$96 \$3 11301 Human Resources - \$9,971 \$9,624 \$346 73001 Purchasing - \$582 \$562 \$20 72006 EDA Energy - \$3,144 \$3,034 \$109 72007 EDA Parking - \$1,284 \$1,239 \$45	13001 Auditor-Controller	-	\$733	\$708	\$25
13003 Payroll (\$350) - (\$338) (\$12) 13003 Payroll - \$99 \$96 \$3 11301 Human Resources - \$9,971 \$9,624 \$346 73001 Purchasing - \$582 \$562 \$20 72006 EDA Energy - \$3,144 \$3,034 \$109 72007 EDA Parking - \$1,284 \$1,239 \$45	13002 Audits and Specialized Accounting	\$29,959	-	\$28,918	\$1,041
13003 Payroll - \$99 \$96 \$3 11301 Human Resources - \$9,971 \$9,624 \$346 73001 Purchasing - \$582 \$562 \$20 72006 EDA Energy - \$3,144 \$3,034 \$109 72007 EDA Parking - \$1,284 \$1,239 \$45	13002 Audits and Specialized Accounting	-	\$450	\$434	\$16
11301 Human Resources - \$9,971 \$9,624 \$346 73001 Purchasing - \$582 \$562 \$20 72006 EDA Energy - \$3,144 \$3,034 \$109 72007 EDA Parking - \$1,284 \$1,239 \$45	13003 Payroll	(\$350)	-	(\$338)	(\$12)
73001 Purchasing - \$582 \$562 \$20 72006 EDA Energy - \$3,144 \$3,034 \$109 72007 EDA Parking - \$1,284 \$1,239 \$45	13003 Payroll	-	\$99	\$96	\$3
72006 EDA Energy - \$3,144 \$3,034 \$109 72007 EDA Parking - \$1,284 \$1,239 \$45	11301 Human Resources	-	\$9,971	\$9,624	\$346
72007 EDA Parking - \$1,284 \$1,239 \$45	73001 Purchasing	-	\$582	\$562	\$20
	72006 EDA Energy	-	\$3,144	\$3,034	\$109
Subtotals \$358,042 \$16,350 \$361,385 \$13,007	72007 EDA Parking	-	\$1,284	\$1,239	\$45
	Subtotals	\$358,042	\$16,350	\$361,385	\$13,007
Functional Costs \$13,057,387 \$12,603,737 \$453,650	Functional Costs	\$13,057	7,387	\$12,603,737	\$453,650
Total Allocated Costs \$13,431,780 \$12,965,123 \$466,657	Total Allocated Cost	s \$13,431	1,780	\$12,965,123	\$466,657

Default Salary Distribution

Date Printed: 6/21/2017

15001 County Counsel Schedule 7.6.1

Detail Allocations - Attorney Legal Services

-	Allocation	Allocation			Department		
Department 100014 A III O	Units	Percent	1st Allocation	Direct Billed	Allocation	2nd Allocation	Total
13001 Auditor-Controller	152.37	0.219%	\$28,422	(\$11,862)	\$16,560	-	\$16,560
11301 Human Resources	704.8	1.015%	\$131,470	-	\$131,470	\$161	\$131,631
73001 Purchasing	205.7	0.296%	\$38,370	-	\$38,370	•	\$38,417
72006 EDA Energy	16.27	0.023%	\$3,035	(\$2,831)	\$204	\$4	\$208
72007 EDA Parking	0.4	0.001%	\$75	(\$70)	\$5	-	\$5
10001 Board of Supervisors	2,008.08	2.893%	\$374,578	(\$1,340)	\$373,238	\$458	\$373,696
10002 Assessment Appeals Board	1,003	1.445%	\$187,095	(\$159,280)	\$27,815	\$229	\$28,044
11029 Legislative-Admin Support	1,249.33	1.800%	\$233,045	(\$217,037)	\$16,008	\$285	\$16,293
37050-11034 Teeter Debt Service	17.8	0.026%	\$3,320	(\$3,097)	\$223	\$4	\$227
11038 EO Subfund Operations	622.27	0.896%	\$116,076	(\$108,275)	\$7,801	\$142	\$7,943
11041 Solar Program	42.23	0.061%	\$7,877	(\$7,348)	\$529	\$10	\$539
30700-11042 Cap Imp Prg-Capital Projects	0.8	0.001%	\$149	(\$139)	\$10	-	\$10
11044 Grand Jury Admin	28	0.040%	\$5,223	-	\$5,223	\$6	\$5,229
11050 Natl Pollutant Dschrg Elim Sys	17.8	0.026%	\$3,320	(\$3,097)	\$223	\$4	\$227
11099 Indigent Defense	15.6	0.022%	\$2,910	(\$2,714)	\$196	\$4	\$200
22050-11501 CFD Assessment Dist Admin	29.3	0.042%	\$5,465	(\$5,098)	\$367	\$7	\$374
12001 Assessor	1,301.3	1.875%	\$242,739	(\$24,691)	\$218,048	\$296	\$218,344
12002 County Clerk-Recorder	217.1	0.313%	\$40,497	-	\$40,497	\$49	\$40,546
14001 Treasurer-Tax Collector	1,558.65	2.245%	\$290,744	(\$118,477)	\$172,267	\$355	\$172,622
17001 Registrar of Voters	466.9	0.673%	\$87,093	(\$14,268)	\$72,825	\$106	\$72,931
21100-19001 AgencyAdministration	41.64	0.060%	\$7,767	(\$7,245)	\$522	\$9	\$531
21350-19002 HUD-CDBG Home Grants	165.33	0.238%	\$30,840	(\$28,767)	\$2,073	\$38	\$2,111
21550-19003 Workforce Development	180.67	0.260%	\$33,701	(\$31,437)	\$2,264	\$41	\$2,305
40600-19004 Housing Authority (County)	691.56	0.996%	\$129,001	(\$120,331)	\$8,670		\$8,828
21100-19005 Single Family Revenue Bond	33.08	0.048%	\$6,171	(\$5,755)	\$416		\$424
21250-19006 Home Grant Program	73.18	0.105%	\$13,651	(\$12,733)	\$918	·	\$935
21200-19007 EDA/County Free Library	8.99	0.013%	\$1,677	(\$1,564)	\$113	\$2	\$115
60045-19009 Successor Agency to the RDA	389.09	0.560%	\$72,579	(\$67,701)	\$4,878	\$89	\$4,967
111.11 11300 Gaddadda. 1.gaa, 10 110 110 1	223.00	3.33070	Ψ. =,510	(40.,.01)	ψ.,σισ	400	ψ.,σοι



Date Printed: 6/21/2017

15001 County Counsel Schedule 7.6.1

Detail Allocations - Attorney Legal Services (continued)

	Allocation	Allocation			Department		
Department	Units	Percent	1st Allocation	Direct Billed	Allocation	2nd Allocation	Total
19010 Economic Development	119.81	0.173%	\$22,349	(\$21,542)	\$807	\$27	\$834
22100-19107 County Airports	433.51	0.624%	\$80,865	(\$75,431)	\$5,434	\$99	\$5,533
22200-19201 Fair And National Date Fest	15.2	0.022%	\$2,835	(\$2,645)	\$190	\$3	\$193
19301 Edward Dean Museum	2.6	0.004%	\$485	(\$452)	\$33	\$1	\$34
20001 Emergency Management	37.8	0.054%	\$7,051	(\$6,577)	\$474	\$9	\$483
22001 District Attorney	31.6	0.046%	\$5,895	(\$383)	\$5,512	\$7	\$5,519
23001 Riv Co Dep of Child Supt Svcs	14.9	0.021%	\$2,779	(\$2,593)	\$186	\$3	\$189
24001 Public Defender	33.6	0.048%	\$6,268	(\$2,923)	\$3,345	\$8	\$3,353
25001 Sheriff Administration	2,371.38	3.416%	\$442,347	(\$220,889)	\$221,458	\$540	\$221,998
25003 Sheriff Patrol	3.7	0.005%	\$690	(\$644)	\$46	\$1	\$47
25004 Sheriff Corrections	229.73	0.331%	\$42,853	(\$38,872)	\$3,981	\$52	\$4,033
25007 Ben Clark Training Center	16.91	0.024%	\$3,154	(\$2,942)	\$212	\$4	\$216
25011 Sheriff -Public Administrator	6.6	0.010%	\$1,231	-	\$1,231	\$2	\$1,233
26002 Probation	110.5	0.159%	\$20,612	-	\$20,612	\$25	\$20,637
26007 Administration & Support	7.6	0.011%	\$1,418	(\$1,322)	\$96	\$2	\$98
27002 Fire Protection	252.94	0.364%	\$47,182	(\$18,956)	\$28,226	\$58	\$28,284
28001 Agricultural Commisioner	7	0.010%	\$1,306	-	\$1,306	\$2	\$1,308
51215-29001 Local Agency Formation Comm	61.37	0.088%	\$11,448	(\$10,679)	\$769	\$14	\$783
20200-31002 TLMA Administrative Services	13.3	0.019%	\$2,481	(\$2,314)	\$167	\$3	\$170
20200-31003 Consolidated Counter Services	0.4	0.001%	\$75	(\$70)	\$5	-	\$5
20250-31101 Building & Safety	65.92	0.095%	\$12,296	(\$11,471)	\$825	\$15	\$840
31201 Planning	1,797.25	2.589%	\$335,251	(\$312,721)	\$22,530	\$409	\$22,939
20000-31301 Transportation	1,133.02	1.632%	\$211,349	(\$194,883)	\$16,466	\$258	\$16,724
20260-31302 Surveyor	37.3	0.054%	\$6,958	(\$6,490)	\$468	\$8	\$476
22650-31308 TLMA ALUC	240.06	0.346%	\$44,780	(\$41,771)	\$3,009	\$55	\$3,064
31401 Code Enforcement	4,154.41	5.984%	\$774,945	(\$722,855)	\$52,090	\$947	\$53,037
41001 MH-Public Guardian	4,583.62	6.603%	\$855,008	(\$137,237)	\$717,771	\$1,044	\$718,815
41002 RUHS- Behavioral Health Treatment	0.3	0.000%	\$56	(\$52)	\$4	-	\$4
41004 MH Administration	375.02	0.540%	\$69,955	(\$925)	\$69,030	\$85	\$69,115
41005 Mental Health Substance Abuse	23.22	0.033%	\$4,331	(\$4,040)	\$291	\$5	\$296

Date Printed: 6/21/2017

15001 County Counsel Schedule 7.6.1

Detail Allocations - Attorney Legal Services (continued)

	Allocation	Allocation			Department		
Department	Units	Percent	1st Allocation	Direct Billed	Allocation	2nd Allocation	Total
42001 RUHS- Public Health	97.6	0.141%	\$18,206	(\$11,867)	\$6,339	\$22	\$6,361
42004 Environmental Health	109	0.157%	\$20,332	(\$18,967)	\$1,365	\$25	\$1,390
42006 Animal Control Services	366.27	0.528%	\$68,322	(\$63,732)	\$4,590	\$83	\$4,673
40050-43001 RUHS - Medical Center	1,789.95	2.578%	\$333,889	(\$275,398)	\$58,491	\$408	\$58,899
40200-45001 Department of Waste Resources	523	0.753%	\$97,558	(\$91,002)	\$6,556	\$119	\$6,675
65730-51001 DPSS Administration	33,967.97	48.931%	\$6,336,236	(\$5,910,427)	\$425,809	\$7,739	\$433,548
21050-52001 Local Initiative Admin DCA	70.95	0.102%	\$13,235	(\$12,345)	\$890	\$16	\$906
21050-52002 DCA-Local Initiative Program	35.92	0.052%	\$6,700	(\$6,250)	\$450	\$8	\$458
21450-53001 Office of Aging-Title III	51.9	0.075%	\$9,681	-	\$9,681	\$12	\$9,693
54001 Veterans Services	3.5	0.005%	\$653	-	\$653	\$1	\$654
47200-72002 EDA-Custodial Services	20.2	0.029%	\$3,768	(\$3,515)	\$253	\$5	\$258
47210-72003 EDA-Maintenance Services	13.7	0.020%	\$2,556	(\$2,384)	\$172	\$3	\$175
47220-72004 EDA-Real Estate	1,122.15	1.616%	\$209,321	(\$195,253)	\$14,068	\$256	\$14,324
72005 EDA-Project Management	74.47	0.107%	\$13,891	(\$12,957)	\$934	\$17	\$951
30100-72008 EDA-Capital Projects	1,101.52	1.587%	\$205,473	(\$191,664)	\$13,809	\$251	\$14,060
45520-74006 RCIT Communications Solutions	514	0.740%	\$95,879	(\$6,595)	\$89,284	\$117	\$89,401
25400-931104 Regnl Parks & Open-Space Dist	398.57	0.574%	\$74,347	(\$69,351)	\$4,996	\$91	\$5,087
25800-938001 RCCFC - Agency	150.4	0.217%	\$28,055	(\$26,170)	\$1,885	\$34	\$1,919
15100-947200 Flood Cont Dist Admin	1,149.7	1.656%	\$214,460	(\$200,048)	\$14,412	\$262	\$14,674
900101-915301 Various CSAs	25.4	0.037%	\$4,738	(\$4,419)	\$319	\$6	\$325
00 All Other	412.23	0.594%	\$76,896	(\$71,612)	\$5,284	\$94	\$5,378
Subtotals	69,420.21	100.000%	\$12,949,340	(\$9,970,792)	\$2,978,548	\$15,782	\$2,994,331
Direct Billed					\$9,970,792		\$9,970,792
Total Full Functional Cost					\$12,949,340		\$12,965,123

Allocation Basis: Hours billed per department

Date Printed: 6/21/2017

15001 County Counsel Schedule 7.6.2

Detail Allocations - Paralegal Legal Services

	Allocation	Allocation			Department		
Department	Units	Percent	1st Allocation	Direct Billed	Allocation	2nd Allocation	Total
10001 Board of Supervisors	2.7	0.093%	\$432	-	\$432	\$1	\$433
10002 Assessment Appeals Board	1	0.034%	\$160	-	\$160	-	\$160
11029 Legislative-Admin Support	27.5	0.943%	\$4,395	(\$3,053)	\$1,342	\$5	\$1,347
12001 Assessor	27.3	0.936%	\$4,363	(\$1,110)	\$3,253	\$5	\$3,258
14001 Treasurer-Tax Collector	52.3	1.793%	\$8,358	(\$444)	\$7,914	\$10	\$7,924
40600-19004 Housing Authority (County)	17.9	0.614%	\$2,861	(\$1,987)	\$874	\$3	\$877
20001 Emergency Management	31.7	1.087%	\$5,066	(\$3,519)	\$1,547	\$6	\$1,553
25001 Sheriff Administration	4.4	0.151%	\$703	(\$488)	\$215	\$1	\$216
26002 Probation	4	0.137%	\$639	-	\$639	\$1	\$640
20250-31101 Building & Safety	13.7	0.470%	\$2,189	(\$1,521)	\$668	\$3	\$671
31201 Planning	99.4	3.408%	\$15,886	(\$11,033)	\$4,853	\$19	\$4,872
20000-31301 Transportation	79.3	2.719%	\$12,673	(\$8,802)	\$3,871	\$15	\$3,886
31401 Code Enforcement	698.8	23.961%	\$111,680	(\$77,567)	\$34,113	\$136	\$34,249
41001 MH-Public Guardian	588.2	20.169%	\$94,004	-	\$94,004	\$115	\$94,119
42006 Animal Control Services	17.9	0.614%	\$2,861	(\$1,987)	\$874	\$3	\$877
40050-43001 RUHS - Medical Center	0.6	0.021%	\$96	(\$67)	\$29	-	\$29
40200-45001 Department of Waste Resources	6.9	0.237%	\$1,103	(\$766)	\$337	\$1	\$338
65730-51001 DPSS Administration	1,165.4	39.960%	\$186,250	(\$129,359)	\$56,891	\$227	\$57,118
47220-72004 EDA-Real Estate	59.5	2.040%	\$9,509	(\$6,605)	\$2,904	\$12	\$2,916
30100-72008 EDA-Capital Projects	2.5	0.086%	\$400	(\$278)	\$122	-	\$122
25400-931104 Regnl Parks & Open-Space Dist	8.4	0.288%	\$1,342	(\$932)	\$410	\$2	\$412
15100-947200 Flood Cont Dist Admin	7	0.240%	\$1,119	(\$777)	\$342	\$1	\$343
2nd Alloc Remains	-	-	-	-	-	\$2	\$2
Subtotals	2,916.4	100.000%	\$466,089	(\$250,295)	\$215,794	\$568	\$216,362
Direct Billed					\$250,295		\$250,295
Total Full Functional Cost					\$466,089		\$466,657

Allocation Basis: Hours billed per department

Date Printed: 6/21/2017

15001 County Counsel Schedule 7.7

Summary of Allocated Costs

	Attorney Legal	Paralegal
Department Total	Services	Legal Services
13001 Auditor-Controller \$16,560	\$16,560	-
11301 Human Resources \$131,631	\$131,631	-
73001 Purchasing \$38,417	\$38,417	-
72006 EDA Energy \$208	\$208	-
72007 EDA Parking \$5	\$5	-
Subtotal for CSD \$186,822	\$186,822	=
10001 Board of Supervisors \$374,129	\$373,696	\$433
10002 Assessment Appeals Board \$28,204	\$28,044	\$160
11029 Legislative-Admin Support \$17,639	\$16,293	\$1,347
37050-11034 Teeter Debt Service \$227	\$227	-
11038 EO Subfund Operations \$7,943	\$7,943	-
11041 Solar Program \$539	\$539	-
30700-11042 Cap Imp Prg-Capital Projects \$10	\$10	-
11044 Grand Jury Admin \$5,229	\$5,229	-
11050 Natl Pollutant Dschrg Elim Sys \$227	\$227	-
11099 Indigent Defense \$200	\$200	-
22050-11501 CFD Assessment Dist Admin \$374	\$374	-
12001 Assessor \$221,602	\$218,344	\$3,258
12002 County Clerk-Recorder \$40,546	\$40,546	-
14001 Treasurer-Tax Collector \$180,546	\$172,622	\$7,924
17001 Registrar of Voters \$72,931	\$72,931	-
21100-19001 AgencyAdministration \$531	\$531	-
21350-19002 HUD-CDBG Home Grants \$2,111	\$2,111	-
21550-19003 Workforce Development \$2,305	\$2,305	-
40600-19004 Housing Authority (County) \$9,704	\$8,828	\$877
21100-19005 Single Family Revenue Bond \$424	\$424	-

Date Printed: 6/21/2017

15001 County Counsel Schedule 7.7

Summary of Allocated Costs (continued)

		Attorney Legal	Paralegal
Department	Total	Services	Legal Services
21250-19006 Home Grant Program	\$935	\$935	-
21200-19007 EDA/County Free Library	\$115	\$115	-
60045-19009 Successor Agency to the RDA	\$4,967	\$4,967	-
19010 Economic Development	\$834	\$834	-
22100-19107 County Airports	\$5,533	\$5,533	-
22200-19201 Fair And National Date Fest	\$193	\$193	-
19301 Edward Dean Museum	\$34	\$34	-
20001 Emergency Management	\$2,036	\$483	\$1,553
22001 District Attorney	\$5,519	\$5,519	-
23001 Riv Co Dep of Child Supt Svcs	\$189	\$189	-
24001 Public Defender	\$3,353	\$3,353	-
25001 Sheriff Administration	\$222,214	\$221,998	\$216
25003 Sheriff Patrol	\$47	\$47	-
25004 Sheriff Corrections	\$4,033	\$4,033	-
25007 Ben Clark Training Center	\$216	\$216	-
25011 Sheriff -Public Administrator	\$1,233	\$1,233	-
26002 Probation	\$21,277	\$20,637	\$640
26007 Administration & Support	\$98	\$98	-
27002 Fire Protection	\$28,284	\$28,284	-
28001 Agricultural Commisioner	\$1,308	\$1,308	-
51215-29001 Local Agency Formation Comm	\$783	\$783	-
20200-31002 TLMA Administrative Services	\$170	\$170	-
20200-31003 Consolidated Counter Services	\$5	\$5	-
20250-31101 Building & Safety	\$1,512	\$840	\$671
31201 Planning	\$27,811	\$22,939	\$4,872
20000-31301 Transportation	\$20,610	\$16,724	\$3,886
20260-31302 Surveyor	\$476	\$476	-
22650-31308 TLMA ALUC	\$3,064	\$3,064	-
31401 Code Enforcement	\$87,286		\$34,249
41001 MH-Public Guardian	\$812,934		\$94,119
		ı	

Date Printed: 6/21/2017

15001 County Counsel Schedule 7.7

Summary of Allocated Costs (continued)

		Attorney Legal	Paralegal
Department	Total	Services	Legal Services
41002 RUHS- Behavioral Health Treatment	\$4	\$4	-
41004 MH Administration	\$69,115	\$69,115	-
41005 Mental Health Substance Abuse	\$296	\$296	-
42001 RUHS- Public Health	\$6,361	\$6,361	-
42004 Environmental Health	\$1,390	\$1,390	=
42006 Animal Control Services	\$5,550	\$4,673	\$877
40050-43001 RUHS - Medical Center	\$58,928	\$58,899	\$29
40200-45001 Department of Waste Resources	\$7,013	\$6,675	\$338
65730-51001 DPSS Administration	\$490,666	\$433,548	\$57,118
21050-52001 Local Initiative Admin DCA	\$906	\$906	=
21050-52002 DCA-Local Initiative Program	\$458	\$458	-
21450-53001 Office of Aging-Title III	\$9,693	\$9,693	-
54001 Veterans Services	\$654	\$654	-
47200-72002 EDA-Custodial Services	\$258	\$258	-
47210-72003 EDA-Maintenance Services	\$175	\$175	-
47220-72004 EDA-Real Estate	\$17,240	\$14,324	\$2,916
72005 EDA-Project Management	\$951	\$951	-
30100-72008 EDA-Capital Projects	\$14,181	\$14,060	\$122
45520-74006 RCIT Communications Solutions	\$89,401	\$89,401	· -
25400-931104 Regnl Parks & Open-Space Dist	\$5,500	\$5,087	\$412
25800-938001 RCCFC - Agency	\$1,919	\$1,919	· -
15100-947200 Flood Cont Dist Admin	\$15,017	\$14,674	\$343
900101-915301 Various CSAs	\$325	\$325	-
00 All Other	\$5,378	\$5,378	-
2nd Alloc Remains	\$2	-	\$2
Totals	\$3,210,694	\$2,994,332	\$216,362
Direct Billed	\$10,221,087	\$9,970,792	\$250,295
Total Full Functional Cost	\$13,431,781	\$12,965,124	\$466,657
Less Direct Billed	(\$10,221,087)	(\$9,970,792)	(\$250,295)
Less CSD Amounts	(\$186,822)	(\$186,822)	-
Total Receiving Department Allocation	\$3,023,873	\$2,807,511	\$216,362

Fiscal Year 2015/2016 Actual For Use In Year 2017/2018

Narratives

County of Riverside OMB A-87 Cost Allocation Plan

Date Printed: 6/21/2017

11301 Human Resources Schedule 8.1

The Human Resources department provides services to all county departments and districts governed by the Board of Supervisors. The department provides services from recruitment through employee separation to an assigned group of departments through eight Human Resource Service Teams. In addition, some departments have staff fully dedicated to their service needs and reimburse costs related to these positions. Costs related to overall human resources services such as classification and compensation, benefits, employee and labor relations and employee assistance are allocated to departments based on the average number of full-time employees per department supported.

The Human Resource Service Teams and cost centers are as follows:

HR General -Allocates Human Resources General based on the number of FTE's by department countywide.

Allocates Linking Opportunities through Innovation (LOI) Service Team costs based on average

LOI Srvs Team - number of full-time employees per department supported.

Allocates team costs based on average number of full-time employees per department

Justice Srvs Team - supported.

Allocates team costs based on average number of full-time employees per department

Admin Srvs Team - supported.

Social Services Srvs Allocates team costs based on average number of full-time employees per department

Team - supported.

Sheriff Coroner Srvs Allocates team costs based on average number of full-time employees per department

Team - supported.

Health Services Srvs Allocates team costs based on average number of full-time employees per department

Team - supported.

Mental Health Srvs Team Allocates team costs based on average number of full-time employees per department

supported.


Allocates Riverside University Health System (RUHS) Service Team costs based on average

RUHS Srvs Team - number of full-time employees per department supported.

HR Direct - Allocates Human Resources Direct cost directly to department supported.

Direct Bills HR - A function used to offset the direct bills for HR.

CGE Training - Not further allocated



Date Printed: 6/21/2017

11301 Human Resources Schedule 8.2

Revenue Reconciliation

					General	
Account	Account Description	Amount	Off the Top	Direct Billed	Government	Description
						Arbitration, Legal Notices, etc. passthrough
C/A	572800 Intra-Miscellaneous	\$1,239,251	-	-	\$1,239,251	unallow
C/A	572900 Intra-Personnel	\$12,980,635	-	\$12,978,576	\$2,059	Passthrough unallow
C/A	573500 Intra-Training	\$233,068	-	-	\$233,068	CGE Training Fee (exp+rev unallow)
	Total for C/A	\$14,452,954	-	\$12,978,576	\$1,474,378	
REV	774580 Fees Other Health	\$84,906	-	-	\$84,906	Outside agency unallowed
REV	777030 Personnel Services	\$5,931,533	-	\$5,079,130	\$852,403	Dental/Health Ins Admin Fee unallow
REV	777040 Training	\$73,273	-	-	\$73,273	CGE Training Fee (exp + rev) unallow
REV	777520 Reimbursement for Services	\$593,576	-	-		Arbitration, Legal notices, etc passthrough unallow
REV	777780 Subpoena Fees	\$964	-	-		Subpoena fees - unallowed
REV	778230 Interfnd - Personnel Serivce	\$796,812	-	\$796,812	-	
REV	778280 Interfnd - Reimb for Service	\$28,061	-	-	\$28,061	Arbitration, legal notices, etc. passthrough unallow
REV	778340 Interfnd - Training	\$32,000	-	-	\$32,000	CGE Training Fee (exp+rev) unallowed
REV	781220 Contr. & Donations	\$737,311	-	-		Contributions - unallowed
REV	781360 Other Misc. Rev.	\$147,017	-	-	\$147,017	Outside agency unallowed
REV	781440 Witness Jury Fees - Employees	\$15	-	-		Jury Fees unallowed
REV	790600 Contr. from Other County Funds	\$702,500	-	-	\$702,500	Contributions - unallowed
	Total for REV	\$9,127,968	-	\$5,875,942	\$3,252,026	

\$23,580,922	Total per Books	
(\$4,726,404)	Less General Government	
-	Less Off the Top	
(\$18,854,518)	Less Direct Billed	
-	Difference	



Date Printed: 6/21/2017

11301 Human Resources Schedule 8.3

Labor Distribution Summary

Staff Name	Salary	General Admin	HR General	LOI Srvs Team	Justice Srvs Team	Admin Srvs Team	Social Services Srvs Team	Sheriff Coroner Srvs Team
Aaron Cyr	\$60,631	-	\$60,631	-	-	-	-	-
Abi Martin	\$67,155	-	\$67,155	-	-	-	-	-
Adriana Molina	\$39,644	-	\$39,644	-	-	-	-	-
Alejandra Zeledon-Barilla	\$29	-	\$29	-	-	-	-	-
Alexis Narvaez	\$3,839	-	-	-	-	-	-	-
Alisa Lynch	\$82,355	-	\$82,355	-	-	-	-	-
Alisha Witt	\$38,860	-	\$38,860	-	-	-	-	-
Allison Hull	\$40,901	-	-	-	-	-	-	-
Alyssa Pettey	\$1,519	-	\$1,519	-	-	-	-	-
Amanda Ali	\$43,826	-	-	-	-	-	-	-
Amanda Vasquez	\$42,877	-	\$42,877	-	-	-	-	-
Amy Keller	\$13,881	-	\$13,881	-	-	-	-	-
Amy Onopas	\$108,247	-	\$108,247	-	-	-	-	-
Amy Trisdale	\$91,452	-	-	-	-	-	\$91,452	-
Anabel Mulhern	\$53,806	-	-	-	\$53,806	-	-	-
Andrea Evans	\$52,678	-	-	-	-	\$52,678	-	-
Angela Levinson	\$89,054	-	-	-	-	-	-	-
Angela Tavaglione	\$9,042	-	\$9,042	-	-	-	-	-
Angelica Bernabe	\$77,600	-	-	-	\$77,600	-	-	-
Anita Pacheco	\$49,708	-	-	-	-	-	-	-
Anna Juszczak	\$52,780	-	-	-	-	-	-	-
Anne Patten	\$68,516	-	\$68,516	-	-	-	-	-
Anthony McLemore	\$12,248	-	\$12,248	-	-	-	-	-
April Arias	\$41,776	-	\$41,776	-	-	-	-	-
April Palumbo	\$5,010	-	-	-	-	-	\$5,010	-
Ashley Fuller	\$3,473	-	\$3,473	-	-	-	-	-
Ashley Gomez	\$5,880	-	\$5,880	-	-	-	-	-



Date Printed: 6/21/2017

11301 Human Resources Schedule 8.3

Staff Name	Salary	General Admin	HR General	LOI Srvs Team	Justice Srvs Team	Admin Srvs Team	Social Services Srvs Team	Sheriff Coroner Srvs Team
Ashley Siegfried	\$65,401	-	-	-	-			-
Ashley Voegele	\$17,371	-	-	-	-		-	-
Beatris Ordaz	\$53,610	-	-	-	\$53,610		-	-
Beatriz Logan	\$11,479	-	\$11,479	-	-		-	-
Bedan Kamau	\$93,940	-	-	-	-		-	-
Benjamin Safara	\$4,009	-	\$4,009	-	-		-	-
Benz Andrew Eslava	\$17,182	-	-	-	-		-	\$17,182
Betty Foldenauer	\$54,978	-	\$54,978	-	-		-	-
Bich Nguyen	\$40,609	-	-	-	-		-	-
Brandon Lee	\$75,197	-	-	-	-			-
Brian Arcinas	\$41,910	-	-	-	\$41,910			-
Brianna Daudert	\$30,030	-	-	-	-			-
Bridget Bilderbach	\$25,033	-	\$25,033	-	-			-
Brinton Schulte	\$85,628	-	-	-	-			-
Brittany Kendrick	\$25,076	-	-	-	-			-
Brittany Roy	\$53,461	-	\$53,461	-	-			-
Brittney Mathis	\$22,454	-	-	\$22,454	-			-
Cameron Hacker	\$45,365	-	-	-	-		- \$45,365	-
Candice Montgomery	\$33,480	-	\$33,480	-	-			-
Carla Anderson	\$39,647	-	-	-	-			-
Carly Obenberger	\$73,351	-	-	-	-			-
Carmen Posey	\$77,163		-	-	-			-
Carrie Lapow	\$1,507		\$1,507	-	-	•	-	-
Cecilia Olivares	\$3,381		-	-	-	•	-	-
Chandi Kornegay	\$81,303		-	-	-	\$81,303	-	-
Chris Hoogerwerf	\$79,254		-	-	-	-		-
Christina Fabela	\$36,355		\$36,355	-	-			-
Christine Arbizo	\$10,829		-	-	-			-
Christine Orr	\$8,576		\$8,576	-	-			-
Claudrina Suazo	\$45,104	-	\$45,104	-	-			-

Date Printed: 6/21/2017

11301 Human Resources Schedule 8.3

Staff Name	Salary	General Admin	HR General	LOI Srvs Team	Justice Srvs Team	Admin Srvs Team	Social Services Srvs Team	Sheriff Coroner Srvs Team
Cleopatra Valencia	\$44,726	-	-	-	-	-	\$44,726	-
Clorissa Cacho	\$71,284	-	\$71,284	-	-	-	-	-
Colleen Tracy	\$69,400	-	-	-	-	-	-	-
Conrad Morris	\$50,512	-	-	-	-	-	-	\$50,512
Coral Quijada	\$83,223	-	-	-	-	-	-	\$83,223
Corina Laffond	\$64,408	-	\$64,408	-	-	-	-	-
Crystal Turner	\$1,033	-	-	-	-	-	-	-
Cynthia Laurenson	\$109,508	-	\$109,508	-	-	-	-	-
Cynthia Munoz	\$73,745	-	-	-	-	-	-	-
Cynthia Silva	\$41,885	-	-	-	-	\$41,885	-	-
Dajuan Sterling	\$49,859	-	\$49,859	-	-	-	-	-
Dana Webb	\$111,673	-	\$111,673	-	-	-	-	-
Daniela Ruiz	\$8,975	-	\$8,975	-	-	-	-	-
Danielle Martinez	\$35,335	-	\$35,335	-	-	-	-	-
David Paharik	\$15,748	-	-	-	-	\$15,748	-	-
David Williams	\$69,278	-	-	\$69,278	-	-	-	-
Dawn Viebach	\$26,776	-	\$26,776	-	-	-	-	-
Dayane Reyes-Johnson	\$74,101	-	-	-	-	-	-	-
Debby Bull	\$446	-	\$446	-	-	-	-	-
Debrah Phillips	\$4	-	-	-	-	-	-	-
Delia Lott	\$6,183	-	-	-	-	-	-	-
Denise Walker	\$139,794	-	-	-	-	-	-	-
Diana Gomez	\$55,354	-	-	\$55,354	-	-	-	-
Diane Rundles	\$105,469	-	\$105,469	-	-	-	-	-
Donald Bradburn	\$117,154	-	-	-	-	-	-	-
Ebelyn Skinner	\$92,915	-	-	-	-	-	-	-
Edgar Roldan	\$16,976	-	-	-	-	-	-	\$16,976
Elizabeth Jonas	\$121,053	-	-	-	-	\$121,053	-	-
Elsa Williamson	\$41,184	-	-	-	-	-	\$41,184	-
Erik Collier	\$101,159	-	-	\$101,159	-	-	-	-



Date Printed: 6/21/2017

11301 Human Resources Schedule 8.3

Jeffrey Denning \$6,105 -	Staff Name	Salary	General Admin	HR General	LOI Srvs Team	Justice Srvs Team	Admin Srvs Team	Social Services Srvs Team	Sheriff Coroner Srvs Team
Felipe Moscoso	Esther Johnson	\$44,389	-	\$44,389	-	-	-	-	-
Francine Gasparini	Felicitas Poole	\$86,752	-	-	-	-	-	-	-
Gary Soldan \$67,256 -	Felipe Moscoso	\$25,982	-	-	-	-	\$25,982	-	-
Gloria Castaneda \$88,063	Francine Gasparini	\$56,358	-	\$56,358	-	-	-	-	-
Guadalupe Lara \$40,217 \$40,217 \$ \$ \$ \$ \$ \$ \$ \$ \$ \$ \$ \$ \$ \$ \$ \$ \$ \$	Gary Soldan	\$67,256	-	\$67,256	-	-	-	-	-
Harold Jones \$71,550 \$71,550 \$ \$ \$ \$ \$ \$ \$ \$ \$	Gloria Castaneda	\$88,063	-	-	-	-	\$88,063	-	-
Helidi Tavaglione	Guadalupe Lara	\$40,217	1 -	\$40,217	-	-	-	-	-
Hermelinda Nicolas	Harold Jones	\$71,550	-	\$71,550	-	-	-	-	-
Irene Martinez	Heidi Tavaglione	\$901	-	\$901	-	-	-	-	-
Sabel Angulo	Hermelinda Nicolas	\$40,217	1 -	-	-	-	-	-	-
Jamie Miller \$10,387 - \$10,387 - <td>Irene Martinez</td> <td>\$47,138</td> <td>-</td> <td>-</td> <td>-</td> <td>-</td> <td>-</td> <td>-</td> <td>-</td>	Irene Martinez	\$47,138	-	-	-	-	-	-	-
Jamie Wickam \$111,550 - - - - - \$11 -	Isabel Angulo	\$43,941	-	\$43,941	-	-	-	-	-
Jeffrey Denning \$6,105 -	Jamie Miller	\$10,387	1 -	\$10,387	-	-	-	-	-
Jennifer Fuller \$176,033 -	Jamie Wickam	\$111,550	-	-	-	-	-	-	\$111,550
Jennifer Harper \$45,463 - - - - - \$45,463 Jennifer Sosa \$50,478 - - - - \$50,478 Jennifer Soto \$113,729 - \$113,729 - - - Jeremy Holforty \$80,634 - - - - - - Jessica Telles \$5,061 - - - - - - - - Jillaine Eastman \$40,104 -	Jeffrey Denning	\$6,105	-	-	-	-	-	-	-
Jennifer Sosa \$50,478 - - - - \$50,478 Jennifer Soto \$113,729 - \$113,729 - - - Jeremy Holforty \$80,634 - - - - - Jessica Telles \$5,061 - - - - - - Jillaine Eastman \$40,104 - - - - - - - Joel Theodore Legaspi \$59,297 - \$59,297 -	Jennifer Fuller	\$176,033	-	\$176,033	-	-	-	-	-
Jennifer Soto \$113,729 - \$113,729 -<	Jennifer Harper	\$45,463	-	-	-	-	-	\$45,463	-
Jeremy Holforty \$80,634 -	Jennifer Sosa	\$50,478	-	-	-	-	-	\$50,478	-
Jessica Telles \$5,061 -	Jennifer Soto	\$113,729	-	\$113,729	-	-	-	-	-
Jillaine Eastman \$40,104 - <td>Jeremy Holforty</td> <td>\$80,634</td> <td>-</td> <td>-</td> <td>-</td> <td>-</td> <td>-</td> <td>-</td> <td>-</td>	Jeremy Holforty	\$80,634	-	-	-	-	-	-	-
Joel Theodore Legaspi \$59,297 - \$59,297 -	Jessica Telles	\$5,061	-	-	-	-	-	-	-
Johanna Sandoval \$37,535 - \$37,535 -		\$40,104	-	-	-	-	-	-	-
Johanne Michel \$89,650 - \$89,650 -	Joel Theodore Legaspi			\$59,297	-	-	-	-	-
John Horspool \$96,810 - \$96,810 -<	Johanna Sandoval	\$37,535	-	\$37,535	-	-	-	-	-
John Mooney \$192,689 - \$192,689 -<	Johanne Michel	\$89,650	-	\$89,650	-	-	-	-	-
Julia Luna \$75,997 - - \$75,997 - <t< td=""><td>John Horspool</td><td>\$96,810</td><td>-</td><td>\$96,810</td><td>-</td><td>-</td><td>-</td><td>-</td><td>-</td></t<>	John Horspool	\$96,810	-	\$96,810	-	-	-	-	-
Julian Lee \$48,993	John Mooney	\$192,689	-	\$192,689	-	-	-	-	-
	Julia Luna	\$75,997	1 -	-	\$75,997	-	-	-	-
Kamie Bartkowski \$45,973 \$4	Julian Lee			-	-	-	-	-	-
	Kamie Bartkowski	\$45,973	-	-	-	-	-	-	\$45,973

Date Printed: 6/21/2017

11301 Human Resources Schedule 8.3

Staff Name	Salary	General Admin	HR General	LOI Srvs Team	Justice Srvs Team	Admin Srvs Team	Social Services Srvs Team	Sheriff Coroner Srvs Team
Kareem Gongora	\$30,211	-	\$30,211	-	-	-	-	-
Karen Resendez	\$119,315	-	-	-	\$119,315	-	-	-
Karla Medrano	\$52,911	-	-	-	-	\$52,911	-	-
Kathy Byrd	\$123,745	-	-	-	-	-	\$123,745	-
Kathy Hampton	\$88,089	-	-	-	-	-	-	-
Katovia Reeves	\$59,854	-	-	-	-	-	-	-
Kayla Romero	\$4,217	-	\$4,217	-	-	-	-	-
Kayleigh Boyd	\$27,096	-	-	-	-	-	-	-
Kelly Campbell	\$75,332	-	\$75,332	-	-	-	-	-
Kevin Cobb	\$63,562	-	-	-	-	\$63,562	-	-
Kevin Richard	\$24,136	-	-	-	-	-	-	\$24,136
Kevin Teagarden	\$4,657	-	\$4,657	-	-	-	-	-
Kimberly Darby	\$22,025	-	\$22,025	-	-	-	-	-
Kimette Hillary	\$45,376	-	-	-	-	-	-	-
Kira Williams	\$28,283	-	\$28,283	-	-	-	-	-
Laura Sanchez	\$56,551	-	-	-	-	-	\$56,551	-
Lauren Cummings	\$23,759	-	\$23,759	-	-	-	-	-
LaVon Morris	\$104,696	-	-	-	-	-	-	-
Leanne Cano	\$11,522	-	-	-	-	-	-	-
Leonard Wittrock	\$91,230	-	-	-	-	-	-	-
Leslie Reid	\$1,672	-	\$1,672	-	-	-	-	-
Letisia Jimenez	\$45,664	-	-	-	-	-	-	\$45,664
Lisa Davis-Wright	\$9,040	-	-	-	-	-	-	-
Lisa Oliver	\$11,121	-	\$11,121	-	-	-	-	-
Lisa Pina	\$100,688	-	\$100,688	-	-	-	-	-
Lisa Webbs	\$104,381	-	-	-	-	-	-	-
Lisette Jimenez	\$35,614	-	-	-	-	-	-	-
Lorelyn Broderick	\$24,852	-	-	-	-	-	-	-
Lori Rosas	\$41,996	-	-	-	-	-	-	-
Lucinda Meulenberg	\$64,254	-	-	-	-	-	-	-

Date Printed: 6/21/2017

11301 Human Resources Schedule 8.3

Marisela Campos \$52,586 -	Staff Name	Salary	General Admin	HR General	LOI Srvs Team	Justice Srvs Team	Admin Srvs Team	Social Services Srvs Team	Sheriff Coroner Srvs Team
Maneeya Pinyayatana \$89,131 - <td>Maha Hammoud</td> <td>\$65,463</td> <td>-</td> <td>\$65,463</td> <td>=</td> <td>=</td> <td>-</td> <td>-</td> <td>=</td>	Maha Hammoud	\$65,463	-	\$65,463	=	=	-	-	=
Marcus Toliver \$1,586 -	Mandeep Singh	\$123,199	-	=	=	=	=	-	-
Margie Arrington \$8,087 \$8,087 \$1 \$1 \$2 \$3 \$	Maneeya Pinyavatana	\$89,131	-	-	-	-	-	-	-
Maria Torres \$67,256 \$67,256 - <td>Marcus Toliver</td> <td>\$1,586</td> <td>-</td> <td>-</td> <td>-</td> <td>-</td> <td>-</td> <td>-</td> <td>-</td>	Marcus Toliver	\$1,586	-	-	-	-	-	-	-
Mariela Aguilar \$32,454	Margie Arrington	\$8,087	-	\$8,087	-	-	-	-	-
Marielena Sandoval \$52,519	Maria Torres	\$67,256	-	\$67,256	-	-	-	-	-
Marina Martinez \$32,208 -	Mariela Aguilar	\$32,454	-	-	-	-	-	-	-
Marisela Campos \$52,586 -	Marielena Sandoval	\$52,519	-	-	-	-	-	-	-
Marivel Mizell \$8,095 \$8,095 6 6 6 6 6 6 8 6 8 6 7 8 6 7 8 6 7 8 7 8 7 8 7 8 8 7 8 8 8 9 8 8 9 <td>Marina Martinez</td> <td>\$32,208</td> <td>-</td> <td>-</td> <td>-</td> <td>-</td> <td>-</td> <td>-</td> <td>\$32,208</td>	Marina Martinez	\$32,208	-	-	-	-	-	-	\$32,208
Marlene Gonzales \$46,538 -	Marisela Campos	\$52,586	-	-	-	-	-	-	-
Marni Fitzpatrick \$68,129 -	Marivel Mizell	\$8,095	-	\$8,095	-	-	-	-	-
Mary Costas \$5,819 - - - - \$5,819 - Mary White \$13,739 - - - - - Melissa Stuckey \$36,043 - - - - - - Michael Coringrato \$85,030 - - \$85,030 - - Michael Simpson \$117,947 - - \$88,460 - - - Michael Sisikin \$63,440 - - \$88,460 - - - - Michael Stock \$264,137 - \$264,137 - <t< td=""><td>Marlene Gonzales</td><td>\$46,538</td><td>-</td><td>\$46,538</td><td>-</td><td>-</td><td>-</td><td>-</td><td>-</td></t<>	Marlene Gonzales	\$46,538	-	\$46,538	-	-	-	-	-
Mary White \$13,739 - \$13,739 - - - - Melissa Stuckey \$36,043 -	Marni Fitzpatrick	\$68,129	-	-	-	-	-	-	-
Melissa Stuckey \$36,043 -	Mary Costas	\$5,819	-	=	-	-	\$5,819	-	=
Michael Coringrato \$85,030 - - \$85,030 - - Michael Simpson \$117,947 - - \$88,460 - - - Michael Sisikin \$63,440 - - - \$63,440 - - Michael Stock \$264,137 - \$264,137 - - - - - Monica Bettencourt \$67,923 -	Mary White	\$13,739	-	\$13,739	-	-	-	-	-
Michael Simpson \$117,947 - \$88,460 - - - Michael Sisikin \$63,440 - - \$63,440 - - Michael Stock \$264,137 - \$264,137 - - - Monica Bettencourt \$67,923 - - - - - - Monica Nemirovsky \$17,771 - \$17,771 - - - - - Monika Kirkland \$39,515 - \$39,515 - - - - - Nadia Flores \$2,359 - \$2,359 - </td <td>Melissa Stuckey</td> <td>\$36,043</td> <td>-</td> <td>-</td> <td>-</td> <td>-</td> <td>-</td> <td>-</td> <td>-</td>	Melissa Stuckey	\$36,043	-	-	-	-	-	-	-
Michael Sisikin \$63,440 - - \$63,440 - - \$63,440 - - - \$67,923 - \$264,137 -<	Michael Coringrato	\$85,030	-	-	-	\$85,030	-	-	-
Michael Stock \$264,137 - \$264,137 -	Michael Simpson	\$117,947	-	-	\$88,460	-	-	-	-
Monica Bettencourt \$67,923 - </td <td>Michael Sisikin</td> <td>\$63,440</td> <td>-</td> <td>-</td> <td>-</td> <td>\$63,440</td> <td>-</td> <td>-</td> <td>-</td>	Michael Sisikin	\$63,440	-	-	-	\$63,440	-	-	-
Monica Nemirovsky \$17,771 - \$17,771 - <t< td=""><td>Michael Stock</td><td>\$264,137</td><td>-</td><td>\$264,137</td><td>-</td><td>-</td><td>-</td><td>-</td><td>-</td></t<>	Michael Stock	\$264,137	-	\$264,137	-	-	-	-	-
Monika Kirkland \$39,515 - \$39,515 -	Monica Bettencourt	\$67,923	-	-	-	-	-	-	-
Nadia Flores \$2,359 - \$2,359 - <td>Monica Nemirovsky</td> <td>\$17,771</td> <td>-</td> <td>\$17,771</td> <td>-</td> <td>-</td> <td>-</td> <td>-</td> <td>-</td>	Monica Nemirovsky	\$17,771	-	\$17,771	-	-	-	-	-
Naomi Marin \$90,805 -	Monika Kirkland	\$39,515	-	\$39,515	-	-	-	-	-
Natasha Stephens \$3,484 -	Nadia Flores	\$2,359	-	\$2,359	-	-	-	-	-
Nereida Gomez \$38,040 - \$38,040 -<	Naomi Marin	\$90,805	-	-	-	-	-	-	-
Nicole Tardy \$18,821 - \$18,821 - </td <td>Natasha Stephens</td> <td>\$3,484</td> <td>-</td> <td>-</td> <td>-</td> <td>-</td> <td>-</td> <td>-</td> <td>-</td>	Natasha Stephens	\$3,484	-	-	-	-	-	-	-
Nicole Wade \$41,205	Nereida Gomez	\$38,040	-	\$38,040	-	-	-	-	-
	Nicole Tardy	\$18,821	-	\$18,821	-	-	-	-	-
Nikki Wyrick	Nicole Wade	\$41,205	-	-	-	-	-	-	\$41,205
	Nikki Wyrick	\$742	-	\$742	-	-	-	-	-

Date Printed: 6/21/2017

11301 Human Resources Schedule 8.3

Staff Name	Salary	General Admin	HR General	LOI Srvs Team	Justice Srvs Team	Admin Srvs Team	Social Services Srvs Team	Sheriff Coroner Srvs Team
Nora Verceles	\$97,806	-	\$97,806	-	-	-	-	-
Noraida Curren	\$100,508	-	-	-	-			-
Norrita Lyles	\$126	-	-	-	-			-
Otilia Monreal	\$1,456	-	-	-	-			-
Pamela Williams	\$52,641	-	-	-	-			-
Patricia Gillespie	\$22,447	-	-	-	-			-
Patricia Godoy	\$14,686	-	-	-	-			-
Patricia Padilla	\$67,222	-	-	-	-			-
Pawan Sethi	\$10,714	-	\$10,714	-	-			-
Petra Del Real	\$54,872	-	-	-	-			-
Pia Arceo	\$73,371	-	-	\$73,371	-			-
Qiana Ridley	\$72,069	-	-	-	-			-
Rachel Scott-Brace	\$51,045	-	-	-	-			-
Rachell Rivers	\$2,307	-	-	-	-			-
Raquel Ceniceros	\$25,737	-	-	-	-			-
Rebecca Chavez	\$50,716	-	\$50,716	-	-			-
Ricardo Gomez Valencia	\$7,551	-	-	-	-			-
Robert Allspaw	\$20,117	-	-	-	-			-
Robert Taylor III	\$96,563	-	-	-	-			-
Robin Downs	\$145,619	-	\$145,619	-	-			-
Rosa Ayala	\$40,684	-	-	-	-			-
Rosa Nuno	\$79,791	-	\$79,791	-	-			-
Rosalia Morse	\$50,262	-	-	-	-		- \$50,262	-
Rosalina Tamallo	\$53,919	-	\$53,919	-	-			-
Rose Rouille	\$107,553	-	-	-	-			-
Ruth Dunham-Mendoza	\$35,892	-	\$35,892	-	-			-
Sandra Norris	\$28,829	-	\$28,829	-	-			-
Sarah Franco	\$125,539	-	-	-	-			-
Sarah Grace Gascon	\$32,427	-	-	-	-			-
Sergio Pena	\$57,512	-	-	-	-			-

Date Printed: 6/21/2017

11301 Human Resources Schedule 8.3

Staff Name	Salary	General Admin	HR General	LOI Srvs Team	Justice Srvs Team	Admin Srvs Team	Social Services Srvs Team	Sheriff Coroner Srvs Team
Shannon Mohr	\$24,865	-	-	\$24,865	-			=
Shannon Rios	\$23,146	-	-	-	-	-	- -	-
Shelly Morales	\$56,551	-	\$56,551	-	-	-	- -	-
Sherri Durbin	\$29,553	-	-	-	-	-	- -	-
Sheryl Melendrez-Pullem	\$38,797	-	-	-	-	-	- -	-
Shondi Lee	\$105,641	-	\$105,641	-	-	-	- -	-
Sihay Tran	\$69,279	-	-	-	-	-	- -	-
Silvia Trammell	\$56,007	-	-	\$56,007	-	-	- -	-
Sonia Moreno	\$71,280	-	\$71,280	-	-	-	- -	-
Stacey Beale	\$137,286	-	\$137,286	-	-			-
Stephen Hill	\$37,954	-	-	-	-			\$37,954
Tammi Turner	-	_	-	-	-			-
Tammy Hodge	\$57,191	-	-	-	-			-
Tammy Johnson	\$57,262	-	\$57,262	-	-			-
Tammy Nester	\$21,209	-	-	-	-			-
Tanganyika Carlos	\$47,420	-	\$47,420	-	-			-
Tania Leventakis	\$49,938	-	-	-	-			-
Terry Wade	\$104,381	-	-	-	-			-
Theresa Tijerina	\$69,165	-	\$69,165	-	-			-
Tiffany Shannon	\$3,165	-	\$3,165	-	-			-
Tiffany-Angel Ruiz	\$23,704	-	-	-	-			-
Tracy Medrano	\$8,584	-	-	-	-			-
Valerie Roque	\$50,658	-	\$50,658	-	-			-
Valorie Piper	\$3,828	-	-	-	-			-
Veronica Arnold	\$81,126		-	-	-			-
Veronica Garcia	\$54,619	-	-	-	-			-
Veronica Pinkett-Veal	\$122,510	-	-	-	-			-
Victor Soto-Marquez	\$74,793	-	-	-	-		- \$74,793	-
Victoria Santos	\$35,537	-	\$35,537	-	-			-
Vivian Nunez	\$108,324	-	\$108,324	-	-			-

Date Printed: 6/21/2017

11301 Human Resources Schedule 8.3

Staff Name	Salary	General Admin	HR General	LOI Srvs Team	Justice Srvs Team	Admin Srvs Team	Social Services Srvs Team	Sheriff Coroner Srvs Team
Wandra Gibson	\$55,868	-	\$55,868	-	-	-	- <u>-</u>	-
William Jones	\$33,283	-	\$33,283	-	-			-
William Marin	\$70,611	-	\$70,611	-	-			-
Yaneth Fierros	\$39,712	-	-	-	-			-
Yvette Marquez	\$56,551	-	=	-	-		- \$56,551	-
Total	\$12,617,586	-	\$4,852,455	\$566,945	\$494,711	\$549,004	\$685,580	\$506,583
Total Percentage	100.000%	-	38.458%	4.493%	3.921%	4.351%	5.434%	4.015%

Date Printed: 6/21/2017

11301 Human Resources Schedule 8.3

Staff Name	Salary	Health Services Srvs Team	Mental Health Srvs Team	RUHS Srvs Team	HR Direct	Direct Bills HR	CGE Training
Aaron Cyr	\$60,631	=	-	=	-	-	=
Abi Martin	\$67,155	-	-	-	-	-	-
Adriana Molina	\$39,644		-	-	-	-	-
Alejandra Zeledon-Barilla	\$29	-	-	-	-	-	-
Alexis Narvaez	\$3,839	-	\$3,839	-	-	-	-
Alisa Lynch	\$82,355	-	-	-	-	-	-
Alisha Witt	\$38,860	-	-	-	-	-	-
Allison Hull	\$40,901	-	-	-	\$40,901	-	-
Alyssa Pettey	\$1,519	-	-	-	-	-	-
Amanda Ali	\$43,826	-	-	-	\$43,826	-	-
Amanda Vasquez	\$42,877	-	-	-	-	-	-
Amy Keller	\$13,881	-	-	-	-	-	-
Amy Onopas	\$108,247	-	-	-	-	-	-
Amy Trisdale	\$91,452	-	-	-	-	-	-
Anabel Mulhern	\$53,806	-	-	-	-	-	-
Andrea Evans	\$52,678	-	-	-	-	-	-
Angela Levinson	\$89,054	-	-	-	\$89,054	-	-
Angela Tavaglione	\$9,042	-	-	-	-	-	-
Angelica Bernabe	\$77,600	-	-	-	-	-	-
Anita Pacheco	\$49,708	-	-	-	-	-	\$49,708
Anna Juszczak	\$52,780	-	-	-	\$52,780	-	-
Anne Patten	\$68,516	-	-	-	-	-	-
Anthony McLemore	\$12,248	-	-	-	-	-	-
April Arias	\$41,776	-	-	-	-	-	-
April Palumbo	\$5,010	-	-	=	-	-	=
Ashley Fuller	\$3,473	-	-	-	-	-	-
Ashley Gomez	\$5,880	-	-	-	-	-	-

Date Printed: 6/21/2017

11301 Human Resources Schedule 8.3

	Health Services Srvs	Mental Health	RUHS Srvs			
Staff Name Salary	Team	Srvs Team	Team	HR Direct	Direct Bills HR	CGE Training
Ashley Siegfried \$65,401	-	-	\$65,401	_	-	-
Ashley Voegele \$17,371	-	\$17,371	-	-	-	-
Beatris Ordaz \$53,610	-	-	-	-	-	-
Beatriz Logan \$11,479	-	-	-	-	-	-
Bedan Kamau \$93,940	-	-	-	-	-	\$93,940
Benjamin Safara \$4,009	-	-	-	-	-	-
Benz Andrew Eslava \$17,182	-	-	-	-	-	-
Betty Foldenauer \$54,978	-	-	-	-	-	-
Bich Nguyen \$40,609	-	\$40,609	-	-	-	-
Brandon Lee \$75,197	-	-	-	\$75,197	-	-
Brian Arcinas \$41,910	-	-	-	-	-	-
Brianna Daudert \$30,030	-	-	-	\$30,030	-	-
Bridget Bilderbach \$25,033	-	-	-	-	-	-
Brinton Schulte \$85,628	-	-	-	\$85,628	-	-
Brittany Kendrick \$25,076	-	-	-	\$25,076	-	-
Brittany Roy \$53,461	-	-	-	-	-	-
Brittney Mathis \$22,454	-	-	-	-	-	-
Cameron Hacker \$45,365	-	-	-	-	-	-
Candice Montgomery \$33,480	-	-	-	-	-	-
Carla Anderson \$39,647	-	-	\$39,647	-	-	-
Carly Obenberger \$73,351	-	-	\$73,351	-	-	-
Carmen Posey \$77,163	-	-	-	\$77,163	-	-
Carrie Lapow \$1,507	-	-	-	-	-	-
Cecilia Olivares \$3,381	-	-	\$3,381	-	-	-
Chandi Kornegay \$81,303	-	-	-	-	-	-
Chris Hoogerwerf \$79,254	-	-	\$79,254	-	-	-
Christina Fabela \$36,355	-	-	-	-	-	-
Christine Arbizo \$10,829	\$10,829	-	-	-	-	-
Christine Orr \$8,576	-	-	-	-	-	-
Claudrina Suazo \$45,104	-	-	-	-	-	-

Date Printed: 6/21/2017

11301 Human Resources Schedule 8.3

Staff Name	Salary	Health Services Srvs Team	Mental Health Srvs Team	RUHS Srvs Team	HR Direct	Direct Bills HR	CGE Training
Cleopatra Valencia	\$44,726	-	-	-	-	-	-
Clorissa Cacho	\$71,284	-	-	-	-	-	-
Colleen Tracy	\$69,400	-	-	-	\$69,400	-	-
Conrad Morris	\$50,512	-	-	-	-	-	-
Coral Quijada	\$83,223	-	-	-	-	-	-
Corina Laffond	\$64,408	-	-	-	-	-	-
Crystal Turner	\$1,033	-	-	\$1,033	-	-	-
Cynthia Laurenson	\$109,508	-	-	-	-	-	-
Cynthia Munoz	\$73,745	-	-	-	\$73,745	-	-
Cynthia Silva	\$41,885	-	-	-	-	-	-
Dajuan Sterling	\$49,859	-	-	-	-	-	-
Dana Webb	\$111,673	-	-	-	-	-	-
Daniela Ruiz	\$8,975	-	-	-	-	-	-
Danielle Martinez	\$35,335	-	-	-	-	-	-
David Paharik	\$15,748	-	-	-	-	-	-
David Williams	\$69,278	-	-	-	-	-	-
Dawn Viebach	\$26,776	-	-	-	-	-	-
Dayane Reyes-Johnson	\$74,101	-	-	-	\$74,101	-	-
Debby Bull	\$446	-	-	-	-	-	-
Debrah Phillips	\$4	-	\$4	-	-	-	-
Delia Lott	\$6,183	-	\$6,183	-	-	-	-
Denise Walker	\$139,794	-	-	-	-	-	\$139,794
Diana Gomez	\$55,354	-	-	-	-	-	-
Diane Rundles	\$105,469	-	-	-	-	-	-
Donald Bradburn	\$117,154	-	-	\$117,154	-	-	-
Ebelyn Skinner	\$92,915	-	-	-	\$92,915	-	-
Edgar Roldan	\$16,976	-	-	-	-	-	-
Elizabeth Jonas	\$121,053	-	-	-	-	-	-
Elsa Williamson	\$41,184	-	-	-	-	-	-
Erik Collier	\$101,159	-	-	-	-	-	-



Date Printed: 6/21/2017

11301 Human Resources Schedule 8.3

Staff Name	Salary	Health Services Srvs Team	Mental Health Srvs Team	RUHS Srvs Team	HR Direct	Direct Bills HR	CGE Training
Esther Johnson	\$44,389		=	-	-	-	=
Felicitas Poole	\$86,752		-	-	\$86,752	-	=
Felipe Moscoso	\$25,982		-	-	-	-	=
Francine Gasparini	\$56,358		-	-	-	-	-
Gary Soldan	\$67,256	-	-	-	-	-	-
Gloria Castaneda	\$88,063	-	-	-	-	-	-
Guadalupe Lara	\$40,217	-	-	-	-	-	-
Harold Jones	\$71,550	-	-	-	-	-	-
Heidi Tavaglione	\$901	-	-	-	-	-	-
Hermelinda Nicolas	\$40,217	-	\$40,217	-	-	-	-
Irene Martinez	\$47,138	-	-	-	\$47,138	-	-
Isabel Angulo	\$43,941	-	-	-	-	-	-
Jamie Miller	\$10,387	-	-	-	-	-	-
Jamie Wickam	\$111,550	-	-	-	-	-	-
Jeffrey Denning	\$6,105	-	-	-	-	-	\$6,105
Jennifer Fuller	\$176,033	-	-	-	-	-	-
Jennifer Harper	\$45,463	-	-	-	-	-	-
Jennifer Sosa	\$50,478	-	-	-	-	-	-
Jennifer Soto	\$113,729	-	-	-	-	-	-
Jeremy Holforty	\$80,634	-	-	-	\$80,634	-	-
Jessica Telles	\$5,061	-	-	\$5,061	-	-	-
Jillaine Eastman	\$40,104	-	-	-	\$40,104	-	-
Joel Theodore Legaspi	\$59,297	-	-	-	-	-	-
Johanna Sandoval	\$37,535	-	-	-	-	-	-
Johanne Michel	\$89,650	-	-	-	-	-	-
John Horspool	\$96,810	-	-	-	-	-	-
John Mooney	\$192,689	-	-	-	=	-	=
Julia Luna	\$75,997	-	-	-	-	-	-
Julian Lee	\$48,993	\$48,993	-	-	-	-	-
Kamie Bartkowski	\$45,973	-	-	-	-	-	-

Date Printed: 6/21/2017

11301 Human Resources Schedule 8.3

Staff Name	Salary	Health Services Srvs Team	Mental Health Srvs Team	RUHS Srvs Team	HR Direct	Direct Bills HR	CGE Training
Kareem Gongora	\$30,211	-	=	=	-	-	-
Karen Resendez	\$119,315	-	-	-	-	-	-
Karla Medrano	\$52,911	-	-	-	-	-	-
Kathy Byrd	\$123,745		-	-	-	-	-
Kathy Hampton	\$88,089		-	-	\$88,089	-	-
Katovia Reeves	\$59,854		-	-	-	-	-
Kayla Romero	\$4,217		-	-	-	-	-
Kayleigh Boyd	\$27,096		-	-	-	-	-
Kelly Campbell	\$75,332		-	-	-	-	-
Kevin Cobb	\$63,562	-	-	-	-	-	-
Kevin Richard	\$24,136		-	-	-	-	-
Kevin Teagarden	\$4,657		-	-	-	-	-
Kimberly Darby	\$22,025		-	-	-	-	-
Kimette Hillary	\$45,376	-	-	\$45,376	-	-	-
Kira Williams	\$28,283	-	-	-	-	-	-
Laura Sanchez	\$56,551	-	-	-	-	-	-
Lauren Cummings	\$23,759	-	-	-	-	-	-
LaVon Morris	\$104,696	-	-	\$104,696	-	-	-
Leanne Cano	\$11,522	-	-	\$11,522	-	-	-
Leonard Wittrock	\$91,230	-	-	-	-	-	\$91,230
Leslie Reid	\$1,672	-	-	-	-	-	-
Letisia Jimenez	\$45,664	-	-	-	-	-	-
Lisa Davis-Wright	\$9,040	-	-	\$9,040	-	-	-
Lisa Oliver	\$11,121	-	-	-	-	-	-
Lisa Pina	\$100,688	-	-	-	-	-	-
Lisa Webbs	\$104,381	-	-	-	\$104,381	-	-
Lisette Jimenez	\$35,614	-	-	\$35,614	-	-	-
Lorelyn Broderick	\$24,852	-	\$24,852	-	-	-	-
Lori Rosas	\$41,996	-	\$41,996	-	-	-	-
Lucinda Meulenberg	\$64,254	-	-	-	\$64,254	-	-

Date Printed: 6/21/2017

11301 Human Resources Schedule 8.3

Staff Name Salary		Health Services Srvs Team	Mental Health Srvs Team	RUHS Srvs Team	HR Direct	Direct Bills HR	CGE Training
Maha Hammoud	\$65,463	-	-	-	-	-	-
Mandeep Singh	\$123,199	-	\$123,199	-	-	-	-
Maneeya Pinyavatana	\$89,131		-	-	\$89,131	-	-
Marcus Toliver	\$1,586		-	\$1,586	-	-	-
Margie Arrington	\$8,087	-	-	-	-	-	-
Maria Torres	\$67,256	-	-	-	-	-	-
Mariela Aguilar	\$32,454	-	-	-	\$32,454	-	-
Marielena Sandoval	\$52,519	-	-	-	\$52,519	-	-
Marina Martinez	\$32,208	-	-	-	-	-	-
Marisela Campos	\$52,586	-	-	\$52,586	-	-	-
Marivel Mizell	\$8,095	-	-	-	-	-	-
Marlene Gonzales	\$46,538	-	-	-	-	-	-
Marni Fitzpatrick	\$68,129	-	\$68,129	-	-	-	-
Mary Costas	\$5,819	-	-	-	-	-	-
Mary White	\$13,739	-	-	-	-	-	-
Melissa Stuckey	\$36,043	-	-	-	\$36,043	-	-
Michael Coringrato	\$85,030	-	-	-	-	-	-
Michael Simpson	\$117,947	-	-	-	\$29,487	-	-
Michael Sisikin	\$63,440	-	-	-	-	-	-
Michael Stock	\$264,137	-	-	-	-	-	-
Monica Bettencourt	\$67,923	-	-	-	\$67,923	-	-
Monica Nemirovsky	\$17,771	-	-	-	-	-	-
Monika Kirkland	\$39,515	-	-	-	-	-	-
Nadia Flores	\$2,359	-	-	-	-	-	-
Naomi Marin	\$90,805	\$90,805	-	-	-	-	-
Natasha Stephens	\$3,484	-	\$3,484	-	-	-	-
Nereida Gomez	\$38,040	-	-	-	-	-	-
Nicole Tardy	\$18,821	-	-	-	-	-	-
Nicole Wade	\$41,205	-	-	-	-	-	-
Nikki Wyrick	\$742	-	-	-	-	-	-

Date Printed: 6/21/2017

11301 Human Resources Schedule 8.3

Staff Name Salary		Health Services Srvs Team	Mental Health Srvs Team	RUHS Srvs Team	HR Direct	Direct Bills HR	CGE Training
Nora Verceles	\$97,806		-	-	-	-	-
Noraida Curren	\$100,508	-	-	-	\$100,508	-	=
Norrita Lyles	\$126		-	\$126	-	-	=
Otilia Monreal	\$1,456	-	-	\$1,456	-	-	=
Pamela Williams	\$52,641	-	-	-	\$52,641	-	-
Patricia Gillespie	\$22,447	-	-	\$22,447	-	-	-
Patricia Godoy	\$14,686	\$14,686	-	-	-	-	-
Patricia Padilla	\$67,222	-	-	-	\$67,222	-	-
Pawan Sethi	\$10,714	-	-	-	-	-	-
Petra Del Real	\$54,872	\$54,872	-	-	-	-	-
Pia Arceo	\$73,371	-	-	-	-	-	-
Qiana Ridley	\$72,069	-	-	\$72,069	-	-	-
Rachel Scott-Brace	\$51,045	-	-	-	\$51,045	-	-
Rachell Rivers	\$2,307	\$2,307	-	-	-	-	-
Raquel Ceniceros	\$25,737	\$25,737	-	-	-	-	-
Rebecca Chavez	\$50,716	-	-	-	-	-	-
Ricardo Gomez Valencia	\$7,551	-	-	\$7,551	-	-	-
Robert Allspaw	\$20,117	-	\$20,117	-	-	-	-
Robert Taylor III	\$96,563	-	-	-	\$96,563	-	-
Robin Downs	\$145,619	-	-	-	-	-	-
Rosa Ayala	\$40,684	-	-	-	\$40,684	-	-
Rosa Nuno	\$79,791	-	-	-	-	-	-
Rosalia Morse	\$50,262	-	-	-	-	-	-
Rosalina Tamallo	\$53,919	-	-	-	-	-	-
Rose Rouille	\$107,553	-	-	\$107,553	-	-	-
Ruth Dunham-Mendoza	\$35,892	-	-	-	-	-	-
Sandra Norris	\$28,829	-	-	-	-	-	-
Sarah Franco	\$125,539	-	\$125,539	-	-	-	-
Sarah Grace Gascon	\$32,427	-	-	-	\$32,427	-	-
Sergio Pena	\$57,512	-	-	-	\$57,512	-	-

Date Printed: 6/21/2017

11301 Human Resources Schedule 8.3

Ota W Name	Health Services Srvs	Mental Health	RUHS Srvs	UD Dine of	Direct Bills LID	COE Training
Staff Name Salary Shannon Mohr \$24,868	Team -	Srvs Team	Team _	HR Direct	Direct Bills HR	CGE Training
Shannon Rios \$23,140		\$23,146	_	_	_	_
Shelly Morales \$56,55		Ψ23,140	_	_	_	_
Sherri Durbin \$29,55		_	_	_	_	_
Sheryl Melendrez-Pullem \$38,79		_	_	\$38,797	_	_
Shondi Lee \$105,64		_	_	φοσ,7 σ 7	_	_
Sihay Tran \$69,279		_	_	\$69,279	_	_
Silvia Trammell \$56,00		_	_	Ψ00,270	_	_
Sonia Moreno \$71,280		_	_	_	_	_
Stacey Beale \$137,280		_	_	_	_	_
Stephen Hill \$37,954		_	_	_	_	_
Tammi Turner		-	_	_	-	_
Tammy Hodge \$57,19	۔ ا	-	_	\$57,191	-	-
Tammy Johnson \$57,262		-	-	-	-	-
Tammy Nester \$21,209		-	-	\$21,209	-	-
Tanganyika Carlos \$47,420		-	-	-	-	-
Tania Leventakis \$49,938		-	-	\$49,938	-	-
Terry Wade \$104,38		-	-	\$104,381	-	-
Theresa Tijerina \$69,169		-	=	· · · · -	-	-
Tiffany Shannon \$3,16		-	-	-	-	-
Tiffany-Angel Ruiz \$23,704		-	-	-	-	\$23,704
Tracy Medrano \$8,584	-	-	-	-	-	\$8,584
Valerie Roque \$50,656	-	-	-	-	-	-
Valorie Piper \$3,828	-	-	\$3,828	-	-	-
Veronica Arnold \$81,126	-	-	\$81,126	-	-	-
Veronica Garcia \$54,619	-	-	\$54,619	-	-	-
Veronica Pinkett-Veal \$122,510	\$122,510	-	-	-	-	-
Victor Soto-Marquez \$74,793	-	-	-	-	-	-
Victoria Santos \$35,53	7 -	-	-	-	-	-
Vivian Nunez \$108,324	-	-	-	-	-	-

Date Printed: 6/21/2017

11301 Human Resources Schedule 8.3

		Health Services Srvs	Mental Health	RUHS Srvs			
Staff Name	Salary	Team	Srvs Team	Team	HR Direct	Direct Bills HR	CGE Training
Wandra Gibson	\$55,868	-	-	-			
William Jones	\$33,283	-	-	-			=
William Marin	\$70,611	-	-	-			-
Yaneth Fierros	\$39,712	-	-	\$39,712			-
Yvette Marquez	\$56,551	-	-	-			-
Total	\$12,617,586	\$487,242	\$538,685	\$1,035,189	\$2,488,122	-	\$413,065
Total Percentage	100.000%	3.862%	4.269%	8.204%	19.719%	-	3.274%

Date Printed: 6/21/2017

11301 Human Resources Schedule 8.4

Schedule of costs to be allocated

		Amount	General & Admin	HR General	LOI Srvs Team	Justice Srvs Team	Admin Srvs Team	Social Services Srvs Team	Sheriff Coroner Srvs Team
	Total %		-	38.458%	4.493%	3.921%	4.351%	5.434%	4.015%
Wages and Benefits									
Salaries		\$12,703,935	-	\$4,885,664	\$570,826	\$498,096	\$552,761	\$690,271	\$510,050
Benefits		\$5,509,775	-	\$2,118,942	\$247,571	\$216,027	\$239,736	\$299,375	\$221,212
Wages and Benefits Subtotal	_	\$18,213,710	-	\$7,004,606	\$818,396	\$714,123	\$792,497	\$989,646	\$731,262
Services and Supplies	Dist	ĺ							
525060 Medical Exam Physicals	DISA	\$7,251	-	-	-	-	-	-	-
525480 Arbitration Services	DISA	\$1,124,508	-	-	-	-	-	-	-
526410 Legally Required Notices	DISA	\$15,296	-	-	-	-	-	-	-
526420 Advertising	DISA	\$33,185	-	-	-	-	-	-	-
527860 Training Materials	PROP	\$480,549	-	-	-	-	-	-	-
528120 Board/Comm Exp	DISA	\$13,202	-	-	-	-	-	-	-
Other Services & Supplies	SAL	\$3,474,097	-	\$1,336,064	\$156,102	\$136,212	\$151,162	\$188,766	\$139,481
537080 Interfnd Exp Misc	SAL	\$85,983	-	\$33,067	\$3,863	\$3,371	\$3,741	\$4,672	\$3,452
537260 Interfnd Exp GIS	SAL	\$11,356	-	\$4,367	\$510	\$445	\$494	\$617	\$456
Equipment - Computer	SAL	\$15,676	-	\$6,029	\$704	\$615	\$682	\$852	\$629
Contrib to Other County Fnd	DISA	\$314,285	-	-	-	-	-	-	-
572800 Intra Misc	DISA	(\$1,239,251)	-	-	-	-	-	-	-
572900 Intra Personnel	DISA	(\$12,980,636)	-	-	-	-	-	-	-
573500 Intra Training	DISA	(\$233,068)	-	-	-	-	-	-	-
Services and Supplies Subtotal	_ _	(\$8,877,567)	-	\$1,379,527	\$161,180	\$140,644	\$156,079	\$194,906	\$144,019
Cost Adjustments		1							
525060 Medical Exam Physicals		(\$7,251)	-	-	-	-	-	-	-
525480 Arbitration Services		(\$1,124,508)	-	-	-	-	-	-	-
526410 Legally Required Notices		(\$15,296)	-	-	-	-	-	-	-

Date Printed: 6/21/2017

11301 Human Resources Schedule 8.4

Schedule of costs to be allocated (continued)

		General &			Justice Srvs	Admin Srvs	Social Services Srvs	Sheriff Coroner Srvs
	Amount	Admin	HR General	LOI Srvs Team	Team	Team	Team	Team
526420 Advertising	(\$33,185)	-			-	-	-	<u>-</u>
528120 Board/Comm Exp	(\$13,202)	=			-	-	=	-
Contrib to Other County Fnd	(\$314,285)	=			-	-	=	-
572800 Intra Misc	\$1,239,251	-			-	-	-	-
572900 Intra Personnel	\$12,980,636	-			-	-	-	-
573500 Intra Training	\$233,068	=			-	-	=	-
Cost Adjustments Subtotal	\$12,945,228	-			-	-	_	-
Reallocate Admin	1	-			-	-	-	-
Functional Costs	\$22,281,371	-	\$8,384,133	3 \$979,576	\$854,767	\$948,576	\$1,184,552	\$875,281

Date Printed: 6/21/2017

11301 Human Resources Schedule 8.4

Schedule of costs to be allocated (continued)

		Amount	Health Services Srvs Team	Mental Health Srvs Team	RUHS Srvs Team	HR Direct	Direct Bills HR	CGE Training	
	Total %		3.862%	4.269%	8.204%	19.719%	-	3.274%	
Wages and Benefits									
Salaries		\$12,703,935	\$490,577	\$542,373	\$1,042,275	\$2,505,150	-	\$415,893	
Benefits		\$5,509,775	\$212,766	\$235,230	\$452,041	\$1,086,499	-	\$180,375	
Wages and Benefits Subtotal	_	\$18,213,710	\$703,344	\$777,603	\$1,494,316	\$3,591,649	-	\$596,268	
Services and Supplies	Dist								
525060 Medical Exam Physicals	DISA	\$7,251	-	-	-	-	-	-	
525480 Arbitration Services	DISA	\$1,124,508	-	-	-	-	-	-	
526410 Legally Required Notices	DISA	\$15,296	-	-	-	-	-	-	
526420 Advertising	DISA	\$33,185	-	-	-	-	-	-	
527860 Training Materials	PROP	\$480,549	-	-	-	-	-	\$480,549	
528120 Board/Comm Exp	DISA	\$13,202	-	-	-	-	-	-	
Other Services & Supplies	SAL	\$3,474,097	\$134,156	\$148,321	\$285,027	\$685,074	-	\$113,733	
537080 Interfnd Exp Misc	SAL	\$85,983	\$3,320	\$3,671	\$7,054	\$16,955	-	\$2,815	
537260 Interfnd Exp GIS	SAL	\$11,356	\$439	\$485	\$932	\$2,239	-	\$372	
Equipment - Computer	SAL	\$15,676	\$605	\$669	\$1,286	\$3,091	-	\$513	
Contrib to Other County Fnd	DISA	\$314,285	-	-	-	-	-	-	
572800 Intra Misc	DISA	(\$1,239,251)	-	-	-	-	-	-	
572900 Intra Personnel	DISA	(\$12,980,636)	-	-	-	-	-	-	
573500 Intra Training	DISA	(\$233,068)	-	-	-	-	-	-	
Services and Supplies Subtotal	_ _	(\$8,877,567)	\$138,520	\$153,146	\$294,299	\$707,360	-	\$597,981	
Cost Adjustments									
525060 Medical Exam Physicals		(\$7,251)	-	-	-	-	-	-	
525480 Arbitration Services		(\$1,124,508)	-	-	-	-	-	-	
526410 Legally Required Notices		(\$15,296)	-	-	-	-	-	-	



Date Printed: 6/21/2017

11301 Human Resources Schedule 8.4

Schedule of costs to be allocated (continued)

		Health Services Srvs	Mental Health	RUHS Srvs				
	Amount	Team	Srvs Team	Team	HR Direct	Direct Bills HR	CGE Training	
526420 Advertising	(\$33,185)	-	-	-			-	
528120 Board/Comm Exp	(\$13,202)	-	-	-			=	
Contrib to Other County Fnd	(\$314,285)	-	-	-			-	
572800 Intra Misc	\$1,239,251	-	-	-			-	
572900 Intra Personnel	\$12,980,636	-	-	-			-	
573500 Intra Training	\$233,068	-	-	-			-	
Cost Adjustments Subtotal	\$12,945,228	-	-	-			-	
Reallocate Admin		-	-	-			-	
Functional Costs	\$22,281,371	\$841,864	\$930,748	\$1,788,615	\$4,299,00	9 -	\$1,194,249	



Date Printed: 6/21/2017

11301 Human Resources Schedule 8.5

Service to Service Costs

		Second			Justice Srvs	Admin Srvs	Social Services Srvs	Sheriff Coroner Srvs
Department	First Incoming	Incoming	HR General	LOI Srvs Team	Team	Team	Team	Team
1 Building Depreciation	\$162,235	-	\$62,392	\$7,290	\$6,361	\$7,059	\$8,815	\$6,514
2 Equipment Depreciation	\$1,306	-	\$502	\$59	\$51	\$57	\$71	\$52
11001 County Executive Office	\$27,155	-	\$10,443	\$1,220	\$1,065	\$1,182	\$1,475	\$1,090
11001 County Executive Office	-	\$102	\$39	\$5	\$4	\$4	\$6	\$4
13001 Auditor-Controller	\$11,779	-	\$4,530	\$529	\$462	\$512	\$640	\$473
13001 Auditor-Controller	-	\$434	\$167	\$20	\$17	\$19	\$24	\$17
13002 Audits and Specialized Accounting	\$20,224	-	\$7,778	\$909	\$793	\$880	\$1,099	\$812
13002 Audits and Specialized Accounting	-	\$302	\$116	\$14	\$12	\$13	\$16	\$12
13003 Payroll	(\$933)	-	(\$359)	(\$42)	(\$37)	(\$41)	(\$51)	(\$37)
13003 Payroll	-	\$265	\$102	\$12	\$10	\$12	\$14	\$11
15001 County Counsel	\$131,470	-	\$50,561	\$5,907	\$5,155	\$5,720	\$7,143	\$5,278
15001 County Counsel	-	\$161	\$62	\$7	\$6	\$7	\$9	\$6
73001 Purchasing	-	\$3,194	\$1,228	\$144	\$125	\$139	\$174	\$128
72006 EDA Energy	-	\$110,342	\$42,435	\$4,958	\$4,326	\$4,801	\$5,995	\$4,430
72007 EDA Parking	-	\$870	\$335	\$39	\$34	\$38	\$47	\$35
Subtotals	\$353,237	\$115,671	\$180,332	\$21,069	\$18,385	\$20,403	\$25,478	\$18,826
Functional Costs	\$22,281	,371	\$8,384,133	\$979,576	\$854,767	\$948,576	\$1,184,552	\$875,281
Total Allocated Costs	\$22,750),279	\$8,564,465	\$1,000,645	\$873,152	\$968,979	\$1,210,030	\$894,107

Default Salary Distribution

Date Printed: 6/21/2017

11301 Human Resources Schedule 8.5

Service to Service Costs (continued)

		Second	Health Services Srvs	Mental Health	RUHS Srvs			
Department	First Incoming	Incoming	Team	Srvs Team	Team	HR Direct	Direct Bills HR	CGE Training
1 Building Depreciation	\$162,235	-	\$6,265	\$6,926	\$13,310	\$31,992	-	\$5,311
2 Equipment Depreciation	\$1,306	-	\$50	\$56	\$107	\$258	-	\$43
11001 County Executive Office	\$27,155	-	\$1,049	\$1,159	\$2,228	\$5,355	-	\$889
11001 County Executive Office	-	\$102	\$4	\$4	\$8	\$20	-	\$3
13001 Auditor-Controller	\$11,779	-	\$455	\$503	\$966	\$2,323	-	\$386
13001 Auditor-Controller	-	\$434	\$17	\$19	\$36	\$86	-	\$14
13002 Audits and Specialized Accounting	\$20,224	-	\$781	\$863	\$1,659	\$3,988	-	\$662
13002 Audits and Specialized Accounting	-	\$302	\$12	\$13	\$25	\$60	-	\$10
13003 Payroll	(\$933)	-	(\$36)	(\$40)	(\$77)	(\$184)	-	(\$31)
13003 Payroll	-	\$265	\$10	\$11	\$22	\$52	-	\$9
15001 County Counsel	\$131,470	-	\$5,077	\$5,613	\$10,786	\$25,925	-	\$4,304
15001 County Counsel	-	\$161	\$6	\$7	\$13	\$32	-	\$5
73001 Purchasing	-	\$3,194	\$123	\$136	\$262	\$630	-	\$105
72006 EDA Energy	-	\$110,342	\$4,261	\$4,711	\$9,053	\$21,759	-	\$3,612
72007 EDA Parking	-	\$870	\$34	\$37	\$71	\$172	-	\$28
Subtotals	\$353,237	\$115,671	\$18,107	\$20,019	\$38,471	\$92,466	-	\$15,351
Functional Costs	\$22,281	1,371	\$841,864	\$930,748	\$1,788,615	\$4,299,009	-	\$1,194,249
Total Allocated Cost	\$22,750),279	\$859,971	\$950,768	\$1,827,086	\$4,391,476	-	\$1,209,600
		•						Not Allocated

Default Salary Distribution

Date Printed: 6/21/2017

11301 Human Resources Schedule 8.6.1

Detail Allocations - HR General

	Allocation	Allocation			Department		
Department	Units	Percent	1st Allocation	Direct Billed	Allocation	2nd Allocation	Total
11001 County Executive Office	23.5	0.120%	\$10,190	-	\$10,190	-	\$10,190
13001 Auditor-Controller	57.5	0.293%	\$24,933	-	\$24,933	-	\$24,933
13002 Audits and Specialized Accounting	10.5	0.053%	\$4,553	-	\$4,553	-	\$4,553
13003 Payroll	18.5	0.094%	\$8,022	-	\$8,022	-	\$8,022
15001 County Counsel	70	0.356%	\$30,353	-	\$30,353	-	\$30,353
73001 Purchasing	25.5	0.130%	\$11,057	-	\$11,057	\$58	\$11,115
72001 EDA FM - Admin	39	0.198%	\$16,911	-	\$16,911	\$89	\$17,000
72006 EDA Energy	4.5	0.023%	\$1,951	-	\$1,951	\$10	\$1,961
72007 EDA Parking	18.5	0.094%	\$8,022	-	\$8,022	\$42	\$8,064
10001 Board of Supervisors	54	0.275%	\$23,415	-	\$23,415	\$123	\$23,538
10002 Assessment Appeals Board	5	0.025%	\$2,168	-	\$2,168	\$11	\$2,179
11010 Contribution to Other Funds	0.5	0.003%	\$217	-	\$217	\$1	\$218
11044 Grand Jury Admin	1	0.005%	\$434	-	\$434	\$2	\$436
11050 Natl Pollutant Dschrg Elim Sys	1	0.005%	\$434	-	\$434	\$2	\$436
22000-11303 Air Quality Division	2	0.010%	\$867	-	\$867	\$5	\$872
46020-11307 Property Insurance	1	0.005%	\$434	-	\$434	\$2	\$436
46100-11308 Workers Compensation	42.5	0.216%	\$18,429	-	\$18,429	\$97	\$18,526
46000-11309 Malpractice Insurance	2	0.010%	\$867	-	\$867	\$5	\$872
45960-11310 Liability Insurance	22	0.112%	\$9,540	-	\$9,540	\$50	\$9,590
46040-11313 Safety Loss Control	14	0.071%	\$6,071	-	\$6,071	\$32	\$6,103
47000-11318 Temporary Assistance	25.5	0.130%	\$11,057	-	\$11,057	\$58	\$11,115
45800-11320 Exclusive Provider Option	40	0.204%	\$17,345	-	\$17,345	\$91	\$17,436
46100-11322 Employee Assistance Services	10.5	0.053%	\$4,553	-	\$4,553	\$24	\$4,577
46120-11329 Occupational Health & Wellness	17.5	0.089%	\$7,588	-	\$7,588	\$40	\$7,628
46100-11330 Culture of Health	2	0.010%	\$867	-	\$867	\$5	\$872
22050-11501 CFD Assessment Dist Admin	4	0.020%	\$1,734	-	\$1,734	\$9	\$1,743
12001 Assessor	197.5	1.005%	\$85,640	-	\$85,640	\$451	\$86,091
12002 County Clerk-Recorder	165	0.840%	\$71,547	-	\$71,547	\$377	\$71,924



Date Printed: 6/21/2017

11301 Human Resources Schedule 8.6.1

Detail Allocations - HR General (continued)

	Allocation	Allocation			Department		
Department	Units	Percent	1st Allocation	Direct Billed	Allocation	2nd Allocation	Total
45100-12003 Records Mgmt & Archives Program	11.5	0.059%	\$4,987	=	\$4,987	\$26	\$5,013
33600-12004 CREST	16	0.081%	\$6,938	-	\$6,938	\$37	\$6,975
14001 Treasurer-Tax Collector	102	0.519%	\$44,229	=	\$44,229	\$233	\$44,462
17001 Registrar of Voters	28.5	0.145%	\$12,358	-	\$12,358	\$65	\$12,423
21100-19001 AgencyAdministration	27	0.137%	\$11,708	-	\$11,708	\$62	\$11,770
21350-19002 HUD-CDBG Home Grants	11	0.056%	\$4,770	-	\$4,770	\$25	\$4,795
21550-19003 Workforce Development	95.5	0.486%	\$41,411	-	\$41,411	\$218	\$41,629
40600-19004 Housing Authority (County)	113.5	0.578%	\$49,216	-	\$49,216	\$259	\$49,475
21200-19007 EDA/County Free Library	4.5	0.023%	\$1,951	-	\$1,951	\$10	\$1,961
19010 Economic Development	15	0.076%	\$6,504	-	\$6,504	\$34	\$6,538
22100-19107 County Airports	9.5	0.048%	\$4,119	-	\$4,119	\$22	\$4,141
22200-19201 Fair And National Date Fest	6.5	0.033%	\$2,819	-	\$2,819	\$15	\$2,834
19301 Edward Dean Museum	2	0.010%	\$867	-	\$867	\$5	\$872
22001 District Attorney	689	3.507%	\$298,764	-	\$298,764	\$1,574	\$300,338
23001 Riv Co Dep of Child Supt Svcs	281.5	1.433%	\$122,064	-	\$122,064	\$643	\$122,707
24001 Public Defender	226.5	1.153%	\$98,215	=	\$98,215	\$518	\$98,733
25001 Sheriff Administration	54	0.275%	\$23,415	-	\$23,415	\$123	\$23,538
25002 Sheriff Support	338	1.720%	\$146,564	-	\$146,564	\$772	\$147,336
25003 Sheriff Patrol	1,779	9.054%	\$771,410	=	\$771,410	\$4,065	\$775,475
25004 Sheriff Corrections	1,525.5	7.764%	\$661,487	-	\$661,487	\$3,486	\$664,973
25005 Sheriff Court Services	185.5	0.944%	\$80,436	-	\$80,436	\$424	\$80,860
25006 CAC Security	3	0.015%	\$1,301	=	\$1,301	\$7	\$1,308
25007 Ben Clark Training Center	65.5	0.333%	\$28,402	-	\$28,402	\$150	\$28,552
25010 Sheriff Coroner	56.5	0.288%	\$24,500	-	\$24,500	\$129	\$24,629
25011 Sheriff -Public Administrator	16.5	0.084%	\$7,155	-	\$7,155	\$38	\$7,193
22250-25051 Sheriff Cal-ID	27.5	0.140%	\$11,925	-	\$11,925	\$63	\$11,988
37200-26001 Juvenile Hall	349.5	1.779%	\$151,550	-	\$151,550	\$799	\$152,349
26002 Probation	557	2.835%	\$241,526	-	\$241,526	\$1,273	\$242,799
26007 Administration & Support	70	0.356%	\$30,353	-	\$30,353	\$160	\$30,513
27002 Fire Protection	193	0.982%	\$83,689	-	\$83,689	\$441	\$84,130

Date Printed: 6/21/2017

11301 Human Resources Schedule 8.6.1

Detail Allocations - HR General (continued)

,	Allocation	Allocation			Department		
Department	Units	Percent	1st Allocation	Direct Billed	Allocation	2nd Allocation	Total
27004 Fire Protection-Contract Svc	30	0.153%	\$13,009	-	\$13,009	\$69	\$13,078
28001 Agricultural Commisioner	49	0.249%	\$21,247	-	\$21,247	•	\$21,359
51215-29001 Local Agency Formation Comm	5	0.025%	\$2,168	-	\$2,168	\$11	\$2,179
20200-31002 TLMA Administrative Services	46.5	0.237%	\$20,163	-	\$20,163	\$106	\$20,269
20200-31003 Consolidated Counter Services	17.5	0.089%	\$7,588	-	\$7,588	\$40	\$7,628
20200-31005 Environmental Programs	3.5	0.018%	\$1,518	-	\$1,518	\$8	\$1,526
20250-31101 Building & Safety	33	0.168%	\$14,309	-	\$14,309	\$75	\$14,384
31201 Planning	22.5	0.115%	\$9,756	-	\$9,756	\$51	\$9,807
20000-31301 Transportation	284.5	1.448%	\$123,365	-	\$123,365	\$650	\$124,015
20260-31302 Surveyor	28.5	0.145%	\$12,358	-	\$12,358	\$65	\$12,423
20000-31307 Transportation Equipment	22.5	0.115%	\$9,756	-	\$9,756	\$51	\$9,807
22650-31308 TLMA ALUC	2.5	0.013%	\$1,084	-	\$1,084	\$6	\$1,090
31401 Code Enforcement	69.5	0.354%	\$30,137	=	\$30,137	\$159	\$30,296
41001 MH-Public Guardian	37.5	0.191%	\$16,261	=	\$16,261	\$86	\$16,347
41002 RUHS- Behavioral Health Treatment	1,021.5	5.199%	\$442,943	-	\$442,943	\$2,334	\$445,277
41003 Detention	66	0.336%	\$28,619	-	\$28,619	\$151	\$28,770
41004 MH Administration	230	1.171%	\$99,733	-	\$99,733	\$526	\$100,259
41005 Mental Health Substance Abuse	132.5	0.674%	\$57,455	-	\$57,455	\$303	\$57,758
42001 RUHS- Public Health	459.5	2.339%	\$199,248	-	\$199,248	\$1,050	\$200,298
42002 California Childrens Services	143	0.728%	\$62,008	-	\$62,008	\$327	\$62,335
42004 Environmental Health	183	0.931%	\$79,352	-	\$79,352	\$418	\$79,770
42006 Animal Control Services	198.5	1.010%	\$86,074	-	\$86,074	\$454	\$86,528
42007 RUHS- Ambulatory Care	278	1.415%	\$120,546	-	\$120,546	\$635	\$121,181
40050-43001 RUHS - Medical Center	2,475.5	12.599%	\$1,073,426	-	\$1,073,426	\$5,656	\$1,079,082
43002 Med Indigent Services Program	31.5	0.160%	\$13,659	-	\$13,659	\$72	\$13,731
43003 Correctional Health Systems	194	0.987%	\$84,122	-	\$84,122	\$443	\$84,565
40200-45001 Department of Waste Resources	163	0.830%	\$70,680	-	\$70,680	\$372	\$71,052
65730-51001 DPSS Administration	4,190.5	21.327%	\$1,817,084	-	\$1,817,084	\$9,575	\$1,826,659
21050-52001 Local Initiative Admin DCA	15.5	0.079%	\$6,721	-	\$6,721	\$35	\$6,756
21050-52002 DCA-Local Initiative Program	27.5	0.140%	\$11,925	-	\$11,925	\$63	\$11,988

Date Printed: 6/21/2017

11301 Human Resources Schedule 8.6.1

Detail Allocations - HR General (continued)

	Allocation	Allocation	Ant Allegation	Discot Dillost	Department	0-1 411	Terel
Department	Units	Percent	1st Allocation	Direct Billed	Allocation \$867	2nd Allocation	Total
21050-52003 DCA-Other Programs	2	0.010%	\$867	-	*	* -	\$872
21450-53001 Office of Aging-Title III	54	0.275%	\$23,415	-	\$23,415	·	\$23,538
54001 Veterans Services	14	0.071%	\$6,071	-	\$6,071	\$32	\$6,103
63001 Cooperative Extension	5	0.025%	\$2,168	=	\$2,168	·	\$2,179
47200-72002 EDA-Custodial Services	146.5	0.746%	\$63,525	-	\$63,525	·	\$63,860
47210-72003 EDA-Maintenance Services	157	0.799%	\$68,078	-	\$68,078	·	\$68,437
47220-72004 EDA-Real Estate	30.5	0.155%	\$13,225	-	\$13,225	\$70	\$13,295
72005 EDA-Project Management	27.5	0.140%	\$11,925	=	\$11,925	\$63	\$11,988
45600-73003 Printing Services	11.5	0.059%	\$4,987	-	\$4,987	\$26	\$5,013
45700-73004 Supply Services	12	0.061%	\$5,203	-	\$5,203	\$27	\$5,230
45300-73005 Fleet Services	52.5	0.267%	\$22,765	-	\$22,765	\$120	\$22,885
45620-73006 Central Mail Services	10	0.051%	\$4,336	-	\$4,336	\$23	\$4,359
45500-74001 Information Technology	368	1.873%	\$159,572	-	\$159,572	\$841	\$160,413
45520-74006 RCIT Communications Solutions	36	0.183%	\$15,610	=	\$15,610	\$82	\$15,692
22570-74009 RCIT Geographical Info System	7	0.036%	\$3,035	-	\$3,035	\$16	\$3,051
25400-931104 Regnl Parks & Open-Space Dist	124.5	0.634%	\$53,986	-	\$53,986	\$284	\$54,270
25800-938001 RCCFC - Agency	22	0.112%	\$9,540	-	\$9,540	\$50	\$9,590
40250-943001 WRMD Operations	23	0.117%	\$9,973	-	\$9,973	\$53	\$10,026
15100-947200 Flood Cont Dist Admin	226.5	1.153%	\$98,215	-	\$98,215	\$518	\$98,733
900101-915301 Various CSAs	26	0.132%	\$11,274	-	\$11,274	\$59	\$11,333
00 All Other	97	0.494%	\$42,061	-	\$42,061	\$222	\$42,283
2nd Alloc Remains	-	-	-	-	-	\$2	\$2
Subtotals	19,648.5	100.000%	\$8,519,980	-	\$8,519,980	\$44,484	\$8,564,465
Direct Billed					-		-
Total Full Functional Cost					\$8,519,980		\$8,564,465

Allocation Basis: # of FTE's per department

Date Printed: 6/21/2017

11301 Human Resources Schedule 8.6.2

Detail Allocations - LOI Srvs Team

	Allocation	Allocation			Department		
Department	Units	Percent	1st Allocation	Direct Billed	Allocation	2nd Allocation	Total
11001 County Executive Office	23.5	1.580%	\$15,732	-	\$15,732	-	\$15,732
10001 Board of Supervisors	54	3.631%	\$36,149	-	\$36,149	\$192	\$36,341
10002 Assessment Appeals Board	5	0.336%	\$3,347	-	\$3,347	\$18	\$3,365
11044 Grand Jury Admin	1	0.067%	\$669	-	\$669	\$4	\$673
11050 Natl Pollutant Dschrg Elim Sys	1	0.067%	\$669	-	\$669	\$4	\$673
22000-11303 Air Quality Division	2	0.134%	\$1,339	-	\$1,339	\$7	\$1,346
46020-11307 Property Insurance	1	0.067%	\$669	-	\$669	\$4	\$673
46100-11308 Workers Compensation	42.5	2.858%	\$28,451	-	\$28,451	\$151	\$28,602
46000-11309 Malpractice Insurance	2	0.134%	\$1,339	-	\$1,339	\$7	\$1,346
45960-11310 Liability Insurance	22	1.479%	\$14,728	-	\$14,728	\$78	\$14,806
46040-11313 Safety Loss Control	14	0.941%	\$9,372	-	\$9,372	\$50	\$9,422
47000-11318 Temporary Assistance	25.5	1.715%	\$17,071	-	\$17,071	\$91	\$17,162
45800-11320 Exclusive Provider Option	40	2.690%	\$26,777	-	\$26,777	\$142	\$26,919
46100-11322 Employee Assistance Services	10.5	0.706%	\$7,029	-	\$7,029	\$37	\$7,066
46120-11329 Occupational Health & Wellness	17.5	1.177%	\$11,715	-	\$11,715	\$62	\$11,777
46100-11330 Culture of Health	2	0.134%	\$1,339	-	\$1,339	\$7	\$1,346
20001 Emergency Management	52.5	3.531%	\$35,145	-	\$35,145	\$186	\$35,331
27002 Fire Protection	193	12.979%	\$129,201	-	\$129,201	\$685	\$129,886
27004 Fire Protection-Contract Svc	30	2.017%	\$20,083	-	\$20,083	\$107	\$20,190
51215-29001 Local Agency Formation Comm	5	0.336%	\$3,347	-	\$3,347	\$18	\$3,365
20200-31002 TLMA Administrative Services	46.5	3.127%	\$31,129	-	\$31,129	\$165	\$31,294
20200-31003 Consolidated Counter Services	17.5	1.177%	\$11,715	-	\$11,715	\$62	\$11,777
20200-31005 Environmental Programs	3.5	0.235%	\$2,343	-	\$2,343	\$12	\$2,355
20250-31101 Building & Safety	33	2.219%	\$22,091	-	\$22,091	\$117	\$22,208
31201 Planning	22.5	1.513%	\$15,062	-	\$15,062	\$80	\$15,142
20000-31301 Transportation	284.5	19.132%	\$190,454	-	\$190,454	\$1,010	\$191,464
20260-31302 Surveyor	28.5	1.917%	\$19,079	-	\$19,079	\$101	\$19,180
20000-31307 Transportation Equipment	22.5	1.513%	\$15,062	-	\$15,062	\$80	\$15,142

Date Printed: 6/21/2017

11301 Human Resources Schedule 8.6.2

Detail Allocations - LOI Srvs Team (continued)

	Allocation	Allocation			Department		
Department	Units	Percent	1st Allocation	Direct Billed	Allocation	2nd Allocation	Total
22650-31308 TLMA ALUC	2.5	0.168%	\$1,674	-	\$1,674	\$9	\$1,683
31401 Code Enforcement	69.5	4.674%	\$46,526	-	\$46,526	\$247	\$46,773
40200-45001 Department of Waste Resources	163	10.962%	\$109,118	-	\$109,118	\$579	\$109,697
40250-943001 WRMD Operations	23	1.547%	\$15,397	-	\$15,397	\$82	\$15,479
15100-947200 Flood Cont Dist Admin	226.5	15.232%	\$151,627	-	\$151,627	\$804	\$152,431
Subtotals	1,487	100.000%	\$995,448	-	\$995,448	\$5,197	\$1,000,645
Direct Billed					-		-
Total Full Functional Cost					\$995,448		\$1,000,645

Date Printed: 6/21/2017

11301 Human Resources Schedule 8.6.3

Detail Allocations - Justice Srvs Team

	Allocation	Allocation			Department		
Department	Units	Percent	1st Allocation	Direct Billed	Allocation	2nd Allocation	Total
15001 County Counsel	70	3.568%	\$30,990	-	\$30,990	-	\$30,990
22001 District Attorney	689	35.117%	\$305,034	-	\$305,034	\$1,652	\$306,686
24001 Public Defender	226.5	11.544%	\$100,276	-	\$100,276	\$543	\$100,819
37200-26001 Juvenile Hall	349.5	17.813%	\$154,731	-	\$154,731	\$838	\$155,569
26002 Probation	557	28.389%	\$246,595	-	\$246,595	\$1,335	\$247,930
26007 Administration & Support	70	3.568%	\$30,990	-	\$30,990	\$168	\$31,158
Subtotals	1,962	100.000%	\$868,617	-	\$868,617	\$4,535	\$873,152
Direct Billed					-		-
Total Full Functional Cost					\$868,617		\$873,152

Date Printed: 6/21/2017

11301 Human Resources Schedule 8.6.4

Detail Allocations - Admin Srvs Team

	Allocation	Allocation			Department		
Department	Units	Percent	1st Allocation	Direct Billed	Allocation	2nd Allocation	Total
72001 EDA FM - Admin	39	2.343%	\$22,586	-	\$22,586	\$118	\$22,704
72006 EDA Energy	4.5	0.270%	\$2,606	-	\$2,606	\$14	\$2,620
72007 EDA Parking	18.5	1.111%	\$10,714	-	\$10,714	\$56	\$10,770
22050-11501 CFD Assessment Dist Admin	4	0.240%	\$2,316	-	\$2,316	\$12	\$2,328
12001 Assessor	197.5	11.865%	\$114,376	-	\$114,376	\$597	\$114,973
12002 County Clerk-Recorder	165	9.913%	\$95,555	-	\$95,555	\$499	\$96,054
45100-12003 Records Mgmt & Archives Program	11.5	0.691%	\$6,660	-	\$6,660	\$35	\$6,695
33600-12004 CREST	16	0.961%	\$9,266	-	\$9,266	\$48	\$9,314
21100-19001 AgencyAdministration	27	1.622%	\$15,636	-	\$15,636	\$82	\$15,718
21350-19002 HUD-CDBG Home Grants	11	0.661%	\$6,370	-	\$6,370	\$33	\$6,403
21550-19003 Workforce Development	95.5	5.737%	\$55,306	-	\$55,306	\$289	\$55,595
40600-19004 Housing Authority (County)	113.5	6.819%	\$65,730	-	\$65,730	\$343	\$66,073
21200-19007 EDA/County Free Library	4.5	0.270%	\$2,606	-	\$2,606	\$14	\$2,620
19010 Economic Development	15	0.901%	\$8,687	-	\$8,687	\$45	\$8,732
22100-19107 County Airports	9.5	0.571%	\$5,502	-	\$5,502	\$29	\$5,531
22200-19201 Fair And National Date Fest	6.5	0.391%	\$3,764	-	\$3,764	\$20	\$3,784
19301 Edward Dean Museum	2	0.120%	\$1,158	-	\$1,158	\$6	\$1,164
47200-72002 EDA-Custodial Services	146.5	8.801%	\$84,841	-	\$84,841	\$443	\$85,284
47210-72003 EDA-Maintenance Services	157	9.432%	\$90,922	-	\$90,922	\$475	\$91,397
47220-72004 EDA-Real Estate	30.5	1.832%	\$17,663	-	\$17,663	\$92	\$17,755
72005 EDA-Project Management	27.5	1.652%	\$15,926	-	\$15,926	\$83	\$16,009
45500-74001 Information Technology	368	22.109%	\$213,116	-	\$213,116	\$1,113	\$214,229
45520-74006 RCIT Communications Solutions	36	2.163%	\$20,848	-	\$20,848	\$109	\$20,957
22570-74009 RCIT Geographical Info System	7	0.421%	\$4,054	-	\$4,054	\$21	\$4,075
25400-931104 Regnl Parks & Open-Space Dist	124.5	7.480%	\$72,100	-	\$72,100	\$376	\$72,476
900101-915301 Various CSAs	26	1.562%	\$15,057	-	\$15,057	\$79	\$15,136
000 Salton Sea Authority	1	0.060%	\$579	-	\$579	\$3	\$582
Subtotals	1,664.5	100.000%	\$963,946	-	\$963,946	\$5,033	\$968,979
Direct Billed					-		-
Total Full Functional Cost					\$963,946		\$968,979



Date Printed: 6/21/2017

11301 Human Resources Schedule 8.6.5

Detail Allocations - Social Services Srvs Team

	Allocation	Allocation			Department		
Department	Units	Percent	1st Allocation	Direct Billed	Allocation	2nd Allocation	Total
65730-51001 DPSS Administration	4,190.5	98.461%	\$1,185,220	=	\$1,185,220	\$6,188	\$1,191,408
25800-938001 RCCFC - Agency	22	0.517%	\$6,222	=	\$6,222	\$32	\$6,254
00 All Other	43.5	1.022%	\$12,303	-	\$12,303	\$64	\$12,367
2nd Alloc Remains	=	-	-	-	=	\$1	\$1
Subtotals	4,256	100.000%	\$1,203,745	-	\$1,203,745	\$6,285	\$1,210,030
Direct Billed					-		-
Total Full Functional Cost					\$1,203,745		\$1,210,030

Date Printed: 6/21/2017

11301 Human Resources Schedule 8.6.6

Detail Allocations - Sheriff Coroner Srvs Team

	Allocation	Allocation			Department		
Department	Units	Percent	1st Allocation	Direct Billed	Allocation	2nd Allocation	Total
25001 Sheriff Administration	54	1.333%	\$11,857	-	\$11,857	\$62	\$11,919
25002 Sheriff Support	338	8.344%	\$74,213	=	\$74,213	\$387	\$74,600
25003 Sheriff Patrol	1,779	43.915%	\$390,608	-	\$390,608	\$2,039	\$392,647
25004 Sheriff Corrections	1,525.5	37.657%	\$334,948	-	\$334,948	\$1,749	\$336,697
25005 Sheriff Court Services	185.5	4.579%	\$40,730	-	\$40,730	\$213	\$40,943
25006 CAC Security	3	0.074%	\$659	-	\$659	\$3	\$662
25007 Ben Clark Training Center	65.5	1.617%	\$14,382	-	\$14,382	\$75	\$14,457
25010 Sheriff Coroner	56.5	1.395%	\$12,405	-	\$12,405	\$65	\$12,470
25011 Sheriff -Public Administrator	16.5	0.407%	\$3,623	-	\$3,623	\$19	\$3,642
22250-25051 Sheriff Cal-ID	27.5	0.679%	\$6,038	-	\$6,038	\$32	\$6,070
Subtotals	4,051	100.000%	\$889,463	=	\$889,463	\$4,644	\$894,107
Direct Billed					-		-
Total Full Functional Cost					\$889,463		\$894,107

Date Printed: 6/21/2017

11301 Human Resources Schedule 8.6.7

Detail Allocations - Health Services Srvs Team

	Allocation	Allocation			Department		
Department	Units	Percent	1st Allocation	Direct Billed	Allocation	2nd Allocation	Total
73001 Purchasing	25.5	1.776%	\$15,192	=	\$15,192	\$79	\$15,271
23001 Riv Co Dep of Child Supt Svcs	281.5	19.603%	\$167,705	-	\$167,705	\$876	\$168,581
42001 RUHS- Public Health	459.5	31.999%	\$273,750	-	\$273,750	\$1,429	\$275,179
42002 California Childrens Services	143	9.958%	\$85,193	-	\$85,193	\$445	\$85,638
42004 Environmental Health	183	12.744%	\$109,023	-	\$109,023	\$569	\$109,592
42006 Animal Control Services	198.5	13.823%	\$118,257	-	\$118,257	\$617	\$118,874
21050-52001 Local Initiative Admin DCA	15.5	1.079%	\$9,234	-	\$9,234	\$48	\$9,282
21050-52002 DCA-Local Initiative Program	27.5	1.915%	\$16,383	-	\$16,383	\$86	\$16,469
21050-52003 DCA-Other Programs	2	0.139%	\$1,192	-	\$1,192	\$6	\$1,198
54001 Veterans Services	14	0.975%	\$8,341	-	\$8,341	\$44	\$8,385
45600-73003 Printing Services	11.5	0.801%	\$6,851	-	\$6,851	\$36	\$6,887
45700-73004 Supply Services	12	0.836%	\$7,149	-	\$7,149	\$37	\$7,186
45300-73005 Fleet Services	52.5	3.656%	\$31,277	-	\$31,277	\$163	\$31,440
45620-73006 Central Mail Services	10	0.696%	\$5,958	-	\$5,958	\$31	\$5,989
2nd Alloc Remains	-	-	-	-	=	\$1	\$1
Subtotals	1,436	100.000%	\$855,505	-	\$855,505	\$4,467	\$859,971
Direct Billed					-		-
Total Full Functional Cost					\$855,505		\$859,971

Date Printed: 6/21/2017

11301 Human Resources Schedule 8.6.8

Detail Allocations - Mental Health Srvs Team

	Allocation	Allocation			Department		
Department	Units	Percent	1st Allocation	Direct Billed	Allocation	2nd Allocation	Total
13001 Auditor-Controller	57.5	3.172%	\$30,006	-	\$30,006	-	\$30,006
13002 Audits and Specialized Accounting	10.5	0.579%	\$5,479	-	\$5,479	-	\$5,479
13003 Payroll	18.5	1.021%	\$9,654	-	\$9,654	-	\$9,654
14001 Treasurer-Tax Collector	102	5.628%	\$53,227	-	\$53,227	\$292	\$53,519
17001 Registrar of Voters	28.5	1.572%	\$14,872	-	\$14,872	\$82	\$14,954
28001 Agricultural Commisioner	49	2.703%	\$25,570	-	\$25,570	\$140	\$25,710
41001 MH-Public Guardian	37.5	2.069%	\$19,569	-	\$19,569	\$107	\$19,676
41002 RUHS- Behavioral Health Treatment	1,021.5	56.359%	\$533,056	-	\$533,056	\$2,923	\$535,979
41003 Detention	66	3.641%	\$34,441	-	\$34,441	\$189	\$34,630
41004 MH Administration	230	12.690%	\$120,022	-	\$120,022	\$658	\$120,680
41005 Mental Health Substance Abuse	132.5	7.310%	\$69,143	-	\$69,143	\$379	\$69,522
21450-53001 Office of Aging-Title III	54	2.979%	\$28,179	-	\$28,179	\$155	\$28,334
63001 Cooperative Extension	5	0.276%	\$2,609	-	\$2,609	\$14	\$2,623
Subtotals	1,812.5	100.000%	\$945,829	-	\$945,829	\$4,938	\$950,768
Direct Billed					-		-
Total Full Functional Cost					\$945,829		\$950,768

Date Printed: 6/21/2017

11301 Human Resources Schedule 8.6.9

Detail Allocations - RUHS Srvs Team

	Allocation	Allocation			Department		
Department	Units	Percent	1st Allocation	Direct Billed	Allocation	2nd Allocation	Total
42007 RUHS- Ambulatory Care	278	9.332%	\$169,618	-	\$169,618	\$886	\$170,504
40050-43001 RUHS - Medical Center	2,475.5	83.098%	\$1,510,392	-	\$1,510,392	\$7,886	\$1,518,278
43002 Med Indigent Services Program	31.5	1.057%	\$19,219	-	\$19,219	\$100	\$19,319
43003 Correctional Health Systems	194	6.512%	\$118,366	-	\$118,366	\$618	\$118,984
Subtotals	2,979	100.000%	\$1,817,595	-	\$1,817,595	\$9,490	\$1,827,086
Direct Billed					-		-
Total Full Functional Cost					\$1,817,595		\$1,827,086

Date Printed: 6/21/2017

11301 Human Resources Schedule 8.6.10

Detail Allocations - HR Direct

	Allocation	Allocation			Department		
Department	Units	Percent	1st Allocation	Direct Billed	Allocation	2nd Allocation	Total
46100-11308 Workers Compensation	89,564	2.020%	\$88,248	(\$89,564)	(\$1,316)	\$461	(\$855)
23001 Riv Co Dep of Child Supt Svcs	135,908	3.065%	\$133,911	(\$135,908)	(\$1,997)	\$699	(\$1,298)
25002 Sheriff Support	519,016	11.706%	\$511,390	(\$519,016)	(\$7,626)	\$2,670	(\$4,956)
26002 Probation	297,685	6.714%	\$293,311	(\$297,685)	(\$4,374)	\$1,531	(\$2,843)
27002 Fire Protection	286,589	6.464%	\$282,378	(\$286,589)	(\$4,211)	\$1,474	(\$2,737)
41004 MH Administration	789,966	17.817%	\$778,359	(\$789,966)	(\$11,607)	\$4,064	(\$7,543)
42001 RUHS- Public Health	403,197	9.094%	\$397,273	(\$403,197)	(\$5,924)	\$2,074	(\$3,850)
40050-43001 RUHS - Medical Center	1,449,438	32.691%	\$1,428,141	(\$1,449,438)	(\$21,297)	\$7,457	(\$13,840)
65730-51001 DPSS Administration	462,450	10.430%	\$455,655	(\$462,450)	(\$6,795)	\$2,379	(\$4,416)
2nd Alloc Remains	-	-	-	-	-	\$1	\$1
Subtotals	4,433,813	100.000%	\$4,368,666	(\$4,433,813)	(\$65,147)	\$22,810	(\$42,337)
Direct Billed					\$4,433,813		\$4,433,813
Total Full Functional Cost					\$4,368,666		\$4,391,476

Allocation Basis: Direct to Dept Supported

Date Printed: 6/21/2017

11301 Human Resources Schedule 8.6.11

Detail Allocations - Direct Bills HR

	Allocation	Allocation			Department		
Department	Units	Percent	1st Allocation	Direct Billed	Allocation	2nd Allocation	Total
11001 County Executive Office	-	-	-	(\$21,486)	(\$21,486)	-	(\$21,486)
13001 Auditor-Controller	-	-	-	(\$37,458)	(\$37,458)	-	(\$37,458)
13002 Audits and Specialized Accounting	-	-	-	(\$6,810)	(\$6,810)	-	(\$6,810)
13003 Payroll	-	-	-	(\$14,302)	(\$14,302)	-	(\$14,302)
15001 County Counsel	-	-	-	(\$51,373)	(\$51,373)	-	(\$51,373)
73001 Purchasing	-	-	-	(\$15,621)	(\$15,621)	-	(\$15,621)
72001 EDA FM - Admin	-	-	-	(\$33,463)	(\$33,463)	-	(\$33,463)
72006 EDA Energy	-	-	-	(\$3,432)	(\$3,432)	-	(\$3,432)
72007 EDA Parking	-	-	-	(\$15,444)	(\$15,444)	-	(\$15,444)
10001 Board of Supervisors	-	=	-	(\$44,625)	(\$44,625)	-	(\$44,625)
10002 Assessment Appeals Board	-	=	-	(\$4,132)	(\$4,132)	-	(\$4,132)
11044 Grand Jury Admin	-	=	-	(\$826)	(\$826)	-	(\$826)
11050 Natl Pollutant Dschrg Elim Sys	-	=	-	(\$826)	(\$826)	-	(\$826)
22000-11303 Air Quality Division	-	=	-	(\$1,653)	(\$1,653)	-	(\$1,653)
46020-11307 Property Insurance	-	=	-	(\$826)	(\$826)	-	(\$826)
46100-11308 Workers Compensation	-	=	-	(\$35,535)	(\$35,535)	-	(\$35,535)
46000-11309 Malpractice Insurance	-	=	-	(\$1,653)	(\$1,653)	-	(\$1,653)
45960-11310 Liability Insurance	-	=	-	(\$16,528)	(\$16,528)	-	(\$16,528)
46040-11313 Safety Loss Control	-	=	-	(\$10,743)	(\$10,743)	-	(\$10,743)
47000-11318 Temporary Assistance	-	=	-	(\$18,180)	(\$18,180)	-	(\$18,180)
45800-11320 Exclusive Provider Option	-	=	-	(\$29,750)	(\$29,750)	-	(\$29,750)
46100-11322 Employee Assistance Services	-	-	-	(\$8,264)	(\$8,264)	-	(\$8,264)
46120-11329 Occupational Health & Wellness	-	-	-	(\$16,528)	(\$16,528)	-	(\$16,528)
46100-11330 Culture of Health	-	-	-	(\$2,479)	(\$2,479)	-	(\$2,479)
22050-11501 CFD Assessment Dist Admin	-	-	-	(\$3,432)	(\$3,432)	-	(\$3,432)
12001 Assessor	-	-	-	(\$167,313)	(\$167,313)	-	(\$167,313)
12002 County Clerk-Recorder	-	-	-	(\$143,289)	(\$143,289)	-	(\$143,289)
45100-12003 Records Mgmt & Archives Program	-	-	-	(\$11,154)	(\$11,154)	-	(\$11,154)

Date Printed: 6/21/2017

11301 Human Resources Schedule 8.6.11

Detail Allocations - Direct Bills HR (continued)

(11)	Allocation	Allocation			Department		
Department	Units	Percent	1st Allocation	Direct Billed	Allocation	2nd Allocation	Total
33600-12004 CREST	-		-	(\$12,012)	(\$12,012)	-	(\$12,012)
14001 Treasurer-Tax Collector	-		-	(\$68,786)	(\$68,786)	_	(\$68,786)
17001 Registrar of Voters	-		-	(\$19,069)	(\$19,069)	_	(\$19,069)
21100-19001 AgencyAdministration	-	-	-	(\$24,024)	(\$24,024)	-	(\$24,024)
21350-19002 HUD-CDBG Home Grants	-	-	-	(\$9,438)	(\$9,438)	-	(\$9,438)
21550-19003 Workforce Development	-		-	(\$82,370)	(\$82,370)	_	(\$82,370)
40600-19004 Housing Authority (County)	-	-	-	(\$96,956)	(\$96,956)	-	(\$96,956)
21200-19007 EDA/County Free Library	-	-	. -	(\$5,148)	(\$5,148)	-	(\$5,148)
19010 Economic Development	-	-	. -	(\$15,444)	(\$15,444)	-	(\$15,444)
22100-19107 County Airports	-	-	. -	(\$9,438)	(\$9,438)	-	(\$9,438)
22200-19201 Fair And National Date Fest	-	-	. -	(\$7,722)	(\$7,722)	-	(\$7,722)
19301 Edward Dean Museum	-			(\$1,716)	(\$1,716)	-	(\$1,716)
20001 Emergency Management	-			(\$48,600)	(\$48,600)	-	(\$48,600)
22001 District Attorney	-	•	. <u>-</u>	(\$483,764)	(\$483,764)	-	(\$483,764)
23001 Riv Co Dep of Child Supt Svcs	-	•	. <u>-</u>	(\$247,337)	(\$247,337)	-	(\$247,337)
24001 Public Defender	-	-	. -	(\$166,249)	(\$166,249)	-	(\$166,249)
25001 Sheriff Administration	-	-	. -	(\$35,971)	(\$35,971)	-	(\$35,971)
25002 Sheriff Support	-	-	. -	(\$196,725)	(\$196,725)	-	(\$196,725)
25003 Sheriff Patrol	-	-	. -	(\$1,016,984)	(\$1,016,984)	-	(\$1,016,984)
25004 Sheriff Corrections	-	-	. -	(\$862,251)	(\$862,251)	-	(\$862,251)
25005 Sheriff Court Services	-	-	. -	(\$106,990)	(\$106,990)	-	(\$106,990)
25006 CAC Security	-	-	-	(\$1,726)	(\$1,726)	-	(\$1,726)
25007 Ben Clark Training Center	-	-	. -	(\$37,964)	(\$37,964)	-	(\$37,964)
25010 Sheriff Coroner	-	-	. -	(\$31,637)	(\$31,637)	-	(\$31,637)
25011 Sheriff -Public Administrator	-	-	-	(\$8,628)	(\$8,628)	-	(\$8,628)
22250-25051 Sheriff Cal-ID	-	-	-	(\$16,681)	(\$16,681)	-	(\$16,681)
37200-26001 Juvenile Hall	-	-	-	(\$259,007)	(\$259,007)	-	(\$259,007)
26002 Probation	-	•	. <u>-</u>	(\$403,137)	(\$403,137)	-	(\$403,137)
26007 Administration & Support	-		-	(\$47,806)	(\$47,806)	-	(\$47,806)
27002 Fire Protection	-	-	-	(\$162,798)	(\$162,798)	-	(\$162,798)

Date Printed: 6/21/2017

11301 Human Resources Schedule 8.6.11

Detail Allocations - Direct Bills HR (continued)

(01.1.1.1.1.1.1.1.1.1.1.1.1.1.1.1.1.1.1.	Allocation	Allocation			Department		
Department	Units	Percent	1st Allocation	Direct Billed	Allocation	2nd Allocation	Total
27004 Fire Protection-Contract Svc	-		-	(\$25,617)	(\$25,617)	-	(\$25,617)
28001 Agricultural Commisioner	-		-	(\$34,052)	(\$34,052)	-	(\$34,052)
51215-29001 Local Agency Formation Comm	-		-	(\$4,132)	(\$4,132)	-	(\$4,132)
20200-31002 TLMA Administrative Services	-	-	-	(\$36,361)	(\$36,361)	-	(\$36,361)
20200-31003 Consolidated Counter Services	-		-	(\$13,222)	(\$13,222)	_	(\$13,222)
20250-31101 Building & Safety	-		-	(\$25,618)	(\$25,618)	-	(\$25,618)
31201 Planning	-	-	-	(\$21,417)	(\$21,417)	-	(\$21,417)
20000-31301 Transportation	-		-	(\$233,041)	(\$233,041)	_	(\$233,041)
20260-31302 Surveyor	-		-	(\$25,618)	(\$25,618)	_	(\$25,618)
20000-31307 Transportation Equipment	-		-	(\$19,007)	(\$19,007)	_	(\$19,007)
22650-31308 TLMA ALUC	-	-	-	(\$1,653)	(\$1,653)	-	(\$1,653)
31401 Code Enforcement	-	-	-	(\$57,021)	(\$57,021)	-	(\$57,021)
41001 MH-Public Guardian	-	-	-	(\$110,719)	(\$110,719)	-	(\$110,719)
41002 RUHS- Behavioral Health Treatment	=	•	-	(\$713,740)	(\$713,740)	-	(\$713,740)
41003 Detention	=	•	-	(\$49,035)	(\$49,035)	-	(\$49,035)
41004 MH Administration	-	-	-	(\$67,035)	(\$67,035)	-	(\$67,035)
41005 Mental Health Substance Abuse	-	-	-	(\$91,942)	(\$91,942)	-	(\$91,942)
42001 RUHS- Public Health	-	-	-	(\$395,740)	(\$395,740)	-	(\$395,740)
42002 California Childrens Services	-	-	-	(\$125,838)	(\$125,838)	-	(\$125,838)
42004 Environmental Health	-	-	-	(\$158,817)	(\$158,817)	-	(\$158,817)
42006 Animal Control Services	-	-	-	(\$176,174)	(\$176,174)	-	(\$176,174)
42007 RUHS- Ambulatory Care	-			(\$252,225)	(\$252,225)	-	(\$252,225)
40050-43001 RUHS - Medical Center	=	•	-	(\$2,164,865)	(\$2,164,865)	-	(\$2,164,865)
43002 Med Indigent Services Program	-	-	-	(\$30,546)	(\$30,546)	-	(\$30,546)
43003 Correctional Health Systems	-			(\$178,041)	(\$178,041)	-	(\$178,041)
40200-45001 Department of Waste Resources	-			(\$153,708)	(\$153,708)	-	(\$153,708)
65730-51001 DPSS Administration	-			(\$2,793,663)	(\$2,793,663)	-	(\$2,793,663)
21050-52001 Local Initiative Admin DCA	-			(\$19,960)	(\$19,960)	-	(\$19,960)
21050-52002 DCA-Local Initiative Program	-	-		(\$23,432)	(\$23,432)	-	(\$23,432)
21450-53001 Office of Aging-Title III	-	-	-	(\$35,415)	(\$35,415)	-	(\$35,415)

Date Printed: 6/21/2017

11301 Human Resources Schedule 8.6.11

Detail Allocations - Direct Bills HR (continued)

	Allocation	Allocation			Department		
Department	Units	Percent	1st Allocation	Direct Billed	Allocation	2nd Allocation	Total
54001 Veterans Services	-	-	-	(\$11,282)	(\$11,282)	-	(\$11,282)
63001 Cooperative Extension	-	-	-	(\$2,724)	(\$2,724)	-	(\$2,724)
47200-72002 EDA-Custodial Services	-	-	-	(\$122,697)	(\$122,697)	-	(\$122,697)
47210-72003 EDA-Maintenance Services	-	-	-	(\$132,135)	(\$132,135)	-	(\$132,135)
47220-72004 EDA-Real Estate	-	-	-	(\$24,882)	(\$24,882)	-	(\$24,882)
72005 EDA-Project Management	-	-	-	(\$20,592)	(\$20,592)	-	(\$20,592)
45600-73003 Printing Services	-	-	-	(\$16,489)	(\$16,489)	-	(\$16,489)
45700-73004 Supply Services	-	-	-	(\$10,414)	(\$10,414)	-	(\$10,414)
45300-73005 Fleet Services	-	-	-	(\$95,128)	(\$95,128)	-	(\$95,128)
45620-73006 Central Mail Services	-	-	-	(\$7,811)	(\$7,811)	-	(\$7,811)
45500-74001 Information Technology	-	-	-	(\$314,892)	(\$314,892)	-	(\$314,892)
45520-74006 RCIT Communications Solutions	-	-	-	(\$28,315)	(\$28,315)	-	(\$28,315)
22570-74009 RCIT Geographical Info System	-	-	-	(\$6,864)	(\$6,864)	-	(\$6,864)
25400-931104 Regnl Parks & Open-Space Dist	-	-	-	(\$109,829)	(\$109,829)	-	(\$109,829)
25800-938001 RCCFC - Agency	-	-	-	(\$14,585)	(\$14,585)	-	(\$14,585)
15100-947200 Flood Cont Dist Admin	-	-	-	(\$189,242)	(\$189,242)	-	(\$189,242)
900101-915301 Various CSAs	-	=	-	(\$22,308)	(\$22,308)	-	(\$22,308)
00 All Other	1	100.000%	-	(\$49,359)	(\$49,359)	-	(\$49,359)
Subtotals	1	100.000%	-	(\$14,420,705)	(\$14,420,705)	-	(\$14,420,705)
Direct Billed					\$14,420,705		\$14,420,705
Total Full Functional Cost					-		-

Allocation Basis: Spread of Direct Bill

Date Printed: 6/21/2017

11301 Human Resources Schedule 8.7

Summary of Allocated Costs

Department	Total	HR General	LOI Srvs Team	Justice Srvs Team	Admin Srvs Team	Social Services Srvs Team	Sheriff Coroner Srvs Team
11001 County Executive Office	\$4,436	\$10,190	\$15,732	-	-	-	-
13001 Auditor-Controller	\$17,481	\$24,933	-	-	-	-	-
13002 Audits and Specialized Accounting	\$3,222	\$4,553	-	-	-	-	-
13003 Payroll	\$3,374	\$8,022	-	-	-	-	-
15001 County Counsel	\$9,971	\$30,353	-	\$30,990	-	-	-
73001 Purchasing	\$10,765	\$11,115	-	-	-	=	=
72001 EDA FM - Admin	\$6,241	\$17,000	-	-	\$22,704	-	-
72006 EDA Energy	\$1,149	\$1,961	-	-	\$2,620	-	-
72007 EDA Parking	\$3,390	\$8,064	-	-	\$10,770	=	-
Subtotal for CSD	\$60,029	\$116,192	\$15,732	\$30,990	\$36,093	-	-
10001 Board of Supervisors	\$15,255	\$23,538	\$36,341	-	-	-	-
10002 Assessment Appeals Board	\$1,412	\$2,179	\$3,365	-	-	-	-
11010 Contribution to Other Funds	\$218	\$218	-	-	-	-	-
11044 Grand Jury Admin	\$283	\$436	\$673	-	-	-	-
11050 Natl Pollutant Dschrg Elim Sys	\$283	\$436	\$673	-	-	-	-
22000-11303 Air Quality Division	\$565	\$872	\$1,346	-	-	-	-
46020-11307 Property Insurance	\$283	\$436	\$673	-	-	-	-
46100-11308 Workers Compensation	\$10,738	\$18,526	\$28,602	-	-	-	-
46000-11309 Malpractice Insurance	\$565	\$872	\$1,346	-	-	-	-
45960-11310 Liability Insurance	\$7,867	\$9,590	\$14,806	-	-	-	-
46040-11313 Safety Loss Control	\$4,782	\$6,103	\$9,422	-	-	-	-
47000-11318 Temporary Assistance	\$10,097	\$11,115	\$17,162	-	-	=	=
45800-11320 Exclusive Provider Option	\$14,605	\$17,436	\$26,919	-	-	-	-
46100-11322 Employee Assistance Services	\$3,379	\$4,577	\$7,066	-	-	=	-
46120-11329 Occupational Health & Wellness	\$2,877	\$7,628	\$11,777	-	-	-	-
46100-11330 Culture of Health	(\$261)	\$872	\$1,346	-	-	-	-



Date Printed: 6/21/2017

11301 Human Resources Schedule 8.7

Department	Total	HR General	LOI Srvs Team	Justice Srvs Team	Admin Srvs Team	Social Services Srvs Team	Sheriff Coroner Srvs Team
22050-11501 CFD Assessment Dist Admin	\$640	\$1,743	-	-	\$2,328	-	-
12001 Assessor	\$33,751	\$86,091	-	-	\$114,973	-	-
12002 County Clerk-Recorder	\$24,689	\$71,924	-	-	\$96,054	-	-
45100-12003 Records Mgmt & Archives Program	\$554	\$5,013	-	-	\$6,695	-	-
33600-12004 CREST	\$4,277	\$6,975	-	-	\$9,314	-	-
14001 Treasurer-Tax Collector	\$29,196	\$44,462	-	-	-	-	-
17001 Registrar of Voters	\$8,309	\$12,423	-	-	-	-	-
21100-19001 AgencyAdministration	\$3,464	\$11,770	-	-	\$15,718	-	-
21350-19002 HUD-CDBG Home Grants	\$1,760	\$4,795	-	-	\$6,403	-	-
21550-19003 Workforce Development	\$14,854	\$41,629	-	-	\$55,595	-	-
40600-19004 Housing Authority (County)	\$18,592	\$49,475	-	-	\$66,073	-	-
21200-19007 EDA/County Free Library	(\$567)	\$1,961	-	-	\$2,620	-	-
19010 Economic Development	(\$174)	\$6,538	-	-	\$8,732	-	-
22100-19107 County Airports	\$234	\$4,141	-	-	\$5,531	-	-
22200-19201 Fair And National Date Fest	(\$1,104)	\$2,834	-	-	\$3,784	-	-
19301 Edward Dean Museum	\$320	\$872	-	-	\$1,164	-	-
20001 Emergency Management	(\$13,269)	-	\$35,331	-	-	-	-
22001 District Attorney	\$123,260	\$300,338	-	\$306,686	-	-	-
23001 Riv Co Dep of Child Supt Svcs	\$42,653	\$122,707	-	-	-	-	-
24001 Public Defender	\$33,303	\$98,733	-	\$100,819	-	-	-
25001 Sheriff Administration	(\$514)	\$23,538	-	-	-	-	\$11,919
25002 Sheriff Support	\$20,255	\$147,336	-	-	-	-	\$74,600
25003 Sheriff Patrol	\$151,138	\$775,475	-	-	-	-	\$392,647
25004 Sheriff Corrections	\$139,419	\$664,973	-	-	-	-	\$336,697
25005 Sheriff Court Services	\$14,813	\$80,860	-	-	-	-	\$40,943
25006 CAC Security	\$244	\$1,308	-	-	-	-	\$662
25007 Ben Clark Training Center	\$5,045	\$28,552	-	-	-	-	\$14,457
25010 Sheriff Coroner	\$5,462	\$24,629	-	-	-	-	\$12,470
25011 Sheriff -Public Administrator	\$2,207	\$7,193	-	-	-	-	\$3,642
22250-25051 Sheriff Cal-ID	\$1,377	\$11,988	-	-	-	-	\$6,070

Date Printed: 6/21/2017

11301 Human Resources Schedule 8.7

Department Tota	ıl	HR General	LOI Srvs Team	Justice Srvs Team	Admin Srvs Team	Social Services Srvs Team	Sheriff Coroner Srvs Team
37200-26001 Juvenile Hall \$4	48,911	\$152,349	-	\$155,569	-	-	-
26002 Probation \$8	34,749	\$242,799	-	\$247,930	-	-	-
26007 Administration & Support \$	13,866	\$30,513	-	\$31,158	-	-	-
27002 Fire Protection \$4	48,480	\$84,130	\$129,886	-	-	-	-
27004 Fire Protection-Contract Svc	\$7,651	\$13,078	\$20,190	-	-		-
28001 Agricultural Commisioner \$	13,017	\$21,359	-	-	-	-	-
51215-29001 Local Agency Formation Comm	\$1,412	\$2,179	\$3,365	-	-	-	-
20200-31002 TLMA Administrative Services \$	15,202	\$20,269	\$31,294	-	-	-	-
20200-31003 Consolidated Counter Services	\$6,183	\$7,628	\$11,777	-	-	-	-
20200-31005 Environmental Programs	\$3,881	\$1,526	\$2,355	-	-	-	-
20250-31101 Building & Safety \$1	10,975	\$14,384	\$22,208	-	-	-	-
31201 Planning	\$3,533	\$9,807	\$15,142	-	-	-	-
20000-31301 Transportation \$8	32,438	\$124,015	\$191,464	-	-	-	-
20260-31302 Surveyor	\$5,985	\$12,423	\$19,180	-	-	-	-
20000-31307 Transportation Equipment	\$5,943	\$9,807	\$15,142	-	-	-	-
22650-31308 TLMA ALUC	\$1,120	\$1,090	\$1,683	-	-	-	-
31401 Code Enforcement \$2	20,047	\$30,296	\$46,773	-	-	-	-
41001 MH-Public Guardian (\$7	4,696)	\$16,347	-	-	-	-	-
41002 RUHS- Behavioral Health Treatment \$26	67,516	\$445,277	-	-	-	· -	-
41003 Detention \$1	14,365	\$28,770	-	-	-	-	-
41004 MH Administration \$14	46,361	\$100,259	-	-	-	-	-
41005 Mental Health Substance Abuse \$3	35,338	\$57,758	-	-	-	-	-
42001 RUHS- Public Health \$7	75,887	\$200,298	-	-	-	· -	-
42002 California Childrens Services \$2	22,135	\$62,335	-	-	-	· -	-
42004 Environmental Health \$3	30,546	\$79,770	-	-	-	-	-
42006 Animal Control Services \$2	29,228	\$86,528	-	-	-	-	-
42007 RUHS- Ambulatory Care \$3	39,460	\$121,181	-	-	-	-	-
40050-43001 RUHS - Medical Center \$4*	18,655	\$1,079,082	-	-	-	-	-
43002 Med Indigent Services Program	\$2,504	\$13,731	-	-	-	-	-
43003 Correctional Health Systems \$2	25,509	\$84,565	-	-	-	-	-

Date Printed: 6/21/2017

11301 Human Resources Schedule 8.7

Department	Total	HR General	LOI Srvs Team	Justice Srvs Team	Admin Srvs Team	Social Services Srvs Team	Sheriff Coroner Srvs Team
40200-45001 Department of Waste Resources	\$27,041	\$71,052	\$109,697	-	-	-	-
65730-51001 DPSS Administration	\$219,988	\$1,826,659	-	-	-	\$1,191,408	-
21050-52001 Local Initiative Admin DCA	(\$3,922)	\$6,756	-	-	-	-	-
21050-52002 DCA-Local Initiative Program	\$5,025	\$11,988	-	-	-	-	-
21050-52003 DCA-Other Programs	\$2,070	\$872	-	-	-	-	-
21450-53001 Office of Aging-Title III	\$16,458	\$23,538	-	-	-	-	-
54001 Veterans Services	\$3,205	\$6,103	-	-	-	-	-
63001 Cooperative Extension	\$2,078	\$2,179	-	-	-	-	-
47200-72002 EDA-Custodial Services	\$26,447	\$63,860	-	-	\$85,284	-	-
47210-72003 EDA-Maintenance Services	\$27,699	\$68,437	-	-	\$91,397	-	-
47220-72004 EDA-Real Estate	\$6,169	\$13,295	-	-	\$17,755	-	-
72005 EDA-Project Management	\$7,404	\$11,988	-	-	\$16,009	-	-
45600-73003 Printing Services	(\$4,589)	\$5,013	-	-	-	-	-
45700-73004 Supply Services	\$2,003	\$5,230	-	-	-	-	-
45300-73005 Fleet Services	(\$40,803)	\$22,885	-	-	-	-	-
45620-73006 Central Mail Services	\$2,537	\$4,359	-	-	-	-	-
45500-74001 Information Technology	\$59,750	\$160,413	-	-	\$214,229	-	-
45520-74006 RCIT Communications Solutions	\$8,335	\$15,692	-	-	\$20,957	-	-
22570-74009 RCIT Geographical Info System	\$262	\$3,051	-	-	\$4,075	-	-
25400-931104 Regnl Parks & Open-Space Dist	\$16,917	\$54,270	-	-	\$72,476	-	-
25800-938001 RCCFC - Agency	\$1,259	\$9,590	-	-	-	\$6,254	-
40250-943001 WRMD Operations	\$25,505	\$10,026	\$15,479	-	-	-	-
15100-947200 Flood Cont Dist Admin	\$61,922	\$98,733	\$152,431	-	-	-	-
900101-915301 Various CSAs	\$4,161	\$11,333	-	-	\$15,136	-	-
000 Salton Sea Authority	\$582	-	-	-	\$582	-	-
00 All Other	\$5,291	\$42,283	-	-	-	\$12,367	-
2nd Alloc Remains	\$5	\$2	-	-	-	\$1	-
Totals	\$2,686,163	\$8,564,464	\$1,000,646	\$873,153	\$968,980	\$1,210,030	\$894,107
Direct Billed	\$18,854,518	-	-	-	-	-	-
Total Full Functional Cost	\$21,540,681	\$8,564,464	\$1,000,646	\$873,153	\$968,980	\$1,210,030	\$894,107
Less Direct Billed	(\$18,854,518)	-	-	-	-	-	-
Less CSD Amounts	(\$60,029)	(\$116,192)	(\$15,732)	(\$30,990)	(\$36,093)	-	-
Total Receiving Department Allocation	\$2,626,135	\$8,448,272	\$984,914	\$842,162	\$932,886	\$1,210,030	\$894,107

Date Printed: 6/21/2017

11301 Human Resources Schedule 8.7

Department	Total	Health Services Srvs Team	Mental Health Srvs Team	RUHS Srvs Team	HR Direct	Direct Bills HR	CGE Training
11001 County Executive Office	\$4,436	-	-	-	-	(\$21,486)	-
13001 Auditor-Controller	\$17,481	-	\$30,006	-	-	(\$37,458)	-
13002 Audits and Specialized Accounting	\$3,222	-	\$5,479	-	-	(\$6,810)	-
13003 Payroll	\$3,374	-	\$9,654	-	-	(\$14,302)	-
15001 County Counsel	\$9,971	-	-	-	-	(\$51,373)	-
73001 Purchasing	\$10,765	\$15,271	-	-	-	(\$15,621)	-
72001 EDA FM - Admin	\$6,241	-	-	-	-	(\$33,463)	-
72006 EDA Energy	\$1,149	-	-	-	-	(\$3,432)	-
72007 EDA Parking	\$3,390	-	-	-	-	(\$15,444)	-
Subtotal for CSD	\$60,029	\$15,271	\$45,139	-	-	(\$199,389)	-
10001 Board of Supervisors	\$15,255	-	-	-	-	(\$44,625)	-
10002 Assessment Appeals Board	\$1,412	-	-	-	-	(\$4,132)	-
11010 Contribution to Other Funds	\$218	-	-	-	-	-	-
11044 Grand Jury Admin	\$283	-	-	-	-	(\$826)	-
11050 Natl Pollutant Dschrg Elim Sys	\$283	-	-	-	-	(\$826)	-
22000-11303 Air Quality Division	\$565	-	-	-	-	(\$1,653)	-
46020-11307 Property Insurance	\$283	-	-	-	-	(\$826)	-
46100-11308 Workers Compensation	\$10,738	-	-	-	(\$855)	(\$35,535)	-
46000-11309 Malpractice Insurance	\$565	-	-	-	-	(\$1,653)	-
45960-11310 Liability Insurance	\$7,867	-	-	-	-	(\$16,528)	-
46040-11313 Safety Loss Control	\$4,782	-	-	-	-	(\$10,743)	-
47000-11318 Temporary Assistance	\$10,097	-	-	-	-	(\$18,180)	-
45800-11320 Exclusive Provider Option	\$14,605	-	-	-	-	(\$29,750)	-
46100-11322 Employee Assistance Services	\$3,379	-	-	-	-	(\$8,264)	-
46120-11329 Occupational Health & Wellness	\$2,877	-	-	-	-	(\$16,528)	-
46100-11330 Culture of Health	(\$261)	-	-	-	-	(\$2,479)	-



Date Printed: 6/21/2017

11301 Human Resources Schedule 8.7

Department	Total	Health Services Srvs Team	Mental Health Srvs Team	RUHS Srvs Team	HR Direct	Direct Bills HR	CGE Training
22050-11501 CFD Assessment Dist Admin	\$640	-	-	-	-	(\$3,432)	-
12001 Assessor	\$33,751	-	-	-	-	(\$167,313)	-
12002 County Clerk-Recorder	\$24,689	-	-	-	-	(\$143,289)	-
45100-12003 Records Mgmt & Archives Program	\$554	-	-	-	-	(\$11,154)	-
33600-12004 CREST	\$4,277	-	-	-	-	(\$12,012)	-
14001 Treasurer-Tax Collector	\$29,196	-	\$53,519	-	-	(\$68,786)	-
17001 Registrar of Voters	\$8,309	-	\$14,954	-	-	(\$19,069)	-
21100-19001 AgencyAdministration	\$3,464	-	-	-	-	(\$24,024)	-
21350-19002 HUD-CDBG Home Grants	\$1,760	-	-	-	-	(\$9,438)	-
21550-19003 Workforce Development	\$14,854	-	-	-	-	(\$82,370)	-
40600-19004 Housing Authority (County)	\$18,592	-	-	-	-	(\$96,956)	-
21200-19007 EDA/County Free Library	(\$567)	-	-	-	-	(\$5,148)	-
19010 Economic Development	(\$174)	-	-	-	-	(\$15,444)	-
22100-19107 County Airports	\$234	-	-	-	-	(\$9,438)	-
22200-19201 Fair And National Date Fest	(\$1,104)	-	-	-	-	(\$7,722)	-
19301 Edward Dean Museum	\$320	-	-	-	-	(\$1,716)	-
20001 Emergency Management	(\$13,269)	-	-	-	-	(\$48,600)	-
22001 District Attorney	\$123,260	-	-	-	-	(\$483,764)	-
23001 Riv Co Dep of Child Supt Svcs	\$42,653	\$168,581	-	-	(\$1,298)	(\$247,337)	-
24001 Public Defender	\$33,303	-	-	-	-	(\$166,249)	-
25001 Sheriff Administration	(\$514)	-	-	-	-	(\$35,971)	-
25002 Sheriff Support	\$20,255	-	-	-	(\$4,956)	(\$196,725)	-
25003 Sheriff Patrol	\$151,138	-	-	-	-	(\$1,016,984)	-
25004 Sheriff Corrections	\$139,419	-	-	-	-	(\$862,251)	-
25005 Sheriff Court Services	\$14,813	-	-	-	-	(\$106,990)	-
25006 CAC Security	\$244	-	-	-	-	(\$1,726)	-
25007 Ben Clark Training Center	\$5,045	-	-	-	-	(\$37,964)	-
25010 Sheriff Coroner	\$5,462	-	-	-	-	(\$31,637)	-
25011 Sheriff -Public Administrator	\$2,207	-	-	-	-	(\$8,628)	-
22250-25051 Sheriff Cal-ID	\$1,377	-	-	-	-	(\$16,681)	-

Date Printed: 6/21/2017

11301 Human Resources Schedule 8.7

Department	Total	Health Services Srvs Team	Mental Health Srvs Team	RUHS Srvs Team	HR Direct	Direct Bills HR	CGE Training
37200-26001 Juvenile Hall	\$48,911	-	-	-	-	(\$259,007)	-
26002 Probation	\$84,749	-	-	-	(\$2,843)	(\$403,137)	-
26007 Administration & Support	\$13,866	-	-	-	-	(\$47,806)	-
27002 Fire Protection	\$48,480	-	-	-	(\$2,737)	(\$162,798)	-
27004 Fire Protection-Contract Svc	\$7,651	-	-	-	-	(\$25,617)	-
28001 Agricultural Commisioner	\$13,017	-	\$25,710	-	-	(\$34,052)	-
51215-29001 Local Agency Formation Comm	\$1,412	-	-	-	-	(\$4,132)	-
20200-31002 TLMA Administrative Services	\$15,202	-	-	-	-	(\$36,361)	-
20200-31003 Consolidated Counter Services	\$6,183	-	-	-	-	(\$13,222)	-
20200-31005 Environmental Programs	\$3,881	-	-	-	-	-	-
20250-31101 Building & Safety	\$10,975	-	-	-	-	(\$25,618)	-
31201 Planning	\$3,533	-	-	-	-	(\$21,417)	-
20000-31301 Transportation	\$82,438	-	-	-	-	(\$233,041)	-
20260-31302 Surveyor	\$5,985	-	-	-	-	(\$25,618)	-
20000-31307 Transportation Equipment	\$5,943	-	-	-	-	(\$19,007)	-
22650-31308 TLMA ALUC	\$1,120	-	-	-	-	(\$1,653)	-
31401 Code Enforcement	\$20,047	-	-	-	-	(\$57,021)	-
41001 MH-Public Guardian	(\$74,696)	-	\$19,676	-	-	(\$110,719)	-
41002 RUHS- Behavioral Health Treatment	\$267,516	-	\$535,979	-	-	(\$713,740)	-
41003 Detention	\$14,365	-	\$34,630	-	-	(\$49,035)	-
41004 MH Administration	\$146,361	-	\$120,680	-	(\$7,543)	(\$67,035)	-
41005 Mental Health Substance Abuse	\$35,338	-	\$69,522	-	-	(\$91,942)	-
42001 RUHS- Public Health	\$75,887	\$275,179	-	-	(\$3,850)	(\$395,740)	-
42002 California Childrens Services	\$22,135	\$85,638	-	-	-	(\$125,838)	-
42004 Environmental Health	\$30,546	\$109,592	-	-	-	(\$158,817)	-
42006 Animal Control Services	\$29,228	\$118,874	-	-	-	(\$176,174)	-
42007 RUHS- Ambulatory Care	\$39,460	-	-	\$170,504	-	(\$252,225)	-
40050-43001 RUHS - Medical Center	\$418,655	-	-	\$1,518,278	(\$13,840)	(\$2,164,865)	-
43002 Med Indigent Services Program	\$2,504	-	-	\$19,319	-	(\$30,546)	-
43003 Correctional Health Systems	\$25,509	-	-	\$118,984	-	(\$178,041)	-

Date Printed: 6/21/2017

11301 Human Resources Schedule 8.7

Department	Total	Health Services Srvs Team	Mental Health Srvs Team	RUHS Srvs Team	HR Direct	Direct Bills HR	CGE Training
40200-45001 Department of Waste Resources	\$27,041	-	-	-	-	(φ.οο,οο)	-
65730-51001 DPSS Administration	\$219,988		-	-	(\$4,416)	(\$2,793,663)	-
21050-52001 Local Initiative Admin DCA	(\$3,922)		-	-	-	(\$19,960)	-
21050-52002 DCA-Local Initiative Program	\$5,025	\$16,469	-	-	-	(\$23,432)	-
21050-52003 DCA-Other Programs	\$2,070	\$1,198	-	-	-	-	-
21450-53001 Office of Aging-Title III	\$16,458	-	\$28,334	-	-	(\$35,415)	-
54001 Veterans Services	\$3,205	\$8,385	-	-	-	(\$11,282)	-
63001 Cooperative Extension	\$2,078	-	\$2,623	-	-	(\$2,724)	-
47200-72002 EDA-Custodial Services	\$26,447	-	-	-	-	(\$122,697)	-
47210-72003 EDA-Maintenance Services	\$27,699	-	-	-	-	(\$132,135)	-
47220-72004 EDA-Real Estate	\$6,169	-	-	-	-	(\$24,882)	-
72005 EDA-Project Management	\$7,404	-	-	-	-	(\$20,592)	-
45600-73003 Printing Services	(\$4,589)	\$6,887	-	-	-	(\$16,489)	-
45700-73004 Supply Services	\$2,003	\$7,186	-	-	-	(\$10,414)	-
45300-73005 Fleet Services	(\$40,803)	\$31,440	-	-	-	(\$95,128)	-
45620-73006 Central Mail Services	\$2,537	\$5,989	-	-	-	(\$7,811)	-
45500-74001 Information Technology	\$59,750	-	-	-	-	(\$314,892)	-
45520-74006 RCIT Communications Solutions	\$8,335	-	-	=	-	(\$28,315)	-
22570-74009 RCIT Geographical Info System	\$262	-	-	-	-	(\$6,864)	-
25400-931104 Regnl Parks & Open-Space Dist	\$16,917	-	-	=	-	(\$109,829)	-
25800-938001 RCCFC - Agency	\$1,259	-	-	-	-	(\$14,585)	-
40250-943001 WRMD Operations	\$25,505	-	-	-	-	-	-
15100-947200 Flood Cont Dist Admin	\$61,922	-	-	-	-	(\$189,242)	-
900101-915301 Various CSAs	\$4,161	-	-	-	-	(\$22,308)	-
000 Salton Sea Authority	\$582	-	-	-	-	-	-
00 All Other	\$5,291	-	-	-	-	(\$49,359)	-
2nd Alloc Remains	\$5	\$1	-	-	\$1	-	-
Totals	\$2,686,163	\$859,972	\$950,768	\$1,827,085	(\$42,337)	(\$14,420,705)	-
Direct Billed	\$18,854,518	-	-	-	\$4,433,813	\$14,420,705	-
Total Full Functional Cost	\$21,540,681	\$859,972	\$950,768	\$1,827,085	\$4,391,476	-	-
Less Direct Billed	(\$18,854,518)	-	-	-	(\$4,433,813)	(\$14,420,705)	-
Less CSD Amounts	(\$60,029)	(\$15,271)	(\$45,139)	-	-	\$199,389	-
Total Receiving Department Allocation	\$2,626,135	\$844,701	\$905,629	\$1,827,085	(\$42,337)	(\$14,221,316)	-

Fiscal Year 2015/2016 Actual For Use In Year 2017/2018

Narratives

County of Riverside OMB A-87 Cost Allocation Plan

Date Printed: 6/21/2017

73001 Purchasing Schedule 9.1

The Purchasing department is a support function which assists County departments in acquiring equipment, furnishings, maintenance, construction and contractual services within pre-established budgetary constraints. This is accomplished through direct purchase, formal bid, negotiations or telephone quotations.

Department costs are allocated through two service functions.

Purchasing Services -

PO Count - Allocates costs based on the number of purchase orders per deptID.

Support Services - Allocates direct support costs to specific departments based on direct billing of service.



Date Printed: 6/21/2017

73001 Purchasing Schedule 9.2

Revenue Reconciliation

						General	
Account	Account Description		Amount	Off the Top	Direct Billed	Government	Description
C/A	572800 Intra-Miscellaneous		\$8,955	-	-	\$8,955 Procui	rement card - unallowed
C/A	572900 Intra-Personnel		\$1,289,646	-	\$1,287,555	\$2,091 Outsid	de agency - unallowed
C/A	573500 Intra-Training		\$6,091	-	-	\$6,091 Outsid	de agency - unallowed
	To	otal for C/A	\$1,304,692	-	\$1,287,555	\$17,137	
REV	777520 Reimb. for Services		\$1,116,503	-	\$624,128	\$492,375 Outsid	de agency - unallowed
REV	778200 Interfnd Misc.		\$6,300	-	-	\$6,300 Procui	rement card - unallowed
REV	778280 Interfnd Reimb. for Service		\$77,328	-	\$77,328	-	
REV	778340 Interfnd Training		\$1,002	-	-	\$1,002 Outsid	de agency - unallowed
REV	781360 Other Misc. Revenue		\$6,698	-	-	\$6,698 Outsid	de agency - unallowed
	To	tal for REV	\$1,207,831	-	\$701.456	\$506.375	

	Total per Books	\$2,512,523
	Less General Government	(\$523,512)
	Less Off the Top	-
_	Less Direct Billed	(\$1,989,011)
-		

Difference

Fiscal Year 2015/2016 Actual For Use In Year 2017/2018

County of Riverside OMB A-87 Cost Allocation Plan

Date Printed: 6/21/2017

73001 Purchasing Schedule 9.3

Labor Distribution Summary No Labor Distribution

Date Printed: 6/21/2017

73001 Purchasing Schedule 9.4

Schedule of costs to be allocated

				Purchasing		
			General &	Services - PO	Support	
		Amount	Admin	Count	Services	
	Total %		-	14.007%	85.993%	
Wages and Benefits						
Salaries		\$2,313,003	•	\$323,992	\$1,989,011	
Benefits		\$848,382		\$848,382	-	
Wages and Benefits Subtotal	_	\$3,161,385		- \$1,172,374	\$1,989,011	
Services and Supplies	Dist	1				
Services & Supplies	PROP	\$661,533		- \$661,533	-	
537080 Interfnd Exp-Misc	PROP	\$218		\$218	-	
572800 Intra Misc	DISA	(\$8,955)		-	-	
572900 Intra Personnel	DISA	(\$1,289,646)		-	-	
573500 Intra Training	DISA	(\$6,091)			-	
Services and Supplies Subtotal	_	(\$642,941)		- \$661,751	-	
Cost Adjustments						
572800 Intra Misc		\$8,955		<u>-</u>	-	
572900 Intra Personnel		\$1,289,646		<u>-</u>	-	
573500 Intra Training		\$6,091		-	-	
Cost Adjustments Subtotal	_	\$1,304,692		- -	-	
Reallocate Admin		1			-	
Functional Costs	_	\$3,823,136		\$1,834,125	\$1,989,011	

Date Printed: 6/21/2017

73001 Purchasing Schedule 9.5

Service to Service Costs

			Purchasing		
		Second	Services - PO	Support	
Department	First Incoming	Incoming	Count	Services	
11001 County Executive Office	\$3,392	-	\$475	\$2,917	
11001 County Executive Office	=	\$13	\$2	\$11	
13001 Auditor-Controller	\$4,125	-	\$578	\$3,547	
13001 Auditor-Controller	-	\$152	\$21	\$131	
13002 Audits and Specialized Accounting	\$31,639	-	\$4,432	\$27,207	
13002 Audits and Specialized Accounting	-	\$478	\$67	\$411	
13003 Payroll	(\$128)	-	(\$18)	(\$110)	
13003 Payroll	-	\$36	\$5	\$31	
15001 County Counsel	\$38,370	-	\$5,375	\$32,996	
15001 County Counsel	-	\$47	\$7	\$40	
11301 Human Resources	\$10,628	-	\$1,489	\$9,139	
11301 Human Resources	-	\$137	\$19	\$118	
73001 Purchasing	-	\$35	\$5	\$30	
72007 EDA Parking	-	\$812	\$114	\$699	
Subtotals	\$88,027	\$1,711	\$12,570	\$77,168	
Functional Costs	\$3,823,1	36	\$1,834,125	\$1,989,011	
Total Allocated Costs	\$3,912,8	374	\$1,846,695	\$2,066,179	

Default Salary Distribution

Date Printed: 6/21/2017

73001 Purchasing Schedule 9.6.1

Detail Allocations - Purchasing Services - PO Count

-	Allocation	Allocation			Department		
Department	Units	Percent	1st Allocation	Direct Billed	Allocation	2nd Allocation	Total
11001 County Executive Office	89	0.043%	\$785	-	\$785	-	\$785
13001 Auditor-Controller	96	0.046%	\$847	-	\$847	-	\$847
13002 Audits and Specialized Accounting	14	0.007%	\$124	-	\$124	-	\$124
13003 Payroll	16	0.008%	\$141	-	\$141	-	\$141
15001 County Counsel	66	0.032%	\$582	-	\$582	-	\$582
11301 Human Resources	362	0.173%	\$3,194	-	\$3,194	-	\$3,194
73001 Purchasing	4	0.002%	\$35	-	\$35	-	\$35
72001 EDA FM - Admin	299	0.143%	\$2,638	-	\$2,638	-	\$2,638
72006 EDA Energy	176	0.084%	\$1,553	-	\$1,553	-	\$1,553
72007 EDA Parking	96	0.046%	\$847	-	\$847	-	\$847
10001 Board of Supervisors	250	0.119%	\$2,206	-	\$2,206	-	\$2,206
10002 Assessment Appeals Board	10	0.005%	\$88	-	\$88	-	\$88
11010 Contribution to Other Funds	1	0.000%	\$9	-	\$9	-	\$9
11029 Legislative-Admin Support	23	0.011%	\$203	-	\$203	-	\$203
37050-11034 Teeter Debt Service	2	0.001%	\$18	-	\$18	-	\$18
30500-11037 Devel. Impact Fee Op Org	6	0.003%	\$53	=	\$53	-	\$53
11038 EO Subfund Operations	15	0.007%	\$132	-	\$132	-	\$132
11039 Court Facilities	44	0.021%	\$388	-	\$388	-	\$388
11044 Grand Jury Admin	4	0.002%	\$35	-	\$35	-	\$35
11050 Natl Pollutant Dschrg Elim Sys	4	0.002%	\$35	-	\$35	-	\$35
11099 Indigent Defense	1	0.000%	\$9	-	\$9	-	\$9
22000-11303 Air Quality Division	43	0.021%	\$379	-	\$379	-	\$379
46020-11307 Property Insurance	2	0.001%	\$18	-	\$18	-	\$18
46100-11308 Workers Compensation	90	0.043%	\$794	-	\$794	-	\$794
45960-11310 Liability Insurance	99	0.047%	\$873	-	\$873	-	\$873
46080-11311 Unemployment Insurance	1	0.000%	\$9	-	\$9	-	\$9
46040-11313 Safety Loss Control	113	0.054%	\$997	-	\$997	-	\$997
47000-11318 Temporary Assistance	164	0.078%	\$1,447	-	\$1,447	-	\$1,447



Date Printed: 6/21/2017

73001 Purchasing Schedule 9.6.1

Detail Allocations - Purchasing Services - PO Count (continued)

	Allocation	Allocation			Department		
Department	Units	Percent	1st Allocation	Direct Billed	Allocation	2nd Allocation	Total
45800-11320 Exclusive Provider Option	212	0.101%	\$1,870	=	\$1,870	-	\$1,870
46100-11322 Employee Assistance Services	48	0.023%	\$423	-	\$423	-	\$423
46120-11329 Occupational Health & Wellness	199	0.095%	\$1,756	-	\$1,756	-	\$1,756
46100-11330 Culture of Health	56	0.027%	\$494	-	\$494	-	\$494
22050-11501 CFD Assessment Dist Admin	8	0.004%	\$71	-	\$71	-	\$71
12001 Assessor	385	0.184%	\$3,397	-	\$3,397	-	\$3,397
12002 County Clerk-Recorder	730	0.349%	\$6,441	-	\$6,441	\$1	\$6,442
45100-12003 Records Mgmt & Archives Program	96	0.046%	\$847	-	\$847	-	\$847
33600-12004 CREST	256	0.122%	\$2,259	-	\$2,259	-	\$2,259
14001 Treasurer-Tax Collector	312	0.149%	\$2,753	-	\$2,753	-	\$2,753
17001 Registrar of Voters	294	0.140%	\$2,594	=	\$2,594	-	\$2,594
21100-19001 AgencyAdministration	105	0.050%	\$926	-	\$926	-	\$926
21350-19002 HUD-CDBG Home Grants	39	0.019%	\$344	-	\$344	-	\$344
21550-19003 Workforce Development	126	0.060%	\$1,112	-	\$1,112	-	\$1,112
40600-19004 Housing Authority (County)	1	0.000%	\$9	-	\$9	-	\$9
21100-19005 Single Family Revenue Bond	11	0.005%	\$97	-	\$97	-	\$97
21200-19007 EDA/County Free Library	134	0.064%	\$1,182	-	\$1,182	-	\$1,182
60045-19009 Successor Agency to the RDA	19	0.009%	\$168	-	\$168	-	\$168
19010 Economic Development	235	0.112%	\$2,073	-	\$2,073	-	\$2,073
22100-19107 County Airports	168	0.080%	\$1,482	-	\$1,482	-	\$1,482
22200-19201 Fair And National Date Fest	92	0.044%	\$812	-	\$812	-	\$812
19301 Edward Dean Museum	16	0.008%	\$141	-	\$141	-	\$141
22001 District Attorney	998	0.477%	\$8,805	-	\$8,805	\$1	\$8,806
22002 District Attorney Forensic	13	0.006%	\$115	-	\$115	-	\$115
23001 Riv Co Dep of Child Supt Svcs	402	0.192%	\$3,547	-	\$3,547	-	\$3,547
24001 Public Defender	530	0.253%	\$4,676	-	\$4,676	\$1	\$4,677
25001 Sheriff Administration	337	0.161%	\$2,973	-	\$2,973	-	\$2,973
25002 Sheriff Support	1,362	0.651%	\$12,016	-	\$12,016	\$2	\$12,018
25003 Sheriff Patrol	8,393	4.010%	\$74,048	-	\$74,048	\$10	\$74,058
25004 Sheriff Corrections	5,166	2.468%	\$45,578	-	\$45,578	\$6	\$45,584

Date Printed: 6/21/2017

73001 Purchasing Schedule 9.6.1

Detail Allocations - Purchasing Services - PO Count (continued)

	Allocation	Allocation			Department		
Department	Units	Percent	1st Allocation	Direct Billed	Allocation	2nd Allocation	Total
25005 Sheriff Court Services	335	0.160%	\$2,956	-	\$2,956	-	\$2,956
25006 CAC Security	10	0.005%	\$88	-	\$88	-	\$88
25007 Ben Clark Training Center	1,641	0.784%	\$14,478	-	\$14,478	\$2	\$14,480
25010 Sheriff Coroner	664	0.317%	\$5,858	-	\$5,858	\$1	\$5,859
25011 Sheriff -Public Administrator	92	0.044%	\$812	-	\$812	-	\$812
22250-25051 Sheriff Cal-ID	109	0.052%	\$962	-	\$962	-	\$962
22250-25052 Sheriff Cal-DNA	1	0.000%	\$9	-	\$9	-	\$9
22250-25053 Sheriff Cal-Photo	12	0.006%	\$106	-	\$106	-	\$106
37200-26001 Juvenile Hall	5,616	2.683%	\$49,548	-	\$49,548	\$6	\$49,554
26002 Probation	2,138	1.022%	\$18,863	-	\$18,863	\$2	\$18,865
26004 Court Placement Care	4	0.002%	\$35	=	\$35	-	\$35
26007 Administration & Support	278	0.133%	\$2,453	-	\$2,453	-	\$2,453
30300-27001 Cont & Land Aqu-Fire	6	0.003%	\$53	-	\$53	-	\$53
27002 Fire Protection	11,135	5.320%	\$98,240	-	\$98,240	\$13	\$98,253
27004 Fire Protection-Contract Svc	1,462	0.699%	\$12,899	-	\$12,899	\$2	\$12,901
28001 Agricultural Commisioner	54	0.026%	\$476	-	\$476	-	\$476
20200-31002 TLMA Administrative Services	127	0.061%	\$1,120	-	\$1,120	-	\$1,120
20200-31003 Consolidated Counter Services	103	0.049%	\$909	-	\$909	-	\$909
20200-31005 Environmental Programs	15	0.007%	\$132	-	\$132	-	\$132
20250-31101 Building & Safety	9,547	4.562%	\$84,230	-	\$84,230	\$11	\$84,241
31201 Planning	8,347	3.988%	\$73,643	-	\$73,643	\$10	\$73,653
20000-31301 Transportation	5,445	2.602%	\$48,039	-	\$48,039	\$6	\$48,045
20260-31302 Surveyor	155	0.074%	\$1,368	-	\$1,368	-	\$1,368
20000-31305 Transportation Const Projects	2,521	1.205%	\$22,242	-	\$22,242	\$3	\$22,245
20000-31307 Transportation Equipment	2,801	1.338%	\$24,712	-	\$24,712	\$3	\$24,715
22650-31308 TLMA ALUC	272	0.130%	\$2,400	-	\$2,400	-	\$2,400
31401 Code Enforcement	962	0.460%	\$8,487	-	\$8,487	\$1	\$8,488
41001 MH-Public Guardian	407	0.194%	\$3,591	-	\$3,591	-	\$3,591
41002 RUHS- Behavioral Health Treatment	14,074	6.725%	\$124,170	-	\$124,170	\$16	\$124,186
41003 Detention	153	0.073%	\$1,350	-	\$1,350	-	\$1,350

Date Printed: 6/21/2017

73001 Purchasing Schedule 9.6.1

Detail Allocations - Purchasing Services - PO Count (continued)

	Allocation	Allocation			Department		
Department	Units	Percent	1st Allocation	Direct Billed	Allocation	2nd Allocation	Total
41004 MH Administration	988	0.472%	\$8,717	=	\$8,717	\$1	\$8,718
41005 Mental Health Substance Abuse	1,867	0.892%	\$16,472	-	\$16,472	\$2	\$16,474
42001 RUHS- Public Health	2,506	1.197%	\$22,110	-	\$22,110	\$3	\$22,113
42002 California Childrens Services	298	0.142%	\$2,629	-	\$2,629	-	\$2,629
42004 Environmental Health	718	0.343%	\$6,335	-	\$6,335	\$1	\$6,336
42006 Animal Control Services	2,516	1.202%	\$22,198	-	\$22,198	\$3	\$22,201
42007 RUHS- Ambulatory Care	2,667	1.274%	\$23,530	-	\$23,530	\$3	\$23,533
40050-43001 RUHS - Medical Center	62,673	29.946%	\$552,941	-	\$552,941	\$72	\$553,013
43002 Med Indigent Services Program	211	0.101%	\$1,862	-	\$1,862	-	\$1,862
43003 Correctional Health Systems	769	0.367%	\$6,785	-	\$6,785	\$1	\$6,786
40200-45001 Department of Waste Resources	4,997	2.388%	\$44,087	-	\$44,087	\$6	\$44,093
65730-51001 DPSS Administration	2,356	1.126%	\$20,786	-	\$20,786	\$3	\$20,789
51004 DPSS Other Aid	15	0.007%	\$132	=	\$132	=	\$132
21300-51006 DPSS - Homeless	13	0.006%	\$115	=	\$115	=	\$115
21050-52001 Local Initiative Admin DCA	286	0.137%	\$2,523	-	\$2,523	-	\$2,523
21050-52002 DCA-Local Initiative Program	312	0.149%	\$2,753	-	\$2,753	-	\$2,753
21050-52003 DCA-Other Programs	25	0.012%	\$221	-	\$221	-	\$221
21450-53001 Office of Aging-Title III	2,190	1.046%	\$19,322	-	\$19,322	\$3	\$19,325
54001 Veterans Services	9	0.004%	\$79	-	\$79	-	\$79
63001 Cooperative Extension	5	0.002%	\$44	-	\$44	-	\$44
47200-72002 EDA-Custodial Services	426	0.204%	\$3,758	-	\$3,758	-	\$3,758
47210-72003 EDA-Maintenance Services	12,100	5.782%	\$106,754	-	\$106,754	\$14	\$106,768
47220-72004 EDA-Real Estate	567	0.271%	\$5,002	-	\$5,002	\$1	\$5,003
72005 EDA-Project Management	363	0.173%	\$3,203	-	\$3,203	-	\$3,203
30100-72008 EDA-Capital Projects	800	0.382%	\$7,058	-	\$7,058	\$1	\$7,059
45600-73003 Printing Services	584	0.279%	\$5,152	-	\$5,152	\$1	\$5,153
45700-73004 Supply Services	1,052	0.503%	\$9,281	-	\$9,281	\$1	\$9,282
45300-73005 Fleet Services	3,282	1.568%	\$28,956	-	\$28,956	\$4	\$28,960
45620-73006 Central Mail Services	52	0.025%	\$459	-	\$459	-	\$459
45500-74001 Information Technology	1,785	0.853%	\$15,748	-	\$15,748	\$2	\$15,750

Date Printed: 6/21/2017

73001 Purchasing Schedule 9.6.1

Detail Allocations - Purchasing Services - PO Count (continued)

	Allocation	Allocation			Department		
Department	Units	Percent	1st Allocation	Direct Billed	Allocation	2nd Allocation	Total
45520-74006 RCIT Communications Solutions	3,443	1.645%	\$30,376	-	\$30,376	\$4	\$30,380
22570-74009 RCIT Geographical Info System	25	0.012%	\$221	-	\$221	-	\$221
925002 CORAL-General Govt	32	0.015%	\$282	-	\$282	-	\$282
25400-931104 Regnl Parks & Open-Space Dist	1,842	0.880%	\$16,251	-	\$16,251	\$2	\$16,253
51470-937001 Van Horn Regional Treatment	4	0.002%	\$35	-	\$35	-	\$35
25800-938001 RCCFC - Agency	553	0.264%	\$4,879	-	\$4,879	\$1	\$4,880
15100-947200 Flood Cont Dist Admin	4,841	2.313%	\$42,710	-	\$42,710	\$6	\$42,716
900101-915301 Various CSAs	306	0.146%	\$2,700	-	\$2,700	-	\$2,700
00 All Other	489	0.234%	\$4,314	-	\$4,314	\$1	\$4,315
2nd Alloc Remains	-	-	-	-	-	\$7	\$7
Subtotals	209,286	100.000%	\$1,846,455	-	\$1,846,455	\$240	\$1,846,695
Direct Billed					-		-
Total Full Functional Cost					\$1,846,455		\$1,846,695

Allocation Basis: # of PO per DeptID

Date Printed: 6/21/2017

73001 Purchasing Schedule 9.6.2

Detail Allocations - Support Services

	Allocation	Allocation			Department		
Department	Units	Percent	1st Allocation	Direct Billed	Allocation	2nd Allocation	Total
72001 EDA FM - Admin	142,282	7.153%	\$147,697	(\$142,282)	\$5,415	\$105	\$5,520
10001 Board of Supervisors	42,364	2.130%	\$43,976	(\$42,364)	\$1,612	\$31	\$1,643
37200-26001 Juvenile Hall	127,672	6.419%	\$132,531	(\$127,672)	\$4,859	\$94	\$4,953
27002 Fire Protection	266,053	13.376%	\$276,178	(\$266,053)	\$10,125	\$197	\$10,322
20200-31002 TLMA Administrative Services	77,328	3.888%	\$80,271	(\$77,328)	\$2,943	\$57	\$3,000
41001 MH-Public Guardian	280,795	14.117%	\$291,481	(\$280,795)	\$10,686	\$208	\$10,894
42001 RUHS- Public Health	137,111	6.893%	\$142,329	(\$137,111)	\$5,218	\$101	\$5,319
40050-43001 RUHS - Medical Center	190,611	9.583%	\$197,865	(\$190,611)	\$7,254	\$141	\$7,395
40200-45001 Department of Waste Resources	76,209	3.832%	\$79,109	(\$76,209)	\$2,900	\$56	\$2,956
65730-51001 DPSS Administration	291,277	14.644%	\$302,362	(\$291,277)	\$11,085	\$215	\$11,300
45700-73004 Supply Services	55,243	2.777%	\$57,345	(\$55,243)	\$2,102	\$41	\$2,143
45300-73005 Fleet Services	64,092	3.222%	\$66,531	(\$64,092)	\$2,439	\$47	\$2,486
45500-74001 Information Technology	237,974	11.964%	\$247,031	(\$237,974)	\$9,057	\$176	\$9,233
2nd Alloc Remains	=	-	-	=	=	\$2	\$2
Subtotals	1,989,011	100.000%	\$2,064,708	(\$1,989,011)	\$75,697	\$1,471	\$77,168
Direct Billed					\$1,989,011		\$1,989,011
Total Full Functional Cost					\$2,064,708		\$2,066,179

Allocation Basis: Direct Cost of Svcs

Date Printed: 6/21/2017

73001 Purchasing Schedule 9.7

Summary of Allocated Costs

January of Allocatoa Costs	I	
Department Total	Purchasing Services - PO Count	Support Services
11001 County Executive Office \$78		-
13001 Auditor-Controller \$84	7 \$847	-
13002 Audits and Specialized Accounting \$12	4 \$124	-
13003 Payroll \$14	1 \$141	-
15001 County Counsel \$58	2 \$582	-
11301 Human Resources \$3,19	4 \$3,194	-
73001 Purchasing \$3	5 \$35	-
72001 EDA FM - Admin \$8,15	8 \$2,638	\$5,520
72006 EDA Energy \$1,55	3 \$1,553	-
72007 EDA Parking \$84	7 \$847	-
Subtotal for CSD \$16,26	6 \$10,746	\$5,520
40004 D	ol #0.000	A 4 040
10001 Board of Supervisors \$3,84		\$1,643
10002 Assessment Appeals Board \$8		-
11010 Contribution to Other Funds \$		-
11029 Legislative-Admin Support \$20		-
37050-11034 Teeter Debt Service \$1	· ·	-
30500-11037 Devel. Impact Fee Op Org \$5		-
11038 EO Subfund Operations \$13		-
11039 Court Facilities \$38		-
11044 Grand Jury Admin \$3		-
11050 Natl Pollutant Dschrg Elim Sys \$3		-
11099 Indigent Defense \$		-
22000-11303 Air Quality Division \$37		-
46020-11307 Property Insurance \$1		-
46100-11308 Workers Compensation \$79	4 \$794	-

Date Printed: 6/21/2017

73001 Purchasing Schedule 9.7

	Purchasing	_
Department Total	Services - PO Count	Support Services
	73 \$873	-
46080-11311 Unemployment Insurance	\$9 \$9	-
• •	97 \$997	-
47000-11318 Temporary Assistance \$1,		-
45800-11320 Exclusive Provider Option \$1,	\$1,870	-
46100-11322 Employee Assistance Services \$	23 \$423	-
46120-11329 Occupational Health & Wellness \$1,	56 \$1,756	-
46100-11330 Culture of Health \$.94 \$494	-
22050-11501 CFD Assessment Dist Admin	71 \$71	-
12001 Assessor \$3,	97 \$3,397	-
12002 County Clerk-Recorder \$6,	42 \$6,442	-
45100-12003 Records Mgmt & Archives Program \$	\$47 \$847	-
33600-12004 CREST \$2,	\$2,259	-
14001 Treasurer-Tax Collector \$2,	\$2,753	-
17001 Registrar of Voters \$2,	\$2,594	-
21100-19001 AgencyAdministration \$	26 \$926	-
21350-19002 HUD-CDBG Home Grants \$	\$344	-
21550-19003 Workforce Development \$1,	12 \$1,112	-
40600-19004 Housing Authority (County)	\$9 \$9	-
21100-19005 Single Family Revenue Bond	97 \$97	-
21200-19007 EDA/County Free Library \$1,	82 \$1,182	-
60045-19009 Successor Agency to the RDA \$	68 \$168	-
19010 Economic Development \$2,	73 \$2,073	-
22100-19107 County Airports \$1,	\$1,482	-
22200-19201 Fair And National Date Fest \$	12 \$812	-
19301 Edward Dean Museum \$	41 \$141	-
22001 District Attorney \$8,	\$8,806	-
22002 District Attorney Forensic \$	15 \$115	-
23001 Riv Co Dep of Child Supt Svcs \$3,	\$3,547	-
24001 Public Defender \$4,	\$4,677	-

Date Printed: 6/21/2017

73001 Purchasing Schedule 9.7

,			
		Purchasing	
		Services - PO	Support
Department	Total	Count	Services
25001 Sheriff Administration	\$2,973		-
25002 Sheriff Support	\$12,018	· ·	=
25003 Sheriff Patrol	\$74,058	\$74,058	-
25004 Sheriff Corrections	\$45,584	\$45,584	-
25005 Sheriff Court Services	\$2,956	\$2,956	-
25006 CAC Security	\$88	\$88	-
25007 Ben Clark Training Center	\$14,480	\$14,480	-
25010 Sheriff Coroner	\$5,859	\$5,859	-
25011 Sheriff -Public Administrator	\$812	\$812	-
22250-25051 Sheriff Cal-ID	\$962	\$962	-
22250-25052 Sheriff Cal-DNA	\$9	\$9	-
22250-25053 Sheriff Cal-Photo	\$106	\$106	-
37200-26001 Juvenile Hall	\$54,507	\$49,554	\$4,953
26002 Probation	\$18,865	\$18,865	-
26004 Court Placement Care	\$35	\$35	-
26007 Administration & Support	\$2,453	\$2,453	-
30300-27001 Cont & Land Aqu-Fire	\$53	\$53	-
27002 Fire Protection	\$108,575	\$98,253	\$10,322
27004 Fire Protection-Contract Svc	\$12,901	\$12,901	-
28001 Agricultural Commisioner	\$476	\$476	-
20200-31002 TLMA Administrative Services	\$4,120	\$1,120	\$3,000
20200-31003 Consolidated Counter Services	\$909	\$909	-
20200-31005 Environmental Programs	\$132	\$132	-
20250-31101 Building & Safety	\$84,241	\$84,241	-
31201 Planning	\$73,653	\$73,653	-
20000-31301 Transportation	\$48,045		-
20260-31302 Surveyor	\$1,368	\$1,368	-
20000-31305 Transportation Const Projects	\$22,245		-
20000-31307 Transportation Equipment	\$24,715		-
22650-31308 TLMA ALUC	\$2,400		-
	Ţ=, .00	Ţ_, .00	

Date Printed: 6/21/2017

73001 Purchasing Schedule 9.7

		Purchasing	
		Services - PO	Support
Department	Total	Count	Services
31401 Code Enforcement	\$8,488	\$8,488	-
41001 MH-Public Guardian	\$14,485	\$3,591	\$10,894
41002 RUHS- Behavioral Health Treatment	\$124,186		-
41003 Detention	\$1,350	\$1,350	-
41004 MH Administration	\$8,718	\$8,718	-
41005 Mental Health Substance Abuse	\$16,474	\$16,474	-
42001 RUHS- Public Health	\$27,432	\$22,113	\$5,319
42002 California Childrens Services	\$2,629	\$2,629	-
42004 Environmental Health	\$6,336	\$6,336	-
42006 Animal Control Services	\$22,201	\$22,201	-
42007 RUHS- Ambulatory Care	\$23,533	\$23,533	-
40050-43001 RUHS - Medical Center	\$560,409	\$553,013	\$7,395
43002 Med Indigent Services Program	\$1,862	\$1,862	-
43003 Correctional Health Systems	\$6,786	\$6,786	-
40200-45001 Department of Waste Resources	\$47,049	\$44,093	\$2,956
65730-51001 DPSS Administration	\$32,089	\$20,789	\$11,300
51004 DPSS Other Aid	\$132	\$132	-
21300-51006 DPSS - Homeless	\$115	\$115	-
21050-52001 Local Initiative Admin DCA	\$2,523	\$2,523	-
21050-52002 DCA-Local Initiative Program	\$2,753	\$2,753	-
21050-52003 DCA-Other Programs	\$221	\$221	-
21450-53001 Office of Aging-Title III	\$19,325	\$19,325	-
54001 Veterans Services	\$79	\$79	-
63001 Cooperative Extension	\$44	\$44	-
47200-72002 EDA-Custodial Services	\$3,758	\$3,758	-
47210-72003 EDA-Maintenance Services	\$106,768		-
47220-72004 EDA-Real Estate	\$5,003	\$5,003	-
72005 EDA-Project Management	\$3,203		-
30100-72008 EDA-Capital Projects	\$7,059		-
45600-73003 Printing Services	\$5,153		_
	ψ0,100	\$3,.00	

Date Printed: 6/21/2017

73001 Purchasing Schedule 9.7

		Purchasing Services - PO	Support
Department	Total	Count	Support Services
45700-73004 Supply Services	\$11,426	\$9,282	\$2,143
45300-73005 Fleet Services	\$31,446	\$28,960	\$2,486
45620-73006 Central Mail Services	\$459	\$459	-
45500-74001 Information Technology	\$24,983	\$15,750	\$9,233
45520-74006 RCIT Communications Solutions	\$30,380	\$30,380	-
22570-74009 RCIT Geographical Info System	\$221	\$221	-
925002 CORAL-General Govt	\$282	\$282	-
25400-931104 Regnl Parks & Open-Space Dist	\$16,253	\$16,253	-
51470-937001 Van Horn Regional Treatment	\$35	\$35	-
25800-938001 RCCFC - Agency	\$4,880	\$4,880	-
15100-947200 Flood Cont Dist Admin	\$42,716	\$42,716	-
900101-915301 Various CSAs	\$2,700	\$2,700	-
00 All Other	\$4,315	\$4,315	-
2nd Alloc Remains	\$9	\$7	\$2
Totals	\$1,923,863	\$1,846,695	\$77,168
Direct Billed	\$1,989,011	-	\$1,989,011
Total Full Functional Cost	\$3,912,874	\$1,846,695	\$2,066,179
Less Direct Billed	(\$1,989,011)	-	(\$1,989,011)
Less CSD Amounts	(\$16,266)	(\$10,746)	(\$5,520)
Total Receiving Department Allocation	\$1,907,597	\$1,835,949	\$71,648

Fiscal Year 2015/2016 Actual For Use In Year 2017/2018

Narratives

County of Riverside OMB A-87 Cost Allocation Plan

Date Printed: 6/21/2017

72001 EDA FM - Admin Schedule 10.1

Administrative cost for Facilities Management allocated to Economic Development Agency (EDA) departments.

Costs are allocated quarterly based on each division's proportionate share of administrative time charges; cost plan allocates total administrative cost less those directly billed.

Allocates total administrative costs of EDA - Facilities Management to EDA departments based on direct charges.



Date Printed: 6/21/2017

72001 EDA FM - Admin Schedule 10.2

Revenue Reconciliation

						General	
Account	Account Description	on	Amount	Off the Top	Direct Billed	Government	Description
C/A	572400 Intra-Internal Charges		\$2,070,125	-	\$2,070,125	-	
C/A	573900 Intra-Payroll Distribution		\$260,170	-	\$260,170	-	
		Total for C/A	\$2,330,295	-	\$2,330,295	-	
REV	777520 Reimb. for Services		\$2,880,891	-	\$2,880,891	-	
REV	777540 Reimb. of Salaries		\$346,910	-	\$346,910	-	
REV	778330 Interfnd Salary Reimb.		\$190,873	=	\$190,873	-	
REV	781360 Other Misc Revenue		\$8,974	-	-	\$8,974 Sales tax refund	
		Total for REV	\$3,427,648	-	\$3,418,674	\$8,974	

\$5,757,943	Total per Books	
(\$8,974)	Less General Government	
-	Less Off the Top	
(\$5,748,969)	Less Direct Billed	
	Difference	



Fiscal Year 2015/2016 Actual For Use In Year 2017/2018

County of Riverside OMB A-87 Cost Allocation Plan

Date Printed: 6/21/2017

72001 EDA FM - Admin Schedule 10.3

Labor Distribution Summary No Labor Distribution

Date Printed: 6/21/2017

72001 EDA FM - Admin Schedule 10.4

Schedule of costs to be allocated

			General &		
-		Amount	Admin	Admi	nistration
	Total %			-	100.000%
Wages and Benefits					_
Salaries		\$3,027,396			\$3,027,396
Benefits		\$1,225,072			\$1,225,072
Wages and Benefits Subtotal	_	\$4,252,468		- (\$4,252,468
Services and Supplies	Dist				
Services & Supplies	PROP	\$873,362		-	\$873,362
Equipment Office	PROP	\$6,521		-	\$6,521
536920 Interfund Exp-Gen Offic E	PROP	\$174,509		-	\$174,509
537000 Interfnd Exp Lease	PROP	\$25,640		-	\$25,640
537080 Interfnd Exp-Misc	PROP	\$4,837		-	\$4,837
537180 Interfnd Exp-Salary Reimt	PROP	\$420,605		-	\$420,605
572400 Intra Internal Charges	DISA	(\$2,070,125)		-	-
573900 Intra Payroll Dist	DISA	(\$260,170)		-	-
Services and Supplies Subtotal	_	(\$824,821)		- (\$1,505,474
Cost Adjustments		1			
572400 Intra Internal Charges		\$2,070,125		-	-
573900 Intra Payroll Dist		\$260,170		-	-
Cost Adjustments Subtotal	_	\$2,330,295		-	-
Reallocate Admin		ı		_	_
Functional Costs	_	\$5,757,942			\$5,757,942

Date Printed: 6/21/2017

72001 EDA FM - Admin Schedule 10.5

Service to Service Costs

	Second	
	Incoming	Administration
\$32,970	-	\$32,970
\$7,113	-	\$7,113
\$4,549	-	\$4,549
-	\$17	\$17
\$13,253	-	\$13,253
-	\$485	\$485
\$26,817	-	\$26,817
-	\$405	\$405
(\$193)	-	(\$193)
-	\$55	\$55
\$6,034	-	\$6,034
-	\$207	\$207
\$8,053	-	\$8,053
-	\$105	\$105
-	\$42,619	\$42,619
-	\$5,421	\$5,421
\$98,595	\$49,313	\$147,909
\$5,757,	942	\$5,757,942
\$5,905,	851	\$5,905,851
	\$7,113 \$4,549 - \$13,253 - \$26,817 - (\$193) - \$6,034 - \$8,053 - - - \$98,595	First Incoming Incoming \$32,970 - \$7,113 - \$4,549 - - \$17 \$13,253 - - \$485 \$26,817 - - \$405 (\$193) - - \$55 \$6,034 - - \$207 \$8,053 - - \$105 - \$42,619 - \$5,421

Default Proportional Distribution

Date Printed: 6/21/2017

72001 EDA FM - Admin Schedule 10.6.1

Detail Allocations - Administration

	Allocation	Allocation			Department		
Department	Units	Percent	1st Allocation	Direct Billed	Allocation	2nd Allocation	Total
72006 EDA Energy	1,392,340	24.219%	\$1,418,392	(\$1,392,340)	\$26,052	\$11,943	\$37,995
72007 EDA Parking	232,296	4.041%	\$236,642	(\$232,296)	\$4,346	\$1,993	\$6,339
21100-19001 AgencyAdministration	98,542	1.714%	\$100,386	(\$98,542)	\$1,844	\$845	\$2,689
21350-19002 HUD-CDBG Home Grants	588	0.010%	\$599	(\$588)	\$11	\$5	\$16
21550-19003 Workforce Development	1,015	0.018%	\$1,034	(\$1,015)	\$19	\$9	\$28
40600-19004 Housing Authority (County)	50,785	0.883%	\$51,735	(\$50,785)	\$950	\$436	\$1,386
19010 Economic Development	338	0.006%	\$344	(\$338)	\$6	\$3	\$9
22100-19107 County Airports	63,041	1.097%	\$64,221	(\$63,041)	\$1,180	\$541	\$1,721
22200-19201 Fair And National Date Fest	26,798	0.466%	\$27,299	(\$26,798)	\$501	\$230	\$731
47200-72002 EDA-Custodial Services	696,396	12.113%	\$709,426	(\$696,396)	\$13,030	\$5,974	\$19,004
47210-72003 EDA-Maintenance Services	1,697,991	29.536%	\$1,729,762	(\$1,697,991)	\$31,771	\$14,565	\$46,336
47220-72004 EDA-Real Estate	729,927	12.697%	\$743,585	(\$729,927)	\$13,658	\$6,261	\$19,919
72005 EDA-Project Management	758,362	13.191%	\$772,552	(\$758,362)	\$14,190	\$6,505	\$20,695
900101-915301 Various CSAs	550	0.010%	\$560	(\$550)	\$10	\$5	\$15
Subtotals	5,748,969	100.000%	\$5,856,537	(\$5,748,969)	\$107,568	\$49,313	\$156,882
Direct Billed					\$5,748,969		\$5,748,969
Total Full Functional Cost					\$5,856,537		\$5,905,851

Allocation Basis: Admin Expenses per dept ID supported

Date Printed: 6/21/2017

72001 EDA FM - Admin Schedule 10.7

Summary of Allocated Costs

Department	Total	Administration
72006 EDA Energy	\$37,995	\$37,995
72007 EDA Parking	\$6,339	\$6,339
Subtotal for CSD	\$44,334	\$44,334
		<u>-</u>
21100-19001 AgencyAdministration	\$2,689	\$2,689
21350-19002 HUD-CDBG Home Grants	\$16	\$16
21550-19003 Workforce Development	\$28	\$28
40600-19004 Housing Authority (County)	\$1,386	\$1,386
19010 Economic Development	\$9	\$9
22100-19107 County Airports	\$1,721	\$1,721
22200-19201 Fair And National Date Fest	\$731	\$731
47200-72002 EDA-Custodial Services	\$19,004	\$19,004
47210-72003 EDA-Maintenance Services	\$46,336	
47220-72004 EDA-Real Estate	\$19,919	
72005 EDA-Project Management	\$20,695	
900101-915301 Various CSAs	\$15	\$15
Totals	\$156,883	\$156,883
Direct Billed	\$5,748,969	\$5,748,969
Total Full Functional Cost	\$5,905,852	\$5,905,852
Less Direct Billed	(\$5,748,969)	(\$5,748,969)
Less CSD Amounts	(\$44,334)	(\$44,334)
Total Receiving Department Allocation	\$112,549	\$112,549

Fiscal Year 2015/2016 Actual For Use In Year 2017/2018

Narratives

County of Riverside OMB A-87 Cost Allocation Plan

Date Printed: 6/21/2017

72006 EDA Energy Schedule 11.1

The Energy Division of Facilities Management is responsible for paying utilities for some county owned buildings and some leased properties. The utility costs for each building facility are allocated to occupants based on square footage.

Utilities Direct Billed - Allocates total utility costs based on the amount directly billed to departments.

Energy Retrofit

Depreciation - Allocates energy retrofit depreciation costs directly to departments supported.



Date Printed: 6/21/2017

72006 EDA Energy Schedule 11.2

Revenue Reconciliation

	General						
Account	Account Description		Amount	Off the Top	Direct Billed	Government	Description
C/A	572800 Intra Misc		\$249,408	-	\$249,408	-	
C/A	573800 Intra-Utilities		\$14,546,740	-	\$14,546,740	=	
C/A	573900 Intra-Payroll Distribution		\$20,009	-	-	\$20,009 Outside	e Agency Unallow
C/A	575300 Intra-Facilities Projects		\$36,911	-	-	\$36,911 Specia	l Projects Unallow
		Total for C/A	\$14,853,068	-	\$14,796,148	\$56,920	
REV	755680 CA Other Operating Grants		\$213,309	-	-	\$213,309 Unallov	wed revenue
REV	776455 Rebates & Refunds		\$66,585	-	-	\$66,585 Rebate	es & refunds - unallowed
REV	777520 Reimb. for Services		\$75,107	-	-	\$75,107 Unallov	wed revenue
REV	777610 Utilities		\$6,412,279	-	\$5,635,752	\$776,527 Outside	e Agency unallowed
REV	778350 Interfnd Utilities		\$1,230,312	-	\$1,230,312	-	
	T	otal for REV	\$7,997,592	-	\$6,866,064	\$1,131,528	

\$22,850,660	Total per Books	
(\$1,188,448)	Less General Government	
-	Less Off the Top	
(\$21,662,212)	Less Direct Billed	
_	Difference	

Fiscal Year 2015/2016 Actual For Use In Year 2017/2018

County of Riverside OMB A-87 Cost Allocation Plan

Date Printed: 6/21/2017

72006 EDA Energy Schedule 11.3

Labor Distribution Summary No Labor Distribution



Date Printed: 6/21/2017

72006 EDA Energy Schedule 11.4

Schedule of costs to be allocated

			General &		Energy Retrofit
		Amount	Admin	Billed	Depreciation
	Total %		-	100.000%	=
Wages and Benefits		***		4	
Salaries		\$279,283	•	\$279,283	
Benefits	_	\$128,239	•	- \$128,239	
Wages and Benefits Subtotal	_	\$407,522		\$407,522	-
Services and Supplies	Dist	1			
Services & Supplies	PROP	\$28,214,844		- \$28,214,844	-
Inter Exp Capital Projects	DISA	\$1,859,827	-		-
Inter Exp Gen Office Exp	PROP	\$2,846	-	\$2,846	-
Inter Exp Salary Reimb	PROP	\$52,372		- \$52,372	
Equipment Other	PROP	\$8,967		- \$8,967	<u>-</u>
572800 Intra-Misc	DISA	(\$249,408)			-
573800 Intra Utilities	DISA	(\$14,546,740)			-
Intra Payroll Dist	DISA	(\$20,009)	-		-
575300 Intra-Facilities Projects	DISA	(\$36,911)			-
Services and Supplies Subtotal	_	\$15,285,788		- \$28,279,029	-
Cost Adjustments		1			
Inter Exp Capital Projects		(\$1,859,827)			-
572800 Intra-Misc		\$249,408			-
573800 Intra Utilities		\$14,546,740			_
Intra Payroll Dist		\$20,009			_
575300 Intra-Facilities Projects		\$36,911			-
Energy Retrofit Depr 15 (7 years le		\$102,635			\$102,635
Cost Adjustments Subtotal	-	\$13,095,876		<u> </u>	
Reallocate Admin	-	, , ,		<u> </u>	
Functional Costs	-	\$28,789,186		- \$28,686,551	\$102,635
i unicuonal Costs	_	\$20,700,700		Ψ=0,000,001	Ψ102,000

Date Printed: 6/21/2017

72006 EDA Energy Schedule 11.5

Service to Service Costs

		Second	Utilities Direct	Energy Retrofit
Department	First Incoming	Incoming	Billed	Depreciation
11001 County Executive Office	\$25,538	-	\$25,447	\$91
11001 County Executive Office	-	\$97	\$97	\$0
13001 Auditor-Controller	\$68,892	-	\$68,646	\$246
13001 Auditor-Controller	-	\$2,592	\$2,583	\$9
13002 Audits and Specialized Accounting	\$7,855	=	\$7,827	\$28
13002 Audits and Specialized Accounting	-	\$115	\$115	\$0
13003 Payroll	(\$22)	-	(\$21)	\$0
13003 Payroll	-	\$6	\$6	\$0
15001 County Counsel	\$204	-	\$203	\$1
15001 County Counsel	-	\$4	\$4	\$0
11301 Human Resources	\$1,125	-	\$1,121	\$4
11301 Human Resources	-	\$24	\$24	\$0
73001 Purchasing	\$1,553	-	\$1,547	\$6
72001 EDA FM - Admin	\$26,052	-	\$25,959	\$93
72001 EDA FM - Admin	-	\$11,943	\$11,900	\$43
Subtotals	\$131,197	\$14,781	\$145,458	\$520
Functional Costs	\$28,789	9,186	\$28,686,551	\$102,635
Total Allocated Costs	\$28,935	5,164	\$28,832,009	\$103,155
		!		

Default Expenditure Distribution

Date Printed: 6/21/2017

72006 EDA Energy Schedule 11.6.1

Detail Allocations - Utilities Direct Billed

	Allocation	Allocation			Department		
Department	Units	Percent	1st Allocation	Direct Billed	Allocation	2nd Allocation	Total
13001 Auditor-Controller	57,624	0.230%	\$66,310	-	\$66,310	-	\$66,310
13002 Audits and Specialized Accounting	7,492	0.030%	\$8,621	-	\$8,621	-	\$8,621
13003 Payroll	11,203	0.045%	\$12,892	-	\$12,892	-	\$12,892
15001 County Counsel	49,653	0.198%	\$57,138	(\$53,994)	\$3,144	-	\$3,144
11301 Human Resources	112,689	0.450%	\$129,675	(\$19,333)	\$110,342	-	\$110,342
72001 EDA FM - Admin	37,036	0.148%	\$42,619	-	\$42,619	-	\$42,619
72007 EDA Parking	142,117	0.568%	\$163,539	-	\$163,539	\$85	\$163,624
10001 Board of Supervisors	197,680	0.789%	\$227,478	-	\$227,478	\$118	\$227,596
10002 Assessment Appeals Board	9,870	0.039%	\$11,358	-	\$11,358	\$6	\$11,364
46100-11322 Employee Assistance Services	2,500	0.010%	\$2,877	(\$2,638)	\$239	\$1	\$240
46120-11329 Occupational Health & Wellness	26,118	0.104%	\$30,055	(\$26,667)	\$3,388	\$16	\$3,404
12001 Assessor	244,519	0.976%	\$281,377	(\$94,540)	\$186,837	\$145	\$186,982
12002 County Clerk-Recorder	226,190	0.903%	\$260,285	(\$231,238)	\$29,047	\$135	\$29,182
45100-12003 Records Mgmt & Archives Program	82,579	0.330%	\$95,027	(\$81,946)	\$13,081	\$49	\$13,130
33600-12004 CREST	2,661	0.011%	\$3,062	-	\$3,062	\$2	\$3,064
14001 Treasurer-Tax Collector	71,747	0.287%	\$82,562	(\$9,295)	\$73,267	\$43	\$73,310
17001 Registrar of Voters	87,012	0.347%	\$100,128	(\$95,657)	\$4,471	\$52	\$4,523
21100-19001 AgencyAdministration	9,522	0.038%	\$10,957	-	\$10,957	\$6	\$10,963
21550-19003 Workforce Development	44,270	0.177%	\$50,943	(\$36,617)	\$14,326	\$26	\$14,352
40600-19004 Housing Authority (County)	314	0.001%	\$361	-	\$361	-	\$361
21200-19007 EDA/County Free Library	789,944	3.154%	\$909,018	(\$841,257)	\$67,761	\$470	\$68,231
22100-19107 County Airports	16,110	0.064%	\$18,538	-	\$18,538	\$10	\$18,548
22200-19201 Fair And National Date Fest	1,151	0.005%	\$1,324	=	\$1,324	\$1	\$1,325
19301 Edward Dean Museum	474	0.002%	\$545	=	\$545	-	\$545
22001 District Attorney	450,272	1.798%	\$518,145	(\$475,468)	\$42,677	\$268	\$42,945
23001 Riv Co Dep of Child Supt Svcs	318,325	1.271%	\$366,308	(\$338,481)	\$27,827	\$189	\$28,016
24001 Public Defender	123,668	0.494%	\$142,309	(\$114,989)	\$27,320	\$74	\$27,394
25001 Sheriff Administration	2,067	0.008%	\$2,379	-	\$2,379	\$1	\$2,380



Date Printed: 6/21/2017

72006 EDA Energy Schedule 11.6.1

Detail Allocations - Utilities Direct Billed (continued)

•	Allocation	Allocation			Department		
Department	Units	Percent	1st Allocation	Direct Billed	Allocation	2nd Allocation	Total
25002 Sheriff Support	366,337	1.463%	\$421,558	(\$269,401)	\$152,157	\$218	\$152,375
25003 Sheriff Patrol	1,326,435	5.297%	\$1,526,378	(\$1,398,333)	\$128,045	\$789	\$128,834
25004 Sheriff Corrections	3,660,743	14.618%	\$4,212,553	(\$2,771,491)	\$1,441,062	\$2,177	\$1,443,239
25005 Sheriff Court Services	11,561	0.046%	\$13,304	-	\$13,304	\$7	\$13,311
25006 CAC Security	3,397	0.014%	\$3,909	-	\$3,909	\$2	\$3,911
25007 Ben Clark Training Center	218,181	0.871%	\$251,069	(\$411,488)	(\$160,419)	\$130	(\$160,289)
25010 Sheriff Coroner	190,390	0.760%	\$219,089	(\$265,067)	(\$45,978)	\$113	(\$45,865)
25011 Sheriff -Public Administrator	32,856	0.131%	\$37,809	(\$6,224)	\$31,585	\$20	\$31,605
37200-26001 Juvenile Hall	838,193	3.347%	\$964,540	(\$810,236)	\$154,304	\$498	\$154,802
26002 Probation	394,799	1.577%	\$454,310	(\$287,350)	\$166,960	\$235	\$167,195
26007 Administration & Support	61,369	0.245%	\$70,620	(\$67,281)	\$3,339	\$36	\$3,375
27002 Fire Protection	796,079	3.179%	\$916,078	(\$845,577)	\$70,501	\$473	\$70,974
27004 Fire Protection-Contract Svc	42,999	0.172%	\$49,481	(\$45,107)	\$4,374	\$26	\$4,400
28001 Agricultural Commisioner	34,527	0.138%	\$39,732	(\$8,650)	\$31,082	\$21	\$31,103
20200-31002 TLMA Administrative Services	31,648	0.126%	\$36,419	-	\$36,419	\$19	\$36,438
20200-31003 Consolidated Counter Services	10,470	0.042%	\$12,048	(\$3,716)	\$8,332	\$6	\$8,338
20250-31101 Building & Safety	15,864	0.063%	\$18,255	(\$1,220)	\$17,035	\$9	\$17,044
31201 Planning	20,836	0.083%	\$23,977	(\$1,220)	\$22,757	\$12	\$22,769
20000-31301 Transportation	236,768	0.945%	\$272,458	(\$229,475)	\$42,983	\$141	\$43,124
20260-31302 Surveyor	14,008	0.056%	\$16,120	(\$4,970)	\$11,150	\$8	\$11,158
20000-31305 Transportation Const Projects	=	-	-	(\$8,206)	(\$8,206)	-	(\$8,206)
20000-31307 Transportation Equipment	27,330	0.109%	\$31,450	(\$24,849)	\$6,601	\$16	\$6,617
22650-31308 TLMA ALUC	770	0.003%	\$886	-	\$886	-	\$886
31401 Code Enforcement	60,991	0.244%	\$70,185	(\$56,266)	\$13,919	\$36	\$13,955
41002 RUHS- Behavioral Health Treatment	1,484,888	5.929%	\$1,708,716	(\$1,579,324)	\$129,392	\$883	\$130,275
42001 RUHS- Public Health	373,608	1.492%	\$429,925	(\$346,822)	\$83,103	\$222	\$83,325
42002 California Childrens Services	41,534	0.166%	\$47,795	(\$44,325)	\$3,470	\$25	\$3,495
42004 Environmental Health	134,190	0.536%	\$154,417	(\$134,854)	\$19,563	\$80	\$19,643
42006 Animal Control Services	581,100	2.320%	\$668,693	(\$623,724)	\$44,969	\$346	\$45,315
42007 RUHS- Ambulatory Care	513,610	2.051%	\$591,030	(\$459,129)	\$131,901	\$305	\$132,206

Date Printed: 6/21/2017

72006 EDA Energy Schedule 11.6.1

Detail Allocations - Utilities Direct Billed (continued)

	Allocation	Allocation			Department		
Department	Units	Percent	1st Allocation	Direct Billed	Allocation	2nd Allocation	Total
40050-43001 RUHS - Medical Center	3,135,253	12.520%	\$3,607,852	(\$3,343,828)	\$264,024	\$1,864	\$265,888
65730-51001 DPSS Administration	2,786,103	11.126%	\$3,206,072	(\$2,906,098)	\$299,974	\$1,657	\$301,631
21050-52002 DCA-Local Initiative Program	19,139	0.076%	\$22,024	(\$20,852)	\$1,172	\$11	\$1,183
21450-53001 Office of Aging-Title III	29,220	0.117%	\$33,625	(\$31,864)	\$1,761	\$17	\$1,778
54001 Veterans Services	8,233	0.033%	\$9,474	(\$7,928)	\$1,546	\$5	\$1,551
63001 Cooperative Extension	24,949	0.100%	\$28,710	(\$17,257)	\$11,453	\$15	\$11,468
47200-72002 EDA-Custodial Services	43,698	0.174%	\$50,285	-	\$50,285	\$26	\$50,311
47210-72003 EDA-Maintenance Services	106,733	0.426%	\$122,822	-	\$122,822	\$63	\$122,885
47220-72004 EDA-Real Estate	740,431	2.957%	\$852,041	(\$762,655)	\$89,386	\$440	\$89,826
45300-73005 Fleet Services	306,974	1.226%	\$353,246	(\$102,716)	\$250,530	\$183	\$250,713
45500-74001 Information Technology	904,653	3.612%	\$1,041,018	(\$934,403)	\$106,615	\$538	\$107,153
45520-74006 RCIT Communications Solutions	496,069	1.981%	\$570,845	(\$380,899)	\$189,946	\$295	\$190,241
22570-74009 RCIT Geographical Info System	560	0.002%	\$644	-	\$644	-	\$644
900101-915301 Various CSAs	6,215	0.025%	\$7,152	-	\$7,152	\$4	\$7,156
00 All Other	1,783,935	7.124%	\$2,052,840	(\$27,287)	\$2,025,553	\$1,061	\$2,026,614
Subtotals	25,042,453	100.000%	\$28,817,281	(\$21,662,212)	\$7,155,069	\$14,728	\$7,169,797
Direct Billed					\$21,662,212		\$21,662,212
Total Full Functional Cost					\$28,817,281		\$28,832,009

Allocation Basis: Direct Bill per department

Date Printed: 6/21/2017

72006 EDA Energy Schedule 11.6.2

Detail Allocations - Energy Retrofit Depreciation

	Allocation	Allocation			Department		
Department	Units	Percent	1st Allocation	Direct Billed	Allocation	2nd Allocation	Total
21100-19001 AgencyAdministration	18,810	4.591%	\$4,733	-	\$4,733	\$2	\$4,735
25001 Sheriff Administration	3,053	0.745%	\$768	-	\$768	-	\$768
25002 Sheriff Support	11,131	2.717%	\$2,801	=	\$2,801	\$1	\$2,802
25003 Sheriff Patrol	6,773	1.653%	\$1,704	-	\$1,704	\$1	\$1,705
25004 Sheriff Corrections	50,006	12.204%	\$12,583	-	\$12,583	\$6	\$12,589
25005 Sheriff Court Services	3,440	0.840%	\$866	=	\$866	=	\$866
26002 Probation	2,821	0.688%	\$710	-	\$710	-	\$710
26007 Administration & Support	1,208	0.295%	\$304	=	\$304	=	\$304
41002 RUHS- Behavioral Health Treatment	22,988	5.610%	\$5,784	=	\$5,784	\$3	\$5,787
41004 MH Administration	23,108	5.639%	\$5,814	-	\$5,814	\$3	\$5,817
42001 RUHS- Public Health	65,504	15.986%	\$16,482	-	\$16,482	\$8	\$16,490
42004 Environmental Health	8,669	2.116%	\$2,181	-	\$2,181	\$1	\$2,182
40050-43001 RUHS - Medical Center	76,962	18.782%	\$19,365	-	\$19,365	\$10	\$19,375
65730-51001 DPSS Administration	115,281	28.134%	\$29,007	-	\$29,007	\$15	\$29,022
2nd Alloc Remains	-	-	-	-	-	\$3	\$3
Subtotals	409,754	100.000%	\$103,103	-	\$103,103	\$53	\$103,155
Direct Billed					-		-
Total Full Functional Cost					\$103,103		\$103,155

Allocation Basis: Direct per department

Date Printed: 6/21/2017

72006 EDA Energy Schedule 11.7

Summary of Allocated Costs

Day and want	Total		Energy Retrofit
Department 13001 Auditor-Controller	Total \$66,310	Billed \$66,310	Depreciation
			-
13002 Audits and Specialized Accounting	\$8,621	\$8,621	-
13003 Payroll	\$12,892		-
15001 County Counsel	\$3,144	. ,	-
11301 Human Resources	\$110,342	. ,	-
72001 EDA FM - Admin	\$42,619		-
72007 EDA Parking	\$163,624		
Subtotal for CSD	\$407,552	\$407,552	-
10001 Board of Supervisors	\$227,596		-
10002 Assessment Appeals Board	\$11,364	\$11,364	-
46100-11322 Employee Assistance Services	\$240	\$240	-
46120-11329 Occupational Health & Wellness	\$3,404	\$3,404	-
12001 Assessor	\$186,982	\$186,982	-
12002 County Clerk-Recorder	\$29,182	\$29,182	-
45100-12003 Records Mgmt & Archives Program	\$13,130	\$13,130	-
33600-12004 CREST	\$3,064	\$3,064	-
14001 Treasurer-Tax Collector	\$73,310	\$73,310	-
17001 Registrar of Voters	\$4,523	\$4,523	-
21100-19001 AgencyAdministration	\$15,698	\$10,963	\$4,735
21550-19003 Workforce Development	\$14,352	\$14,352	-
40600-19004 Housing Authority (County)	\$361	\$361	-
21200-19007 EDA/County Free Library	\$68,231	\$68,231	-
22100-19107 County Airports	\$18,548	\$18,548	-
22200-19201 Fair And National Date Fest	\$1,325		-
19301 Edward Dean Museum	\$545		-
	,		

Date Printed: 6/21/2017

72006 EDA Energy Schedule 11.7

	Hallisiaa Disses	Engage Date : fit
Department Total	Billed	Energy Retrofit Depreciation
22001 District Attorney \$42,94		•
23001 Riv Co Dep of Child Supt Svcs \$28,0	\$28,016	_
24001 Public Defender \$27,3	\$27,394	_
25001 Sheriff Administration \$3,1	\$2,380	\$768
25002 Sheriff Support \$155,1	76 \$152,375	\$2,802
25003 Sheriff Patrol \$130,5	\$128,834	\$1,705
25004 Sheriff Corrections \$1,455,8	27 \$1,443,239	\$12,589
25005 Sheriff Court Services \$14,1	76 \$13,311	\$866
25006 CAC Security \$3,9	11 \$3,911	-
25007 Ben Clark Training Center (\$160,28	9) (\$160,289)	-
25010 Sheriff Coroner (\$45,86	5) (\$45,865)	-
25011 Sheriff -Public Administrator \$31,60	5 \$31,605	-
37200-26001 Juvenile Hall \$154,86)2 \$154,802	-
26002 Probation \$167,90	5 \$167,195	\$710
26007 Administration & Support \$3,6	79 \$3,375	\$304
27002 Fire Protection \$70,9°	74 \$70,974	-
27004 Fire Protection-Contract Svc \$4,46	\$4,400	-
28001 Agricultural Commisioner \$31,10	31,103	-
20200-31002 TLMA Administrative Services \$36,43	\$36,438	-
20200-31003 Consolidated Counter Services \$8,3	\$8,338	-
20250-31101 Building & Safety \$17,0	\$17,044	-
31201 Planning \$22,70	\$22,769	-
20000-31301 Transportation \$43,13	\$43,124	-
20260-31302 Surveyor \$11,15	\$11,158	-
20000-31305 Transportation Const Projects (\$8,20	6) (\$8,206)	-
20000-31307 Transportation Equipment \$6,6	17 \$6,617	-
22650-31308 TLMA ALUC \$88	\$886	-
31401 Code Enforcement \$13,9	\$13,955	-
41002 RUHS- Behavioral Health Treatment \$136,00	\$130,275	\$5,787
41004 MH Administration \$5,8	- 17	\$5,817



Date Printed: 6/21/2017

72006 EDA Energy Schedule 11.7

		name Bi	
Department	Total	Utilities Direct Billed	Energy Retrofit Depreciation
42001 RUHS- Public Health	\$99,815	\$83,325	\$16,490
42002 California Childrens Services	\$3,495	\$3,495	-
42004 Environmental Health	\$21,826	\$19,643	\$2,182
42006 Animal Control Services	\$45,315	\$45,315	-
42007 RUHS- Ambulatory Care	\$132,206	\$132,206	-
40050-43001 RUHS - Medical Center	\$285,263	\$265,888	\$19,375
65730-51001 DPSS Administration	\$330,653	\$301,631	\$29,022
21050-52002 DCA-Local Initiative Program	\$1,183	\$1,183	· ,
21450-53001 Office of Aging-Title III	\$1,778	\$1,778	-
54001 Veterans Services	\$1,551	\$1,551	-
63001 Cooperative Extension	\$11,468	\$11,468	-
47200-72002 EDA-Custodial Services	\$50,311	\$50,311	-
47210-72003 EDA-Maintenance Services	\$122,885	\$122,885	-
47220-72004 EDA-Real Estate	\$89,826	\$89,826	=
45300-73005 Fleet Services	\$250,713	\$250,713	=
45500-74001 Information Technology	\$107,153	\$107,153	-
45520-74006 RCIT Communications Solutions	\$190,241	\$190,241	-
22570-74009 RCIT Geographical Info System	\$644	\$644	-
900101-915301 Various CSAs	\$7,156	\$7,156	-
00 All Other	\$2,026,614	\$2,026,614	-
2nd Alloc Remains	\$3	-	\$3
Totals	\$7,272,953	\$7,169,798	\$103,156
Direct Billed	\$21,662,212	\$21,662,212	-
Total Full Functional Cost	\$28,935,165	\$28,832,010	\$103,156
Less Direct Billed	(\$21,662,212)	(\$21,662,212)	-
Less CSD Amounts	(\$407,552)	(\$407,552)	-
Total Receiving Department Allocation	\$6,865,401	\$6,762,246	\$103,156

Fiscal Year 2015/2016 Actual For Use In Year 2017/2018

County of Riverside OMB A-87 Cost Allocation Plan

Date Printed: 6/21/2017

Narratives

72007 EDA Parking Schedule 12.1

The Economic Development Agency, Facilities Management, Parking Division is responsible for operations, maintenance, and oversight of County owned parking structures and surface lots. Although most of the benefit is to private citizens (employees and the public) and is therefore unallowed, there is some benefit to a few county departments. Some county departments pay for parking on a monthly basis receiving service benefit.

Division costs are divided into two functions. The respective function cost was determined by the percent of revenue coming from County departments compared to private citizens.

Parking - Allocates Parking costs based on direct department billings.

Unallowed - Not further allocated

Date Printed: 6/21/2017

72007 EDA Parking Schedule 12.2

Revenue Reconciliation

					General	
Account	Account Description	Amount	Off the Top	Direct Billed	Government	Description
C/A	574500 Intra-Parking	\$107,205	-	\$106,255	\$950 Reserved Parl	king Deposit
C/A	575400 Intra-Parking Validations	\$38,200	=	\$38,200	-	
	Total for C/A	\$145,405	-	\$144,455	\$950	
REV	731260 Other Fines	\$140,175	=	-	\$140,175 Parking Depos	sits & Citations
REV	741380 Parking	\$292,441	-	-	\$292,441 Parking Depos	sits
REV	741590 Monthly Parking Fees - County	\$793,767	=	\$47,915	\$745,852 County Emplo	yees Parking Fees
REV	741600 Monthly Parking Fees - Non County	\$342,207	-	\$82,990	\$259,217 Parking Depos	sits
REV	79000 PY Cost Reimb.	-	-	-	-	
REV	741610 Parking Validations - County	\$12,000	-	\$12,000	-	
REV	741620 Parking Validations - Non County	\$30,860	-	-	\$30,860 Parking Depos	sits
REV	776455 Rebates & Refunds	\$152,454	-	-	\$152,454 City of Riversi	de lease parking
REV	778440 Interfnd Parking	\$40,105	-	\$40,105	<u>-</u>	
REV	778510 Interfnd Parking Validations	\$8,400	-	\$8,400	-	
REV	781080 Cash Over Short	-	-	-	-	
REV	781360 Other Misc Revenue	\$5,310	-	-	\$5,310 Parking Depos	sits
REV	781800 Parking Revenue	\$18,500	-	\$10,500	\$8,000 Parking Depos	
	Total for REV	\$1,836,219	-	\$201,910	\$1,634,309	

\$1,981,624 (\$1,635,259)	Total per Books Less General Government
-	Less Off the Top
(\$346,365)	Less Direct Billed
	Difference



Fiscal Year 2015/2016 Actual For Use In Year 2017/2018

County of Riverside OMB A-87 Cost Allocation Plan

Date Printed: 6/21/2017

72007 EDA Parking Schedule 12.3

Labor Distribution Summary No Labor Distribution



Date Printed: 6/21/2017

72007 EDA Parking Schedule 12.4

Schedule of costs to be allocated

			General &			
		Amount	Admin	Parking	Unallowed	
	Total %		-	18.860%	81.140%	
Wages and Benefits						
Salaries		\$762,346	-	\$143,778	\$618,568	
Benefits		\$422,111	-	\$79,610	\$342,501	
Wages and Benefits Subtotal		\$1,184,457	=	\$223,389	\$961,068	
Services and Supplies	Dist	1				
Services & Supplies	SAL	\$796,224	-	\$150,168	\$646,056	
Interfnd Exp-Salary Reimb	SAL	\$919	-	\$173	\$746	
574500 Intra Parking	DISA	(\$107,205)	-	Ţ.7 5	ųs	
575400 Intra Parking Validations	DISA	(\$38,200)	-	_	_	
Services and Supplies Subtotal		\$651,738	-	\$150,341	\$646,802	
On at Adirectments	_	i				
Cost Adjustments		¢407.205				
574500 Intra Parking		\$107,205	-	-	-	
575400 Intra Parking Validations		\$38,200	=	=	=	
Cost Adjustments Subtotal	_	\$145,405	-	-	-	
Reallocate Admin			-	-	-	
Functional Costs		\$1,981,600	-	\$373,730	\$1,607,870	

Date Printed: 6/21/2017

72007 EDA Parking Schedule 12.5

Service to Service Costs

Department	First Incoming	Second Incoming	Parking	Unallowed
1 Building Depreciation	\$543,972	-	\$102,593	\$441,379
11001 County Executive Office	\$1,758	-	\$331	\$1,426
11001 County Executive Office	-	\$7	\$1	\$6
13001 Auditor-Controller	\$9,661	-	\$1,822	\$7,839
13001 Auditor-Controller	-	\$351	\$66	\$285
13002 Audits and Specialized Accounting	\$15,620	-	\$2,946	\$12,674
13002 Audits and Specialized Accounting	=	\$235	\$44	\$191
13003 Payroll	(\$104)	-	(\$20)	(\$85)
13003 Payroll	-	\$30	\$6	\$24
15001 County Counsel	\$5	-	\$1	\$4
11301 Human Resources	\$3,292	-	\$621	\$2,671
11301 Human Resources	-	\$98	\$18	\$80
73001 Purchasing	\$847	-	\$160	\$687
72001 EDA FM - Admin	\$4,346	-	\$820	\$3,527
72001 EDA FM - Admin	-	\$1,993	\$376	\$1,617
72006 EDA Energy	\$163,539	-	\$30,844	\$132,696
72006 EDA Energy	-	\$85	\$16	\$69
Subtotals	\$742,935	\$2,799	\$140,645	\$605,088
Functional Costs	\$1,981,6	500	\$373,730	\$1,607,870
Total Allocated Costs	\$2,727,3	334	\$514,375	\$2,212,959
				Not Allocated

Default Salary Distribution

Date Printed: 6/21/2017

72007 EDA Parking Schedule 12.6.1

Detail Allocations - Parking

3	Allocation	Allocation			Department		
Department	Units	Percent	1st Allocation	Direct Billed	Allocation	2nd Allocation	Total
13001 Auditor-Controller	800	0.231%	\$1,187	(\$800)	\$387	-	\$387
15001 County Counsel	2,655	0.767%	\$3,939	(\$2,655)	\$1,284	-	\$1,284
11301 Human Resources	1,800	0.520%	\$2,670	(\$1,800)	\$870	-	\$870
73001 Purchasing	1,680	0.485%	\$2,492	(\$1,680)	\$812	-	\$812
72001 EDA FM - Admin	11,210	3.236%	\$16,631	(\$11,210)	\$5,421	-	\$5,421
10001 Board of Supervisors	115	0.033%	\$171	(\$115)	\$56	-	\$56
10002 Assessment Appeals Board	5,200	1.501%	\$7,714	(\$5,200)	\$2,514	\$8	\$2,522
22000-11303 Air Quality Division	26,865	7.756%	\$39,855	(\$26,865)	\$12,990	\$43	\$13,033
45960-11310 Liability Insurance	2,240	0.647%	\$3,323	(\$2,240)	\$1,083	\$4	\$1,087
46040-11313 Safety Loss Control	1,270	0.367%	\$1,884	(\$1,270)	\$614	\$2	\$616
12001 Assessor	6,025	1.739%	\$8,938	(\$6,025)	\$2,913	\$10	\$2,923
12002 County Clerk-Recorder	5,880	1.698%	\$8,723	(\$5,880)	\$2,843	\$9	\$2,852
45100-12003 Records Mgmt & Archives Program	1,260	0.364%	\$1,869	(\$1,260)	\$609	\$2	\$611
33600-12004 CREST	920	0.266%	\$1,365	(\$920)	\$445	\$1	\$446
14001 Treasurer-Tax Collector	6,500	1.877%	\$9,643	(\$6,500)	\$3,143	\$10	\$3,153
17001 Registrar of Voters	840	0.243%	\$1,246	(\$840)	\$406	\$1	\$407
21100-19001 AgencyAdministration	1,450	0.419%	\$2,151	(\$1,450)	\$701	\$2	\$703
21350-19002 HUD-CDBG Home Grants	1,440	0.416%	\$2,136	(\$1,440)	\$696	\$2	\$698
40600-19004 Housing Authority (County)	200	0.058%	\$297	(\$200)	\$97	=	\$97
21200-19007 EDA/County Free Library	410	0.118%	\$608	(\$410)	\$198	\$1	\$199
19010 Economic Development	4,150	1.198%	\$6,157	(\$4,150)	\$2,007	\$7	\$2,014
22100-19107 County Airports	1,810	0.523%	\$2,685	(\$1,810)	\$875	\$3	\$878
20001 Emergency Management	115	0.033%	\$171	(\$115)	\$56	-	\$56
22001 District Attorney	19,890	5.742%	\$29,508	(\$19,890)	\$9,618	\$32	\$9,650
23001 Riv Co Dep of Child Supt Svcs	8,755	2.528%	\$12,988	(\$8,755)	\$4,233	\$14	\$4,247
24001 Public Defender	1,000	0.289%	\$1,484	(\$1,000)	\$484	\$2	\$486
25002 Sheriff Support	1,640	0.473%	\$2,433	(\$1,640)	\$793	\$3	\$796
25003 Sheriff Patrol	200	0.058%	\$297	(\$200)	\$97	-	\$97



Date Printed: 6/21/2017

72007 EDA Parking Schedule 12.6.1

Detail Allocations - Parking (continued)

	Allocation	Allocation			Department		
Department	Units	Percent	1st Allocation	Direct Billed	Allocation	2nd Allocation	Total
25004 Sheriff Corrections	2,995	0.865%	\$4,443	(\$2,995)	\$1,448	\$5	\$1,453
25010 Sheriff Coroner	1,000	0.289%	\$1,484	(\$1,000)	\$484	\$2	\$486
26007 Administration & Support	1,080	0.312%	\$1,602	(\$1,080)	\$522	\$2	\$524
27002 Fire Protection	3,660	1.057%	\$5,430	(\$3,660)	\$1,770	\$6	\$1,776
28001 Agricultural Commisioner	1,680	0.485%	\$2,492	(\$1,680)	\$812	\$3	\$815
20200-31003 Consolidated Counter Services	1,705	0.492%	\$2,529	(\$1,705)	\$824	\$3	\$827
31201 Planning	3,245	0.937%	\$4,814	(\$3,245)	\$1,569	\$5	\$1,574
20000-31301 Transportation	3,000	0.866%	\$4,451	(\$3,000)	\$1,451	\$5	\$1,456
22650-31308 TLMA ALUC	400	0.115%	\$593	(\$400)	\$193	\$1	\$194
31401 Code Enforcement	400	0.115%	\$593	(\$400)	\$193	\$1	\$194
41002 RUHS- Behavioral Health Treatment	43,030	12.423%	\$63,837	(\$43,030)	\$20,807	\$69	\$20,876
41004 MH Administration	2,110	0.609%	\$3,130	(\$2,110)	\$1,020	\$3	\$1,023
42001 RUHS- Public Health	3,780	1.091%	\$5,608	(\$3,780)	\$1,828	\$6	\$1,834
42004 Environmental Health	2,610	0.754%	\$3,872	(\$2,610)	\$1,262	\$4	\$1,266
42006 Animal Control Services	2,100	0.606%	\$3,115	(\$2,100)	\$1,015	\$3	\$1,018
40050-43001 RUHS - Medical Center	840	0.243%	\$1,246	(\$840)	\$406	\$1	\$407
43003 Correctional Health Systems	1,300	0.375%	\$1,929	(\$1,300)	\$629	\$2	\$631
40200-45001 Department of Waste Resources	850	0.245%	\$1,261	(\$850)	\$411	\$1	\$412
65730-51001 DPSS Administration	3,650	1.054%	\$5,415	(\$3,650)	\$1,765	\$6	\$1,771
21050-52001 Local Initiative Admin DCA	800	0.231%	\$1,187	(\$800)	\$387	\$1	\$388
21450-53001 Office of Aging-Title III	885	0.256%	\$1,313	(\$885)	\$428	\$1	\$429
54001 Veterans Services	200	0.058%	\$297	(\$200)	\$97	=	\$97
47200-72002 EDA-Custodial Services	7,560	2.183%	\$11,216	(\$7,560)	\$3,656	\$12	\$3,668
47210-72003 EDA-Maintenance Services	2,625	0.758%	\$3,894	(\$2,625)	\$1,269	\$4	\$1,273
47220-72004 EDA-Real Estate	93,170	26.899%	\$138,222	(\$93,170)	\$45,052	\$150	\$45,202
72005 EDA-Project Management	6,000	1.732%	\$8,901	(\$6,000)	\$2,901	\$10	\$2,911
30100-72008 EDA-Capital Projects	370	0.107%	\$549	(\$370)	\$179	\$1	\$180
45500-74001 Information Technology	21,135	6.102%	\$31,355	(\$21,135)	\$10,220	\$34	\$10,254
45520-74006 RCIT Communications Solutions	175	0.051%	\$260	(\$175)	\$85	-	\$85
15100-947200 Flood Cont Dist Admin	2,100	0.606%	\$3,115	(\$2,100)	\$1,015	\$3	\$1,018



Date Printed: 6/21/2017

72007 EDA Parking Schedule 12.6.1

Detail Allocations - Parking (continued)

	Allocation	Allocation			Department		
Department	Units	Percent	1st Allocation	Direct Billed	Allocation	2nd Allocation	Total
900101-915301 Various CSAs	2,480	0.716%	\$3,679	(\$2,480)	\$1,199	\$4	\$1,203
00 All Other	13,110	3.785%	\$19,449	(\$13,110)	\$6,339	\$21	\$6,360
2nd Alloc Remains	-	-	-	-	-	\$3	\$3
Subtotals	346,365	100.000%	\$513,847	(\$346,365)	\$167,482	\$528	\$168,010
Direct Billed					\$346,365		\$346,365
Total Full Functional Cost					\$513,847		\$514,375

Allocation Basis: Direct billings per dept

Date Printed: 6/21/2017

72007 EDA Parking Schedule 12.7

Summary of Allocated Costs

·			
Department	Total	Parking	Unallowed
13001 Auditor-Controller	\$387	\$387	-
15001 County Counsel	\$1,284	\$1,284	-
11301 Human Resources	\$870	\$870	-
73001 Purchasing	\$812	\$812	-
72001 EDA FM - Admin	\$5,421	\$5,421	-
Subtotal for CSD	\$8,774	\$8,774	-
10001 Board of Supervisors	\$56	\$56	-
10002 Assessment Appeals Board	\$2,522	\$2,522	-
22000-11303 Air Quality Division	\$13,033	\$13,033	-
45960-11310 Liability Insurance	\$1,087	\$1,087	-
46040-11313 Safety Loss Control	\$616	\$616	-
12001 Assessor	\$2,923	\$2,923	-
12002 County Clerk-Recorder	\$2,852	\$2,852	-
45100-12003 Records Mgmt & Archives Program	\$611	\$611	-
33600-12004 CREST	\$446	\$446	-
14001 Treasurer-Tax Collector	\$3,153	\$3,153	-
17001 Registrar of Voters	\$407	\$407	-
21100-19001 AgencyAdministration	\$703	\$703	-
21350-19002 HUD-CDBG Home Grants	\$698	\$698	-
40600-19004 Housing Authority (County)	\$97	\$97	-
21200-19007 EDA/County Free Library	\$199	\$199	-
19010 Economic Development	\$2,014	\$2,014	-
22100-19107 County Airports	\$878	\$878	-
20001 Emergency Management	\$56	\$56	-
22001 District Attorney	\$9,650	\$9,650	-
23001 Riv Co Dep of Child Supt Svcs	\$4,247	\$4,247	-
24001 Public Defender	\$486	\$486	-

Date Printed: 6/21/2017

72007 EDA Parking Schedule 12.7

,	1		
Department	Total	Parking	Unallowed
25002 Sheriff Support	\$796	\$796	-
25003 Sheriff Patrol	\$97	\$97	=
25004 Sheriff Corrections	\$1,453	\$1,453	-
25010 Sheriff Coroner	\$486	\$486	-
26007 Administration & Support	\$524	\$524	-
27002 Fire Protection	\$1,776	\$1,776	-
28001 Agricultural Commisioner	\$815	\$815	-
20200-31003 Consolidated Counter Services	\$827	\$827	-
31201 Planning	\$1,574	\$1,574	-
20000-31301 Transportation	\$1,456	\$1,456	-
22650-31308 TLMA ALUC	\$194	\$194	-
31401 Code Enforcement	\$194	\$194	-
41002 RUHS- Behavioral Health Treatment	\$20,876	\$20,876	-
41004 MH Administration	\$1,023	\$1,023	-
42001 RUHS- Public Health	\$1,834	\$1,834	-
42004 Environmental Health	\$1,266	\$1,266	-
42006 Animal Control Services	\$1,018	\$1,018	-
40050-43001 RUHS - Medical Center	\$407	\$407	-
43003 Correctional Health Systems	\$631	\$631	-
40200-45001 Department of Waste Resources	\$412	\$412	-
65730-51001 DPSS Administration	\$1,771	\$1,771	-
21050-52001 Local Initiative Admin DCA	\$388	\$388	-
21450-53001 Office of Aging-Title III	\$429	\$429	-
54001 Veterans Services	\$97	\$97	-
47200-72002 EDA-Custodial Services	\$3,668	\$3,668	-
47210-72003 EDA-Maintenance Services	\$1,273	\$1,273	-
47220-72004 EDA-Real Estate	\$45,202	\$45,202	-
72005 EDA-Project Management	\$2,911	\$2,911	-
30100-72008 EDA-Capital Projects	\$180	\$180	-
45500-74001 Information Technology	\$10,254	\$10,254	-

Date Printed: 6/21/2017

72007 EDA Parking Schedule 12.7

Department	Total	Parking	Unallowed	
45520-74006 RCIT Communications Solutions	\$85	\$85	-	
15100-947200 Flood Cont Dist Admin	\$1,018	\$1,018	-	
900101-915301 Various CSAs	\$1,203	\$1,203	-	
00 All Other	\$6,360	\$6,360	-	
2nd Alloc Remains	\$3	\$3	-	
Totals	\$168,010	\$168,010	-	
Direct Billed	\$346,365	\$346,365	-	
Total Full Functional Cost	\$514,375	\$514,375	-	
Less Direct Billed	(\$346,365)	(\$346,365)	-	
Less CSD Amounts	(\$8,774)	(\$8,774)	-	
Total Receiving Department Allocation	\$159,236	\$159,236	-	