TABLE OF CONTENTS

Date Printed: 7/1/2019

Exhibits Summary Data Certification of Agency Fiscal Officer Cert Cost Exhibit Α В Carry Forward Calculations С Service-to-Service Allocations Significant changes from prior year D

| oter | | Allocation Basis | Schedule |
|------|---|---|-----------------|
| ng [| Depreciation | | |
| | Narrative | | Schedule 1.1 |
| | Revenue Reconciliation | | Schedule 1.2 |
| | Labor Distribution Summary | | Schedule 1.3 |
| | Schedule of Costs to be Allocated by Function | | Schedule 1.4 |
| | Service to Service Costs | | Schedule 1.5 |
| | Detail Allocations - Bldgs Direct | Direct Building Cost | Schedule 1.6.1 |
| | Detail Allocations - BA101 Banning CAC | Square Footage Per Department | Schedule 1.6.2 |
| | Detail Allocations - BA170 Banning CAC West | Square Footage Per Department | Schedule 1.6.3 |
| | Detail Allocations - BL301 Blythe Sheriff Station/Jail | Square Footage Per Department | Schedule 1.6.4 |
| | Detail Allocations - BL316 Blythe CAC B | Square Footage Per Department | Schedule 1.6.5 |
| | Detail Allocations - BL317 Blythe CAC C | Square Footage per Department | Schedule 1.6.6 |
| | Detail Allocations - CB3108 Hadley's Warehouse | Square Footage per Department | Schedule 1.6.7 |
| | Detail Allocations - CR403 Corona CAC | Square Footage Per Department | Schedule 1.6.8 |
| | Detail Allocations - DH1705 Desert Hot Springs Fam Care Center | Square Footage per Department | Schedule 1.6.9 |
| | Detail Allocations - HM603 Hemet CAC | Square Footage Per Department | Schedule 1.6.1 |
| | Detail Allocations - HM618 Hemet Service Center | County department occupancy cost allocated to EDA Real Estate | Schedule 1.6.1 |
| | Detail Allocations - IN707 Fair and Date Festival Maintenance/Livestock | Square Footage Per Department | Schedule 1.6.1 |
| | Detail Allocations - IN710 82695 Carreon Drive | Square Footage Per Department | Schedule 1.6.1 |
| | Detail Allocations - IN717 Indio Health Clinic | Square Footage Per Department | Schedule 1.6.1 |
| | Detail Allocations - IN 720 Indio Central Plant | Square Footage Per Department for IN717, IN718 and IN719 | Schedule 1.6.1 |
| | Detail Allocations - IN 735 44199 Monroe Street | County department occupancy cost allocated to EDA Real Estate | Schedule 1.6.1 |
| | Detail Allocations - IN738 Vanir Arabia #1 | Square Footage per Department | Schedule 1.6.17 |
| | Detail Allocations - IN781 Indio Law Building | Square Footage per Department | Schedule 1.6.1 |
| | Detail Allocations - JV5904 Rubidoux Clinic | County department occupancy cost allocated to EDA Real Estate | Schedule 1.6.1 |
| | Detail Allocations - ME2004 Mecca Clinic | Square Footage Per Department plus any direct cost per department | Schedule 1.6.20 |
| | Detail Allocations - ME2007 Mecca Library and Sheriff Station | Square Footage Per Department | Schedule 1.6.2 |
| | Detail Allocations - MU1301- 1306, MU1311-1316 SWJC | Direct Cost per Department | Schedule 1.6.2 |
| | Detail Allocations - MU1307 SWJC Plant | Square Footage Per Department | Schedule 1.6.23 |
| | Detail Allocations - PR 808 Perris Coroner | Square Footage Per Department | Schedule 1.6.2 |
| | Detail Allocations - PR811 Perris Health | Square Footage Per Department | Schedule 1.6.2 |



County of Riverside 2 CFR part 200

Date Printed: 7/1/2019

| | Detail Allocations - PR831 Mead Valley Community Center | Square Footage Per Department | Schedule 1.6.26 |
|------------|---|---|------------------------------------|
| | Detail Allocations - RV 901 Riverside Historical Courthouse | Square Footage Per Department | Schedule 1.6.27 |
| | Detail Allocations - RV 904 Riverside Criminal Justice Building | Square Footage Per Department | Schedule 1.6.28 |
| | Detail Allocations - RV 905 Riverside CAC | Direct Cost per Department | Schedule 1.6.29 |
| | Detail Allocations - RV 908 911 Communications Center | Square Footage Per Department | Schedule 1.6.30 |
| | Detail Allocations - RV919 9990 County Farm Road | Square Footage Per Department | Schedule 1.6.31 |
| | Detail Allocations - RV 922 Riverside Health Administration | Square Footage Per Department | Schedule 1.6.32 |
| | Detail Allocations - RV 924 Riverside Central Plant | Square Footage Per Department for RV917, RV919, RV920, RV921, RV922, RV923 and RV924 | Schedule 1.6.33 |
| | Detail Allocations - RV 925 Riverside Facilities Management | Square Footage per Department | Schedule 1.6.34 |
| | Detail Allocations - RV926 Riverside Facilities Management Warehouse | Square Footage per Department | Schedule 1.6.35 |
| | Detail Allocations - RV927 Riverside Health Clinic | Square Footage per Department | Schedule 1.6.36 |
| | Detail Allocations - RV 990 3021 Franklin Avenue | Direct Cost per Deparment | Schedule 1.6.37 |
| | Detail Allocations - RV 996 4075 Main Street | Square Footage Per Department | Schedule 1.6.38 |
| | Detail Allocations - RV1001 Bankruptcy Court | Direct Cost per Deparment | Schedule 1.6.39 |
| | Detail Allocations - RV1005 Riverside CAC Annex | Square Footage Per Department | Schedule 1.6.40 |
| | Detail Allocations - RV1019 Riverside EDA-FM Maintenance Detail Allocations - RV 1044 Riverside Centre #A | Square Footage per Department County department occupancy cost allocated to | Schedule 1.6.41 Schedule 1.6.42 |
| | | EDA Real Estate | |
| | Detail Allocations - RV 1045-1046 Riverside Centre #B-C | EDA Real Estate | Schedule 1.6.43 |
| | Detail Allocations - RV1058 and RV1065 Riverside Law Building | | Schedule 1.6.44 |
| | Detail Allocations - RV 1066 Gateway Office Building | Square Footage Per Department | Schedule 1.6.45 |
| | Detail Allocations - RV1078 Riverside County Innovation Center | Square Footage Per Department | Schedule 1.6.46 |
| | Detail Allocations - SJ1403 San Jacinto Valley Animal Shelter Bldg. A | Square Footage Per Department | Schedule 1.6.47 |
| | Detail Allocations - TM1501-1503 Temecula CAC | Square Footage Per Department | Schedule 1.6.48 |
| | Detail Allocations - TR5309 Thermal Central Plant | Square Footage Per Department for TR5307, TR5308 and TR5309 | Schedule 1.6.49 |
| | Summary of Allocated Costs | | Schedule 1.7 |
| Equipment | Depreciation | | |
| | Narrative | | Schedule 2.1 |
| | Revenue Reconciliation | | Schedule 2.2 |
| | Labor Distribution Summary | | Schedule 2.3 |
| | Schedule of Costs to be Allocated by Function | | Schedule 2.4 |
| | Service to Service Costs | | Schedule 2.5 |
| | Detail Allocations - Equipment Depreciation | Equipment Depreciation per Dept ID | Schedule 2.6.1 |
| | | Equipment Depression per Dept 12 | Schedule 2.7 |
| Car | Summary of Allocated Costs | | Juliedule 2.7 |
| County Exe | cutive Office | | |
| | Narrative | | Schedule 3.1 |
| | Revenue Reconciliation | | Schedule 3.2 |
| | Labor Distribution Summary | | Schedule 3.3 |



County of Riverside 2 CFR part 200

Date Printed: 7/1/2019

| | Schedule of Costs to be Allocated by Function | | Schedule 3.4 |
|------------|--|---|-----------------|
| | Service to Service Costs | | Schedule 3.5 |
| | Detail Allocations - CEO Admin Services | Direct Cost | Schedule 3.6.1 |
| | Detail Allocations - Flood Control | Direct Hours | Schedule 3.6.2 |
| | Detail Allocations - Gen County Admin | Expenditures per dept ID excluding, capital, transfers and debt | Schedule 3.6.3 |
| | Detail Allocations - KPMG Consultants | Direct Cost | Schedule 3.6.4 |
| | Detail Allocations - Successor Agency | Direct cost | Schedule 3.6.5 |
| | Detail Allocations - RUHS | Direct Cost | Schedule 3.6.6 |
| | Detail Allocations - Indigent Defense/ Legislative | Direct Cost | Schedule 3.6.7 |
| | Summary of Allocated Costs | | Schedule 3.7 |
| Auditor-Co | ontroller | | |
| | Narrative | | Schedule 4.1 |
| | Revenue Reconciliation | | Schedule 4.2 |
| | Labor Distribution Summary | | Schedule 4.3 |
| | Schedule of Costs to be Allocated by Function | | Schedule 4.4 |
| | Service to Service Costs | | Schedule 4.5 |
| | Detail Allocations - Budget Preparation | Expenditures per dept ID excluding, capital, transfers and debt | Schedule 4.6.1 |
| | Detail Allocations - Claims & Disb | # of B Warrant journal lines processed | Schedule 4.6.2 |
| | Detail Allocations - Capital Asset | Number of capital asset items | Schedule 4.6.3 |
| | Detail Allocations - General Acctg | # of Journal Lines per department | Schedule 4.6.4 |
| | Detail Allocations - Internal Audit Support | Direct Identified | Schedule 4.6.5 |
| | Detail Allocations - Specialized Acctg Supt | Direct Identified | Schedule 4.6.6 |
| | Detail Allocations - Internal Payroll Support | Direct Identified | Schedule 4.6.7 |
| | Detail Allocations - External Audit | Direct Identified | Schedule 4.6.8 |
| | Detail Allocations - DPSS Administration | Direct Cost of Service | Schedule 4.6.9 |
| | Detail Allocations - Direct Service | Direct Cost of Services | Schedule 4.6.10 |
| | Summary of Allocated Costs | | Schedule 4.7 |
| Audits and | Specialized Accounting | | |
| | Narrative | | Schedule 5.1 |
| | Revenue Reconciliation | | Schedule 5.2 |

Audits and

| Narrative | | Schedule 5.1 |
|---|---|------------------------------|
| Revenue Reconciliation | | Schedule 5.2 |
| Labor Distribution Summary | | Schedule 5.3 |
| Schedule of Costs to be Allocated by Function Service to Service Costs | | Schedule 5.4 Schedule 5.5 |
| Detail Allocations - Internal Audit Services | Audit hours spent per dept ID | Schedule 5.6.1 |
| Detail Allocations - Cost Plan Prep | Expenditures per dept ID excluding, capital, transfers and debt | Schedule 5.6.2 |
| Detail Allocations - Rate Review | Direct hours based on rate review | Schedule 5.6.3 |
| Detail Allocations - Single Audit | Number of programs by department | Schedule 5.6.4 |
| Detail Allocations - Single Audit Contract | Program audit hours per department | Schedule 5.6.5 |
| Detail Allocations - Courts | Direct Identified | Schedule 5.6.6 |
| Detail Allocations - Treasury Audit | Direct to Treasury Dept | Schedule 5.6.7 |
| Summary of Allocated Costs | | Schedule 5.7 |

Payroll



County of Riverside 2 CFR part 200

Date Printed: 7/1/2019

| | Narrative | | Schedule 6.1 |
|------------|--|---|----------------------------------|
| | Revenue Reconciliation | | Schedule 6.2 |
| | Labor Distribution Summary | | Schedule 6.3 |
| | Schedule of Costs to be Allocated by Function | | Schedule 6.4 |
| | Service to Service Costs | | Schedule 6.5 |
| | Detail Allocations - Payroll | # of Payroll checks by department | Schedule 6.6.1 |
| | Summary of Allocated Costs | | Schedule 6.7 |
| County Cou | · | | |
| | Narrative | | Schedule 7.1 |
| | Revenue Reconciliation | | Schedule 7.2 |
| | Labor Distribution Summary | | Schedule 7.3 |
| | Schedule of Costs to be Allocated by Function | | Schedule 7.4 |
| | Service to Service Costs | | Schedule 7.5 |
| | Detail Allocations - Attorney Legal Services | Hours billed per department | Schedule 7.6.1 |
| | Detail Allocations - Paralegal Legal Services | Hours billed per department | Schedule 7.6.2 |
| | Summary of Allocated Costs | | Schedule 7.7 |
| Human Res | ources | | |
| | Narrative | | Schedule 8.1 |
| | Revenue Reconciliation | | Schedule 8.2 |
| | Labor Distribution Summary | | Schedule 8.3 |
| | Schedule of Costs to be Allocated by Function | | Schedule 8.4 |
| | Service to Service Costs | | Schedule 8.5 |
| | Detail Allocations - HR General | # of FTE's per department | Schedule 8.6.1 |
| | Detail Allocations - LOI Srvs Team | # of FTE's per Dept Supported | Schedule 8.6.2 |
| | Detail Allocations - Justice Srvs Team | # of FTE's per Dept Supported | Schedule 8.6.3 |
| | Detail Allocations - Admin Srvs Team | # of FTE's per Dept Supported | Schedule 8.6.4 |
| | Detail Allocations - Social Services Srvs Team | # of FTE's per Dept Supported | Schedule 8.6.5 |
| | Detail Allocations - Sheriff Coroner Srvs Team | # of FTE's per Dept Supported | Schedule 8.6.6 |
| | Detail Allocations - Health Services Srvs Team | # of FTE's per Dept Supported | Schedule 8.6.7 |
| | Detail Allocations - Mental Health Srvs Team | # of FTE's per Dept Supported | Schedule 8.6.8 |
| | Detail Allocations - RUHS Srvs Team | # of FTE's per Dept Supported | Schedule 8.6.9 |
| | Detail Allocations - HR Direct | Direct Dept Funding per Agreement | Schedule 8.6.10 |
| | Detail Allocations - Direct Bills HR | Spread of Direct Bill | Schedule 8.6.11 |
| | Summary of Allocated Costs | | Schedule 8.7 |
| Purchasing | | | |
| | Narrative | | Schedule 9.1 |
| | Revenue Reconciliation | | Schedule 9.2 |
| | Labor Distribution Summary | | Schedule 9.3 |
| | Schedule of Costs to be Allocated by Function Service to Service Costs | | Schedule 9.4 Schedule 9.5 |
| | Detail Allocations - Purchasing Services (exp) | Expenditures per dept (Approp 2-4) | Schedule 9.6.1 |
| | Detail Allocations - Purchasing Services (units) Detail Allocations - Support Services | Hours by Business Unit Direct Cost of Services | Schedule 9.6.2 Schedule 9.6.3 |
| | Detail Allocations - Admin Salary Reimb | Direct Costs | Schedule 9.6.4 |
| | Summary of Allocated Costs | | Schedule 9.7 |
| | | | |



County of Riverside 2 CFR part 200

Date Printed: 7/1/2019

Schedule 10.7

EDA FM - Admin

| | Schedule 10.1 |
|--------------------------------------|-----------------|
| | Schedule 10.2 |
| | Schedule 10.3 |
| | Schedule 10.4 |
| | Schedule 10.5 |
| Admin Expenses per dept ID supported | Schedule 10.6.1 |
| Direct Charges | Schedule 10.6.2 |
| | |

EDA Energy

| Narrative | | Schedule 11.1 |
|--|----------------------------|--------------------------------|
| Revenue Reconciliation | | Schedule 11.2 |
| Labor Distribution Summary | | Schedule 11.3 |
| Schedule of Costs to be Allocated by Function Service to Service Costs | | Schedule 11.4 Schedule 11.5 |
| Detail Allocations - Utilities Direct Billed | Direct Bill per department | Schedule 11.6.1 |
| Detail Allocations - Energy Retrofit Depreciation | Direct per department | Schedule 11.6.2 |

Summary of Allocated Costs Schedule 11.7

EDA Parking

| Narrative | | Schedule 12.1 |
|---|--------------------------|-----------------|
| Revenue Reconciliation | | Schedule 12.2 |
| Labor Distribution Summary | | Schedule 12.3 |
| Schedule of Costs to be Allocated by Function | | Schedule 12.4 |
| Service to Service Costs | | Schedule 12.5 |
| Detail Allocations - Parking | Direct billings per dept | Schedule 12.6.1 |
| Summary of Allocated Costs | | Schedule 12.7 |

Cost Plan Expenditure Distribution Index

SAL- Spread Based on Labor Distribution Percentage

PROP- Manually Spread Percentage Distribution

Summary of Allocated Costs

DISA- Not Further Allocated



Certification of Agency Fiscal Officer

This is to certify that I have reviewed the cost allocation plan and submitted herewith and to the best of my knowledge and belief

- 1. All costs included in this proposal to establish cost allocation billings for fiscal year 2017-2018 are allowable in accordance with the requirements of 2CFR, Part 200 (formerly OMB Circular A-87), 'Cost Principles for State and Local Governments' and the Federal awards to which they apply. Unallowable costs have been adjusted for and removed for allocation in this cost plan.
- 2. All costs included in this proposal are properly allocable to Federal awards on the basis of beneficial or casual relationship between the expenses incurred and the awards to which they are allocated in accordance with applicable requirements. Further, the same costs that have been treated as indirect costs have not been claimed as direct costs. Similar types of costs have been accounted for consistently.

| I declare that the foregoing is true and correct. | | | | |
|---|----------------------|--|--|--|
| Signature: | | | | |
| N (000) | D 14 1 0D4 M4 | | | |
| Name of Official: | Paul Angulo, CPA, MA | | | |
| Title: | Auditor-Controller | | | |
| Date: | | | | |



Date Printed: 7/1/2019

Date Printed: 7/1/2019

Exhibit A

Cost Exhibit

| Department | Totals | 10001- Board of Supervisors | 10002- Assessment Appeals Board | 30000-11003- Cont & Land Acq-ACO | 35000-11004- Pension Obligation | 11009- Contrib To Trial Court Funding | 11010- Contribution to Other Funds |
|--|----------------|--------------------------------|------------------------------------|-------------------------------------|------------------------------------|--|---------------------------------------|
| 1- Building Depreciation | \$25,278,522 | \$268,598 | \$75 | - | - | - | - |
| 2- Equipment Depreciation | \$9,618,304 | \$4,165 | - | - | - | - | - |
| 11001- County Executive Office | \$22,527,478 | \$11,393 | \$1,059 | - | - | - | - |
| 13001- Auditor-Controller | \$3,761,108 | \$9,835 | \$2,002 | \$8 | \$4 | \$1,799 | \$282 |
| 13002- Audits and Specialized Accounting | \$1,101,436 | \$471 | \$166 | - | - | - | - |
| 13003- Payroll | (\$16,399) | (\$46) | (\$9) | - | - | - | - |
| 15001- County Counsel | \$4,729,102 | \$338,933 | \$69,910 | - | - | - | - |
| 11301- Human Resources | \$1,309,786 | \$8,702 | \$721 | - | - | - | - |
| 73001- Purchasing | \$1,250,964 | \$2,138 | \$154 | - | - | \$8,959 | \$399 |
| 72001- EDA FM - Admin | \$110,485 | - | - | - | - | - | - |
| 72006- EDA Energy | \$6,243,483 | \$243,130 | \$11,162 | - | - | - | - |
| 72007- EDA Parking | \$155,542 | \$1,488 | \$902 | - | - | - | - |
| Total Actual Costs | \$76,069,811 | \$888,806 | \$86,143 | \$8 | \$4 | \$10,759 | \$682 |
| Roll Forward Amounts | \$15,562,580 | (\$79,262) | \$38,918 | (\$76) | (\$4) | \$8,208 | (\$191) |
| Regular Adjustments | | - | - | - | - | - | - |
| One-Time Adjustments | (\$17,667,204) | - | - | - | - | - | - |
| Total Claimable Costs | \$73,965,187 | \$809,545 | \$125,060 | (\$68) | \$0 | \$18,966 | \$490 |



Date Printed: 7/1/2019

Exhibit A

| Department | Totals | 11011- Contribution to Com | 11014- County Contrib to Hith & MH | 11017- Domestic Violence | 11021- Interest on Trans & Teeter | 11022- Lease- Purchase Long Term | 11029- Legislative- Admin Support |
|--|-----------------|-------------------------------|--|-----------------------------|--------------------------------------|--|--------------------------------------|
| 1- Building Depreciation | \$25,278,522 | - | - | - | - | - | - |
| 2- Equipment Depreciation | \$9,618,304 | - | - | - | - | - | - |
| 11001- County Executive Office | \$22,527,478 | - | - | - | \$54 | - | \$3,131 |
| 13001- Auditor-Controller | \$3,761,108 | \$4 | \$226 | \$12 | \$1,631 | \$22 | \$1,126 |
| 13002- Audits and Specialized Accounting | \$1,101,436 | - | - | - | \$2 | - | \$130 |
| 13003- Payroll | (\$16,399) | - | - | - | - | - | - |
| 15001- County Counsel | \$4,729,102 | - | - | - | - | - | \$76,615 |
| 11301- Human Resources | \$1,309,786 | - | - | - | - | - | - |
| 73001- Purchasing | \$1,250,964 | - | \$9,130 | - | \$2,401 | - | \$1,210 |
| 72001- EDA FM - Admin | \$110,485 | - | - | - | - | - | - |
| 72006- EDA Energy | \$6,243,483 | - | - | - | - | - | - |
| 72007- EDA Parking | \$155,542 | - | - | - | - | - | - |
| Total Actual Cos | \$ \$76,069,811 | \$4 | \$9,356 | \$12 | \$4,088 | \$22 | \$82,212 |
| Roll Forward Amoun | s \$15,562,580 | (\$4) | \$9,072 | (\$5) | \$3,843 | \$5 | \$60,095 |
| Regular Adjustmen | es . | - | - | - | - | - | - |
| One-Time Adjustmen | (\$17,667,204) | | | - | - | - | |
| Total Claimable Cos | \$73,965,187 | \$0 | \$18,427 | \$7 | \$7,932 | \$27 | \$142,307 |

Date Printed: 7/1/2019

Exhibit A

| Department | Totals | 11030- Leased Court Facilities | 11033- Confidential Court Orders | 37050-11034- Teeter Debt Service | 30500-11035- Mitigation Project Operation | 22450-11036- Wc- Mshcp | 30500-11037- Devel. Impact Fee Op Org |
|--|----------------|-----------------------------------|-------------------------------------|-------------------------------------|---|---------------------------|--|
| 1- Building Depreciation | \$25,278,522 | - | - | - | - | - | - |
| 2- Equipment Depreciation | \$9,618,304 | - | - | - | - | - | - |
| 11001- County Executive Office | \$22,527,478 | - | \$546 | - | \$25 | \$4,838 | - |
| 13001- Auditor-Controller | \$3,761,108 | \$4 | \$108 | \$177 | \$925 | \$388 | \$2,515 |
| 13002- Audits and Specialized Accounting | \$1,101,436 | - | \$23 | - | \$1 | \$200 | - |
| 13003- Payroll | (\$16,399) | - | - | - | - | - | - |
| 15001- County Counsel | \$4,729,102 | - | - | (\$5,167) | - | - | - |
| 11301- Human Resources | \$1,309,786 | - | - | - | - | - | - |
| 73001- Purchasing | \$1,250,964 | - | \$146 | \$710 | \$7 | \$1,611 | \$365 |
| 72001- EDA FM - Admin | \$110,485 | - | - | - | - | - | - |
| 72006- EDA Energy | \$6,243,483 | - | - | - | - | - | - |
| 72007- EDA Parking | \$155,542 | - | - | - | - | - | - |
| Total Actual Costs | \$76,069,811 | \$4 | \$823 | (\$4,280) | \$958 | \$7,037 | \$2,880 |
| Roll Forward Amounts | \$15,562,580 | (\$4) | \$467 | (\$4,685) | \$78 | \$3,586 | (\$434) |
| Regular Adjustments | | - | - | - | - | - | - |
| One-Time Adjustments | (\$17,667,204) | - | - | - | - | - | - |
| Total Claimable Costs | \$73,965,187 | \$0 | \$1,289 | (\$8,964) | \$1,035 | \$10,623 | \$2,447 |

Date Printed: 7/1/2019

Exhibit A

| Department | | Totals | 11038- EO Subfund Operations | 11039- Court Facilities | 35000-11040- Pension Obligation Bonds | 11041- Solar Program | 30700-11042- Cap Imp Prg-Capital Projects | 11043- Court Reporting Transcripts |
|--|-----------------------|----------------|---------------------------------|----------------------------|---|-------------------------|---|---------------------------------------|
| 1- Building Depreciation | | \$25,278,522 | - | - | - | - | - | - |
| 2- Equipment Depreciation | | \$9,618,304 | - | - | - | - | - | - |
| 11001- County Executive Office | | \$22,527,478 | \$952 | \$2,251 | - | - | - | \$1,395 |
| 13001- Auditor-Controller | | \$3,761,108 | \$618 | \$638 | \$615 | \$52 | \$526 | \$2,467 |
| 13002- Audits and Specialized Accounting | 1 | \$1,101,436 | \$39 | \$93 | - | - | - | \$58 |
| 13003- Payroll | | (\$16,399) | - | - | - | - | - | - |
| 15001- County Counsel | | \$4,729,102 | \$872 | - | - | - | - | - |
| 11301- Human Resources | | \$1,309,786 | - | - | - | - | - | - |
| 73001- Purchasing | | \$1,250,964 | \$263 | \$1,829 | \$11,594 | - | \$2,927 | \$373 |
| 72001- EDA FM - Admin | | \$110,485 | - | - | - | - | - | - |
| 72006- EDA Energy | | \$6,243,483 | - | - | - | - | - | - |
| 72007- EDA Parking | | \$155,542 | - | - | - | - | - | - |
| | Total Actual Costs | \$76,069,811 | \$2,745 | \$4,812 | \$12,208 | \$52 | \$3,454 | \$4,293 |
| | Roll Forward Amounts | \$15,562,580 | (\$6,362) | \$2,081 | \$8,044 | (\$487) | \$2,768 | \$829 |
| | Regular Adjustments | | - | - | - | - | - | - |
| | One-Time Adjustments | (\$17,667,204) | - | - | - | - | = | - |
| | Total Claimable Costs | \$73,965,187 | (\$3,617) | \$6,893 | \$20,252 | (\$434) | \$6,221 | \$5,121 |

Date Printed: 7/1/2019

Exhibit A

| Department | Totals | 11044- Grand Jury Admin | 11050- Natl Pollutant Dschrg Elim Sys | 30120-11051- Tobacco Settlement | 21410-11052- Comm Red Recid Grant | 11060- Riv Co Low Income Health Prog | 11099- Indigent Defense |
|--|----------------|----------------------------|---|------------------------------------|--------------------------------------|---|----------------------------|
| 1- Building Depreciation | \$25,278,522 | \$42,110 | - | - | - | - | - |
| 2- Equipment Depreciation | \$9,618,304 | - | \$95,695 | - | - | - | - |
| 11001- County Executive Office | \$22,527,478 | \$499 | \$829 | - | \$115 | - | \$26,823 |
| 13001- Auditor-Controller | \$3,761,108 | \$2,802 | \$285 | \$101 | \$261 | - | \$2,044 |
| 13002- Audits and Specialized Accounting | \$1,101,436 | \$21 | \$34 | - | \$5 | - | \$576 |
| 13003- Payroll | (\$16,399) | (\$0) | (\$0) | - | - | - | - |
| 15001- County Counsel | \$4,729,102 | \$1,224 | \$630 | - | - | - | \$1,893 |
| 11301- Human Resources | \$1,309,786 | (\$917) | \$145 | - | - | - | - |
| 73001- Purchasing | \$1,250,964 | \$113 | \$349 | - | \$31 | - | \$3,717 |
| 72001- EDA FM - Admin | \$110,485 | - | - | - | - | - | - |
| 72006- EDA Energy | \$6,243,483 | - | - | - | - | - | - |
| 72007- EDA Parking | \$155,542 | - | - | - | - | - | - |
| Total Actual Costs | \$76,069,811 | \$45,851 | \$97,966 | \$101 | \$411 | - | \$35,053 |
| Roll Forward Amounts | \$15,562,580 | \$37,118 | \$96,032 | (\$16) | - | (\$32) | \$6,116 |
| Regular Adjustments | | - | - | - | | - | - |
| One-Time Adjustments | (\$17,667,204) | - | - | - | | <u> </u> | |
| Total Claimable Costs | \$73,965,187 | \$82,969 | \$193,999 | \$85 | \$411 | (\$32) | \$41,170 |

Date Printed: 7/1/2019

Exhibit A

| Department | Totals | 22000-11303- Air Quality Division | 45860-11306- Delta Dental PPO | 46020-11307- Property Insurance | 46100-11308- Workers Compensation | 46000-11309- Malpractice Insurance | 45960-11310- Liability Insurance |
|--|-------------------------|--------------------------------------|----------------------------------|------------------------------------|---|--|-------------------------------------|
| 1- Building Depreciation | \$25,278,522 | - | - | - | - | - | \$15,931 |
| 2- Equipment Depreciation | \$9,618,304 | - | - | - | - | - | - |
| 11001- County Executive Office | \$22,527,478 | \$481 | \$659 | \$7,968 | \$14,093 | \$4,359 | \$19,740 |
| 13001- Auditor-Controller | \$3,761,108 | \$1,266 | \$584 | \$879 | \$136,292 | \$2,508 | \$26,881 |
| 13002- Audits and Specialized Accounting | \$1,101,436 | \$20 | \$27 | \$501 | \$1,538 | \$205 | \$1,331 |
| 13003- Payroll | (\$16,399) | (\$1) | - | (\$1) | (\$40) | (\$1) | (\$25) |
| 15001- County Counsel | \$4,729,102 | \$370 | - | - | \$709 | - | \$211 |
| 11301- Human Resources | \$1,309,786 | \$288 | - | \$145 | \$39,396 | \$288 | \$3,748 |
| 73001- Purchasing | \$1,250,964 | \$80 | \$2,404 | \$2,067 | \$9,586 | \$1,769 | \$15,652 |
| 72001- EDA FM - Admin | \$110,485 | - | - | - | - | - | - |
| 72006- EDA Energy | \$6,243,483 | - | - | - | - | - | - |
| 72007- EDA Parking | \$155,542 | \$11,933 | - | - | - | - | \$947 |
| Total Act | ual Costs \$76,069,811 | \$14,436 | \$3,674 | \$11,559 | \$201,575 | \$9,128 | \$84,416 |
| Roll Forward | Amounts \$15,562,580 | (\$2,340) | \$2,657 | \$3,886 | \$48,290 | \$3,705 | \$50,374 |
| Regular Adj | ustments | - | - | - | - | - | - |
| One-Time Adj | ustments (\$17,667,204) | - | - | - | - | - | |
| Total Claimal | ple Costs \$73,965,187 | \$12,096 | \$6,332 | \$15,445 | \$249,865 | \$12,833 | \$134,790 |

Date Printed: 7/1/2019

Exhibit A

| Department | Totals | 46080-11311- Unemployment Insurance | 46060-11312- STD Disability Insurance | 46040-11313- Safety Loss Control | 11314- LTD Insurance ISF | 47000-11318- Temporary Assistance | 45800-11320- Exclusive Provider Option |
|--|----------------|---|--|-------------------------------------|-----------------------------|---|--|
| 1- Building Depreciation | \$25,278,522 | - | - | - | - | \$56,339 | \$56,160 |
| 2- Equipment Depreciation | \$9,618,304 | - | - | - | - | - | - |
| 11001- County Executive Office | \$22,527,478 | \$219 | \$777 | \$3,415 | - | \$5,800 | \$18,585 |
| 13001- Auditor-Controller | \$3,761,108 | \$237 | \$248 | \$1,887 | \$218 | \$27,624 | \$54,222 |
| 13002- Audits and Specialized Accounting | \$1,101,436 | \$719 | \$840 | \$141 | - | \$1,856 | \$769 |
| 13003- Payroll | (\$16,399) | - | - | (\$13) | - | (\$28) | (\$34) |
| 15001- County Counsel | \$4,729,102 | - | - | - | - | \$969 | \$15,683 |
| 11301- Human Resources | \$1,309,786 | - | - | \$4,285 | - | \$5,295 | \$5,766 |
| 73001- Purchasing | \$1,250,964 | \$1,006 | \$2,224 | \$130 | - | \$460 | \$25,772 |
| 72001- EDA FM - Admin | \$110,485 | - | - | - | - | - | - |
| 72006- EDA Energy | \$6,243,483 | - | - | - | - | - | - |
| 72007- EDA Parking | \$155,542 | - | - | \$710 | - | - | - |
| Total Actual Costs | \$76,069,811 | \$2,181 | \$4,089 | \$10,557 | \$218 | \$98,315 | \$176,922 |
| Roll Forward Amounts | \$15,562,580 | \$1,389 | \$3,109 | \$314 | \$34 | \$80,271 | \$102,800 |
| Regular Adjustments | | - | - | - | - | - | - |
| One-Time Adjustments | (\$17,667,204) | - | - | - | - | - | <u>-</u> |
| Total Claimable Costs | \$73,965,187 | \$3,571 | \$7,198 | \$10,870 | \$252 | \$178,586 | \$279,722 |

Date Printed: 7/1/2019

Exhibit A

| Department | Totals | 50000-11321- Internal Service Fund | 46100-11322- Employee Assistance Services | 11324- United Concordia Preferred | 45920-11325- Local Advantage Blythe Dental | 45900-11326- Local Advantage Plus Dental | 11328- Freedom Dental Plan |
|--|----------------|--|---|--------------------------------------|--|--|-------------------------------|
| 1- Building Depreciation | \$25,278,522 | - | - | | - | - | - |
| 2- Equipment Depreciation | \$9,618,304 | - | - | - | - | - | - |
| 11001- County Executive Office | \$22,527,478 | \$2,576 | \$2,213 | - | \$3 | \$72 | - |
| 13001- Auditor-Controller | \$3,761,108 | \$291 | \$1,927 | \$4 | \$267 | \$321 | \$4 |
| 13002- Audits and Specialized Accounting | \$1,101,436 | \$107 | \$92 | - | \$0 | \$3 | - |
| 13003- Payroll | (\$16,399) | - | (\$10) | - | - | - | - |
| 15001- County Counsel | \$4,729,102 | - | \$48 | - | - | - | - |
| 11301- Human Resources | \$1,309,786 | - | \$3,564 | - | - | - | - |
| 73001- Purchasing | \$1,250,964 | \$688 | \$169 | - | \$6 | \$238 | - |
| 72001- EDA FM - Admin | \$110,485 | - | - | - | - | - | - |
| 72006- EDA Energy | \$6,243,483 | - | \$43 | - | - | - | - |
| 72007- EDA Parking | \$155,542 | - | - | - | - | - | - |
| Total Actual Costs | \$76,069,811 | \$3,662 | \$8,045 | \$4 | \$276 | \$633 | \$4 |
| Roll Forward Amounts | \$15,562,580 | \$3,413 | \$933 | (\$4) | \$8 | \$268 | (\$4) |
| Regular Adjustments | : | - | - | - | - | - | - |
| One-Time Adjustments | (\$17,667,204) | - | - | - | - | - | - |
| Total Claimable Costs | \$73,965,187 | \$7,075 | \$8,978 | \$0 | \$285 | \$902 | \$0 |

Date Printed: 7/1/2019

Exhibit A

| Department | Totals | 46120-11329- Occupational Health & Wellness | 46100-11330- Culture of Health | 22050-11501- CFD Assessment Dist Admin | 12001- Assessor | 12002- County Clerk- Recorder | 45100-12003- Records Mgmt & Archives Program |
|--|--------------------|---|-----------------------------------|--|-----------------|----------------------------------|--|
| 1- Building Depreciation | \$25,278,522 | - | - | - | \$310,035 | \$203,133 | - |
| 2- Equipment Depreciation | \$9,618,304 | - | - | - | \$86,190 | \$689,908 | - |
| 11001- County Executive Office | \$22,527,478 | \$4,339 | \$1,062 | \$866 | \$33,451 | \$27,234 | \$1,564 |
| 13001- Auditor-Controller | \$3,761,108 | \$2,235 | \$955 | \$675 | \$15,331 | \$41,028 | \$3,292 |
| 13002- Audits and Specialized Accounting | \$1,101,436 | \$179 | \$44 | \$36 | \$1,619 | \$1,371 | \$3,199 |
| 13003- Payroll | (\$16,399) | (\$13) | (\$2) | (\$3) | (\$151) | (\$137) | (\$7) |
| 15001- County Counsel | \$4,729,102 | - | \$123 | \$1,445 | \$353,585 | - | - |
| 11301- Human Resources | \$1,309,786 | (\$590) | \$1,350 | \$415 | (\$17,747) | (\$9,023) | (\$150) |
| 73001- Purchasing | \$1,250,964 | \$342 | \$142 | \$45 | \$15,865 | \$1,755 | \$304 |
| 72001- EDA FM - Admin | \$110,485 | - | - | - | - | - | - |
| 72006- EDA Energy | \$6,243,483 | \$2,703 | - | - | \$225,989 | \$24,467 | (\$26,143) |
| 72007- EDA Parking | \$155,542 | - | - | - | \$3,109 | \$4,017 | \$710 |
| Total Actual Cos | \$76,069,811 | \$9,196 | \$3,674 | \$3,478 | \$1,027,276 | \$983,755 | (\$17,230) |
| Roll Forward Amoun | nts \$15,562,580 | (\$4,653) | \$1,695 | \$755 | \$140,827 | \$204,387 | (\$75,255) |
| Regular Adjustme | nts | - | - | - | - | - | - |
| One-Time Adjustmen | nts (\$17,667,204) | - | - | <u>-</u> | - | - | - |
| Total Claimable Co | sts \$73,965,187 | \$4,543 | \$5,368 | \$4,232 | \$1,168,103 | \$1,188,143 | (\$92,485) |

Date Printed: 7/1/2019

Exhibit A

| Department | Totals | 33600-12004- CREST | 45100-12005- Archives | 14001- Treasurer- Tax Collector | 17001- Registrar of Voters | 21100-19001- AgencyAdministrati on | 21350-19002- HUD- CDBG Home Grants |
|--|----------------|-----------------------|--------------------------|------------------------------------|-------------------------------|--|---------------------------------------|
| 1- Building Depreciation | \$25,278,522 | \$380 | - | \$9,281 | \$83,636 | \$1,001 | \$261 |
| 2- Equipment Depreciation | \$9,618,304 | - | - | \$42,260 | \$140,178 | - | - |
| 11001- County Executive Office | \$22,527,478 | \$4,029 | \$140 | \$18,018 | \$13,204 | \$7,776 | \$2,726 |
| 13001- Auditor-Controller | \$3,761,108 | \$2,288 | \$495 | \$37,013 | \$17,075 | \$6,383 | \$12,540 |
| 13002- Audits and Specialized Accounting | \$1,101,436 | \$167 | \$6 | \$43,374 | \$546 | \$322 | (\$688) |
| 13003- Payroll | (\$16,399) | (\$18) | (\$1) | (\$79) | (\$53) | (\$37) | (\$9) |
| 15001- County Counsel | \$4,729,102 | - | - | \$134,496 | \$7,396 | \$13 | \$9,302 |
| 11301- Human Resources | \$1,309,786 | (\$676) | \$383 | (\$54,167) | (\$16,568) | (\$4,475) | (\$826) |
| 73001- Purchasing | \$1,250,964 | \$586 | \$5 | \$21,753 | \$7,900 | \$1,220 | \$2,859 |
| 72001- EDA FM - Admin | \$110,485 | - | - | - | - | \$0 | \$0 |
| 72006- EDA Energy | \$6,243,483 | \$2,984 | - | \$71,453 | \$8,365 | \$4,738 | - |
| 72007- EDA Parking | \$155,542 | \$1,925 | - | \$3,374 | \$474 | \$1,257 | \$206 |
| Total Actual Costs | \$76,069,811 | \$11,665 | \$1,028 | \$326,776 | \$262,154 | \$18,198 | \$26,369 |
| Roll Forward Amounts | \$15,562,580 | (\$7,095) | - | (\$105,613) | \$37,849 | (\$31,300) | \$9,267 |
| Regular Adjustments | | - | | - | - | - | - |
| One-Time Adjustments | (\$17,667,204) | | | - | - | | - |
| Total Claimable Costs | \$73,965,187 | \$4,571 | \$1,028 | \$221,163 | \$300,003 | (\$13,102) | \$35,635 |

Date Printed: 7/1/2019

Exhibit A

| Department | Totals | 21550-19003- Workforce Development | 40600-19004- Housing Authority (County) | 21100-19005- Single Family Revenue Bond | 21250-19006- Home Grant Program | 21200-19007- EDA/County Free Library | 21140-19008- EDA/Community Centers |
|--|----------------|--|---|---|------------------------------------|--|--|
| 1- Building Depreciation | \$25,278,522 | \$892 | - | - | - | \$66,314 | - |
| 2- Equipment Depreciation | \$9,618,304 | - | - | - | - | - | - |
| 11001- County Executive Office | \$22,527,478 | \$12,256 | \$14,412 | \$1,931 | - | \$7,712 | - |
| 13001- Auditor-Controller | \$3,761,108 | \$11,237 | \$1,820 | \$1,230 | \$1,143 | \$12,990 | \$65 |
| 13002- Audits and Specialized Accounting | \$1,101,436 | \$774 | \$596 | \$80 | \$89 | \$319 | - |
| 13003- Payroll | (\$16,399) | (\$56) | (\$101) | - | - | (\$2) | - |
| 15001- County Counsel | \$4,729,102 | \$7,920 | \$25,461 | \$868 | \$4,618 | \$1,468 | - |
| 11301- Human Resources | \$1,309,786 | (\$8,438) | (\$8,108) | - | - | (\$7,973) | - |
| 73001- Purchasing | \$1,250,964 | \$4,398 | \$348 | \$521 | \$840 | \$8,018 | - |
| 72001- EDA FM - Admin | \$110,485 | \$0 | \$0 | - | - | - | - |
| 72006- EDA Energy | \$6,243,483 | - | - | - | - | \$182,401 | - |
| 72007- EDA Parking | \$155,542 | \$113 | \$338 | - | - | \$710 | - |
| Total Actual Costs | \$76,069,811 | \$29,095 | \$34,767 | \$4,630 | \$6,690 | \$271,958 | \$65 |
| Roll Forward Amounts | \$15,562,580 | (\$40,293) | (\$48,360) | \$1,551 | \$3,619 | \$89,645 | (\$45) |
| Regular Adjustments | | - | - | - | - | - | - |
| One-Time Adjustments | (\$17,667,204) | - | - | - | - | - | - |
| Total Claimable Costs | \$73,965,187 | (\$11,198) | (\$13,593) | \$6,180 | \$10,310 | \$361,603 | \$19 |

Date Printed: 7/1/2019

Exhibit A

| Department | Totals | 60045-19009- Successor Agency to the RDA | 21100-19010- Economic Development | 22100-19107- County Airports | 22200-19201- Fair And National Date Fest | 19301- Edward Dean Museum | 20001- Emergency Management |
|--|----------------|--|---|---------------------------------|--|------------------------------|--------------------------------|
| 1- Building Depreciation | \$25,278,522 | - | - | \$459 | \$147,844 | - | \$40,582 |
| 2- Equipment Depreciation | \$9,618,304 | - | - | - | - | - | \$46,060 |
| 11001- County Executive Office | \$22,527,478 | \$14,731 | \$5,053 | \$3,864 | \$4,643 | \$615 | \$28,058 |
| 13001- Auditor-Controller | \$3,761,108 | \$3,105 | \$6,575 | \$9,261 | \$5,811 | \$3,085 | \$25,268 |
| 13002- Audits and Specialized Accounting | \$1,101,436 | \$104 | \$2,634 | \$40,017 | \$359 | \$53,447 | \$4,867 |
| 13003- Payroll | (\$16,399) | - | (\$14) | (\$8) | (\$13) | (\$2) | (\$55) |
| 15001- County Counsel | \$4,729,102 | \$31,577 | \$5,701 | \$24,625 | \$815 | - | \$15,104 |
| 11301- Human Resources | \$1,309,786 | - | \$917 | (\$2,793) | \$6,127 | (\$150) | \$7,876 |
| 73001- Purchasing | \$1,250,964 | \$17,605 | \$740 | \$1,048 | \$1,132 | \$147 | \$18,127 |
| 72001- EDA FM - Admin | \$110,485 | \$0 | \$0 | \$0 | \$0 | - | - |
| 72006- EDA Energy | \$6,243,483 | - | - | - | - | - | - |
| 72007- EDA Parking | \$155,542 | - | \$3,256 | \$1,111 | - | - | \$1,221 |
| Total Actual Costs | \$76,069,811 | \$67,123 | \$24,861 | \$77,584 | \$166,719 | \$57,142 | \$187,108 |
| Roll Forward Amounts | \$15,562,580 | \$40,640 | \$8,526 | \$31,986 | \$12,641 | \$52,452 | \$75,111 |
| Regular Adjustments | | - | - | - | - | - | - |
| One-Time Adjustments | (\$17,667,204) | - | - | - | - | - | - |
| Total Claimable Costs | \$73,965,187 | \$107,764 | \$33,387 | \$109,571 | \$179,359 | \$109,593 | \$262,220 |

Date Printed: 7/1/2019

Exhibit A

| Department | Totals | 22001- District Attorney | 22002- District Attorney Forensic | 23001- Riv Co Dep of Child Supt Svcs | 24001- Public Defender | 24013- LOPD Capital Defenders | 25001- Sheriff Administration |
|--|------------------------|-----------------------------|--------------------------------------|---|---------------------------|----------------------------------|----------------------------------|
| 1- Building Depreciation | \$25,278,522 | \$2,511,277 | - | \$117,470 | \$220,027 | - | \$6,752 |
| 2- Equipment Depreciation | \$9,618,304 | \$204,178 | - | - | - | - | \$68,940 |
| 11001- County Executive Office | \$22,527,478 | \$3,108,867 | \$574 | \$69,205 | \$1,062,619 | - | \$1,237,517 |
| 13001- Auditor-Controller | \$3,761,108 | \$43,415 | \$640 | \$12,618 | \$15,813 | - | \$9,715 |
| 13002- Audits and Specialized Accounting | \$1,101,436 | \$26,220 | \$24 | \$39,072 | \$32,946 | - | \$17,901 |
| 13003- Payroll | (\$16,399) | (\$572) | - | (\$211) | (\$185) | - | (\$45) |
| 15001- County Counsel | \$4,729,102 | \$448 | - | \$383 | \$6,099 | - | \$149,232 |
| 11301- Human Resources | \$1,309,786 | \$83,919 | - | \$68,171 | \$27,603 | - | \$2,160 |
| 73001- Purchasing | \$1,250,964 | \$9,239 | \$153 | \$21,539 | \$1,852 | - | \$671 |
| 72001- EDA FM - Admin | \$110,485 | - | - | - | - | - | - |
| 72006- EDA Energy | \$6,243,483 | \$70,464 | - | \$58,783 | \$21,819 | - | \$769 |
| 72007- EDA Parking | \$155,542 | \$9,900 | - | \$5,345 | \$677 | - | \$451 |
| Total Actu | al Costs \$76,069,811 | \$6,067,358 | \$1,391 | \$392,375 | \$1,389,271 | - | \$1,494,062 |
| Roll Forward A | Amounts \$15,562,580 | \$2,811,249 | \$206 | \$125,853 | \$891,215 | - | \$1,100,774 |
| Regular Adju | stments | - | - | - | - | - | - |
| One-Time Adju | stments (\$17,667,204) | (\$2,949,792) | - | - | (\$1,005,229) | | (\$1,211,315) |
| Total Claimab | le Costs \$73,965,187 | \$5,928,814 | \$1,597 | \$518,228 | \$1,275,256 | - | \$1,383,521 |



Date Printed: 7/1/2019

Exhibit A

| Department | Totals | 25002- Sheriff Support | 25003- Sheriff Patrol | 25004- Sheriff Corrections | 25005- Sheriff Court Services | 25006- CAC Security | 25007- Ben Clark Training Center |
|--|----------------|---------------------------|-----------------------|-------------------------------|----------------------------------|------------------------|-------------------------------------|
| 1- Building Depreciation | \$25,278,522 | \$101,981 | \$2,382,919 | \$5,331,926 | \$6,151 | \$3,932 | \$192,661 |
| 2- Equipment Depreciation | \$9,618,304 | \$1,912,738 | \$2,036,669 | \$732,362 | \$152,413 | \$4,895 | \$145,169 |
| 11001- County Executive Office | \$22,527,478 | \$442,319 | \$3,524,327 | \$3,193,555 | \$38,325 | \$1,216 | \$16,309 |
| 13001- Auditor-Controller | \$3,761,108 | \$63,011 | \$229,077 | \$114,710 | \$23,276 | \$1,903 | \$20,453 |
| 13002- Audits and Specialized Accounting | \$1,101,436 | \$8,499 | \$27,734 | \$16,343 | \$1,585 | \$50 | \$788 |
| 13003- Payroll | (\$16,399) | (\$264) | (\$1,257) | (\$1,077) | (\$146) | (\$2) | (\$48) |
| 15001- County Counsel | \$4,729,102 | - | \$6,565 | \$11,853 | \$1,093 | - | - |
| 11301- Human Resources | \$1,309,786 | \$143,764 | \$61,125 | \$53,084 | \$7,670 | \$120 | \$2,361 |
| 73001- Purchasing | \$1,250,964 | \$28,993 | \$22,755 | \$14,789 | \$1,436 | \$118 | \$1,603 |
| 72001- EDA FM - Admin | \$110,485 | - | - | - | - | - | - |
| 72006- EDA Energy | \$6,243,483 | \$157,820 | (\$107,028) | \$1,426,274 | \$15,047 | \$3,905 | (\$43,882) |
| 72007- EDA Parking | \$155,542 | \$1,122 | - | \$2,137 | - | - | - |
| Total Actual Costs | \$76,069,811 | \$2,859,982 | \$8,182,886 | \$10,895,956 | \$246,851 | \$16,137 | \$335,414 |
| Roll Forward Amounts | \$15,562,580 | \$208,410 | \$1,498,399 | \$2,568,210 | \$17,694 | \$2,629 | \$127,169 |
| Regular Adjustments | | - | - | - | - | - | - |
| One-Time Adjustments | (\$17,667,204) | (\$380,515) | (\$3,103,547) | (\$2,915,877) | - | - | - |
| Total Claimable Costs | \$73,965,187 | \$2,687,876 | \$6,577,739 | \$10,548,288 | \$264,544 | \$18,766 | \$462,584 |

Date Printed: 7/1/2019

Exhibit A

| Department | | Totals | 25010- Sheriff Coroner | 25011- Sheriff - Public Administrator | 22250-25051- Sheriff Cal-ID | 22250-25052- Sheriff 2 Cal-DNA | 2250-25053- Sheriff Cal-Photo | 26001- Juvenile Hall |
|--|---------------------|----------------|---------------------------|--|--------------------------------|-----------------------------------|----------------------------------|----------------------|
| 1- Building Depreciation | | \$25,278,522 | \$109,185 | \$26,329 | - | - | - | \$1,138,550 |
| 2- Equipment Depreciation | | \$9,618,304 | \$62,347 | \$5,397 | - | - | - | \$28,429 |
| 11001- County Executive Office | | \$22,527,478 | \$14,120 | \$2,409 | \$5,452 | \$665 | \$108 | \$50,785 |
| 13001- Auditor-Controller | | \$3,761,108 | \$8,083 | \$3,741 | \$3,047 | \$197 | \$112 | \$50,649 |
| 13002- Audits and Specialized Accounting | | \$1,101,436 | \$673 | \$100 | \$226 | \$28 | \$4 | \$2,190 |
| 13003- Payroll | | (\$16,399) | (\$47) | (\$13) | (\$23) | - | - | (\$286) |
| 15001- County Counsel | | \$4,729,102 | - | - | - | - | - | \$34,976 |
| 11301- Human Resources | | \$1,309,786 | \$1,007 | \$1,276 | \$1,120 | - | - | (\$58,213) |
| 73001- Purchasing | | \$1,250,964 | \$962 | \$167 | \$415 | \$177 | \$29 | \$3,105 |
| 72001- EDA FM - Admin | | \$110,485 | - | - | - | - | - | - |
| 72006- EDA Energy | | \$6,243,483 | (\$65,336) | \$26,355 | - | - | - | \$100,551 |
| 72007- EDA Parking | | \$155,542 | \$113 | \$113 | - | - | - | - |
| | Total Actual Costs | \$76,069,811 | \$131,106 | \$65,875 | \$10,235 | \$1,067 | \$254 | \$1,350,736 |
| Rol | II Forward Amounts | \$15,562,580 | (\$18,650) | (\$3,079) | (\$998) | \$683 | (\$114) | (\$104,667) |
| R | egular Adjustments | | - | - | - | - | - | - |
| One | e-Time Adjustments | (\$17,667,204) | | | | | - | |
| То | tal Claimable Costs | \$73,965,187 | \$112,456 | \$62,795 | \$9,238 | \$1,749 | \$140 | \$1,246,069 |



Date Printed: 7/1/2019

Exhibit A

| Department | Totals | 26002- Probation | 26004- Court Placement Care | 26007- Administration & Support | 27001- Cont & Land Aqu-Fire | 27002- Fire Protection | 27004- Fire Protection- Contract Svc |
|--|----------------|------------------|--------------------------------|---------------------------------------|--------------------------------|---------------------------|---|
| 1- Building Depreciation | \$25,278,522 | \$168,944 | - | \$782,431 | - | \$1,279,630 | - |
| 2- Equipment Depreciation | \$9,618,304 | \$128,926 | - | \$6,123 | - | \$2,452,933 | \$73,885 |
| 11001- County Executive Office | \$22,527,478 | \$5,484,983 | \$32 | \$14,644 | \$2 | \$170,486 | \$126,554 |
| 13001- Auditor-Controller | \$3,761,108 | \$61,070 | \$969 | \$6,657 | \$527 | \$154,103 | \$31,574 |
| 13002- Audits and Specialized Accounting | \$1,101,436 | \$45,771 | \$1 | \$606 | \$0 | \$66,644 | \$5,235 |
| 13003- Payroll | (\$16,399) | (\$413) | - | (\$60) | - | (\$170) | (\$27) |
| 15001- County Counsel | \$4,729,102 | - | - | - | - | \$25,503 | - |
| 11301- Human Resources | \$1,309,786 | \$302,946 | - | (\$37,272) | - | \$128,534 | \$7,654 |
| 73001- Purchasing | \$1,250,964 | \$6,328 | \$382 | \$1,539 | - | \$38,984 | \$53,942 |
| 72001- EDA FM - Admin | \$110,485 | - | - | - | - | - | - |
| 72006- EDA Energy | \$6,243,483 | \$272,145 | - | \$7,523 | - | \$116,960 | \$2,172 |
| 72007- EDA Parking | \$155,542 | - | - | \$947 | - | \$1,900 | - |
| Total Actual Costs | \$76,069,811 | \$6,470,699 | \$1,385 | \$783,137 | \$529 | \$4,435,507 | \$300,990 |
| Roll Forward Amounts | \$15,562,580 | \$5,574,013 | \$649 | \$457,798 | (\$83) | (\$269,685) | \$178,398 |
| Regular Adjustments | | - | - | - | - | - | - |
| One-Time Adjustments | (\$17,667,204) | (\$5,401,168) | - | - | - | - | - |
| Total Claimable Costs | \$73,965,187 | \$6,643,545 | \$2,033 | \$1,240,935 | \$446 | \$4,165,823 | \$479,388 |



Date Printed: 7/1/2019

Exhibit A

| Department | | Totals | 28001- Agricultural Commisioner | 51215-29001- Local Agency Formation Comm | 20200-31002- TLMA Administrative Services | 20200-31003- Consolidated Counter Services | 20200-31005- Environmental Programs | 20250-31101- Building & Safety |
|--|-----------------------|----------------|------------------------------------|--|---|--|---|-----------------------------------|
| 1- Building Depreciation | | \$25,278,522 | \$11,526 | - | \$710 | \$2,079 | - | \$336 |
| 2- Equipment Depreciation | | \$9,618,304 | \$7,859 | - | - | - | - | - |
| 11001- County Executive Office | | \$22,527,478 | \$7,316 | \$971 | \$12,958 | \$2,978 | \$486 | \$6,898 |
| 13001- Auditor-Controller | | \$3,761,108 | \$5,154 | \$1,361 | \$5,977 | \$23,748 | \$275 | \$45,742 |
| 13002- Audits and Specialized Accounting |) | \$1,101,436 | \$1,699 | \$40 | \$473 | \$123 | \$20 | \$2,153 |
| 13003- Payroll | | (\$16,399) | (\$42) | (\$5) | (\$42) | (\$16) | (\$4) | (\$28) |
| 15001- County Counsel | | \$4,729,102 | \$18,575 | \$11,465 | \$20,267 | - | - | \$264 |
| 11301- Human Resources | | \$1,309,786 | (\$27,038) | (\$341) | \$7,693 | \$1,533 | \$3,023 | \$3,696 |
| 73001- Purchasing | | \$1,250,964 | \$790 | \$85 | \$3,348 | \$203 | \$1 | \$1,360 |
| 72001- EDA FM - Admin | | \$110,485 | - | - | - | - | - | - |
| 72006- EDA Energy | | \$6,243,483 | \$32,381 | - | \$35,499 | \$7,964 | - | \$16,539 |
| 72007- EDA Parking | | \$155,542 | \$1,285 | \$113 | \$1,015 | \$474 | - | \$226 |
| | Total Actual Costs | \$76,069,811 | \$59,505 | \$13,689 | \$87,896 | \$39,087 | \$3,802 | \$77,184 |
| | Roll Forward Amounts | \$15,562,580 | (\$46,206) | \$9,614 | (\$88,342) | \$447 | (\$1,567) | (\$78,107) |
| | Regular Adjustments | | - | - | - | - | - | - |
| | One-Time Adjustments | (\$17,667,204) | - | - | - | - | - | |
| | Total Claimable Costs | \$73,965,187 | \$13,300 | \$23,303 | (\$445) | \$39,535 | \$2,234 | (\$922) |

Date Printed: 7/1/2019

Exhibit A

| Department | Totals | 31201- Planning | 20000-31301- Transportation | 31302- Surveyor | 31303- Crossing Guard | 22400-31304- Supervisorial Dist No 4 | 20000-31305- Transportation Const Projects |
|--|----------------|-----------------|--------------------------------|-----------------|--------------------------|--|--|
| 1- Building Depreciation | \$25,278,522 | \$347 | \$43,657 | \$184 | - | - | - |
| 2- Equipment Depreciation | \$9,618,304 | \$7,256 | - | - | - | - | - |
| 11001- County Executive Office | \$22,527,478 | \$114,326 | \$64,300 | \$5,582 | - | \$484 | \$121,035 |
| 13001- Auditor-Controller | \$3,761,108 | \$24,680 | \$81,275 | \$4,692 | - | \$302 | \$23,503 |
| 13002- Audits and Specialized Accounting | \$1,101,436 | \$3,559 | \$1,826 | \$231 | - | \$20 | \$5,808 |
| 13003- Payroll | (\$16,399) | (\$23) | (\$227) | (\$24) | - | - | - |
| 15001- County Counsel | \$4,729,102 | \$49,893 | \$24,775 | \$2,287 | - | - | \$22,930 |
| 11301- Human Resources | \$1,309,786 | \$6,212 | \$41,660 | \$7,077 | - | - | - |
| 73001- Purchasing | \$1,250,964 | \$1,882 | \$8,159 | \$221 | - | \$129 | - |
| 72001- EDA FM - Admin | \$110,485 | - | - | - | - | - | - |
| 72006- EDA Energy | \$6,243,483 | \$22,115 | \$52,261 | \$11,439 | - | - | - |
| 72007- EDA Parking | \$155,542 | \$1,872 | \$3,383 | - | - | - | - |
| Total Actual Costs | \$76,069,811 | \$232,119 | \$321,067 | \$31,689 | - | \$935 | \$173,276 |
| Roll Forward Amounts | \$15,562,580 | \$54,357 | (\$56,265) | \$517 | - | (\$270) | (\$13,163) |
| Regular Adjustments | | - | - | - | - | - | - |
| One-Time Adjustments | (\$17,667,204) | (\$106,189) | - | - | - | - | - |
| Total Claimable Costs | \$73,965,187 | \$180,287 | \$264,802 | \$32,207 | - | \$665 | \$160,113 |

Date Printed: 7/1/2019

Exhibit A

| Department | Totals | 20008-31307- Transportation Equipment | 22650-31308- TLMA ALUC | 31401- Code Enforcement | 41001- MH-Public Guardian | 41002- RUHS- Behavioral Health Treatment | 41003- Detention |
|--|----------------|---|---------------------------|----------------------------|------------------------------|--|------------------|
| 1- Building Depreciation | \$25,278,522 | - | - | \$27,663 | - | \$1,022,749 | - |
| 2- Equipment Depreciation | \$9,618,304 | - | - | \$9,854 | - | - | - |
| 11001- County Executive Office | \$22,527,478 | \$7,599 | \$576 | \$45,513 | \$5,830 | \$212,983 | \$45,235 |
| 13001- Auditor-Controller | \$3,761,108 | \$24,110 | \$1,378 | \$11,809 | \$3,545 | \$118,422 | \$5,078 |
| 13002- Audits and Specialized Accounting | \$1,101,436 | \$314 | \$24 | \$4,116 | \$241 | \$61,771 | \$1,053 |
| 13003- Payroll | (\$16,399) | (\$18) | (\$4) | (\$33) | (\$29) | (\$989) | (\$114) |
| 15001- County Counsel | \$4,729,102 | - | \$4,397 | \$327,784 | - | \$48 | - |
| 11301- Human Resources | \$1,309,786 | \$5,150 | \$1,350 | \$3,210 | (\$876) | (\$87,078) | (\$9,393) |
| 73001- Purchasing | \$1,250,964 | \$2,043 | \$50 | \$1,418 | \$646 | \$64,694 | \$1,726 |
| 72001- EDA FM - Admin | \$110,485 | - | - | - | - | - | - |
| 72006- EDA Energy | \$6,243,483 | \$9,286 | \$863 | \$19,167 | - | \$107,045 | - |
| 72007- EDA Parking | \$155,542 | - | \$226 | - | - | \$33,394 | - |
| Total Actual Costs | \$76,069,811 | \$48,485 | \$8,859 | \$450,502 | \$9,356 | \$1,533,041 | \$43,585 |
| Roll Forward Amounts | \$15,562,580 | (\$17,145) | (\$1,929) | \$248,820 | (\$774,945) | (\$390,731) | \$13,202 |
| Regular Adjustments | | - | - | - | - | - | - |
| One-Time Adjustments | (\$17,667,204) | - | - | (\$35,686) | - | - | (\$19,784) |
| Total Claimable Costs | \$73,965,187 | \$31,340 | \$6,930 | \$663,637 | (\$765,588) | \$1,142,310 | \$37,003 |

Exhibit A

Cost Exhibit (continued)

| Department | Totals | 41004- MH Administration | 41005- Mental Health Substance Abuse | 42001- RUHS- Public Health | 42002- California Childrens Services | 42004- Environmental Health | 42006- Animal Control Services |
|--|----------------|-----------------------------|--|-------------------------------|---|-----------------------------------|-----------------------------------|
| 1- Building Depreciation | \$25,278,522 | - | - | \$224,695 | - | \$67,308 | \$1,094,699 |
| 2- Equipment Depreciation | \$9,618,304 | - | - | \$68,815 | - | \$76,178 | \$82,552 |
| 11001- County Executive Office | \$22,527,478 | \$51,178 | \$24,152 | \$85,482 | \$27,108 | \$35,561 | \$58,200 |
| 13001- Auditor-Controller | \$3,761,108 | \$16,404 | \$12,664 | \$124,231 | \$8,756 | \$18,897 | \$48,573 |
| 13002- Audits and Specialized Accounting | \$1,101,436 | \$2,117 | \$1,088 | \$45,078 | \$1,210 | \$65,322 | \$4,379 |
| 13003- Payroll | (\$16,399) | (\$214) | (\$157) | (\$393) | (\$116) | (\$144) | (\$168) |
| 15001- County Counsel | \$4,729,102 | \$874,480 | \$3,164 | \$1,181 | - | \$3,043 | \$20,190 |
| 11301- Human Resources | \$1,309,786 | \$423,102 | (\$12,742) | \$190,461 | \$73,250 | \$13,657 | \$14,633 |
| 73001- Purchasing | \$1,250,964 | \$5,266 | \$13,049 | \$9,298 | \$2,055 | \$3,021 | \$7,264 |
| 72001- EDA FM - Admin | \$110,485 | - | - | - | - | - | - |
| 72006- EDA Energy | \$6,243,483 | \$5,820 | - | (\$16,581) | \$734 | \$27,164 | (\$196,045) |
| 72007- EDA Parking | \$155,542 | \$1,421 | - | \$2,097 | - | \$1,813 | \$1,184 |
| Total Actual Costs | \$76,069,811 | \$1,379,573 | \$41,218 | \$734,364 | \$112,998 | \$311,822 | \$1,135,461 |
| Roll Forward Amounts | \$15,562,580 | \$1,057,345 | (\$36,466) | (\$324,813) | \$57,064 | \$12,359 | (\$293,017) |
| Regular Adjustments | | - | - | - | - | - | - |
| One-Time Adjustments | (\$17,667,204) | - | - | - | - | - | (\$22,600) |
| Total Claimable Costs | \$73,965,187 | \$2,436,919 | \$4,753 | \$409,552 | \$170,062 | \$324,180 | \$819,844 |



Date Printed: 7/1/2019

Date Printed: 7/1/2019

Exhibit A

| Department | | Totals | 40050-43001- RUHS · Medical Center | 43002- Med Indigent Services Program | 43003- Correctional Health Systems | 43006- RUHS - Community Health Clinics | 40200-45001- Department of Waste Resources | 51001- DPSS Administration |
|--|----------------------|----------------|---------------------------------------|---|---------------------------------------|--|--|-------------------------------|
| 1- Building Depreciation | | \$25,278,522 | \$135,527 | - | <u> </u> | \$122,389 | - | \$471,537 |
| 2- Equipment Depreciation | | \$9,618,304 | - | - | \$244,007 | - | - | - |
| 11001- County Executive Office | | \$22,527,478 | \$693,747 | \$3,596 | \$58,632 | \$36,016 | \$101,878 | \$1,078,665 |
| 13001- Auditor-Controller | | \$3,761,108 | \$672,584 | \$46,272 | \$9,516 | \$95,573 | \$86,557 | \$158,365 |
| 13002- Audits and Specialized Accounting | | \$1,101,436 | \$54,769 | \$149 | \$2,425 | \$1,490 | \$59,201 | \$21,901 |
| 13003- Payroll | | (\$16,399) | (\$2,599) | (\$26) | (\$213) | (\$282) | (\$148) | (\$3,242) |
| 15001- County Counsel | | \$4,729,102 | \$246,429 | - | - | - | \$32,319 | \$1,306,490 |
| 11301- Human Resources | | \$1,309,786 | \$210,146 | \$1,980 | (\$6,794) | (\$9,242) | \$9,577 | (\$48,835) |
| 73001- Purchasing | | \$1,250,964 | \$112,490 | \$1,433 | \$3,368 | \$3,110 | \$38,615 | \$81,336 |
| 72001- EDA FM - Admin | | \$110,485 | - | - | - | - | - | - |
| 72006- EDA Energy | | \$6,243,483 | \$326,604 | - | - | \$171,646 | - | \$69,778 |
| 72007- EDA Parking | | \$155,542 | \$474 | - | \$947 | - | \$474 | \$1,663 |
| | Total Actual Costs | \$76,069,811 | \$2,450,172 | \$53,405 | \$311,888 | \$420,700 | \$328,473 | \$3,137,659 |
| Re | oll Forward Amounts | \$15,562,580 | (\$275,308) | \$18,018 | \$56,427 | \$27,958 | \$99,598 | \$919,194 |
| F | Regular Adjustments | | - | - | - | - | - | - |
| Or | ne-Time Adjustments | (\$17,667,204) | - | - | - | - | - | (\$393,402) |
| T | otal Claimable Costs | \$73,965,187 | \$2,174,863 | \$71,423 | \$368,316 | \$448,658 | \$428,070 | \$3,663,451 |



Date Printed: 7/1/2019

Exhibit A

| Department | Totals | 51003- DPSS Categorical Aid | 51004- DPSS Other Aid | 21300-51006- DPSS - Homeless | | 21050-52002- DCA- Local Initiative Program | 21050-52003- DCA- Other Programs |
|--|----------------|--------------------------------|--------------------------|---------------------------------|-----------|--|-------------------------------------|
| 1- Building Depreciation | \$25,278,522 | - | - | - | - | \$365 | - |
| 2- Equipment Depreciation | \$9,618,304 | - | - | - | - | - | - |
| 11001- County Executive Office | \$22,527,478 | - | - | \$413 | \$85,932 | \$4,840 | \$408 |
| 13001- Auditor-Controller | \$3,761,108 | \$17,277 | \$3,067 | \$1,891 | \$5,025 | \$7,543 | \$2,007 |
| 13002- Audits and Specialized Accounting | \$1,101,436 | - | - | \$462 | \$41,292 | \$467 | \$106 |
| 13003- Payroll | (\$16,399) | - | - | - | (\$28) | (\$31) | (\$2) |
| 15001- County Counsel | \$4,729,102 | - | - | - | \$1,320 | \$1,217 | \$141 |
| 11301- Human Resources | \$1,309,786 | - | - | - | \$7,913 | \$17,104 | \$1,142 |
| 73001- Purchasing | \$1,250,964 | \$117,554 | \$926 | \$3,846 | \$924 | \$1,244 | \$78 |
| 72001- EDA FM - Admin | \$110,485 | - | - | - | - | - | - |
| 72006- EDA Energy | \$6,243,483 | - | - | - | - | \$6,709 | - |
| 72007- EDA Parking | \$155,542 | - | - | - | \$474 | - | - |
| Total Actual Costs | \$76,069,811 | \$134,831 | \$3,993 | \$6,612 | \$142,852 | \$39,458 | \$3,881 |
| Roll Forward Amounts | \$15,562,580 | \$118,039 | (\$272) | \$4,737 | \$98,078 | \$10,234 | (\$655) |
| Regular Adjustments | | - | - | - | - | - | - |
| One-Time Adjustments | (\$17,667,204) | - | - | - | - | - | - |
| Total Claimable Costs | \$73,965,187 | \$252,870 | \$3,722 | \$11,350 | \$240,930 | \$49,691 | \$3,226 |

Date Printed: 7/1/2019

Exhibit A

| Department | Totals | 21450-53001- Office of Aging-Title III | 54001- Veterans Services | 63001- Cooperative Extension | 47200-72002- EDA- Custodial Services | 47210-72003- EDA- Maintenance Services | 47220-72004- EDA- Real Estate |
|--|---------------------|---|-----------------------------|---------------------------------|---|--|----------------------------------|
| 1- Building Depreciation | \$25,278,522 | - | \$13,164 | \$8,806 | \$12,321 | \$51,689 | \$1,200,491 |
| 2- Equipment Depreciation | \$9,618,304 | - | - | - | - | - | - |
| 11001- County Executive Office | \$22,527,478 | \$40,097 | \$24,920 | \$7,387 | \$17,499 | \$38,249 | \$88,019 |
| 13001- Auditor-Controller | \$3,761,108 | \$38,054 | \$1,836 | \$1,874 | \$30,363 | \$114,853 | \$50,004 |
| 13002- Audits and Specialized Accounting | \$1,101,436 | \$2,197 | \$1,306 | \$33 | \$6,259 | \$5,501 | \$6,849 |
| 13003- Payroll | (\$16,399) | (\$81) | (\$13) | (\$4) | (\$140) | (\$129) | (\$21) |
| 15001- County Counsel | \$4,729,102 | \$18,692 | \$1,210 | - | - | \$359 | \$70,109 |
| 11301- Human Resources | \$1,309,786 | (\$32,062) | \$4,478 | (\$2,672) | (\$11,786) | (\$11,411) | (\$6,337) |
| 73001- Purchasing | \$1,250,964 | \$6,321 | \$260 | \$113 | \$1,206 | \$4,727 | \$22,692 |
| 72001- EDA FM - Admin | \$110,485 | - | - | - | \$21,428 | \$47,955 | \$25,688 |
| 72006- EDA Energy | \$6,243,483 | \$2,806 | \$2,011 | \$11,600 | \$31,852 | \$87,414 | \$92,068 |
| 72007- EDA Parking | \$155,542 | \$967 | - | - | \$4,262 | \$1,421 | \$11,327 |
| Total Actual Co | osts \$76,069,811 | \$76,991 | \$49,172 | \$27,137 | \$113,263 | \$340,628 | \$1,560,890 |
| Roll Forward Amou | ints \$15,562,580 | (\$31,074) | (\$21,772) | (\$2,970) | (\$60,190) | (\$281,164) | \$136,941 |
| Regular Adjustme | ents | - | - | - | - | - | - |
| One-Time Adjustme | ents (\$17,667,204) | - | - | - | - | - | |
| Total Claimable Co | sts \$73,965,187 | \$45,916 | \$27,400 | \$24,167 | \$53,073 | \$59,463 | \$1,697,831 |

Date Printed: 7/1/2019

Exhibit A

| Department | Totals | 72005- EDA-Project Management | 72008- EDA-Capital Projects | 45600-73003- Printing Services | 45700-73004- Supply Services | 45300-73005- Fleet Services | 45620-73006- Central Mail Services |
|--|----------------|----------------------------------|--------------------------------|-----------------------------------|---------------------------------|--------------------------------|---------------------------------------|
| 1- Building Depreciation | \$25,278,522 | - | - | - | \$93,413 | \$380,794 | - |
| 2- Equipment Depreciation | \$9,618,304 | \$1,923 | - | - | - | - | - |
| 11001- County Executive Office | \$22,527,478 | \$8,990 | \$1,387 | \$139 | \$6,096 | \$69,707 | \$3,898 |
| 13001- Auditor-Controller | \$3,761,108 | \$13,776 | \$20,193 | \$1,777 | \$6,295 | \$42,740 | \$3,728 |
| 13002- Audits and Specialized Accounting | \$1,101,436 | \$6,054 | \$57 | \$6 | \$252 | \$1,043 | \$161 |
| 13003- Payroll | (\$16,399) | (\$21) | - | (\$0) | (\$3) | (\$42) | (\$8) |
| 15001- County Counsel | \$4,729,102 | \$2,389 | \$34,093 | - | - | - | - |
| 11301- Human Resources | \$1,309,786 | (\$3,048) | - | - | \$300 | \$625 | \$750 |
| 73001- Purchasing | \$1,250,964 | \$1,095 | \$18,945 | - | \$9,759 | \$13,599 | \$3,172 |
| 72001- EDA FM - Admin | \$110,485 | \$15,415 | - | - | - | - | - |
| 72006- EDA Energy | \$6,243,483 | - | - | - | \$21,407 | \$76,458 | - |
| 72007- EDA Parking | \$155,542 | \$4,976 | (\$564) | - | - | \$834 | - |
| Total Actual Costs | \$76,069,811 | \$51,547 | \$74,112 | \$1,922 | \$137,519 | \$585,758 | \$11,702 |
| Roll Forward Amounts | \$15,562,580 | (\$10,750) | (\$490,529) | (\$16,091) | \$99,256 | (\$178,884) | (\$1,396) |
| Regular Adjustments | | - | - | - | - | - | - |
| One-Time Adjustments | (\$17,667,204) | - | - | - | - | (\$44,496) | - |
| Total Claimable Costs | \$73,965,187 | \$40,797 | (\$416,418) | (\$14,169) | \$236,775 | \$362,378 | \$10,306 |



Date Printed: 7/1/2019

Exhibit A

| Department | Totals | 22300-73007- AB2766 Air Quality | 45500-74001- Information Technology | 74004- RCIT Pass Thru | 74005- Business Systems Tech Architct | 45520-74006- RCIT Communications Solutions | 22570-74009- RCIT Geographical Info System |
|--|----------------|------------------------------------|---|--------------------------|---|--|--|
| 1- Building Depreciation | \$25,278,522 | - | \$1,014,802 | - | - | \$102,311 | \$10 |
| 2- Equipment Depreciation | \$9,618,304 | - | - | - | - | - | - |
| 11001- County Executive Office | \$22,527,478 | - | \$195,990 | \$18,402 | - | \$16,033 | \$2,012 |
| 13001- Auditor-Controller | \$3,761,108 | \$24 | \$55,364 | \$786 | \$12 | \$43,441 | \$1,550 |
| 13002- Audits and Specialized Accounting | \$1,101,436 | - | \$91,573 | \$761 | - | \$663 | \$83 |
| 13003- Payroll | (\$16,399) | - | (\$292) | - | - | (\$26) | (\$6) |
| 15001- County Counsel | \$4,729,102 | - | - | - | - | \$83,903 | - |
| 11301- Human Resources | \$1,309,786 | - | (\$245,541) | - | - | (\$1,433) | (\$2,412) |
| 73001- Purchasing | \$1,250,964 | - | \$18,374 | \$4,914 | - | \$4,221 | \$243 |
| 72001- EDA FM - Admin | \$110,485 | - | - | - | - | - | - |
| 72006- EDA Energy | \$6,243,483 | - | \$186,321 | - | - | \$149,417 | \$628 |
| 72007- EDA Parking | \$155,542 | - | \$9,300 | - | - | \$237 | - |
| Total Actual Costs | \$76,069,811 | \$24 | \$1,325,891 | \$24,864 | \$12 | \$398,767 | \$2,108 |
| Roll Forward Amounts | \$15,562,580 | (\$35) | (\$280,681) | \$15,527 | (\$12) | (\$110,357) | (\$5,370) |
| Regular Adjustments | | - | - | - | - | - | - |
| One-Time Adjustments | (\$17,667,204) | - | (\$77,604) | - | - | - | - |
| Total Claimable Costs | \$73,965,187 | (\$11) | \$967,605 | \$40,391 | \$0 | \$288,410 | (\$3,262) |

Date Printed: 7/1/2019

Exhibit A

| Department | Totals | 925002- CORAL- General Govt | 25400-931104- Regnl Parks & Open- Space Dist | 51220-933201- Riverside County Trans Comm | 51470-937001- Van Horn Regional Treatment | 25800-938001- RCCFC - Agency | 40250-943001- WRMD Operations |
|--|----------------|--------------------------------|--|---|---|---------------------------------|----------------------------------|
| 1- Building Depreciation | \$25,278,522 | | - | - | - | - | - |
| 2- Equipment Depreciation | \$9,618,304 | | - | - | - | - | - |
| 11001- County Executive Office | \$22,527,478 | \$731 | \$16,728 | - | \$197 | \$29,854 | - |
| 13001- Auditor-Controller | \$3,761,108 | \$31 | \$23,437 | \$966 | \$218 | \$7,450 | - |
| 13002- Audits and Specialized Accounting | \$1,101,436 | \$30 | \$41,190 | - | \$8 | \$1,235 | - |
| 13003- Payroll | (\$16,399) | | - | - | - | (\$29) | (\$14) |
| 15001- County Counsel | \$4,729,102 | \$5,481 | \$20,235 | - | - | \$8,768 | - |
| 11301- Human Resources | \$1,309,786 | | (\$8,408) | - | - | (\$1,121) | \$18,047 |
| 73001- Purchasing | \$1,250,964 | \$21,672 | \$6,903 | - | \$53 | \$5,456 | \$4 |
| 72001- EDA FM - Admin | \$110,485 | | - | - | - | - | - |
| 72006- EDA Energy | \$6,243,483 | | - | - | - | - | - |
| 72007- EDA Parking | \$155,542 | | - | - | - | - | - |
| Total Actual Costs | \$76,069,811 | \$27,945 | \$100,085 | \$966 | \$476 | \$51,611 | \$18,037 |
| Roll Forward Amounts | \$15,562,580 | (\$75,408) | (\$59,288) | \$173 | \$964 | \$16,782 | (\$7,622) |
| Regular Adjustments | | | - | - | - | - | - |
| One-Time Adjustments | (\$17,667,204) | | - | - | - | - | - |
| Total Claimable Costs | \$73,965,187 | (\$47,463) | \$40,798 | \$1,140 | \$1,440 | \$68,393 | \$10,415 |

Date Printed: 7/1/2019

Exhibit A

| Department | Totals | 15100-947200- Flood Cont Dist Admin | 51360-960001- Law Library | 900101-915301- Various CSAs | 000- Salton Sea Authority | 00- All Other | 2nd Alloc Remains |
|--|----------------|---|------------------------------|--------------------------------|------------------------------|---------------|-------------------|
| 1- Building Depreciation | \$25,278,522 | - | - | \$25,221 | - | \$3,466,538 | \$0 |
| 2- Equipment Depreciation | \$9,618,304 | - | - | - | - | - | - |
| 11001- County Executive Office | \$22,527,478 | \$14,258 | \$1,513 | \$11,802 | - | \$5,067 | - |
| 13001- Auditor-Controller | \$3,761,108 | \$97,427 | \$563 | \$39,604 | - | \$85,089 | (\$0) |
| 13002- Audits and Specialized Accounting | \$1,101,436 | \$525 | \$356 | \$22,919 | - | \$71,376 | (\$0) |
| 13003- Payroll | (\$16,399) | (\$184) | - | (\$13,181) | - | \$12,977 | - |
| 15001- County Counsel | \$4,729,102 | \$77,183 | - | \$7,657 | - | \$62,790 | \$0 |
| 11301- Human Resources | \$1,309,786 | \$32,434 | - | \$1,262 | - | (\$16,952) | (\$0) |
| 73001- Purchasing | \$1,250,964 | \$21,515 | \$371 | \$4,248 | - | \$163,909 | (\$0) |
| 72001- EDA FM - Admin | \$110,485 | - | - | \$0 | - | - | (\$0) |
| 72006- EDA Energy | \$6,243,483 | - | - | \$76,692 | - | \$1,978,784 | (\$0) |
| 72007- EDA Parking | \$155,542 | - | - | \$2,100 | \$913 | \$6,729 | - |
| Total Actual Costs | \$76,069,811 | \$243,157 | \$2,804 | \$178,325 | \$913 | \$5,836,307 | |
| Roll Forward Amounts | \$15,562,580 | \$3,268 | (\$47) | (\$38,610) | \$331 | \$505,571 | |
| Regular Adjustments | | - | - | - | - | - | |
| One-Time Adjustments | (\$17,667,204) | - | - | - | | - | |
| Total Claimable Costs | \$73,965,187 | \$246,425 | \$2,756 | \$139,715 | \$1,245 | \$6,341,878 | (\$0) |

Date Printed: 7/1/2019

Exhibit B

Roll-Forward Calculations

| Department | Actual Cost | Est Cost | Roll Forward | Reg Adj | One Time Adj | Total Claimable |
|---|-------------|-----------|--------------|---------|--------------|-----------------|
| 10001- Board of Supervisors | \$888,806 | \$968,068 | (\$79,262) | - | - | \$809,545 |
| 10002- Assessment Appeals Board | \$86,143 | \$47,225 | \$38,918 | - | - | \$125,060 |
| 30000-11003- Cont & Land Acq-ACO | \$8 | \$84 | (\$76) | - | - | (\$68) |
| 35000-11004- Pension Obligation | \$4 | \$8 | (\$4) | - | - | \$0 |
| 11009- Contrib To Trial Court Funding | \$10,759 | \$2,551 | \$8,208 | - | - | \$18,966 |
| 11010- Contribution to Other Funds | \$682 | \$873 | (\$191) | - | - | \$490 |
| 11011- Contribution to Com | \$4 | \$8 | (\$4) | - | - | \$0 |
| 11014- County Contrib to Hith & MH | \$9,356 | \$284 | \$9,072 | - | - | \$18,427 |
| 11017- Domestic Violence | \$12 | \$17 | (\$5) | - | - | \$7 |
| 11021- Interest on Trans & Teeter | \$4,088 | \$245 | \$3,843 | - | - | \$7,932 |
| 11022- Lease-Purchase Long Term | \$22 | \$17 | \$5 | - | - | \$27 |
| 11029- Legislative-Admin Support | \$82,212 | \$22,117 | \$60,095 | - | - | \$142,307 |
| 11030- Leased Court Facilities | \$4 | \$8 | (\$4) | - | - | \$0 |
| 11033- Confidential Court Orders | \$823 | \$356 | \$467 | - | - | \$1,289 |
| 37050-11034- Teeter Debt Service | (\$4,280) | \$405 | (\$4,685) | - | - | (\$8,964) |
| 30500-11035- Mitigation Project Operation | \$958 | \$880 | \$78 | - | - | \$1,035 |
| 22450-11036- Wc-Mshcp | \$7,037 | \$3,451 | \$3,586 | - | - | \$10,623 |
| 30500-11037- Devel. Impact Fee Op Org | \$2,880 | \$3,314 | (\$434) | - | - | \$2,447 |
| 11038- EO Subfund Operations | \$2,745 | \$9,107 | (\$6,362) | - | - | (\$3,617) |
| 11039- Court Facilities | \$4,812 | \$2,731 | \$2,081 | - | - | \$6,893 |
| 35000-11040- Pension Obligation Bonds | \$12,208 | \$4,164 | \$8,044 | - | - | \$20,252 |
| 11041- Solar Program | \$52 | \$539 | (\$487) | - | - | (\$434) |
| 30700-11042- Cap Imp Prg-Capital Projects | \$3,454 | \$686 | \$2,768 | - | - | \$6,221 |
| 11043- Court Reporting Transcripts | \$4,293 | \$3,464 | \$829 | - | - | \$5,121 |
| 11044- Grand Jury Admin | \$45,851 | \$8,733 | \$37,118 | - | - | \$82,969 |
| 11050- Natl Pollutant Dschrg Elim Sys | \$97,966 | \$1,934 | \$96,032 | - | - | \$193,999 |
| 30120-11051- Tobacco Settlement | \$101 | \$117 | (\$16) | - | - | \$85 |
| 21410-11052- Comm Red Recid Grant | \$411 | | - | | | \$411 |



Exhibit B

Roll-Forward Calculations (continued)

| Department | Actual Cost | Est Cost | Roll Forward | Reg Adj | One Time Adj | Total Claimable |
|--|-------------|-----------|--------------|---------|--------------|-----------------|
| 11060- Riv Co Low Income Health Prog | - | \$32 | (\$32) | - | - | (\$32) |
| 11099- Indigent Defense | \$35,053 | \$28,937 | \$6,116 | - | - | \$41,170 |
| 22000-11303- Air Quality Division | \$14,436 | \$16,776 | (\$2,340) | - | - | \$12,096 |
| 45860-11306- Delta Dental PPO | \$3,674 | \$1,017 | \$2,657 | - | - | \$6,332 |
| 46020-11307- Property Insurance | \$11,559 | \$7,673 | \$3,886 | - | - | \$15,445 |
| 46100-11308- Workers Compensation | \$201,575 | \$153,285 | \$48,290 | - | - | \$249,865 |
| 46000-11309- Malpractice Insurance | \$9,128 | \$5,423 | \$3,705 | - | - | \$12,833 |
| 45960-11310- Liability Insurance | \$84,416 | \$34,042 | \$50,374 | - | - | \$134,790 |
| 46080-11311- Unemployment Insurance | \$2,181 | \$792 | \$1,389 | - | - | \$3,571 |
| 46060-11312- STD Disability Insurance | \$4,089 | \$980 | \$3,109 | - | - | \$7,198 |
| 46040-11313- Safety Loss Control | \$10,557 | \$10,243 | \$314 | - | - | \$10,870 |
| 11314- LTD Insurance ISF | \$218 | \$184 | \$34 | - | - | \$252 |
| 47000-11318- Temporary Assistance | \$98,315 | \$18,044 | \$80,271 | - | - | \$178,586 |
| 45800-11320- Exclusive Provider Option | \$176,922 | \$74,122 | \$102,800 | - | - | \$279,722 |
| 50000-11321- Internal Service Fund | \$3,662 | \$249 | \$3,413 | - | - | \$7,075 |
| 46100-11322- Employee Assistance Services | \$8,045 | \$7,112 | \$933 | - | - | \$8,978 |
| 11324- United Concordia Preferred | \$4 | \$8 | (\$4) | - | - | \$0 |
| 45920-11325- Local Advantage Blythe Dental | \$276 | \$268 | \$8 | - | - | \$285 |
| 45900-11326- Local Advantage Plus Dental | \$633 | \$365 | \$268 | - | - | \$902 |
| 11328- Freedom Dental Plan | \$4 | \$8 | (\$4) | - | - | \$0 |
| 46120-11329- Occupational Health & Wellness | \$9,196 | \$13,849 | (\$4,653) | - | - | \$4,543 |
| 46100-11330- Culture of Health | \$3,674 | \$1,979 | \$1,695 | - | - | \$5,368 |
| 22050-11501- CFD Assessment Dist Admin | \$3,478 | \$2,723 | \$755 | - | - | \$4,232 |
| 12001- Assessor | \$1,027,276 | \$886,449 | \$140,827 | - | - | \$1,168,103 |
| 12002- County Clerk-Recorder | \$983,755 | \$779,368 | \$204,387 | - | - | \$1,188,143 |
| 45100-12003- Records Mgmt & Archives Program | (\$17,230) | \$58,025 | (\$75,255) | - | - | (\$92,485) |
| 33600-12004- CREST | \$11,665 | \$18,760 | (\$7,095) | - | - | \$4,571 |
| 45100-12005- Archives | \$1,028 | | - | | | \$1,028 |



Date Printed: 7/1/2019

Exhibit B

Roll-Forward Calculations (continued)

| Department | Actual Cost | Est Cost | Roll Forward | Reg Adj | One Time Adj | Total Claimable |
|--|--------------|-------------|--------------|---------|---------------|-----------------|
| 14001- Treasurer-Tax Collector | \$326,776 | \$432,389 | (\$105,613) | - | - | \$221,163 |
| 17001- Registrar of Voters | \$262,154 | \$224,305 | \$37,849 | - | - | \$300,003 |
| 21100-19001- AgencyAdministration | \$18,198 | \$49,498 | (\$31,300) | - | - | (\$13,102) |
| 21350-19002- HUD-CDBG Home Grants | \$26,369 | \$17,102 | \$9,267 | - | - | \$35,635 |
| 21550-19003- Workforce Development | \$29,095 | \$69,388 | (\$40,293) | - | - | (\$11,198) |
| 40600-19004- Housing Authority (County) | \$34,767 | \$83,127 | (\$48,360) | - | - | (\$13,593) |
| 21100-19005- Single Family Revenue Bond | \$4,630 | \$3,079 | \$1,551 | - | - | \$6,180 |
| 21250-19006- Home Grant Program | \$6,690 | \$3,071 | \$3,619 | - | - | \$10,310 |
| 21200-19007- EDA/County Free Library | \$271,958 | \$182,313 | \$89,645 | - | - | \$361,603 |
| 21140-19008- EDA/Community Centers | \$65 | \$110 | (\$45) | - | - | \$19 |
| 60045-19009- Successor Agency to the RDA | \$67,123 | \$26,483 | \$40,640 | - | - | \$107,764 |
| 21100-19010- Economic Development | \$24,861 | \$16,335 | \$8,526 | - | - | \$33,387 |
| 22100-19107- County Airports | \$77,584 | \$45,598 | \$31,986 | - | - | \$109,571 |
| 22200-19201- Fair And National Date Fest | \$166,719 | \$154,078 | \$12,641 | - | - | \$179,359 |
| 19301- Edward Dean Museum | \$57,142 | \$4,690 | \$52,452 | - | - | \$109,593 |
| 20001- Emergency Management | \$187,108 | \$111,997 | \$75,111 | - | - | \$262,220 |
| 22001- District Attorney | \$6,067,358 | \$3,256,109 | \$2,811,249 | - | (\$2,949,792) | \$5,928,814 |
| 22002- District Attorney Forensic | \$1,391 | \$1,185 | \$206 | - | - | \$1,597 |
| 23001- Riv Co Dep of Child Supt Svcs | \$392,375 | \$266,522 | \$125,853 | - | - | \$518,228 |
| 24001- Public Defender | \$1,389,271 | \$498,056 | \$891,215 | - | (\$1,005,229) | \$1,275,256 |
| 25001- Sheriff Administration | \$1,494,062 | \$393,288 | \$1,100,774 | - | (\$1,211,315) | \$1,383,521 |
| 25002- Sheriff Support | \$2,859,982 | \$2,651,572 | \$208,410 | - | (\$380,515) | \$2,687,876 |
| 25003- Sheriff Patrol | \$8,182,886 | \$6,684,487 | \$1,498,399 | - | (\$3,103,547) | \$6,577,739 |
| 25004- Sheriff Corrections | \$10,895,956 | \$8,327,746 | \$2,568,210 | - | (\$2,915,877) | \$10,548,288 |
| 25005- Sheriff Court Services | \$246,851 | \$229,157 | \$17,694 | - | - | \$264,544 |
| 25006- CAC Security | \$16,137 | \$13,508 | \$2,629 | - | - | \$18,766 |
| 25007- Ben Clark Training Center | \$335,414 | \$208,245 | \$127,169 | - | - | \$462,584 |



Date Printed: 7/1/2019

Exhibit B

Roll-Forward Calculations (continued)

| Department | Actual Cost | Est Cost | Roll Forward | Reg Adj | One Time Adj | Total Claimable |
|--|-------------|-------------|--------------|---------|---------------|-----------------|
| 25010- Sheriff Coroner | \$131,106 | \$149,756 | (\$18,650) | - | - | \$112,456 |
| 25011- Sheriff -Public Administrator | \$65,875 | \$68,954 | (\$3,079) | - | - | \$62,795 |
| 22250-25051- Sheriff Cal-ID | \$10,235 | \$11,233 | (\$998) | - | - | \$9,238 |
| 22250-25052- Sheriff Cal-DNA | \$1,067 | \$384 | \$683 | - | - | \$1,749 |
| 22250-25053- Sheriff Cal-Photo | \$254 | \$368 | (\$114) | - | - | \$140 |
| 26001- Juvenile Hall | \$1,350,736 | \$1,455,403 | (\$104,667) | - | - | \$1,246,069 |
| 26002- Probation | \$6,470,699 | \$896,686 | \$5,574,013 | - | (\$5,401,168) | \$6,643,545 |
| 26004- Court Placement Care | \$1,385 | \$736 | \$649 | - | - | \$2,033 |
| 26007- Administration & Support | \$783,137 | \$325,339 | \$457,798 | - | - | \$1,240,935 |
| 27001- Cont & Land Aqu-Fire | \$529 | \$612 | (\$83) | - | - | \$446 |
| 27002- Fire Protection | \$4,435,507 | \$4,705,192 | (\$269,685) | - | - | \$4,165,823 |
| 27004- Fire Protection-Contract Svc | \$300,990 | \$122,592 | \$178,398 | - | - | \$479,388 |
| 28001- Agricultural Commisioner | \$59,505 | \$105,711 | (\$46,206) | - | - | \$13,300 |
| 51215-29001- Local Agency Formation Comm | \$13,689 | \$4,075 | \$9,614 | - | - | \$23,303 |
| 20200-31002- TLMA Administrative Services | \$87,896 | \$176,238 | (\$88,342) | - | - | (\$445) |
| 20200-31003- Consolidated Counter Services | \$39,087 | \$38,640 | \$447 | - | - | \$39,535 |
| 20200-31005- Environmental Programs | \$3,802 | \$5,369 | (\$1,567) | - | - | \$2,234 |
| 20250-31101- Building & Safety | \$77,184 | \$155,291 | (\$78,107) | - | - | (\$922) |
| 31201- Planning | \$232,119 | \$177,762 | \$54,357 | - | (\$106,189) | \$180,287 |
| 20000-31301- Transportation | \$321,067 | \$377,332 | (\$56,265) | - | - | \$264,802 |
| 31302- Surveyor | \$31,689 | \$31,172 | \$517 | - | - | \$32,207 |
| 31303- Crossing Guard | - | - | - | - | - | - |
| 22400-31304- Supervisorial Dist No 4 | \$935 | \$1,205 | (\$270) | - | - | \$665 |
| 20000-31305- Transportation Const Projects | \$173,276 | \$186,439 | (\$13,163) | - | - | \$160,113 |
| 20008-31307- Transportation Equipment | \$48,485 | \$65,630 | (\$17,145) | - | - | \$31,340 |
| 22650-31308- TLMA ALUC | \$8,859 | \$10,788 | (\$1,929) | - | - | \$6,930 |
| 31401- Code Enforcement | \$450,502 | \$201,682 | \$248,820 | - | (\$35,686) | \$663,637 |
| 41001- MH-Public Guardian | \$9,356 | \$784,301 | (\$774,945) | - | - | (\$765,588) |



Date Printed: 7/1/2019

Exhibit B

Roll-Forward Calculations (continued)

| Department | Actual Cost | Est Cost | Roll Forward | Reg Adj | One Time Adj | Total Claimable |
|--|-------------|-------------|--------------|---------|--------------|-----------------|
| 41002- RUHS- Behavioral Health Treatment | \$1,533,041 | \$1,923,772 | (\$390,731) | - | - | \$1,142,310 |
| 41003- Detention | \$43,585 | \$30,383 | \$13,202 | - | (\$19,784) | \$37,003 |
| 41004- MH Administration | \$1,379,573 | \$322,228 | \$1,057,345 | - | - | \$2,436,919 |
| 41005- Mental Health Substance Abuse | \$41,218 | \$77,684 | (\$36,466) | - | - | \$4,753 |
| 42001- RUHS- Public Health | \$734,364 | \$1,059,177 | (\$324,813) | - | - | \$409,552 |
| 42002- California Childrens Services | \$112,998 | \$55,934 | \$57,064 | - | - | \$170,062 |
| 42004- Environmental Health | \$311,822 | \$299,463 | \$12,359 | - | - | \$324,180 |
| 42006- Animal Control Services | \$1,135,461 | \$1,428,478 | (\$293,017) | - | (\$22,600) | \$819,844 |
| 40050-43001- RUHS - Medical Center | \$2,450,172 | \$2,725,480 | (\$275,308) | - | - | \$2,174,863 |
| 43002- Med Indigent Services Program | \$53,405 | \$35,387 | \$18,018 | - | - | \$71,423 |
| 43003- Correctional Health Systems | \$311,888 | \$255,461 | \$56,427 | - | - | \$368,316 |
| 43006- RUHS - Community Health Clinics | \$420,700 | \$392,742 | \$27,958 | - | - | \$448,658 |
| 40200-45001- Department of Waste Resources | \$328,473 | \$228,875 | \$99,598 | - | - | \$428,070 |
| 51001- DPSS Administration | \$3,137,659 | \$2,218,465 | \$919,194 | - | (\$393,402) | \$3,663,451 |
| 51003- DPSS Categorical Aid | \$134,831 | \$16,792 | \$118,039 | - | - | \$252,870 |
| 51004- DPSS Other Aid | \$3,993 | \$4,265 | (\$272) | - | - | \$3,722 |
| 21300-51006- DPSS - Homeless | \$6,612 | \$1,875 | \$4,737 | - | - | \$11,350 |
| 21050-52001- Local Initiative Admin DCA | \$142,852 | \$44,774 | \$98,078 | - | - | \$240,930 |
| 21050-52002- DCA-Local Initiative Program | \$39,458 | \$29,224 | \$10,234 | - | - | \$49,691 |
| 21050-52003- DCA-Other Programs | \$3,881 | \$4,536 | (\$655) | - | - | \$3,226 |
| 21450-53001- Office of Aging-Title III | \$76,991 | \$108,065 | (\$31,074) | - | - | \$45,916 |
| 54001- Veterans Services | \$49,172 | \$70,944 | (\$21,772) | - | - | \$27,400 |
| 63001- Cooperative Extension | \$27,137 | \$30,107 | (\$2,970) | - | - | \$24,167 |
| 47200-72002- EDA-Custodial Services | \$113,263 | \$173,453 | (\$60,190) | - | - | \$53,073 |
| 47210-72003- EDA-Maintenance Services | \$340,628 | \$621,792 | (\$281,164) | - | - | \$59,463 |
| 47220-72004- EDA-Real Estate | \$1,560,890 | \$1,423,949 | \$136,941 | - | - | \$1,697,831 |
| 72005- EDA-Project Management | \$51,547 | \$62,297 | (\$10,750) | - | - | \$40,797 |
| 72008- EDA-Capital Projects | \$74,112 | \$564,641 | (\$490,529) | - | - | (\$416,418) |



Date Printed: 7/1/2019

Exhibit B

Roll-Forward Calculations (continued)

| Department | | Actual Cost | Est Cost | Roll Forward | Reg Adj | One Time Adj | Total Claimable |
|---|--------|--------------|--------------|--------------|---------|----------------|-----------------|
| 45600-73003- Printing Services | | \$1,922 | \$18,013 | (\$16,091) | - | - | (\$14,169) |
| 45700-73004- Supply Services | | \$137,519 | \$38,263 | \$99,256 | - | - | \$236,775 |
| 45300-73005- Fleet Services | | \$585,758 | \$764,642 | (\$178,884) | - | (\$44,496) | \$362,378 |
| 45620-73006- Central Mail Services | | \$11,702 | \$13,098 | (\$1,396) | - | - | \$10,306 |
| 22300-73007- AB2766 Air Quality | | \$24 | \$59 | (\$35) | - | - | (\$11) |
| 45500-74001- Information Technology | | \$1,325,891 | \$1,606,572 | (\$280,681) | - | (\$77,604) | \$967,605 |
| 74004- RCIT Pass Thru | | \$24,864 | \$9,337 | \$15,527 | - | - | \$40,391 |
| 74005- Business Systems Tech Architct | | \$12 | \$24 | (\$12) | - | - | \$0 |
| 45520-74006- RCIT Communications Solutions | | \$398,767 | \$509,124 | (\$110,357) | - | - | \$288,410 |
| 22570-74009- RCIT Geographical Info System | | \$2,108 | \$7,478 | (\$5,370) | - | - | (\$3,262) |
| 925002- CORAL-General Govt | | \$27,945 | \$103,353 | (\$75,408) | - | - | (\$47,463) |
| 25400-931104- Regnl Parks & Open-Space Dist | | \$100,085 | \$159,373 | (\$59,288) | - | - | \$40,798 |
| 51220-933201- Riverside County Trans Comm | | \$966 | \$793 | \$173 | - | - | \$1,140 |
| 51470-937001- Van Horn Regional Treatment | | \$476 | (\$488) | \$964 | - | - | \$1,440 |
| 25800-938001- RCCFC - Agency | | \$51,611 | \$34,829 | \$16,782 | - | - | \$68,393 |
| 40250-943001- WRMD Operations | | \$18,037 | \$25,659 | (\$7,622) | - | - | \$10,415 |
| 15100-947200- Flood Cont Dist Admin | | \$243,157 | \$239,889 | \$3,268 | - | - | \$246,425 |
| 51360-960001- Law Library | | \$2,804 | \$2,851 | (\$47) | - | - | \$2,756 |
| 900101-915301- Various CSAs | | \$178,325 | \$216,935 | (\$38,610) | - | - | \$139,715 |
| 000- Salton Sea Authority | | \$913 | \$582 | \$331 | - | - | \$1,245 |
| 00- All Other | | \$5,836,307 | \$5,330,736 | \$505,571 | - | - | \$6,341,878 |
| | Totals | \$76,069,811 | \$60,505,792 | \$15,562,580 | | (\$17,667,204) | \$73,965,187 |



Date Printed: 7/1/2019

Date Printed: 7/1/2019

Exhibit C

Service to Service Allocations

| Department | Total CSD Allocated | 1- Building Depreciation | 2- Equipment Depreciation | 11001- County Executive Office | 13001- Auditor- Controller | 13002- Audits and Specialized Accounting | 13003- Payroll |
|--|---------------------|-----------------------------|------------------------------|-----------------------------------|-------------------------------|--|----------------|
| 1- Building Depreciation | \$1,543,598 | - | - | \$126,847 | \$78,272 | \$125 | \$19,032 |
| 2- Equipment Depreciation | \$18,011 | - | - | \$3,921 | - | - | \$5,289 |
| 11001- County Executive Office | \$302,930 | - | - | \$30,567 | \$9,660 | \$1,772 | \$3,073 |
| 13001- Auditor-Controller | \$196,983 | - | - | \$5,594 | \$132,813 | (\$15,751) | (\$69,567) |
| 13002- Audits and Specialized Accounting | \$126,473 | - | - | \$12,056 | \$5,398 | \$73 | \$323 |
| 13003- Payroll | (\$414) | - | - | (\$34) | (\$65) | (\$10) | (\$23) |
| 15001- County Counsel | \$301,627 | - | - | \$219,408 | \$6,190 | - | - |
| 11301- Human Resources | (\$40,007) | - | - | \$3,447 | (\$31,156) | (\$7,820) | (\$11,292) |
| 73001- Purchasing | \$98,513 | - | - | \$41,086 | \$7,160 | \$178 | \$270 |
| 72001- EDA FM - Admin | \$22,005 | - | - | - | - | - | - |
| 72006- EDA Energy | \$396,846 | - | - | - | \$64,620 | \$8,401 | \$12,563 |
| 72007- EDA Parking | \$14,001 | - | - | \$2,465 | \$1,126 | - | - |
| | Totals \$2,980,565 | | | \$445,357 | \$274,016 | (\$13,031) | (\$40,332) |

Date Printed: 7/1/2019

Exhibit C

Service to Service Allocations (continued)

| Department | Total CSD Allocated | 15001- County Counsel | 11301- Human Resources | 73001- Purchasing | 72001- EDA FM - Admin | 72006- EDA Energy | 72007- EDA Parking |
|--|---------------------|--------------------------|---------------------------|-------------------|--------------------------|-------------------|--------------------|
| 1- Building Depreciation | \$1,543,598 | \$277,997 | \$253,257 | - | \$23,556 | - | \$764,512 |
| 2- Equipment Depreciation | \$18,011 | \$1,266 | \$221 | \$5,016 | \$2,174 | - | \$124 |
| 11001- County Executive Office | \$302,930 | \$19,301 | \$141,520 | \$4,720 | \$52,607 | \$37,287 | \$2,424 |
| 13001- Auditor-Controller | \$196,983 | \$15,612 | \$13,927 | \$2,902 | \$8,112 | \$94,400 | \$8,940 |
| 13002- Audits and Specialized Accounting | \$126,473 | \$2,434 | \$76,870 | \$16,342 | \$11,334 | \$1,542 | \$100 |
| 13003- Payroll | (\$414) | (\$61) | (\$147) | (\$21) | (\$35) | (\$3) | (\$15) |
| 15001- County Counsel | \$301,627 | - | \$12,750 | \$59,763 | - | \$3,516 | - |
| 11301- Human Resources | (\$40,007) | \$6,015 | - | \$5,379 | (\$811) | (\$1,322) | (\$2,447) |
| 73001- Purchasing | \$98,513 | \$2,005 | \$32,288 | \$138 | \$4,102 | \$10,930 | \$354 |
| 72001- EDA FM - Admin | \$22,005 | - | - | - | - | \$19,149 | \$2,856 |
| 72006- EDA Energy | \$396,846 | \$4,925 | \$107,090 | - | \$26,036 | - | \$173,212 |
| 72007- EDA Parking | \$14,001 | \$1,506 | \$2,026 | \$957 | \$5,415 | - | \$507 |
| | Totals \$2,980,565 | \$331,001 | \$639,803 | \$95,195 | \$132,489 | \$165,500 | \$950,567 |



County of Riverside 2 CFR part 200

Date Printed: 7/1/2019

Exhibit D

Significant Changes from Prior Year

In FY 17/18 there were Executive Office KPMG Costs that added approx \$16.9 million to the expenditures. A below the line adjustment was necessary to adjust the carry forward from 2 years ago estimate that did not have this cost included in the allocation. This below the line adjustment can be found in Exhibit A under the line labeled "one-time adjustment"

Narrative

County of Riverside 2 CFR part 200

Date Printed: 7/1/2019

Building Depreciation Schedule 1.1

The County has now moved to a building depreciation by department spread to reflect the depreciation of structure costs and improvements. The cost of county structures is obtained from the Auditor-Controller's Office. Structures are recorded at the original cost of construction or acquisition with cost adjustments made when projects extend or increase the useful life of the building. All structures purchased with federal or grant funds are excluded from the allocations, as are the purchases by other department/funds using depreciation methods.Buildings HM 601-603, MU 1301-1317 and TM 1501-1503 were separately combined into their own function because the building costs for those ranges were not all allocated to the proper facility in the Building list. All costs for the three functions were added together and spread based on square footage.Buildings that have more than one department occupant are shown separately and allocated based on square footage. Buildings that are occupied by one department are included in the "Buildings Direct" function and represent the depreciation cost for that department.

Bldqs Direct- Allocates the cost based on direct building costs to single occupant department.

BA101 Banning CAC- Allocates facility cost to multiple department occupants based on building square footage.

BA170 Banning CAC Allocates facility cost to multiple department occupants based on building square footage.

West-

BL301 Blythe Sheriff Allocates facility cost to multiple department occupants based on building square footage. **Station/Jail-**



Date Printed: 7/1/2019

Building Depreciation

Narrative (continued)

Schedule 1.1

BL316 Blythe CAC B- Allocates facility cost to multiple department occupants based on building square footage.

BL317 Blythe CAC C- Allocates facility cost to multiple department occupants based on building square footage.

CB3108 Hadley's Allocates facility cost to multiple department occupants based on building square footage. **Warehouse-**

CR403 Corona CAC- Allocates facility cost to multiple department occupants based on building square footage.

DH1705 Desert Hot Allocates facility cost to multiple department occupants based on building square footage.

Springs Fam Care

Center-

HM603 Hemet CAC- Allocates facility cost to multiple department occupants based on building square footage.

HM618 Hemet Service County department occupancy cost allocated directly to EDA Real Estate. **Center-**

IN707 Fair and Date Allocates facility cost to multiple department occupants based on building square footage.

Festival

Maintenance/Livestock-

IN710 82695 Carreon Allocates facility cost to multiple department occupants based on building square footage.

Drive-

IN717 Indio Health Allocates facility cost to multiple department occupants based on building square footage.

Clinic-

IN 720 Indio Central Allocates facility cost to multiple department occupants based on building square footage for Plant- Bldg ID IN717, IN718 and IN719

IN 735 44199 Monroe County department occupancy cost allocated directly to EDA Real Estate.
Street-



Narrative (continued)

County of Riverside 2 CFR part 200

Date Printed: 7/1/2019

Building Depreciation Schedule 1.1

IN738 Vanir Arabia #1- Allocates facility cost to multiple department occupants based on building square footage.

IN781 Indio Law Allocates facility cost to multiple department occupants based on building square footage.
Building-

JV5904 Rubidoux Clinic-County department occupancy cost allocated directly to EDA Real Estate.

ME2004 Mecca Clinic- County department occupancy cost allocated directly to EDA Real Estate.

ME2007 Mecca Library Allocates facility cost to multiple department occupants based on building square footage. and Sheriff Station-

MU1301- 1306, MU1311- Allocates facility cost to multiple department occupants based on direct departmental costs for 1316 SWJC- MU1301-1306, MU1309 and MU1311-1316.

MU1307 SWJC Plant- Allocates facility cost to multiple department occupants based on building square footage.

PR 808 Perris Coroner- Allocates facility cost to multiple department occupants based on building square footage.

PR811 Perris Health- Allocates facility cost to multiple department occupants based on building square footage.

PR831 Mead Valley Allocates facility cost to multiple department occupants based on building square footage. Community Center-

RV 901 Riverside Allocates facility cost to multiple department occupants based on building square footage. **Historical Courthouse-**



County of Riverside 2 CFR part 200

Date Printed: 7/1/2019

Building Depreciation Schedule 1.1

Narrative (continued)

RV 904 Riverside Allocates facility cost to multiple department occupants based on building square footage.

Criminal Justice

Building-

RV 905 Riverside CAC- Allocates facility cost to multiple department occupants based on direct department cost.

RV 908 911 Allocates facility cost to multiple department occupants based on building square footage.

Communications

Center-

RV919 9990 County Allocates facility cost to multiple department occupants based on building square footage.

Farm Road-

RV 922 Riverside Health Allocates facility cost to multiple department occupants based on building square footage.

Administration-

RV 924 Riverside Allocates facility cost to multiple department occupants based on building square footage for Central Plant- RV917, RV919, RV920, RV921, RV922, RV923 and RV924.

RV 925 Riverside Allocates facility cost to multiple department occupants based on building square footage. Facilities Management-

RV926 Riverside Allocates facility cost to multiple department occupants based on building square footage.

Facilities Management

Warehouse-

RV927 Riverside Health Allocates facility cost to multiple department occupants based on building square footage.

Clinic-

RV 990 3021 Franklin Allocates facility cost to multiple department occupants based on direct department cost.

Avenue-

RV 996 4075 Main Street-Allocates facility cost to multiple department occupants based on building square footage.

RV1001 Bankruptcy Allocates facility cost to multiple department occupants based on direct department cost.

Court-

RV1005 Riverside CAC Allocates facility cost to multiple department occupants based on building square footage.

Annex-



County of Riverside 2 CFR part 200

Date Printed: 7/1/2019

Building Depreciation Schedule 1.1

Narrative (continued)

RV1019 Riverside EDA- Allocates facility cost to multiple department occupants based on building square footage.

FM Maintenance-

RV 1044 Riverside County department occupancy cost allocated directly to EDA Real Estate.

Centre #A-

RV 1045-1046 Riverside County department occupancy cost allocated directly to EDA Real Estate.

Centre #B-C-

RV1058 and RV1065 Allocates facility cost to multiple department occupants based on building square footage. Riverside Law Building-

RV 1066 Gateway Office Allocates facility cost to multiple department occupants based on building square footage.

Building -

RV1078 Riverside Allocates facility cost to multiple department occupants based on building square footage. County Innovation

Center-

SJ1403 San Jacinto Allocates facility cost to multiple department occupants based on building square footage. Valley Animal Shelter

Bldg. A-

TM1501-1503 Temecula Allocates facility cost to multiple department occupants based on building square footage.

CAC-

TR5309 Thermal Central Allocates facility cost to multiple department occupants based on building square footage for **Plant-** TR5307, TR5308 and TR5309.



Date Printed: 7/1/2019

Building Depreciation Schedule 1.2

Revenue Reconciliation

| Accou | nt | Account Description | Amount | Off the Top | Direct Billed | General Government | Description |
|-------|-----|---------------------|--------|-------------|---------------|-----------------------|-------------|
| C/A | N/A | | - | - | - | - N/A | |
| | | Total for C/A | | | | | |
| REV | N/A | | - | - | - | - N/A | |
| | | Total for REV | | | | | |

| | Total per Books | |
|---|-------------------------|--|
| | Less General Government | |
| | Less Off the Top | |
| | Less Direct Billed | |
| - | Difference | |

County of Riverside 2 CFR part 200

Date Printed: 7/1/2019

Building Depreciation Schedule 1.3

Labor Distribution Summary
No Labor Distribution



Date Printed: 7/1/2019

Building Depreciation Schedule 1.4

Schedule of costs to be allocated

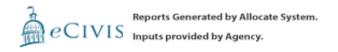
| | | Amount | General & Admin | Bldgs Direct | BA101 Banning CAC | BA170 Banning CAC West | BL301 Blythe Sheriff Station/Jail | BL316 Blythe CAC B |
|--|---------|------------------------------|--------------------|------------------------------|----------------------|------------------------------|---|-----------------------|
| | Total % | | 100.000% | 0.000% | 0.000% | 0.000% | 0.000% | 0.000% |
| Wages and Benefits Salaries | | - | - | - | - | - | - | - |
| Benefits | | - | - | - | - | - | - | - |
| Wages and Benefits Subtotal | _ | - | - | - | - | - | - | - |
| Service And Supplies Services and Supplies Subtotal | DIST _ | - | | | | | | |
| Cost Adjustments Building Use Allow | ADJP _ | \$26,822,120 \$26,822,120 | - | \$12,283,305 \$12,283,305 | \$23,421 \$23,421 | \$10,097 \$10,097 | \$75,757 \$75,757 | \$85,674 \$85,674 |
| Cost Adjustments Subtotal | - | \$20,022,120 | - | \$12,203,303 | \$23,421 | \$10,097 | \$75,757 | φου,074 |
| Reallocate Admin | | I | | | | | | |
| Functional Costs | _ | \$26,822,120 | | \$12,283,305 | \$23,421 | \$10,097 | \$75,757 | \$85,674 |



Date Printed: 7/1/2019

Building Depreciation Schedule 1.4

| | | Amount | BL317 Blythe CAC C | CB3108 Hadley's Warehouse | CR403 Corona CAC | DH1705 Desert Hot Springs Fam Care Center | HM603 Hemet | HM618 Hemet Service Center |
|---|---------|--------------|-----------------------|---------------------------------|---------------------|--|-------------|-------------------------------|
| • | Total % | | 0.000% | 0.000% | 0.000% | 0.000% | 0.000% | 0.000% |
| Wages and Benefits Salaries | | - | _ | - | | - | - | |
| Benefits | | - | - | - | | - | - | |
| Wages and Benefits Subtotal | - | - | - | - | | - | - | . <u>-</u> |
| Service And Supplies Services and Supplies Subtotal | DIST _ | | | | | | | |
| Co. 11000 and Capping Carrows | _ | | | | | | | |
| Cost Adjustments Building Use Allow | ADJP | \$26,822,120 | \$73,772 | \$41,721 | \$8,815 | \$199,150 | \$4,078 | \$56,059 |
| Cost Adjustments Subtotal | _ | \$26,822,120 | \$73,772 | \$41,721 | \$8,815 | \$199,150 | \$4,078 | \$56,059 |
| Reallocate Admin | | | | | | | | |
| Functional Costs | _ | \$26,822,120 | \$73,772 | \$41,721 | \$8,815 | \$199,150 | \$4,078 | \$56,059 |



Date Printed: 7/1/2019

Building Depreciation Schedule 1.4


| | Total % | Amount | IN707 Fair and Date Festival Maintenance/L ivestock | IN710 82695 Carreon Drive 0.000% | IN717 Indio Health Clinic | IN 720 Indio Central Plant | IN 735 44199 Monroe Street 0.000% | IN738 Vanir Arabia #1 |
|--|---------|--------------|--|--|------------------------------|-------------------------------|---|--------------------------|
| Wages and Benefits | | | | | | | | |
| Salaries | | - | - | - | - | - | - | - |
| Benefits | | - | - | - | - | - | - | - |
| Wages and Benefits Subtotal | - | - | - | - | - | - | - | - |
| Service And Supplies Services and Supplies Subtotal | DIST _ | - | | | | | | |
| Cost Adjustments Building Use Allow | ADJP | \$26,822,120 | \$14,185 | \$122,578 | \$63,002 | \$18,010 | \$325,204 | \$145,577 |
| Cost Adjustments Subtotal | - - | \$26,822,120 | \$14,185 | \$122,578 | \$63,002 | \$18,010 | \$325,204 | \$145,577 |
| Reallocate Admin | | | | | | | | |
| Functional Costs | _ | \$26,822,120 | \$14,185 | \$122,578 | \$63,002 | \$18,010 | \$325,204 | \$145,577 |



Date Printed: 7/1/2019

Building Depreciation Schedule 1.4

| | | Amount | IN781 Indio Law Building | JV5904 Rubidoux Clinic | ME2004 Mecca Clinic | | MU1301- 1306, MU1311-1316 SWJC | MU1307 SWJC Plant |
|--|---------|--------------|-----------------------------|------------------------------|------------------------|-----------|--------------------------------------|----------------------|
| | Total % | | 0.000% | 0.000% | 0.000% | 0.000% | 0.000% | 0.000% |
| Wages and Benefits Salaries | | - | - | - | | - | - | _ |
| Benefits | | - | - | - | - | - | - | - |
| Wages and Benefits Subtotal | _ | - | - | - | - | - | - | - |
| Service And Supplies Services and Supplies Subtotal | DIST _ | - | | | | | | |
| Cost Adjustments Building Use Allow | ADJP | \$26,822,120 | \$741,404 | \$156,134 | \$135,496 | \$114,614 | \$2,359,005 | \$109,413 |
| Cost Adjustments Subtotal | _ | \$26,822,120 | \$741,404 | \$156,134 | \$135,496 | \$114,614 | \$2,359,005 | \$109,413 |
| Reallocate Admin | | Ī | | | | | | |
| Functional Costs | _ | \$26,822,120 | \$741,404 | \$156,134 | \$135,496 | \$114,614 | \$2,359,005 | \$109,413 |



Date Printed: 7/1/2019

Building Depreciation Schedule 1.4

| | | Amount | PR 808 Perris Coroner | PR811 Perris Health | PR831 Mead Valley Community Center | RV 901 Riverside Historical Courthouse | RV 904 Riverside Criminal Justice Building | RV 905 Riverside CAC |
|--|---------|--------------|--------------------------|------------------------|---|---|--|-------------------------|
| | Total % | | 0.000% | 0.000% | 0.000% | 0.000% | 0.000% | 0.000% |
| Wages and Benefits Salaries | | - | _ | - | - | - | - | - |
| Benefits | | - | - | - | - | - | - | - |
| Wages and Benefits Subtotal | _ | - | - | - | - | - | - | - |
| Service And Supplies Services and Supplies Subtotal | DIST _ | - | | | | | | |
| Cost Adjustments Building Use Allow | ADJP | \$26,822,120 | \$131,639 | \$149,136 | \$452,034 | \$860,157 | \$19,299 | \$418,672 |
| Cost Adjustments Subtotal | - | \$26,822,120 | \$131,639 | \$149,136 | \$452,034 | \$860,157 | \$19,299 | \$418,672 |
| Reallocate Admin | | İ | | | | | | |
| Functional Costs | - | \$26,822,120 | \$131,639 | \$149,136 | \$452,034 | \$860,157 | \$19,299 | \$418,672 |



Date Printed: 7/1/2019

Building Depreciation Schedule 1.4

| | | Amount | RV 908 911 Communicatio ns Center | RV919 9990 County Farm Road | RV 922 Riverside Health Administration | RV 924 Riverside Central Plant | RV 925 Riverside Facilities Management | RV926 Riverside Facilities Management Warehouse |
|--|---------|--------------|---|-----------------------------------|---|--------------------------------------|---|---|
| | Total % | | 0.000% | 0.000% | 0.000% | 0.000% | 0.000% | 0.000% |
| Wages and Benefits Salaries | | - | - | - | - | - | - | - |
| Benefits | | - | - | - | _ | - | - | - |
| Wages and Benefits Subtotal | - | - | - | - | - | - | - | - |
| Service And Supplies Services and Supplies Subtotal | DIST _ | - | | | | | | |
| Cost Adjustments Building Use Allow | ADJP | \$26,822,120 | \$221,201 | \$148,335 | \$104,793 | \$180,015 | \$42,019 | \$1,467 |
| Cost Adjustments Subtotal | _ | \$26,822,120 | \$221,201 | \$148,335 | \$104,793 | \$180,015 | \$42,019 | \$1,467 |
| Reallocate Admin | | | | | | | | |
| Functional Costs | - | \$26,822,120 | \$221,201 | \$148,335 | \$104,793 | \$180,015 | \$42,019 | \$1,467 |



Date Printed: 7/1/2019

Building Depreciation Schedule 1.4

| | Total % | Amount | RV927 Riverside Health Clinic | RV 990 3021 Franklin Avenue | RV 996 4075 Main Street | RV1001 Bankruptcy Court | RV1005 Riverside CAC Annex | Maintenance |
|---|-----------|------------------------------|-------------------------------------|-----------------------------------|----------------------------|-------------------------------|----------------------------------|-------------|
| Wages and Benefits Salaries Benefits | | - | - | - | - | - | | . <u>-</u> |
| Wages and Benefits Subtotal | - | - | - | - | - | - | - | . <u>-</u> |
| Service And Supplies Services and Supplies Subtotal | DIST _ | - | | | | | | |
| Cost Adjustments Building Use Allow Cost Adjustments Subtotal | ADJP - | \$26,822,120 \$26,822,120 | | \$114,390 \$114,390 | \$242,850 \$242,850 | \$338,657 \$338,657 | | |
| Reallocate Admin Functional Costs | <u>-</u> | \$26,822,120 | \$77,200 | \$114,390 | \$242,850 | \$338,657 | \$634,583 | \$28,000 |



Date Printed: 7/1/2019

Building Depreciation Schedule 1.4

| | | Amount | RV 1044 Riverside Centre #A | RV 1045-1046 Riverside Centre #B-C | RV1058 and RV1065 Riverside Law Building | RV 1066 Gateway Office Building | RV1078 Riverside County Innovation Center | SJ1403 San Jacinto Valley Animal Shelter Bldg. A |
|--|--------------|--------------|-----------------------------------|--|---|---------------------------------------|---|---|
| | Total % | | 0.000% | 0.000% | 0.000% | 0.000% | 0.000% | 0.000% |
| Wages and Benefits Salaries | | - | - | - | - | - | - | - |
| Benefits | | - | - | - | - | - | - | - |
| Wages and Benefits Subtotal | _ | - | - | - | - | - | - | - |
| Service And Supplies Services and Supplies Subtotal | DIST _ | - | | | | | | |
| Cost Adjustments Building Use Allow | ADJP | \$26,822,120 | \$953,355 | \$143,236 | \$2,576,028 | \$269,381 | \$1,285,864 | \$148,721 |
| Cost Adjustments Subtotal | - | \$26,822,120 | \$953,355 | \$143,236 | \$2,576,028 | \$269,381 | \$1,285,864 | \$148,721 |
| Reallocate Admin | | 1 | | | | | | |
| Functional Costs | - | \$26,822,120 | \$953,355 | \$143,236 | \$2,576,028 | \$269,381 | \$1,285,864 | \$148,721 |



Date Printed: 7/1/2019

Building Depreciation Schedule 1.4

| | Total % | Amount | TM1501-1503 Temecula CAC | TR5309 Thermal Central Plant |
|---|---------|------------------------------|-----------------------------|------------------------------------|
| Wages and Benefits Salaries | | - | _ | - |
| Benefits | | - | - | - |
| Wages and Benefits Subtotal | _ | - | - | - |
| Service And Supplies Services and Supplies Subtotal | DIST | - | | |
| Cost Adjustments Building Use Allow Cost Adjustments Subtotal | ADJP _ | \$26,822,120 \$26,822,120 | \$90,019 \$90,019 | \$24,598 \$24,598 |
| Reallocate Admin Functional Costs | - | \$26,822,120 | \$90,019 | \$24,598 |



Date Printed: 7/1/2019

Building Depreciation Schedule 1.5

Service to Service Costs

| Department | | First Incoming | Second Incoming | | | | |
|-----------------------|-----------|----------------|--------------------|--|--|--|--|
| | Subtotals | - | - | | | | |
| Functional Costs | | \$26,822,120 | | | | | |
| Total Allocated Costs | | \$26,822,120 | | | | | |



Date Printed: 7/1/2019

Building Depreciation Schedule 1.6.1

Detail Allocations - Bldgs Direct

| Department | Allocation Units | Allocation Percent | 1st Allocation | Direct Billed | Department Allocation | 2nd Allocation | Total |
|--|---------------------|-----------------------|----------------|---------------|--------------------------|----------------|-------------|
| 15001- County Counsel | 1,971 | 0.016% | \$1,971 | - | \$1,971 | - | \$1,971 |
| 72001- EDA FM - Admin | 17,671 | 0.144% | \$17,671 | - | \$17,671 | - | \$17,671 |
| 72007- EDA Parking | 764,512 | 6.224% | \$764,512 | - | \$764,512 | - | \$764,512 |
| 10001- Board of Supervisors | 7,737 | 0.063% | \$7,737 | - | \$7,737 | - | \$7,737 |
| 12001- Assessor | 157,174 | 1.280% | \$157,174 | - | \$157,174 | - | \$157,174 |
| 12002- County Clerk-Recorder | 54,937 | 0.447% | \$54,937 | - | \$54,937 | - | \$54,937 |
| 22200-19201- Fair And National Date Fest | 137,085 | 1.116% | \$137,085 | - | \$137,085 | - | \$137,085 |
| 22001- District Attorney | 40,844 | 0.333% | \$40,844 | - | \$40,844 | - | \$40,844 |
| 24001- Public Defender | 16,031 | 0.131% | \$16,031 | - | \$16,031 | - | \$16,031 |
| 25003- Sheriff Patrol | 2,267,304 | 18.458% | \$2,267,304 | - | \$2,267,304 | - | \$2,267,304 |
| 25004- Sheriff Corrections | 3,536,419 | 28.790% | \$3,536,419 | - | \$3,536,419 | - | \$3,536,419 |
| 25007- Ben Clark Training Center | 192,661 | 1.568% | \$192,661 | - | \$192,661 | - | \$192,661 |
| 25010- Sheriff Coroner | 3,875 | 0.032% | \$3,875 | - | \$3,875 | - | \$3,875 |
| 26001- Juvenile Hall | 451,206 | 3.673% | \$451,206 | - | \$451,206 | - | \$451,206 |
| 26002- Probation | 95,624 | 0.778% | \$95,624 | - | \$95,624 | - | \$95,624 |
| 26007- Administration & Support | 517,660 | 4.214% | \$517,660 | - | \$517,660 | - | \$517,660 |
| 27002- Fire Protection | 1,267,908 | 10.322% | \$1,267,908 | - | \$1,267,908 | - | \$1,267,908 |
| 28001- Agricultural Commisioner | 889 | 0.007% | \$889 | - | \$889 | - | \$889 |
| 20000-31301- Transportation | 43,200 | 0.352% | \$43,200 | - | \$43,200 | - | \$43,200 |
| 41002- RUHS- Behavioral Health Treatment | 842,740 | 6.861% | \$842,740 | - | \$842,740 | - | \$842,740 |
| 42006- Animal Control Services | 1,007,644 | 8.203% | \$1,007,644 | - | \$1,007,644 | - | \$1,007,644 |
| 51001- DPSS Administration | 346,860 | 2.824% | \$346,860 | - | \$346,860 | - | \$346,860 |

Date Printed: 7/1/2019

Building Depreciation Schedule 1.6.1

Detail Allocations - Bldgs Direct (continued)

| | Allocation | Allocation | | | Department | | |
|---------------------------------------|------------|------------|----------------|---------------|--------------|----------------|--------------|
| Department | Units | Percent | 1st Allocation | Direct Billed | Allocation | 2nd Allocation | Total |
| 54001- Veterans Services | 13,164 | 0.107% | \$13,164 | - | \$13,164 | - | \$13,164 |
| 47200-72002- EDA-Custodial Services | 10,223 | 0.083% | \$10,223 | - | \$10,223 | - | \$10,223 |
| 47210-72003- EDA-Maintenance Services | 1,838 | 0.015% | \$1,838 | - | \$1,838 | - | \$1,838 |
| 45700-73004- Supply Services | 84,774 | 0.690% | \$84,774 | - | \$84,774 | - | \$84,774 |
| 45300-73005- Fleet Services | 376,542 | 3.065% | \$376,542 | - | \$376,542 | - | \$376,542 |
| 900101-915301- Various CSAs | 24,812 | 0.202% | \$24,812 | - | \$24,812 | - | \$24,812 |
| Subtotals | 12,283,305 | 100.000% | \$12,283,305 | | \$12,283,305 | | \$12,283,305 |
| Direct Billed | | | | | | | |
| Total Full Functional Cost | | | | | \$12,283,305 | | \$12,283,305 |

Allocation Basis: Direct Building Cost



Date Printed: 7/1/2019

Building Depreciation Schedule 1.6.2

Detail Allocations - BA101 Banning CAC

| | Allocation | Allocation | | | Department | | |
|---------------------------|------------|------------|----------------|---------------|------------|----------------|----------|
| Department | Units | Percent | 1st Allocation | Direct Billed | Allocation | 2nd Allocation | Total |
| 22001- District Attorney | 2,481 | 12.121% | \$2,839 | - | \$2,839 | (\$0) | \$2,839 |
| 24001- Public Defender | 547 | 2.672% | \$626 | - | \$626 | (\$0) | \$626 |
| 26002- Probation | 2,737 | 13.371% | \$3,132 | - | \$3,132 | (\$0) | \$3,132 |
| 00- All Other | 14,704 | 71.835% | \$16,825 | - | \$16,825 | (\$0) | \$16,825 |
| Subtota | s 20,469 | 100.000% | \$23,421 | | \$23,421 | (\$0) | \$23,421 |
| Direct Bille | d | | | | | | |
| Total Full Functional Co. | st | | | | \$23,421 | | \$23,421 |

Date Printed: 7/1/2019

Building Depreciation Schedule 1.6.3

Detail Allocations - BA170 Banning CAC West

| Department | | Allocation Units | Allocation Percent | 1st Allocation | Direct Billed | Department Allocation | 2nd Allocation | Total |
|-----------------------|----------------|---------------------|-----------------------|----------------|---------------|--------------------------|----------------|----------|
| 25003- Sheriff Patrol | | 5,836 | 44.556% | \$4,499 | - | \$4,499 | - | \$4,499 |
| 00- All Other | | 7,262 | 55.444% | \$5,598 | - | \$5,598 | - | \$5,598 |
| | Subtotals | 13,098 | 100.000% | \$10,097 | | \$10,097 | | \$10,097 |
| | Direct Billed | | | | | | | |
| Total Full F | unctional Cost | | | | | \$10,097 | | \$10,097 |



Date Printed: 7/1/2019

Building Depreciation Schedule 1.6.4

Detail Allocations - BL301 Blythe Sheriff Station/Jail

| Department | | Allocation Units | Allocation Percent | 1st Allocation | Direct Billed | Department Allocation | 2nd Allocation | Total |
|----------------------------|---------------|---------------------|-----------------------|----------------|---------------|--------------------------|----------------|----------|
| 25003- Sheriff Patrol | | 12,386 | 67.999% | \$51,514 | - | \$51,514 | - | \$51,514 |
| 25004- Sheriff Corrections | | 5,829 | 32.001% | \$24,243 | - | \$24,243 | - | \$24,243 |
| | Subtotals | 18,215 | 100.000% | \$75,757 | | \$75,757 | | \$75,757 |
| - | Direct Billed | | | | | | | |
| Total Full Fun | ctional Cost | | | | | \$75,757 | | \$75,757 |

Date Printed: 7/1/2019

Building Depreciation Schedule 1.6.5

Detail Allocations - BL316 Blythe CAC B

| Department | | Allocation Units | Allocation Percent | 1st Allocation | Direct Billed | Department Allocation | 2nd Allocation | Total |
|--------------------------|----------------|---------------------|-----------------------|----------------|---------------|--------------------------|----------------|----------|
| 22001- District Attorney | | 4,950 | 33.259% | \$28,495 | - | \$28,495 | \$0 | \$28,495 |
| 24001- Public Defender | | 2,977 | 20.003% | \$17,137 | - | \$17,137 | \$0 | \$17,137 |
| 26002- Probation | | 5,656 | 38.003% | \$32,559 | - | \$32,559 | \$0 | \$32,559 |
| 00- All Other | | 1,300 | 8.735% | \$7,483 | - | \$7,483 | \$0 | \$7,483 |
| | Subtotals | 14,883 | 100.000% | \$85,674 | | \$85,674 | \$0 | \$85,674 |
| | Direct Billed | | | | | | | |
| Total Full Fi | unctional Cost | | | | | \$85,674 | | \$85,674 |

Date Printed: 7/1/2019

Building Depreciation Schedule 1.6.6

Detail Allocations - BL317 Blythe CAC C

| | Allocation | Allocation | | | Department | | |
|---|------------|------------|----------------|---------------|------------|----------------|----------|
| Department | Units | Percent | 1st Allocation | Direct Billed | Allocation | 2nd Allocation | Total |
| 10001- Board of Supervisors | 459 | 3.544% | \$2,615 | - | \$2,615 | - | \$2,615 |
| 12002- County Clerk-Recorder | 1,231 | 9.505% | \$7,012 | - | \$7,012 | - | \$7,012 |
| 23001- Riv Co Dep of Child Supt Svcs | 1,079 | 8.331% | \$6,146 | - | \$6,146 | - | \$6,146 |
| 28001- Agricultural Commisioner | 1,804 | 13.929% | \$10,276 | - | \$10,276 | - | \$10,276 |
| 42004- Environmental Health | 853 | 6.586% | \$4,859 | - | \$4,859 | - | \$4,859 |
| 21050-52002- DCA-Local Initiative Program | 64 | 0.494% | \$365 | - | \$365 | - | \$365 |
| 63001- Cooperative Extension | 1,546 | 11.937% | \$8,806 | - | \$8,806 | - | \$8,806 |
| 47200-72002- EDA-Custodial Services | 169 | 1.305% | \$963 | - | \$963 | - | \$963 |
| 47210-72003- EDA-Maintenance Services | 773 | 5.969% | \$4,403 | - | \$4,403 | - | \$4,403 |
| 00- All Other | 4,973 | 38.399% | \$28,327 | - | \$28,327 | - | \$28,327 |
| Subtotals | 12,951 | 100.000% | \$73,772 | | \$73,772 | | \$73,772 |
| Direct Billed | | | | | | | |
| Total Full Functional Cost | | | | | \$73,772 | | \$73,772 |

Date Printed: 7/1/2019

Building Depreciation Schedule 1.6.7

Detail Allocations - CB3108 Hadley's Warehouse

| | | Allocation | Allocation | | | Department | | |
|------------------------------|----------------|------------|------------|----------------|---------------|------------|----------------|----------|
| Department | | Units | Percent | 1st Allocation | Direct Billed | Allocation | 2nd Allocation | Total |
| 22001- District Attorney | | 6,629 | 13.280% | \$5,540 | - | \$5,540 | - | \$5,540 |
| 45700-73004- Supply Services | | 10,336 | 20.706% | \$8,639 | - | \$8,639 | - | \$8,639 |
| 00- All Other | | 32,953 | 66.014% | \$27,542 | - | \$27,542 | - | \$27,542 |
| | Subtotals | 49,918 | 100.000% | \$41,721 | | \$41,721 | | \$41,721 |
| - | Direct Billed | | | | | | | |
| Total Full F | unctional Cost | | | | | \$41,721 | | \$41,721 |

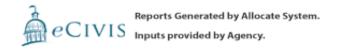


Date Printed: 7/1/2019

Building Depreciation Schedule 1.6.8

Detail Allocations - CR403 Corona CAC

| Department | Allocation Units | Allocation Percent | 1st Allocation | Direct Billed | Department Allocation | 2nd Allocation | Total |
|--|---------------------|-----------------------|----------------|---------------|--------------------------|----------------|---------|
| 24001- Public Defender | 89 | 0.189% | \$17 | - | \$17 | - | \$17 |
| 25005- Sheriff Court Services | 514 | 1.092% | \$96 | - | \$96 | - | \$96 |
| 26002- Probation | 4,096 | 8.702% | \$767 | - | \$767 | - | \$767 |
| 42001- RUHS- Public Health | 441 | 0.937% | \$83 | - | \$83 | - | \$83 |
| 43006- RUHS - Community Health Clinics | 4,656 | 9.892% | \$872 | - | \$872 | - | \$872 |
| 00- All Other | 37,273 | 79.188% | \$6,980 | - | \$6,980 | - | \$6,980 |
| Subtotals | 47,069 | 100.000% | \$8,815 | | \$8,815 | | \$8,815 |
| Direct Billed | | | | | | | |
| Total Full Functional Cost | | | | | \$8,815 | | \$8,815 |



Date Printed: 7/1/2019

Building Depreciation Schedule 1.6.9

Detail Allocations - DH1705 Desert Hot Springs Fam Care Center

| | Allocation | Allocation | | | Department | | |
|--|------------|------------|----------------|---------------|------------|----------------|-----------|
| Department | Units | Percent | 1st Allocation | Direct Billed | Allocation | 2nd Allocation | Total |
| 41002- RUHS- Behavioral Health Treatment | 13,093 | 51.975% | \$103,508 | - | \$103,508 | - | \$103,508 |
| 42001- RUHS- Public Health | 4,504 | 17.879% | \$35,607 | - | \$35,607 | - | \$35,607 |
| 00- All Other | 7,594 | 30.146% | \$60,035 | - | \$60,035 | - | \$60,035 |
| Subtotals | 25,191 | 100.000% | \$199,150 | | \$199,150 | | \$199,150 |
| Direct Billed | | | | | | | |
| Total Full Functional Cost | | | | | \$199,150 | | \$199,150 |



Date Printed: 7/1/2019

Building Depreciation Schedule 1.6.10

Detail Allocations - HM603 Hemet CAC

| | Allocation | Allocation | | | Department | | |
|--|------------|------------|----------------|---------------|------------|----------------|---------|
| Department | Units | Percent | 1st Allocation | Direct Billed | Allocation | 2nd Allocation | Total |
| 43006- RUHS - Community Health Clinics | 7,059 | 100.000% | \$4,078 | - | \$4,078 | - | \$4,078 |
| Subtotals | 7,059 | 100.000% | \$4,078 | | \$4,078 | | \$4,078 |
| Direct Billed | | | | | | | |
| Total Full Functional Cost | | | | | \$4,078 | | \$4,078 |

Date Printed: 7/1/2019

Building Depreciation Schedule 1.6.11

Detail Allocations - HM618 Hemet Service Center

| Department | | Allocation Units | Allocation Percent | 1st Allocation | Direct Billed | Department Allocation | 2nd Allocation | Total |
|------------------------------|----------------|---------------------|-----------------------|----------------|---------------|--------------------------|----------------|----------|
| 47220-72004- EDA-Real Estate | | 13,072 | 98.686% | \$55,323 | - | \$55,323 | \$0 | \$55,323 |
| 00- All Other | | 174 | 1.314% | \$736 | - | \$736 | \$0 | \$736 |
| | Subtotals | 13,246 | 100.000% | \$56,059 | | \$56,059 | \$0 | \$56,059 |
| | Direct Billed | | | | | | | |
| Total Full F | unctional Cost | | | | | \$56,059 | | \$56,059 |

Allocation Basis: County department occupancy cost allocated to EDA Real Estate



Date Printed: 7/1/2019

Building Depreciation Schedule 1.6.12

Detail Allocations - IN707 Fair and Date Festival Maintenance/Livestock

| | Allocation | Allocation | | | Department | | |
|--|------------|------------|----------------|---------------|------------|----------------|----------|
| Department | Units | Percent | 1st Allocation | Direct Billed | Allocation | 2nd Allocation | Total |
| 22200-19201- Fair And National Date Fest | 37,917 | 73.185% | \$10,381 | - | \$10,381 | - | \$10,381 |
| 47200-72002- EDA-Custodial Services | 4,145 | 8.000% | \$1,135 | - | \$1,135 | - | \$1,135 |
| 47210-72003- EDA-Maintenance Services | 8,679 | 16.752% | \$2,376 | - | \$2,376 | - | \$2,376 |
| 00- All Other | 1,069 | 2.063% | \$293 | - | \$293 | - | \$293 |
| Subtotals | 51,810 | 100.000% | \$14,185 | | \$14,185 | | \$14,185 |
| Direct Billed | | | | | | | |
| Total Full Functional Cost | | | | | \$14,185 | | \$14,185 |



Date Printed: 7/1/2019

Building Depreciation Schedule 1.6.13

Detail Allocations - IN710 82695 Carreon Drive

| Department | Allocation Units | Allocation Percent | 1st Allocation | Direct Billed | Department Allocation | 2nd Allocation | Total |
|--|---------------------|-----------------------|----------------|---------------|--------------------------|----------------|-----------|
| 20001- Emergency Management | 4,831 | 33.107% | \$40,582 | - | \$40,582 | - | \$40,582 |
| 27002- Fire Protection | 1,331 | 9.121% | \$11,181 | - | \$11,181 | - | \$11,181 |
| 45500-74001- Information Technology | 2,262 | 15.502% | \$19,002 | - | \$19,002 | - | \$19,002 |
| 45520-74006- RCIT Communications Solutions | 2,645 | 18.126% | \$22,219 | - | \$22,219 | - | \$22,219 |
| 00- All Other | 3,523 | 24.143% | \$29,594 | - | \$29,594 | - | \$29,594 |
| Subtotals | 14,592 | 100.000% | \$122,578 | | \$122,578 | | \$122,578 |
| Direct Billed | | | | | | | |
| Total Full Functional Cost | | | | | \$122,578 | | \$122,578 |



Date Printed: 7/1/2019

Building Depreciation Schedule 1.6.14

Detail Allocations - IN717 Indio Health Clinic

| | Allocation | Allocation | | | Department | | |
|--|------------|------------|----------------|---------------|------------|----------------|----------|
| Department | Units | Percent | 1st Allocation | Direct Billed | Allocation | 2nd Allocation | Total |
| 42001- RUHS- Public Health | 11,591 | 42.045% | \$26,489 | - | \$26,489 | (\$0) | \$26,489 |
| 43006- RUHS - Community Health Clinics | 10,722 | 38.893% | \$24,503 | - | \$24,503 | (\$0) | \$24,503 |
| 00- All Other | 5,255 | 19.062% | \$12,009 | - | \$12,009 | (\$0) | \$12,009 |
| Subtotals | 27,568 | 100.000% | \$63,002 | | \$63,002 | (\$0) | \$63,002 |
| Direct Billed | | | | | | | |
| Total Full Functional Cost | | | | | \$63,002 | | \$63,002 |



Date Printed: 7/1/2019

Building Depreciation Schedule 1.6.15

Detail Allocations - IN 720 Indio Central Plant

| Department | Allocation Units | Allocation Percent | 1st Allocation | Direct Billed | Department Allocation | 2nd Allocation | Total |
|--|---------------------|-----------------------|----------------|---------------|--------------------------|----------------|----------|
| 41002- RUHS- Behavioral Health Treatment | 24,125 | 46.285% | \$8,336 | - | \$8,336 | - | \$8,336 |
| 42001- RUHS- Public Health | 11,591 | 22.238% | \$4,005 | - | \$4,005 | - | \$4,005 |
| 43006- RUHS - Community Health Clinics | 10,722 | 20.571% | \$3,705 | - | \$3,705 | - | \$3,705 |
| 47210-72003- EDA-Maintenance Services | 430 | 0.825% | \$149 | - | \$149 | - | \$149 |
| 00- All Other | 5,255 | 10.082% | \$1,816 | - | \$1,816 | - | \$1,816 |
| Subtotals | 52,123 | 100.000% | \$18,010 | | \$18,010 | | \$18,010 |
| Direct Billed | | | | | | | |
| Total Full Functional Cost | | | | | \$18,010 | | \$18,010 |

Allocation Basis: Square Footage Per Department for IN717, IN718 and IN719



Date Printed: 7/1/2019

Building Depreciation Schedule 1.6.16

Detail Allocations - IN 735 44199 Monroe Street

| | | Allocation | Allocation | 4 . 411 | D: . D: | Department | | |
|------------------------------|----------------|------------|------------|----------------|---------------|------------|----------------|-----------|
| Department | | Units | Percent | 1st Allocation | Direct Billed | Allocation | 2nd Allocation | Total |
| 47220-72004- EDA-Real Estate | | 92,166 | 86.566% | \$281,516 | - | \$281,516 | - | \$281,516 |
| 00- All Other | | 14,303 | 13.434% | \$43,688 | - | \$43,688 | - | \$43,688 |
| | Subtotals | 106,469 | 100.000% | \$325,204 | | \$325,204 | | \$325,204 |
| | Direct Billed | | | | | | | |
| Total Full Fu | unctional Cost | | | | | \$325,204 | | \$325,204 |

Allocation Basis: County department occupancy cost allocated to EDA Real Estate



2 CFR part 200

Schedule 1.6.17

Detail Allocations - IN738 Vanir Arabia #1

| | Allocation | Allocation | | | Department | | |
|--------------------------------------|------------|------------|----------------|---------------|------------|----------------|-----------|
| Department | Units | Percent | 1st Allocation | Direct Billed | Allocation | 2nd Allocation | Total |
| 23001- Riv Co Dep of Child Supt Svcs | 26,000 | 76.471% | \$111,324 | - | \$111,324 | - | \$111,324 |
| 42004- Environmental Health | 8,000 | 23.529% | \$34,253 | - | \$34,253 | - | \$34,253 |
| Subtotals | 34,000 | 100.000% | \$145,577 | | \$145,577 | | \$145,577 |
| Direct Billed | | | | | | | |
| Total Full Functional Cost | | | | | \$145,577 | | \$145,577 |

Building Depreciation

Allocation Basis: Square Footage per Department



Date Printed: 7/1/2019

Building Depreciation Schedule 1.6.18

Detail Allocations - IN781 Indio Law Building

| | | Allocation | Allocation | | | Department | | |
|--------------------------|----------------|------------|------------|----------------|---------------|------------|----------------|-----------|
| Department | | Units | Percent | 1st Allocation | Direct Billed | Allocation | 2nd Allocation | Total |
| 15001- County Counsel | | 1,417 | 1.518% | \$11,255 | - | \$11,255 | - | \$11,255 |
| 22001- District Attorney | | 48,731 | 52.208% | \$387,073 | - | \$387,073 | - | \$387,073 |
| 24001- Public Defender | | 23,444 | 25.117% | \$186,217 | - | \$186,217 | - | \$186,217 |
| 00- All Other | | 19,748 | 21.157% | \$156,859 | - | \$156,859 | - | \$156,859 |
| - | Subtotals | 93,340 | 100.000% | \$741,404 | | \$741,404 | | \$741,404 |
| - | Direct Billed | | | | | | | |
| Total Full Fu | ınctional Cost | | | | | \$741,404 | | \$741,404 |



Date Printed: 7/1/2019

Building Depreciation Schedule 1.6.19

Detail Allocations - JV5904 Rubidoux Clinic

| Department | | Allocation Units | Allocation Percent | 1st Allocation | Direct Billed | Department Allocation | 2nd Allocation | Total |
|------------------------------|----------------|---------------------|-----------------------|----------------|---------------|--------------------------|----------------|-----------|
| 47220-72004- EDA-Real Estate | | 19,195 | 73.007% | \$113,989 | - | \$113,989 | - | \$113,989 |
| 00- All Other | | 7,097 | 26.993% | \$42,145 | - | \$42,145 | - | \$42,145 |
| | Subtotals | 26,292 | 100.000% | \$156,134 | | \$156,134 | | \$156,134 |
| | Direct Billed | | | | | | | |
| Total Full F | unctional Cost | | | | | \$156,134 | | \$156,134 |

Allocation Basis: County department occupancy cost allocated to EDA Real Estate



Date Printed: 7/1/2019

Building Depreciation Schedule 1.6.20

Detail Allocations - ME2004 Mecca Clinic

| Department | | Allocation Units | Allocation Percent | 1st Allocation | Direct Billed | Department Allocation | 2nd Allocation | Total |
|------------------------------|----------------|---------------------|-----------------------|----------------|---------------|--------------------------|----------------|-----------|
| 47220-72004- EDA-Real Estate | | 13,191 | 58.541% | \$79,320 | - | \$79,320 | - | \$79,320 |
| 00- All Other | | 9,342 | 41.459% | \$56,176 | - | \$56,176 | - | \$56,176 |
| | Subtotals | 22,533 | 100.000% | \$135,496 | | \$135,496 | i | \$135,496 |
| | Direct Billed | | | | | | | |
| Total Full Fu | ınctional Cost | | | | | \$135,496 | | \$135,496 |

Allocation Basis: Square Footage Per Department plus any direct cost per department



Date Printed: 7/1/2019

Building Depreciation Schedule 1.6.21

Detail Allocations - ME2007 Mecca Library and Sheriff Station

| | Allocation | Allocation | | | Department | | |
|--------------------------------------|------------|------------|----------------|---------------|------------|----------------|-----------|
| Department | Units | Percent | 1st Allocation | Direct Billed | Allocation | 2nd Allocation | Total |
| 10001- Board of Supervisors | 113 | 0.996% | \$1,142 | - | \$1,142 | (\$0) | \$1,142 |
| 21200-19007- EDA/County Free Library | 4,992 | 44.002% | \$50,432 | - | \$50,432 | (\$0) | \$50,432 |
| 25003- Sheriff Patrol | 3,404 | 30.004% | \$34,389 | - | \$34,389 | (\$0) | \$34,389 |
| 00- All Other | 2,836 | 24.998% | \$28,651 | - | \$28,651 | (\$0) | \$28,651 |
| Subtotals | 11,345 | 100.000% | \$114,614 | | \$114,614 | (\$0) | \$114,614 |
| Direct Billed | | | | | | | |
| Total Full Functional Cost | | | | | \$114,614 | | \$114,614 |



Date Printed: 7/1/2019

Building Depreciation Schedule 1.6.22

Detail Allocations - MU1301- 1306, MU1311- 1316 SWJC

| | Allocation | Allocation | | | Department | | |
|---------------------------------------|------------|------------|----------------|---------------|-------------|----------------|-------------|
| Department | Units | Percent | 1st Allocation | Direct Billed | Allocation | 2nd Allocation | Total |
| 25004- Sheriff Corrections | 1,683,625 | 71.370% | \$1,683,625 | - | \$1,683,625 | - | \$1,683,625 |
| 26001- Juvenile Hall | 665,653 | 28.218% | \$665,653 | - | \$665,653 | - | \$665,653 |
| 47210-72003- EDA-Maintenance Services | 6,562 | 0.278% | \$6,562 | - | \$6,562 | - | \$6,562 |
| 45300-73005- Fleet Services | 3,165 | 0.134% | \$3,165 | - | \$3,165 | - | \$3,165 |
| Subtotals | 2,359,005 | 100.000% | \$2,359,005 | | \$2,359,005 | | \$2,359,005 |
| Direct Billed | | | | | | | |
| Total Full Functional Cost | | | | | \$2,359,005 | | \$2,359,005 |

Allocation Basis: Direct Cost per Department



Date Printed: 7/1/2019

Building Depreciation Schedule 1.6.23

Detail Allocations - MU1307 SWJC Plant

| Department | Allocation Units | Allocation Percent | 1st Allocation | Direct Billed | Department Allocation | 2nd Allocation | Total |
|---------------------------------------|---------------------|-----------------------|----------------|---------------|--------------------------|----------------|-----------|
| 25004- Sheriff Corrections | 248,923 | 79.260% | \$86,720 | - | \$86,720 | - | \$86,720 |
| 26001- Juvenile Hall | 62,262 | 19.825% | \$21,691 | - | \$21,691 | - | \$21,691 |
| 47210-72003- EDA-Maintenance Services | 731 | 0.233% | \$255 | - | \$255 | - | \$255 |
| 45300-73005- Fleet Services | 2,144 | 0.683% | \$747 | - | \$747 | - | \$747 |
| Subtotals | 314,060 | 100.000% | \$109,413 | | \$109,413 | | \$109,413 |
| Direct Billed | | | | | | | |
| Total Full Functional Cost | | | | | \$109,413 | | \$109,413 |



Date Printed: 7/1/2019

Building Depreciation Schedule 1.6.24

Detail Allocations - PR 808 Perris Coroner

| | Allocation | Allocation | | | Department | | |
|--------------------------------------|------------|------------|----------------|---------------|------------|----------------|-----------|
| Department | Units | Percent | 1st Allocation | Direct Billed | Allocation | 2nd Allocation | Total |
| 25010- Sheriff Coroner | 29,350 | 79.999% | \$105,310 | - | \$105,310 | - | \$105,310 |
| 25011- Sheriff -Public Administrator | 7,338 | 20.001% | \$26,329 | - | \$26,329 | - | \$26,329 |
| Subtotals | 36,688 | 100.000% | \$131,639 | | \$131,639 | | \$131,639 |
| Direct Billed | | | | | | | |
| Total Full Functional Cost | | | | | \$131,639 | | \$131,639 |

Date Printed: 7/1/2019

Building Depreciation Schedule 1.6.25

Detail Allocations - PR811 Perris Health

| | Allocation | Allocation | | | Department | | |
|--|------------|------------|----------------|---------------|------------|----------------|-----------|
| Department | Units | Percent | 1st Allocation | Direct Billed | Allocation | 2nd Allocation | Total |
| 42001- RUHS- Public Health | 8,605 | 34.535% | \$51,504 | - | \$51,504 | - | \$51,504 |
| 43006- RUHS - Community Health Clinics | 9,902 | 39.740% | \$59,267 | - | \$59,267 | - | \$59,267 |
| 47210-72003- EDA-Maintenance Services | 143 | 0.574% | \$856 | - | \$856 | - | \$856 |
| 00- All Other | 6,267 | 25.152% | \$37,510 | - | \$37,510 | - | \$37,510 |
| Subtotals | 24,917 | 100.000% | \$149,136 | | \$149,136 | | \$149,136 |
| Direct Billed | | | | | | | |
| Total Full Functional Cost | | | | | \$149,136 | | \$149,136 |



Date Printed: 7/1/2019

Building Depreciation Schedule 1.6.26

Detail Allocations - PR831 Mead Valley Community Center

| | | Allocation | Allocation | | | Department | | |
|----------------------------|----------------|------------|------------|----------------|---------------|------------|----------------|-----------|
| Department | | Units | Percent | 1st Allocation | Direct Billed | Allocation | 2nd Allocation | Total |
| 51001- DPSS Administration | | 4,545 | 10.338% | \$46,729 | - | \$46,729 | \$0 | \$46,729 |
| 00- All Other | | 39,421 | 89.662% | \$405,305 | - | \$405,305 | \$0 | \$405,305 |
| | Subtotals | 43,966 | 100.000% | \$452,034 | | \$452,034 | \$0 | \$452,034 |
| | Direct Billed | | | | | | | |
| Total Full F | unctional Cost | | | | | \$452,034 | | \$452,034 |



Date Printed: 7/1/2019

Building Depreciation Schedule 1.6.27

Detail Allocations - RV 901 Riverside Historical Courthouse

| | | Allocation | Allocation | | | Department | | |
|-------------------------------|----------------|------------|------------|----------------|---------------|------------|----------------|-----------|
| Department | | Units | Percent | 1st Allocation | Direct Billed | Allocation | 2nd Allocation | Total |
| 25005- Sheriff Court Services | | 550 | 0.400% | \$3,445 | - | \$3,445 | \$0 | \$3,445 |
| 00- All Other | | 136,791 | 99.600% | \$856,712 | - | \$856,712 | \$0 | \$856,712 |
| - | Subtotals | 137,341 | 100.000% | \$860,157 | | \$860,157 | \$0 | \$860,157 |
| | Direct Billed | | | | | | | |
| Total Full F | unctional Cost | | | | | \$860,157 | | \$860,157 |

Date Printed: 7/1/2019

Building Depreciation Schedule 1.6.28

Detail Allocations - RV 904 Riverside Criminal Justice Building

| Department | Allocation Units | Allocation Percent | 1st Allocation | Direct Billed | Department Allocation | 2nd Allocation | Total |
|--------------------------------|---------------------|-----------------------|----------------|---------------|--------------------------|----------------|----------|
| 11001- County Executive Office | 289 | 0.407% | \$79 | - | \$79 | - | \$79 |
| 25001- Sheriff Administration | 24,842 | 34.986% | \$6,752 | - | \$6,752 | - | \$6,752 |
| 25002- Sheriff Support | 24,923 | 35.100% | \$6,774 | - | \$6,774 | - | \$6,774 |
| 25003- Sheriff Patrol | 2,409 | 3.393% | \$655 | - | \$655 | - | \$655 |
| 25004- Sheriff Corrections | 3,379 | 4.759% | \$918 | - | \$918 | - | \$918 |
| 25005- Sheriff Court Services | 9,602 | 13.523% | \$2,610 | - | \$2,610 | - | \$2,610 |
| 00- All Other | 5,561 | 7.832% | \$1,511 | - | \$1,511 | - | \$1,511 |
| Su | obtotals 71,005 | 100.000% | \$19,299 | | \$19,299 | | \$19,299 |
| Direc | t Billed | | | | | | |
| Total Full Function | al Cost | | | | \$19.299 | | \$19.299 |



Date Printed: 7/1/2019

Building Depreciation Schedule 1.6.29

Detail Allocations - RV 905 Riverside CAC

| Department | Allocation Units | Allocation Percent | 1st Allocation | Direct Billed | Department Allocation | 2nd Allocation | Total |
|--|---------------------|-----------------------|----------------|---------------|--------------------------|----------------|-----------|
| 11001- County Executive Office | 83 | 0.020% | \$83 | - | \$83 | (\$0) | \$83 |
| 13001- Auditor-Controller | 78,272 | 18.695% | \$78,272 | - | \$78,272 | (\$0) | \$78,272 |
| 13002- Audits and Specialized Accounting | 125 | 0.030% | \$125 | - | \$125 | (\$0) | \$125 |
| 13003- Payroll | 19,032 | 4.546% | \$19,032 | - | \$19,032 | (\$0) | \$19,032 |
| 11301- Human Resources | 162,051 | 38.706% | \$162,051 | - | \$162,051 | (\$0) | \$162,051 |
| 10002- Assessment Appeals Board | 75 | 0.018% | \$75 | - | \$75 | (\$0) | \$75 |
| 12001- Assessor | 137,733 | 32.898% | \$137,733 | - | \$137,733 | (\$0) | \$137,733 |
| 12002- County Clerk-Recorder | 274 | 0.065% | \$274 | - | \$274 | (\$0) | \$274 |
| 33600-12004- CREST | 380 | 0.091% | \$380 | - | \$380 | (\$0) | \$380 |
| 14001- Treasurer-Tax Collector | 9,281 | 2.217% | \$9,281 | - | \$9,281 | (\$0) | \$9,281 |
| 25006- CAC Security | 40 | 0.010% | \$40 | - | \$40 | (\$0) | \$40 |
| 27002- Fire Protection | 541 | 0.129% | \$541 | - | \$541 | (\$0) | \$541 |
| 28001- Agricultural Commisioner | 361 | 0.086% | \$361 | - | \$361 | (\$0) | \$361 |
| 20200-31002- TLMA Administrative Services | 710 | 0.170% | \$710 | - | \$710 | (\$0) | \$710 |
| 20200-31003- Consolidated Counter Services | 94 | 0.022% | \$94 | - | \$94 | (\$0) | \$94 |
| 20250-31101- Building & Safety | 336 | 0.080% | \$336 | - | \$336 | (\$0) | \$336 |
| 31201- Planning | 347 | 0.083% | \$347 | - | \$347 | (\$0) | \$347 |
| 20000-31301- Transportation | 457 | 0.109% | \$457 | - | \$457 | (\$0) | \$457 |
| 31302- Surveyor | 184 | 0.044% | \$184 | - | \$184 | (\$0) | \$184 |
| 31401- Code Enforcement | 125 | 0.030% | \$125 | - | \$125 | (\$0) | \$125 |
| 47210-72003- EDA-Maintenance Services | 565 | 0.135% | \$565 | - | \$565 | (\$0) | \$565 |
| 45500-74001- Information Technology | 386 | 0.092% | \$386 | - | \$386 | (\$0) | \$386 |



Date Printed: 7/1/2019

Building Depreciation Schedule 1.6.29

Detail Allocations - RV 905 Riverside CAC (continued)

| | Allocation | Allocation | | | Department | | |
|--|------------|------------|----------------|---------------|------------|----------------|-----------|
| Department | Units | Percent | 1st Allocation | Direct Billed | Allocation | 2nd Allocation | Total |
| 22570-74009- RCIT Geographical Info System | 10 | 0.002% | \$10 | - | \$10 | (\$0) | \$10 |
| 00- All Other | 7,211 | 1.722% | \$7,211 | - | \$7,211 | (\$0) | \$7,211 |
| Subtotals | 418,673 | 100.000% | \$418,672 | | \$418,672 | (\$0) | \$418,672 |
| Direct Billed | | | | | | | |
| Total Full Functional Cost | | | | | \$418,672 | | \$418,672 |

Allocation Basis: Direct Cost per Department



Date Printed: 7/1/2019

Building Depreciation Schedule 1.6.30

Detail Allocations - RV 908 911 Communications Center

| | Allocation | Allocation | | | Department | | |
|--|------------|------------|----------------|---------------|------------|----------------|-----------|
| Department | Units | Percent | 1st Allocation | Direct Billed | Allocation | 2nd Allocation | Total |
| 25002- Sheriff Support | 14,330 | 43.041% | \$95,207 | - | \$95,207 | - | \$95,207 |
| 45520-74006- RCIT Communications Solutions | 12,055 | 36.208% | \$80,092 | - | \$80,092 | - | \$80,092 |
| 00- All Other | 6,909 | 20.751% | \$45,902 | - | \$45,902 | - | \$45,902 |
| Subtotals | 33,294 | 100.000% | \$221,201 | | \$221,201 | | \$221,201 |
| Direct Billed | | | | | | | |
| Total Full Functional Cost | | | | | \$221,201 | | \$221,201 |

Date Printed: 7/1/2019

Building Depreciation Schedule 1.6.31

Detail Allocations - RV919 9990 County Farm Road

| | Allocation | Allocation | | | Department | | |
|--|------------|------------|----------------|---------------|------------|----------------|-----------|
| Department | Units | Percent | 1st Allocation | Direct Billed | Allocation | 2nd Allocation | Total |
| 41002- RUHS- Behavioral Health Treatment | 12,819 | 25.000% | \$37,083 | - | \$37,083 | - | \$37,083 |
| 40050-43001- RUHS - Medical Center | 38,458 | 75.000% | \$111,252 | - | \$111,252 | - | \$111,252 |
| Subtotals | 51,277 | 100.000% | \$148,335 | | \$148,335 | | \$148,335 |
| Direct Billed | | | | | | | |
| Total Full Functional Cost | | | | | \$148,335 | | \$148,335 |



Date Printed: 7/1/2019

Building Depreciation Schedule 1.6.32

Detail Allocations - RV 922 Riverside Health Administration

| Department | Allocation Units | Allocation Percent | 1st Allocation | Direct Billed | Department Allocation | 2nd Allocation | Total |
|--|---------------------|-----------------------|----------------|---------------|--------------------------|----------------|-----------|
| 42001- RUHS- Public Health | 38,657 | 46.153% | \$48,365 | - | \$48,365 | \$0 | \$48,365 |
| 42004- Environmental Health | 15,386 | 18.370% | \$19,250 | - | \$19,250 | \$0 | \$19,250 |
| 43006- RUHS - Community Health Clinics | 3,854 | 4.601% | \$4,822 | - | \$4,822 | \$0 | \$4,822 |
| 00- All Other | 25,861 | 30.876% | \$32,356 | - | \$32,356 | \$0 | \$32,356 |
| 2nd Alloc Remains | 0 | 0.000% | - | - | - | \$0 | \$0 |
| Subtotals | 83,758 | 100.000% | \$104,793 | | \$104,793 | \$0 | \$104,793 |
| Direct Billed | | | | | | | |
| Total Full Functional Cost | | | | | \$104,793 | | \$104,793 |



Building Depreciation Schedule 1.6.33

Detail Allocations - RV 924 Riverside Central Plant

| | Allocation | Allocation | | | Department | | |
|--|------------|------------|----------------|---------------|------------|----------------|-----------|
| Department | Units | Percent | 1st Allocation | Direct Billed | Allocation | 2nd Allocation | Total |
| 41002- RUHS- Behavioral Health Treatment | 33,002 | 10.982% | \$19,769 | - | \$19,769 | - | \$19,769 |
| 42001- RUHS- Public Health | 41,122 | 13.684% | \$24,632 | - | \$24,632 | - | \$24,632 |
| 42004- Environmental Health | 14,934 | 4.969% | \$8,946 | - | \$8,946 | - | \$8,946 |
| 40050-43001- RUHS - Medical Center | 38,458 | 12.797% | \$23,037 | - | \$23,037 | - | \$23,037 |
| 51001- DPSS Administration | 112,170 | 37.325% | \$67,191 | - | \$67,191 | - | \$67,191 |
| 47210-72003- EDA-Maintenance Services | 5,655 | 1.882% | \$3,387 | - | \$3,387 | - | \$3,387 |
| 45300-73005- Fleet Services | 568 | 0.189% | \$340 | - | \$340 | - | \$340 |
| 45500-74001- Information Technology | 210 | 0.070% | \$126 | - | \$126 | - | \$126 |
| 00- All Other | 54,402 | 18.103% | \$32,587 | - | \$32,587 | - | \$32,587 |
| Subtotals | 300,521 | 100.000% | \$180,015 | | \$180,015 | | \$180,015 |
| Direct Billed | | | | | | | |
| Total Full Functional Cost | | | | | \$180,015 | | \$180,015 |

Allocation Basis: Square Footage Per Department for RV917, RV919, RV920, RV921, RV922, RV923 and RV924



t 200

Detail Allocations - RV 925 Riverside Facilities Management

| | Allocation | Allocation | | | Department | | |
|--|------------|------------|----------------|---------------|------------|----------------|----------|
| Department | Units | Percent | 1st Allocation | Direct Billed | Allocation | 2nd Allocation | Total |
| 72001- EDA FM - Admin | 3,952 | 12.260% | \$5,151 | - | \$5,151 | - | \$5,151 |
| 21100-19001- AgencyAdministration | 768 | 2.382% | \$1,001 | - | \$1,001 | - | \$1,001 |
| 21350-19002- HUD-CDBG Home Grants | 200 | 0.620% | \$261 | - | \$261 | - | \$261 |
| 21550-19003- Workforce Development | 684 | 2.122% | \$892 | - | \$892 | = | \$892 |
| 21200-19007- EDA/County Free Library | 646 | 2.004% | \$842 | - | \$842 | - | \$842 |
| 22100-19107- County Airports | 352 | 1.092% | \$459 | - | \$459 | - | \$459 |
| 22200-19201- Fair And National Date Fest | 290 | 0.900% | \$378 | - | \$378 | - | \$378 |
| 900101-915301- Various CSAs | 314 | 0.974% | \$409 | - | \$409 | - | \$409 |
| 00- All Other | 25,030 | 77.646% | \$32,626 | - | \$32,626 | - | \$32,626 |
| Subtotals | 32,236 | 100.000% | \$42,019 | | \$42,019 | 1 | \$42,019 |
| Direct Billed | | | | | | | |
| Total Full Functional Cost | | | | | \$42,019 | ı | \$42,019 |

Building Depreciation Schedule 1.6.34

Allocation Basis: Square Footage per Department



Building Depreciation Schedule 1.6.35

Detail Allocations - RV926 Riverside Facilities Management Warehouse

| | Allocation | Allocation | | | Department | | |
|---------------------------------------|------------|------------|----------------|---------------|------------|----------------|---------|
| Department | Units | Percent | 1st Allocation | Direct Billed | Allocation | 2nd Allocation | Total |
| 72001- EDA FM - Admin | 2,500 | 50.000% | \$734 | - | \$734 | - | \$734 |
| 47210-72003- EDA-Maintenance Services | 2,500 | 50.000% | \$734 | - | \$734 | - | \$734 |
| Subtotals | 5,000 | 100.000% | \$1,467 | | \$1,467 | | \$1,467 |
| Direct Billed | | | | | | | |
| Total Full Functional Cost | | | | | \$1,467 | | \$1,467 |

Allocation Basis: Square Footage per Department



Date Printed: 7/1/2019

Building Depreciation Schedule 1.6.36

Detail Allocations - RV927 Riverside Health Clinic

| | Allocation | Allocation | | | Department | | |
|--|------------|------------|----------------|---------------|------------|----------------|----------|
| Department | Units | Percent | 1st Allocation | Direct Billed | Allocation | 2nd Allocation | Total |
| 42001- RUHS- Public Health | 4,861 | 22.279% | \$17,199 | - | \$17,199 | - | \$17,199 |
| 40050-43001- RUHS - Medical Center | 350 | 1.604% | \$1,238 | - | \$1,238 | - | \$1,238 |
| 43006- RUHS - Community Health Clinics | 7,106 | 32.568% | \$25,142 | - | \$25,142 | - | \$25,142 |
| 00- All Other | 9,502 | 43.549% | \$33,620 | - | \$33,620 | - | \$33,620 |
| Subtotals | 21,819 | 100.000% | \$77,200 | | \$77,200 | | \$77,200 |
| Direct Billed | | | | | | | |
| Total Full Functional Cost | | | | | \$77,200 | | \$77,200 |



Date Printed: 7/1/2019

Building Depreciation Schedule 1.6.37

Detail Allocations - RV 990 3021 Franklin Avenue

| | Allocation | Allocation | | | Department | | |
|--------------------------------------|------------|------------|----------------|---------------|------------|----------------|-----------|
| Department | Units | Percent | 1st Allocation | Direct Billed | Allocation | 2nd Allocation | Total |
| 21200-19007- EDA/County Free Library | 15,040 | 13.148% | \$15,040 | - | \$15,040 | - | \$15,040 |
| 26002- Probation | 28,298 | 24.738% | \$28,298 | - | \$28,298 | - | \$28,298 |
| 51001- DPSS Administration | 10,757 | 9.404% | \$10,757 | - | \$10,757 | - | \$10,757 |
| 00- All Other | 60,296 | 52.710% | \$60,295 | - | \$60,295 | - | \$60,295 |
| Subtotals | 114,391 | 100.000% | \$114,390 | | \$114,390 | | \$114,390 |
| Direct Billed | | | | | | | |
| Total Full Functional Cost | | | | | \$114,390 | | \$114,390 |

Allocation Basis: Direct Cost per Deparment

Date Printed: 7/1/2019

Building Depreciation Schedule 1.6.38

Detail Allocations - RV 996 4075 Main Street

| | Department | | Allocation Units | Allocation Percent | 1st Allocation | Direct Billed | Department Allocation | 2nd Allocation | Total |
|---------------|---------------|----------------|---------------------|-----------------------|----------------|---------------|--------------------------|----------------|-----------|
| 00- All Other | | | 74,552 | 100.000% | \$242,850 | - | \$242,850 | - | \$242,850 |
| | | Subtotals | 74,552 | 100.000% | \$242,850 | | \$242,850 | | \$242,850 |
| | | Direct Billed | | | | | | | |
| | Total Full Fu | unctional Cost | | | | | \$242,850 | | \$242,850 |

Building Depreciation

Detail Allocations - RV1001 Bankruptcy Court

| | Allocation | Allocation | | | Department | | |
|---------------------------------------|------------|------------|----------------|---------------|------------|----------------|-----------|
| Department | Units | Percent | 1st Allocation | Direct Billed | Allocation | 2nd Allocation | Total |
| 11044- Grand Jury Admin | 4,402 | 1.300% | \$4,402 | - | \$4,402 | - | \$4,402 |
| 47210-72003- EDA-Maintenance Services | 690 | 0.204% | \$690 | - | \$690 | - | \$690 |
| 00- All Other | 333,565 | 98.496% | \$333,565 | - | \$333,565 | - | \$333,565 |
| Subtotals | 338,657 | 100.000% | \$338,657 | | \$338,657 | | \$338,657 |
| Direct Billed | | | | | | | |
| Total Full Functional Cost | | | | | \$338,657 | | \$338,657 |

Schedule 1.6.39

Allocation Basis: Direct Cost per Deparment



Date Printed: 7/1/2019

Building Depreciation Schedule 1.6.40

Detail Allocations - RV1005 Riverside CAC Annex

| Department | Allocation Units | Allocation Percent | 1st Allocation | Direct Billed | Department Allocation | 2nd Allocation | Total |
|--|---------------------|-----------------------|----------------|---------------|--------------------------|----------------|-----------|
| 11001- County Executive Office | 19,270 | 19.964% | \$126,685 | - | \$126,685 | - | \$126,685 |
| 10001- Board of Supervisors | 39,108 | 40.516% | \$257,105 | - | \$257,105 | - | \$257,105 |
| 25006- CAC Security | 592 | 0.613% | \$3,892 | - | \$3,892 | - | \$3,892 |
| 20200-31003- Consolidated Counter Services | 302 | 0.313% | \$1,985 | - | \$1,985 | - | \$1,985 |
| 00- All Other | 37,254 | 38.595% | \$244,916 | - | \$244,916 | - | \$244,916 |
| Subtotals | 96,526 | 100.000% | \$634,583 | | \$634,583 | | \$634,583 |
| Direct Billed | | | | | | | |
| Total Full Functional Cost | | | | | \$634,583 | | \$634,583 |



Date Printed: 7/1/2019

Building Depreciation Schedule 1.6.41

Detail Allocations - RV1019 Riverside EDA-FM Maintenance

| | Allocation | Allocation | | | Department | | |
|---------------------------------------|------------|------------|----------------|---------------|------------|----------------|----------|
| Department | Units | Percent | 1st Allocation | Direct Billed | Allocation | 2nd Allocation | Total |
| 47210-72003- EDA-Maintenance Services | 14,091 | 80.423% | \$22,519 | - | \$22,519 | - | \$22,519 |
| 00- All Other | 3,430 | 19.577% | \$5,481 | - | \$5,481 | - | \$5,481 |
| Subtotals | 17,521 | 100.000% | \$28,000 | | \$28,000 | | \$28,000 |
| Direct Billed | | | | | | | |
| Total Full Functional Cost | | | | | \$28,000 | | \$28,000 |

Date Printed: 7/1/2019

Building Depreciation Schedule 1.6.42

Detail Allocations - RV 1044 Riverside Centre #A

| | | Allocation | Allocation | | | Department | | |
|------------------------------|----------------|------------|------------|----------------|---------------|------------|----------------|-----------|
| Department | | Units | Percent | 1st Allocation | Direct Billed | Allocation | 2nd Allocation | Total |
| 47220-72004- EDA-Real Estate | | 89,292 | 62.654% | \$597,311 | - | \$597,311 | - | \$597,311 |
| 00- All Other | | 53,225 | 37.346% | \$356,044 | - | \$356,044 | - | \$356,044 |
| | Subtotals | 142,517 | 100.000% | \$953,355 | | \$953,355 | | \$953,355 |
| | Direct Billed | | | | | | | |
| Total Full Fu | ınctional Cost | | | | | \$953,355 | | \$953,355 |

Allocation Basis: County department occupancy cost allocated to EDA Real Estate

Date Printed: 7/1/2019

Building Depreciation Schedule 1.6.43

Detail Allocations - RV 1045-1046 Riverside Centre #B-C

| | | Allocation | Allocation | | | Department | | |
|------------------------------|---------------|------------|------------|----------------|---------------|------------|----------------|-----------|
| Department | | Units | Percent | 1st Allocation | Direct Billed | Allocation | 2nd Allocation | Total |
| 11044- Grand Jury Admin | | 5,774 | 26.326% | \$37,708 | - | \$37,708 | - | \$37,708 |
| 47220-72004- EDA-Real Estate | | 11,183 | 50.987% | \$73,032 | - | \$73,032 | - | \$73,032 |
| 00- All Other | | 4,976 | 22.687% | \$32,496 | - | \$32,496 | - | \$32,496 |
| - | Subtotals | 21,933 | 100.000% | \$143,236 | | \$143,236 | | \$143,236 |
| | Direct Billed | | | | | | | |
| Total Full Fu | nctional Cost | | | | | \$143,236 | | \$143,236 |


Allocation Basis: County department occupancy cost allocated to EDA Real Estate

Date Printed: 7/1/2019

Building Depreciation Schedule 1.6.44

Detail Allocations - RV1058 and RV1065 Riverside Law Building

| | | Allocation | Allocation | | | Department | | |
|---------------------------------|-------------|------------|------------|----------------|---------------|-------------|----------------|-------------|
| Department | | Units | Percent | 1st Allocation | Direct Billed | Allocation | 2nd Allocation | Total |
| 15001- County Counsel | | 38,109 | 10.278% | \$264,771 | - | \$264,771 | - | \$264,771 |
| 22001- District Attorney | | 294,555 | 79.443% | \$2,046,486 | - | \$2,046,486 | - | \$2,046,486 |
| 26007- Administration & Support | | 38,109 | 10.278% | \$264,771 | - | \$264,771 | - | \$264,771 |
| - | Subtotals | 370,773 | 100.000% | \$2,576,028 | | \$2,576,028 | | \$2,576,028 |
| Dia | rect Billed | | | | | | | |
| Total Full Functi | ional Cost | | | | | \$2,576,028 | | \$2,576,028 |



Date Printed: 7/1/2019

Building Depreciation Schedule 1.6.45

Detail Allocations - RV 1066 Gateway Office Building

| | | Allocation | Allocation | | | Department | | |
|------------------------------|-----------------|------------|------------|----------------|---------------|------------|----------------|-----------|
| Department | | Units | Percent | 1st Allocation | Direct Billed | Allocation | 2nd Allocation | Total |
| 12002- County Clerk-Recorder | | 53,878 | 52.309% | \$140,910 | - | \$140,910 | - | \$140,910 |
| 17001- Registrar of Voters | | 31,979 | 31.048% | \$83,636 | - | \$83,636 | - | \$83,636 |
| 00- All Other | | 17,143 | 16.644% | \$44,835 | - | \$44,835 | - | \$44,835 |
| | Subtotals | 103,000 | 100.000% | \$269,381 | | \$269,381 | | \$269,381 |
| | Direct Billed | | | | | | | |
| Total Full I | Functional Cost | | | | | \$269,381 | | \$269,381 |

Date Printed: 7/1/2019

Building Depreciation Schedule 1.6.46

Detail Allocations - RV1078 Riverside County Innovation Center

| | Allocation | Allocation | | | Department | | |
|--|------------|------------|----------------|---------------|-------------|----------------|-------------|
| Department | Units | Percent | 1st Allocation | Direct Billed | Allocation | 2nd Allocation | Total |
| 11301- Human Resources | 10,191 | 7.093% | \$91,207 | - | \$91,207 | - | \$91,207 |
| 45960-11310- Liability Insurance | 1,780 | 1.239% | \$15,931 | - | \$15,931 | - | \$15,931 |
| 47000-11318- Temporary Assistance | 6,295 | 4.381% | \$56,339 | - | \$56,339 | - | \$56,339 |
| 45800-11320- Exclusive Provider Option | 6,275 | 4.367% | \$56,160 | - | \$56,160 | - | \$56,160 |
| 45500-74001- Information Technology | 111,036 | 77.282% | \$993,744 | - | \$993,744 | | \$993,744 |
| 00- All Other | 8,099 | 5.637% | \$72,484 | - | \$72,484 | | \$72,484 |
| Subtotals | 143,676 | 100.000% | \$1,285,864 | | \$1,285,864 | | \$1,285,864 |
| Direct Billed | | | | | | | |
| Total Full Functional Cost | | | | | \$1,285,864 | | \$1,285,864 |



Date Printed: 7/1/2019

Building Depreciation Schedule 1.6.47

Detail Allocations - SJ1403 San Jacinto Valley Animal Shelter Bldg. A

| Department | Allocation Units | Allocation Percent | 1st Allocation | Direct Billed | Department Allocation | 2nd Allocation | Total |
|---------------------------------------|---------------------|-----------------------|----------------|---------------|--------------------------|----------------|-----------|
| Department 31401- Code Enforcement | 3,677 | 18.516% | \$27,538 | - | \$27,538 | | \$27,538 |
| 42006- Animal Control Services | 11,624 | 58.536% | \$87,055 | - | \$87,055 | (\$0) | \$87,055 |
| 47210-72003- EDA-Maintenance Services | 125 | 0.629% | \$936 | - | \$936 | (\$0) | \$936 |
| 00- All Other | 4,432 | 22.318% | \$33,192 | - | \$33,192 | (\$0) | \$33,192 |
| Subtotals | 19,858 | 100.000% | \$148,721 | | \$148,721 | (\$0) | \$148,721 |
| Direct Billed | | | | | | | , |
| Total Full Functional Cost | | | | | \$148,721 | | \$148,721 |



Date Printed: 7/1/2019

Building Depreciation Schedule 1.6.48

Detail Allocations - TM1501-1503 Temecula CAC

| | Allocation | Allocation | | | Department | | |
|--|------------|------------|----------------|---------------|------------|----------------|----------|
| Department | Units | Percent | 1st Allocation | Direct Billed | Allocation | 2nd Allocation | Total |
| 12001- Assessor | 6,016 | 16.805% | \$15,128 | - | \$15,128 | - | \$15,128 |
| 26002- Probation | 3,406 | 9.514% | \$8,565 | - | \$8,565 | - | \$8,565 |
| 41002- RUHS- Behavioral Health Treatment | 4,499 | 12.568% | \$11,313 | - | \$11,313 | - | \$11,313 |
| 42001- RUHS- Public Health | 6,685 | 18.674% | \$16,810 | - | \$16,810 | - | \$16,810 |
| 47210-72003- EDA-Maintenance Services | 2,537 | 7.087% | \$6,380 | - | \$6,380 | - | \$6,380 |
| 45500-74001- Information Technology | 614 | 1.715% | \$1,544 | - | \$1,544 | - | \$1,544 |
| 00- All Other | 12,041 | 33.636% | \$30,279 | - | \$30,279 | - | \$30,279 |
| Subtotals | 35,798 | 100.000% | \$90,019 | | \$90,019 | | \$90,019 |
| Direct Billed | | | | | | | |
| Total Full Functional Cost | | | | | \$90,019 | | \$90,019 |

Allocation Basis: Square Footage Per Department



Date Printed: 7/1/2019

Building Depreciation Schedule 1.6.49

Detail Allocations - TR5309 Thermal Central Plant

| | Allocation | Allocation | | | Department | | |
|---------------------------------------|------------|------------|----------------|---------------|------------|----------------|----------|
| Department | Units | Percent | 1st Allocation | Direct Billed | Allocation | 2nd Allocation | Total |
| 25003- Sheriff Patrol | 96,457 | 99.839% | \$24,558 | - | \$24,558 | - | \$24,558 |
| 47210-72003- EDA-Maintenance Services | 156 | 0.161% | \$40 | - | \$40 | - | \$40 |
| Subtotals | 96,613 | 100.000% | \$24,598 | | \$24,598 | | \$24,598 |
| Direct Billed | | | | | | | |
| Total Full Functional Cost | | | | | \$24,598 | | \$24,598 |

Allocation Basis: Square Footage Per Department for TR5307, TR5308 and TR5309



Date Printed: 7/1/2019

Building Depreciation Schedule 1.7

Summary of Allocated Costs

| Department | Total | Bldgs Direct | BA101 Banning CAC | BA170 Banning CAC West | BL301 Blythe Sheriff Station/Jail | BL316 Blythe CAC B | BL317 Blythe CAC C |
|--|-------------|--------------|----------------------|------------------------------|---|-----------------------|-----------------------|
| 11001- County Executive Office | \$126,847 | - | - | - | - | - | - |
| 13001- Auditor-Controller | \$78,272 | - | - | - | - | - | - |
| 13002- Audits and Specialized Accounting | \$125 | - | - | - | - | - | - |
| 13003- Payroll | \$19,032 | - | - | - | - | - | - |
| 15001- County Counsel | \$277,997 | \$1,971 | - | - | - | - | - |
| 11301- Human Resources | \$253,257 | - | - | - | - | - | - |
| 72001- EDA FM - Admin | \$23,556 | \$17,671 | - | - | - | - | - |
| 72007- EDA Parking | \$764,512 | \$764,512 | - | - | - | - | - |
| Subtotal for CSD | \$1,543,598 | \$784,154 | - | - | - | - | - |
| 10001- Board of Supervisors | \$268,598 | \$7,737 | - | - | - | - | \$2,615 |
| 10002- Assessment Appeals Board | \$75 | - | - | - | - | - | - |
| 11044- Grand Jury Admin | \$42,110 | - | - | - | - | - | - |
| 45960-11310- Liability Insurance | \$15,931 | - | - | - | - | - | - |
| 47000-11318- Temporary Assistance | \$56,339 | - | - | - | - | - | - |
| 45800-11320- Exclusive Provider Option | \$56,160 | - | - | - | - | - | - |
| 12001- Assessor | \$310,035 | \$157,174 | - | - | - | - | - |
| 12002- County Clerk-Recorder | \$203,133 | \$54,937 | - | - | - | - | \$7,012 |
| 33600-12004- CREST | \$380 | - | - | - | - | - | - |
| 14001- Treasurer-Tax Collector | \$9,281 | - | - | - | - | - | - |
| 17001- Registrar of Voters | \$83,636 | - | - | - | - | - | - |
| 21100-19001- AgencyAdministration | \$1,001 | - | - | - | - | - | - |
| 21350-19002- HUD-CDBG Home Grants | \$261 | - | - | - | - | - | - |

Date Printed: 7/1/2019

Building Depreciation Schedule 1.7

| Department | Total | Bldgs Direct | BA101 Banning CAC | BA170 Banning CAC West | BL301 Blythe Sheriff Station/Jail | BL316 Blythe CAC B | BL317 Blythe CAC C |
|---|-------------|--------------|----------------------|------------------------------|---|-----------------------|-----------------------|
| 21550-19003- Workforce Development | \$892 | - | - | - | - | - | - |
| 21200-19007- EDA/County Free Library | \$66,314 | - | - | - | - | - | - |
| 22100-19107- County Airports | \$459 | - | - | - | - | - | - |
| 22200-19201- Fair And National Date Fest | \$147,844 | \$137,085 | - | - | - | - | - |
| 20001- Emergency Management | \$40,582 | - | - | - | - | - | - |
| 22001- District Attorney | \$2,511,277 | \$40,844 | \$2,839 | - | - | \$28,495 | - |
| 23001- Riv Co Dep of Child Supt Svcs | \$117,470 | - | - | - | - | - | \$6,146 |
| 24001- Public Defender | \$220,027 | \$16,031 | \$626 | - | - | \$17,137 | - |
| 25001- Sheriff Administration | \$6,752 | - | - | - | - | - | - |
| 25002- Sheriff Support | \$101,981 | - | - | - | - | - | - |
| 25003- Sheriff Patrol | \$2,382,919 | \$2,267,304 | - | \$4,499 | \$51,514 | - | - |
| 25004- Sheriff Corrections | \$5,331,926 | \$3,536,419 | - | - | \$24,243 | - | - |
| 25005- Sheriff Court Services | \$6,151 | - | - | - | - | - | - |
| 25006- CAC Security | \$3,932 | - | - | - | - | - | - |
| 25007- Ben Clark Training Center | \$192,661 | \$192,661 | - | - | - | - | - |
| 25010- Sheriff Coroner | \$109,185 | \$3,875 | - | - | - | - | - |
| 25011- Sheriff -Public Administrator | \$26,329 | - | - | - | - | - | - |
| 26001- Juvenile Hall | \$1,138,550 | \$451,206 | - | - | - | - | - |
| 26002- Probation | \$168,944 | \$95,624 | \$3,132 | - | - | \$32,559 | - |
| 26007- Administration & Support | \$782,431 | \$517,660 | - | - | - | - | - |
| 27002- Fire Protection | \$1,279,630 | \$1,267,908 | - | - | - | - | - |
| 28001- Agricultural Commisioner | \$11,526 | \$889 | - | - | - | - | \$10,276 |
| 20200-31002- TLMA Administrative Services | \$710 | - | - | - | - | - | - |



Date Printed: 7/1/2019

Building Depreciation Schedule 1.7

| Department | Total | Bldgs Direct | BA101 Banning CAC | BA170 Banning CAC West | BL301 Blythe Sheriff Station/Jail | BL316 Blythe CAC B | BL317 Blythe CAC C |
|--|-------------|--------------|----------------------|------------------------------|---|-----------------------|-----------------------|
| 20200-31003- Consolidated Counter Services | \$2,079 | - | - | - | - | - | - |
| 20250-31101- Building & Safety | \$336 | - | - | - | - | - | - |
| 31201- Planning | \$347 | - | - | - | - | - | - |
| 20000-31301- Transportation | \$43,657 | \$43,200 | - | - | - | - | - |
| 31302- Surveyor | \$184 | - | - | - | - | - | - |
| 31401- Code Enforcement | \$27,663 | - | - | - | - | - | - |
| 41002- RUHS- Behavioral Health Treatment | \$1,022,749 | \$842,740 | - | - | - | - | - |
| 42001- RUHS- Public Health | \$224,695 | - | - | - | - | - | - |
| 42004- Environmental Health | \$67,308 | - | - | - | - | - | \$4,859 |
| 42006- Animal Control Services | \$1,094,699 | \$1,007,644 | - | - | - | - | - |
| 40050-43001- RUHS - Medical Center | \$135,527 | - | - | - | - | - | - |
| 43006- RUHS - Community Health Clinics | \$122,389 | - | - | - | - | - | - |
| 51001- DPSS Administration | \$471,537 | \$346,860 | - | - | - | - | - |
| 21050-52002- DCA-Local Initiative Program | \$365 | - | - | - | - | - | \$365 |
| 54001- Veterans Services | \$13,164 | \$13,164 | - | - | - | - | - |
| 63001- Cooperative Extension | \$8,806 | - | - | - | - | - | \$8,806 |
| 47200-72002- EDA-Custodial Services | \$12,321 | \$10,223 | - | - | - | - | \$963 |
| 47210-72003- EDA-Maintenance Services | \$51,689 | \$1,838 | - | - | - | - | \$4,403 |
| 47220-72004- EDA-Real Estate | \$1,200,491 | - | - | - | - | - | - |
| 45700-73004- Supply Services | \$93,413 | \$84,774 | - | - | - | - | - |
| 45300-73005- Fleet Services | \$380,794 | \$376,542 | - | - | - | - | - |
| 45500-74001- Information Technology | \$1,014,802 | - | - | - | - | - | - |
| 45520-74006- RCIT Communications Solutions | \$102,311 | - | - | - | - | - | - |

Date Printed: 7/1/2019

Building Depreciation Schedule 1.7

| | | | BA101 | BA170 Banning CAC | BL301 Blythe Sheriff | BL316 Blythe | BL317 Blythe |
|--|---------------|--------------|-------------|----------------------|-------------------------|--------------|--------------|
| Department | Total | Bldgs Direct | Banning CAC | West | Station/Jail | CAC B | CAC C |
| 22570-74009- RCIT Geographical Info System | \$10 | - | - | - | - | - | - |
| 900101-915301- Various CSAs | \$25,221 | \$24,812 | - | - | - | - | - |
| 00- All Other | \$3,466,538 | - | \$16,825 | \$5,598 | - | \$7,483 | \$28,327 |
| 2nd Alloc Remains | \$0 | - | - | - | - | - | - |
| Totals | \$26,822,120 | \$12,283,305 | \$23,421 | \$10,097 | \$75,757 | \$85,674 | \$73,772 |
| Direct Billed | - | | | | | | |
| Total Full Functional Cost | \$26,822,120 | \$12,283,305 | \$23,421 | \$10,097 | \$75,757 | \$85,674 | \$73,772 |
| Less Direct Billed | - | | | | | | |
| Less CSD Amounts | (\$1,543,598) | (\$784,154) | - | - | - | - | - |
| | \$25,278,522 | \$11,499,151 | \$23,421 | \$10,097 | \$75,757 | \$85,674 | \$73,772 |
| Total Receiving Department Allocation | | | | | | | |

Date Printed: 7/1/2019

Building Depreciation Schedule 1.7

| Department | Total | CB3108 Hadley's Warehouse | CR403 Corona CAC | Hot Springs Fam Care Center | | HM618 Hemet Service Center | Date Festival Maintenance/L ivestock |
|--|-------------|---------------------------------|---------------------|-----------------------------------|---|-------------------------------|--|
| 11001- County Executive Office | \$126,847 | | | | - | - | - |
| 13001- Auditor-Controller | \$78,272 | | | | | - | - |
| 13002- Audits and Specialized Accounting | \$125 | | | | | - | - |
| 13003- Payroll | \$19,032 | | | | | - | - |
| 15001- County Counsel | \$277,997 | | | | | - | - |
| 11301- Human Resources | \$253,257 | | | | | - | - |
| 72001- EDA FM - Admin | \$23,556 | | | | | - | - |
| 72007- EDA Parking | \$764,512 | | | | | - | - |
| Subtotal for CSD | \$1,543,598 | | | | | - | - |
| | | | | | | | |
| 10001- Board of Supervisors | \$268,598 | • | | • | - | - | - |
| 10002- Assessment Appeals Board | \$75 | | | • | - | - | - |
| 11044- Grand Jury Admin | \$42,110 | | | • | - | - | - |
| 45960-11310- Liability Insurance | \$15,931 | | | | | - | - |
| 47000-11318- Temporary Assistance | \$56,339 | | | | | - | - |
| 45800-11320- Exclusive Provider Option | \$56,160 | | | | | - | - |
| 12001- Assessor | \$310,035 | | | | | - | - |
| 12002- County Clerk-Recorder | \$203,133 | | | • | - | - | ÷ |
| 33600-12004- CREST | \$380 | | | | - | - | - |
| 14001- Treasurer-Tax Collector | \$9,281 | | | | | - | - |
| 17001- Registrar of Voters | \$83,636 | | | | - | - | - |
| 21100-19001- AgencyAdministration | \$1,001 | | | | | - | - |
| 21350-19002- HUD-CDBG Home Grants | \$261 | | | | | - | - |

Date Printed: 7/1/2019

Building Depreciation Schedule 1.7

| Department | Total | CB3108 Hadley's Warehouse | CR403 Corona CAC | Hot Springs Fam Care Center | HM603 Hemet CAC | HM618 Hemet Service Center | Date Festival Maintenance/L ivestock |
|---|-------------|---------------------------------|---------------------|-----------------------------------|--------------------|-------------------------------|--|
| 21550-19003- Workforce Development | \$892 | - | - | , | - | - | - |
| 21200-19007- EDA/County Free Library | \$66,314 | - | - | | | - | - |
| 22100-19107- County Airports | \$459 | - | - | | | - | - |
| 22200-19201- Fair And National Date Fest | \$147,844 | - | - | | | - | \$10,381 |
| 20001- Emergency Management | \$40,582 | - | - | | | - | - |
| 22001- District Attorney | \$2,511,277 | \$5,540 | - | • | | - | - |
| 23001- Riv Co Dep of Child Supt Svcs | \$117,470 | - | | , | - | - | - |
| 24001- Public Defender | \$220,027 | - | \$17 | • | | - | - |
| 25001- Sheriff Administration | \$6,752 | - | | • | | - | - |
| 25002- Sheriff Support | \$101,981 | - | | • | | - | - |
| 25003- Sheriff Patrol | \$2,382,919 | - | | • | | - | - |
| 25004- Sheriff Corrections | \$5,331,926 | - | - | | | - | - |
| 25005- Sheriff Court Services | \$6,151 | - | \$96 | , | - | - | - |
| 25006- CAC Security | \$3,932 | - | | • | | - | - |
| 25007- Ben Clark Training Center | \$192,661 | - | | , | - | - | - |
| 25010- Sheriff Coroner | \$109,185 | - | | , | - | - | - |
| 25011- Sheriff -Public Administrator | \$26,329 | - | | | | - | - |
| 26001- Juvenile Hall | \$1,138,550 | - | | | | - | - |
| 26002- Probation | \$168,944 | - | \$767 | | | - | - |
| 26007- Administration & Support | \$782,431 | - | | , | - | - | - |
| 27002- Fire Protection | \$1,279,630 | - | | | | - | - |
| 28001- Agricultural Commisioner | \$11,526 | - | - | • | | - | - |
| 20200-31002- TLMA Administrative Services | \$710 | - | - | | | - | - |

Date Printed: 7/1/2019

Building Depreciation Schedule 1.7

| Summary of Allocated Costs (continued) | Ī | | | | | | |
|--|-------------|--------------------|--------------|-------------------------|-------------|----------------|--------------------------------|
| | | CB3108 Hadley's | CR403 Corona | Hot Springs Fam Care | HM603 Hemet | HM618 Hemet | Date Festival Maintenance/L |
| Department | Total | Warehouse | CAC | Center | CAC | Service Center | ivestock |
| 20200-31003- Consolidated Counter Services | \$2,079 | | | - | - | - | - |
| 20250-31101- Building & Safety | \$336 | | | - | - | - | - |
| 31201- Planning | \$347 | | | - | - | - | - |
| 20000-31301- Transportation | \$43,657 | | | - | - | - | - |
| 31302- Surveyor | \$184 | | | - | - | - | - |
| 31401- Code Enforcement | \$27,663 | | | - | - | - | - |
| 41002- RUHS- Behavioral Health Treatment | \$1,022,749 | | | \$103,508 | - | - | - |
| 42001- RUHS- Public Health | \$224,695 | | - \$83 | \$35,607 | - | - | - |
| 42004- Environmental Health | \$67,308 | | | - | - | - | - |
| 42006- Animal Control Services | \$1,094,699 | | | - | - | - | - |
| 40050-43001- RUHS - Medical Center | \$135,527 | | | - | - | - | - |
| 43006- RUHS - Community Health Clinics | \$122,389 | | \$872 | - | \$4,078 | - | - |
| 51001- DPSS Administration | \$471,537 | | | - | - | - | - |
| 21050-52002- DCA-Local Initiative Program | \$365 | | | - | - | - | - |
| 54001- Veterans Services | \$13,164 | | | - | - | - | - |
| 63001- Cooperative Extension | \$8,806 | | | - | - | - | - |
| 47200-72002- EDA-Custodial Services | \$12,321 | | | - | - | - | \$1,135 |
| 47210-72003- EDA-Maintenance Services | \$51,689 | | | - | - | - | \$2,376 |
| 47220-72004- EDA-Real Estate | \$1,200,491 | | | - | - | \$55,323 | - |
| 45700-73004- Supply Services | \$93,413 | \$8,639 | - | - | - | - | - |
| 45300-73005- Fleet Services | \$380,794 | | | - | - | - | - |
| 45500-74001- Information Technology | \$1,014,802 | | | - | - | - | - |
| 45520-74006- RCIT Communications Solutions | \$102,311 | | | - | - | - | - |

Date Printed: 7/1/2019

Building Depreciation Schedule 1.7

| Department | Total | CB3108 Hadley's Warehouse | CR403 Corona CAC | Hot Springs Fam Care Center | HM603 Hemet CAC | HM618 Hemet Service Center | Date Festival Maintenance/L ivestock |
|--|---------------|---------------------------------|---------------------|-----------------------------------|--------------------|-------------------------------|--|
| 22570-74009- RCIT Geographical Info System | \$10 | - | - | - | - | - | - |
| 900101-915301- Various CSAs | \$25,221 | - | - | - | - | - | - |
| 00- All Other | \$3,466,538 | \$27,542 | \$6,980 | \$60,035 | - | \$736 | \$293 |
| 2nd Alloc Remains | \$0 | - | - | - | - | - | - |
| Totals | \$26,822,120 | \$41,721 | \$8,815 | \$199,150 | \$4,078 | \$56,059 | \$14,185 |
| Direct Billed | - | | | • | • | | • |
| Total Full Functional Cost | \$26,822,120 | \$41,721 | \$8,815 | \$199,150 | \$4,078 | \$56,059 | \$14,185 |
| Less Direct Billed | - | | | | | | |
| Less CSD Amounts | (\$1,543,598) | - | - | - | - | - | - |
| | \$25,278,522 | \$41,721 | \$8,815 | \$199,150 | \$4,078 | \$56,059 | \$14,185 |
| Total Receiving Department Allocation | | | | | | | |



Date Printed: 7/1/2019

Building Depreciation Schedule 1.7

| Summary of Anocated Costs (Continued) | | 1 | | | | | |
|--|-------------|------------------------------|------------------------------|-------------------------------|-------------------------------|--------------------------|-----------------------------|
| Department | Total | IN710 82695 Carreon Drive | IN717 Indio Health Clinic | IN 720 Indio Central Plant | IN 735 44199 Monroe Street | IN738 Vanir Arabia #1 | IN781 Indio Law Building |
| 11001- County Executive Office | \$126,847 | - | - | - | - | - | - |
| 13001- Auditor-Controller | \$78,272 | - | - | | · - | - | - |
| 13002- Audits and Specialized Accounting | \$125 | - | - | - | | - | - |
| 13003- Payroll | \$19,032 | - | - | - | | - | - |
| 15001- County Counsel | \$277,997 | - | - | - | | - | \$11,255 |
| 11301- Human Resources | \$253,257 | - | - | - | | - | - |
| 72001- EDA FM - Admin | \$23,556 | - | - | - | | - | - |
| 72007- EDA Parking | \$764,512 | - | - | - | | - | - |
| Subtotal for CSD | \$1,543,598 | - | - | - | - | - | \$11,255 |
| | | l | | | | | |
| 10001- Board of Supervisors | \$268,598 | - | - | - | - | - | - |
| 10002- Assessment Appeals Board | \$75 | - | - | - | - | - | - |
| 11044- Grand Jury Admin | \$42,110 | - | - | - | | - | - |
| 45960-11310- Liability Insurance | \$15,931 | - | - | - | | - | - |
| 47000-11318- Temporary Assistance | \$56,339 | - | - | | · - | - | - |
| 45800-11320- Exclusive Provider Option | \$56,160 | - | - | - | | - | - |
| 12001- Assessor | \$310,035 | - | - | | · - | - | - |
| 12002- County Clerk-Recorder | \$203,133 | - | - | - | | - | - |
| 33600-12004- CREST | \$380 | - | - | | · - | - | - |
| 14001- Treasurer-Tax Collector | \$9,281 | - | - | - | | - | - |
| 17001- Registrar of Voters | \$83,636 | - | - | - | | - | - |
| 21100-19001- AgencyAdministration | \$1,001 | - | - | - | | - | - |
| 21350-19002- HUD-CDBG Home Grants | \$261 | - | - | - | · - | - | - |
| | | | | | | | |

Date Printed: 7/1/2019

Building Depreciation Schedule 1.7

| Department | Total | IN710 82695 Carreon Drive | IN717 Indio Health Clinic | IN 720 Indio Central Plant | IN 735 44199 Monroe Street | IN738 Vanir Arabia #1 | IN781 Indio Law Building |
|---|-------------|------------------------------|------------------------------|-------------------------------|-------------------------------|--------------------------|-----------------------------|
| 21550-19003- Workforce Development | \$892 | - | - | | - | - | |
| 21200-19007- EDA/County Free Library | \$66,314 | - | - | - | | - | - |
| 22100-19107- County Airports | \$459 | - | - | - | | - | - |
| 22200-19201- Fair And National Date Fest | \$147,844 | - | - | - | - | - | - |
| 20001- Emergency Management | \$40,582 | \$40,582 | - | - | | - | - |
| 22001- District Attorney | \$2,511,277 | - | - | - | - | - | \$387,073 |
| 23001- Riv Co Dep of Child Supt Svcs | \$117,470 | - | - | - | - | \$111,324 | - |
| 24001- Public Defender | \$220,027 | - | - | - | · - | - | \$186,217 |
| 25001- Sheriff Administration | \$6,752 | - | - | - | - | - | - |
| 25002- Sheriff Support | \$101,981 | - | - | - | - | - | - |
| 25003- Sheriff Patrol | \$2,382,919 | - | - | - | - | - | - |
| 25004- Sheriff Corrections | \$5,331,926 | - | - | | · - | - | - |
| 25005- Sheriff Court Services | \$6,151 | - | - | - | - | - | - |
| 25006- CAC Security | \$3,932 | - | - | | · - | - | - |
| 25007- Ben Clark Training Center | \$192,661 | - | - | - | - | - | - |
| 25010- Sheriff Coroner | \$109,185 | - | - | - | - | - | - |
| 25011- Sheriff -Public Administrator | \$26,329 | - | - | - | · - | - | - |
| 26001- Juvenile Hall | \$1,138,550 | - | - | - | - | - | - |
| 26002- Probation | \$168,944 | - | - | - | - | - | - |
| 26007- Administration & Support | \$782,431 | - | - | - | - | - | - |
| 27002- Fire Protection | \$1,279,630 | \$11,181 | - | - | - | - | - |
| 28001- Agricultural Commisioner | \$11,526 | - | - | - | · - | - | - |
| 20200-31002- TLMA Administrative Services | \$710 | - | - | - | | - | - |

Date Printed: 7/1/2019

Building Depreciation Schedule 1.7

| , | | | | | | | |
|--|-------------|------------------------------|------------------------------|-------------------------------|-------------------------------|--------------------------|-----------------------------|
| Department | Total | IN710 82695 Carreon Drive | IN717 Indio Health Clinic | IN 720 Indio Central Plant | IN 735 44199 Monroe Street | IN738 Vanir Arabia #1 | IN781 Indio Law Building |
| 20200-31003- Consolidated Counter Services | \$2,079 | | - | - | - | - Alabia #1 | - Law Building |
| 20250-31101- Building & Safety | \$336 | - | - | - | - | - | - |
| 31201- Planning | \$347 | - | - | - | - | - | - |
| 20000-31301- Transportation | \$43,657 | - | - | - | - | - | - |
| 31302- Surveyor | \$184 | - | - | - | - | - | - |
| 31401- Code Enforcement | \$27,663 | - | - | - | - | - | - |
| 41002- RUHS- Behavioral Health Treatment | \$1,022,749 | - | - | \$8,336 | - | - | - |
| 42001- RUHS- Public Health | \$224,695 | - | \$26,489 | \$4,005 | - | - | - |
| 42004- Environmental Health | \$67,308 | - | - | - | - | \$34,253 | - |
| 42006- Animal Control Services | \$1,094,699 | - | - | - | - | - | - |
| 40050-43001- RUHS - Medical Center | \$135,527 | - | - | - | - | - | - |
| 43006- RUHS - Community Health Clinics | \$122,389 | - | \$24,503 | \$3,705 | - | - | - |
| 51001- DPSS Administration | \$471,537 | - | - | - | - | - | - |
| 21050-52002- DCA-Local Initiative Program | \$365 | - | - | - | - | - | - |
| 54001- Veterans Services | \$13,164 | - | - | - | - | - | - |
| 63001- Cooperative Extension | \$8,806 | - | - | - | - | - | - |
| 47200-72002- EDA-Custodial Services | \$12,321 | - | - | - | - | - | - |
| 47210-72003- EDA-Maintenance Services | \$51,689 | - | - | \$149 | - | - | - |
| 47220-72004- EDA-Real Estate | \$1,200,491 | - | - | - | \$281,516 | - | - |
| 45700-73004- Supply Services | \$93,413 | - | - | - | - | - | - |
| 45300-73005- Fleet Services | \$380,794 | - | - | - | - | - | - |
| 45500-74001- Information Technology | \$1,014,802 | \$19,002 | - | - | - | - | - |
| 45520-74006- RCIT Communications Solutions | \$102,311 | \$22,219 | - | - | - | - | - |

Date Printed: 7/1/2019

Building Depreciation Schedule 1.7

| Department | Total | IN710 82695 Carreon Drive | IN717 Indio Health Clinic | IN 720 Indio Central Plant | IN 735 44199 Monroe Street | IN738 Vanir Arabia #1 | IN781 Indio Law Building |
|--|---------------|------------------------------|------------------------------|-------------------------------|-------------------------------|--------------------------|-----------------------------|
| 22570-74009- RCIT Geographical Info System | \$10 | - | - | - | - | - | - |
| 900101-915301- Various CSAs | \$25,221 | - | - | - | - | - | - |
| 00- All Other | \$3,466,538 | \$29,594 | \$12,009 | \$1,816 | \$43,688 | - | \$156,859 |
| 2nd Alloc Remains | \$0 | - | - | - | - | - | - |
| Totals | \$26,822,120 | \$122,578 | \$63,002 | \$18,010 | \$325,204 | \$145,577 | \$741,404 |
| Direct Billed | - | | | | | | |
| Total Full Functional Cost | \$26,822,120 | \$122,578 | \$63,002 | \$18,010 | \$325,204 | \$145,577 | \$741,404 |
| Less Direct Billed | - | | | | | | |
| Less CSD Amounts | (\$1,543,598) | - | - | - | - | - | (\$11,255) |
| Total Receiving Department Allocation | \$25,278,522 | \$122,578 | \$63,002 | \$18,010 | \$325,204 | \$145,577 | \$730,149 |



Date Printed: 7/1/2019

Building Depreciation Schedule 1.7

| Department | Total | JV5904 Rubidoux Clinic | ME2004 Mecca Clinic | ME2007 Mecca Library and Sheriff Station | , | MU1307 SWJC Plant | PR 808 Perris Coroner |
|--|-------------|------------------------------|------------------------|--|---|----------------------|--------------------------|
| 11001- County Executive Office | \$126,847 | | | - | - | - | - |
| 13001- Auditor-Controller | \$78,272 | | | - | - | - | - |
| 13002- Audits and Specialized Accounting | \$125 | | | - | - | - | - |
| 13003- Payroll | \$19,032 | | | - | - | - | - |
| 15001- County Counsel | \$277,997 | | | - | - | - | - |
| 11301- Human Resources | \$253,257 | | | - | - | - | - |
| 72001- EDA FM - Admin | \$23,556 | | | - | - | - | - |
| 72007- EDA Parking | \$764,512 | | | - | - | - | - |
| Subtotal for CSD | \$1,543,598 | | | - | - | - | - |
| 10001- Board of Supervisors | \$268,598 | | | \$1,142 | - | - | - |
| 10002- Assessment Appeals Board | \$75 | | | - | - | - | - |
| 11044- Grand Jury Admin | \$42,110 | | | - | - | - | - |
| 45960-11310- Liability Insurance | \$15,931 | | | - | - | - | - |
| 47000-11318- Temporary Assistance | \$56,339 | | | - | - | - | - |
| 45800-11320- Exclusive Provider Option | \$56,160 | | | - | - | - | - |
| 12001- Assessor | \$310,035 | | | - | - | - | - |
| 12002- County Clerk-Recorder | \$203,133 | | | - | - | - | - |
| 33600-12004- CREST | \$380 | | | - | - | - | - |
| 14001- Treasurer-Tax Collector | \$9,281 | | | - | - | - | - |
| 17001- Registrar of Voters | \$83,636 | | | - | - | - | - |
| 21100-19001- AgencyAdministration | \$1,001 | | | - | - | - | - |
| 21350-19002- HUD-CDBG Home Grants | \$261 | | | - | - | - | - |



Date Printed: 7/1/2019

Building Depreciation Schedule 1.7

| Department | Total | JV5904 Rubidoux Clinic | ME2004 Mecca Clinic | ME2007 Mecca Library and Sheriff Station | , | MU1307 SWJC Plant | PR 808 Perris Coroner |
|---|-------------|------------------------------|------------------------|--|-------------|----------------------|--------------------------|
| 21550-19003- Workforce Development | \$892 | | | - | - | - | - |
| 21200-19007- EDA/County Free Library | \$66,314 | | | \$50,432 | - | - | - |
| 22100-19107- County Airports | \$459 | | | - | - | - | - |
| 22200-19201- Fair And National Date Fest | \$147,844 | | | - | - | - | - |
| 20001- Emergency Management | \$40,582 | | | - | - | - | - |
| 22001- District Attorney | \$2,511,277 | | | - | - | - | - |
| 23001- Riv Co Dep of Child Supt Svcs | \$117,470 | | | - | - | - | - |
| 24001- Public Defender | \$220,027 | | | - | - | - | - |
| 25001- Sheriff Administration | \$6,752 | | | - | - | - | - |
| 25002- Sheriff Support | \$101,981 | | | - | - | - | - |
| 25003- Sheriff Patrol | \$2,382,919 | | | \$34,389 | - | - | - |
| 25004- Sheriff Corrections | \$5,331,926 | | | - | \$1,683,625 | \$86,720 | - |
| 25005- Sheriff Court Services | \$6,151 | | | - | - | - | - |
| 25006- CAC Security | \$3,932 | | | - | - | - | - |
| 25007- Ben Clark Training Center | \$192,661 | | | - | - | - | - |
| 25010- Sheriff Coroner | \$109,185 | | | - | - | - | \$105,310 |
| 25011- Sheriff -Public Administrator | \$26,329 | | | - | - | - | \$26,329 |
| 26001- Juvenile Hall | \$1,138,550 | | | - | \$665,653 | \$21,691 | - |
| 26002- Probation | \$168,944 | | | - | - | - | - |
| 26007- Administration & Support | \$782,431 | | | - | - | - | - |
| 27002- Fire Protection | \$1,279,630 | | | - | - | - | - |
| 28001- Agricultural Commisioner | \$11,526 | | | - | - | - | - |
| 20200-31002- TLMA Administrative Services | \$710 | | | - | - | - | - |

Date Printed: 7/1/2019

Building Depreciation Schedule 1.7

| Department | Total | JV5904 Rubidoux Clinic | ME2004 Mecca Clinic | ME2007 Mecca Library and Sheriff Station | | MU1307 SWJC Plant | PR 808 Perris Coroner |
|--|-------------|------------------------------|------------------------|--|---------|----------------------|--------------------------|
| 20200-31003- Consolidated Counter Services | \$2,079 | | | - | - | - | - |
| 20250-31101- Building & Safety | \$336 | | | - | - | - | - |
| 31201- Planning | \$347 | | | - | - | - | - |
| 20000-31301- Transportation | \$43,657 | | | - | - | - | - |
| 31302- Surveyor | \$184 | | | - | - | - | - |
| 31401- Code Enforcement | \$27,663 | | | - | - | - | - |
| 41002- RUHS- Behavioral Health Treatment | \$1,022,749 | | | - | - | - | - |
| 42001- RUHS- Public Health | \$224,695 | | | - | - | - | - |
| 42004- Environmental Health | \$67,308 | | | - | - | - | - |
| 42006- Animal Control Services | \$1,094,699 | | | - | - | - | - |
| 40050-43001- RUHS - Medical Center | \$135,527 | | | - | - | - | - |
| 43006- RUHS - Community Health Clinics | \$122,389 | | | - | - | - | - |
| 51001- DPSS Administration | \$471,537 | | | - | - | - | - |
| 21050-52002- DCA-Local Initiative Program | \$365 | | | - | - | - | - |
| 54001- Veterans Services | \$13,164 | | | - | - | - | - |
| 63001- Cooperative Extension | \$8,806 | | | - | - | - | - |
| 47200-72002- EDA-Custodial Services | \$12,321 | | | - | - | - | - |
| 47210-72003- EDA-Maintenance Services | \$51,689 | | | - | \$6,562 | \$255 | - |
| 47220-72004- EDA-Real Estate | \$1,200,491 | \$113,989 | 9 \$79,320 | - | - | - | - |
| 45700-73004- Supply Services | \$93,413 | | | - | - | - | - |
| 45300-73005- Fleet Services | \$380,794 | | | - | \$3,165 | \$747 | - |
| 45500-74001- Information Technology | \$1,014,802 | | | - | - | - | - |
| 45520-74006- RCIT Communications Solutions | \$102,311 | | | - | - | - | - |



Date Printed: 7/1/2019

Building Depreciation Schedule 1.7

| Department | Total | JV5904 Rubidoux Clinic | ME2004 Mecca Clinic | ME2007 Mecca Library and Sheriff Station | MU1301- 1306, MU1311-1316 SWJC | MU1307 SWJC Plant | PR 808 Perris Coroner |
|--|---------------|------------------------------|------------------------|--|--------------------------------------|----------------------|--------------------------|
| 22570-74009- RCIT Geographical Info System | \$10 | - | - | - | - | - | - |
| 900101-915301- Various CSAs | \$25,221 | - | - | - | - | - | - |
| 00- All Other | \$3,466,538 | \$42,145 | \$56,176 | \$28,651 | - | - | - |
| 2nd Alloc Remains | \$0 | - | - | - | - | - | - |
| Totals | \$26,822,120 | \$156,134 | \$135,496 | \$114,614 | \$2,359,005 | \$109,413 | \$131,639 |
| Direct Billed | - | | * | | | | |
| Total Full Functional Cost | \$26,822,120 | \$156,134 | \$135,496 | \$114,614 | \$2,359,005 | \$109,413 | \$131,639 |
| Less Direct Billed | - | | | | | | |
| Less CSD Amounts | (\$1,543,598) | - | - | - | - | - | - |
| Total Receiving Department Allocation | \$25,278,522 | \$156,134 | \$135,496 | \$114,614 | \$2,359,005 | \$109,413 | \$131,639 |
| rotal Necelving Department Anocation | | | | | | | |

Date Printed: 7/1/2019

Building Depreciation Schedule 1.7

| Summary of Allocated Costs (continued) | | 1 | | | | | |
|--|-------------|------------------------|-------------------------------|---------------------------------------|----------------------------------|-------------------------|---|
| Department | Total | PR811 Perris Health | Valley Community Center | Riverside Historical Courthouse | Riverside Criminal Justice | RV 905 Riverside CAC | RV 908 911 Communicatio ns Center |
| 11001- County Executive Office | \$126,847 | - | - | | \$79 | | |
| 13001- Auditor-Controller | \$78,272 | - | - | - | - | \$78,272 | - |
| 13002- Audits and Specialized Accounting | \$125 | - | - | - | - | \$125 | - |
| 13003- Payroll | \$19,032 | - | - | - | - | \$19,032 | - |
| 15001- County Counsel | \$277,997 | - | - | - | - | - | - |
| 11301- Human Resources | \$253,257 | - | - | - | - | \$162,051 | - |
| 72001- EDA FM - Admin | \$23,556 | - | - | - | - | - | - |
| 72007- EDA Parking | \$764,512 | - | - | - | - | - | - |
| Subtotal for CSD | \$1,543,598 | - | - | - | \$79 | \$259,562 | - |
| | | ı | | | | | |
| 10001- Board of Supervisors | \$268,598 | - | - | - | - | - | - |
| 10002- Assessment Appeals Board | \$75 | - | - | - | - | \$75 | - |
| 11044- Grand Jury Admin | \$42,110 | - | - | - | - | - | - |
| 45960-11310- Liability Insurance | \$15,931 | - | - | - | - | - | - |
| 47000-11318- Temporary Assistance | \$56,339 | - | - | - | - | - | - |
| 45800-11320- Exclusive Provider Option | \$56,160 | - | - | - | - | - | - |
| 12001- Assessor | \$310,035 | - | - | - | - | \$137,733 | - |
| 12002- County Clerk-Recorder | \$203,133 | - | - | - | - | \$274 | - |
| 33600-12004- CREST | \$380 | - | - | - | - | \$380 | - |
| 14001- Treasurer-Tax Collector | \$9,281 | - | - | - | - | \$9,281 | - |
| 17001- Registrar of Voters | \$83,636 | - | - | - | - | - | - |
| 21100-19001- AgencyAdministration | \$1,001 | - | - | - | - | - | - |
| 21350-19002- HUD-CDBG Home Grants | \$261 | - | - | - | - | - | - |



Date Printed: 7/1/2019

Building Depreciation Schedule 1.7

| Summary of Allocated Costs (continued) | i | İ | | | | | |
|---|-------------|--------------|---------------------|-------------------------|-----------------------|---------------|----------------------------|
| | | PR811 Perris | Valley Community | Riverside Historical | Riverside Criminal | RV 905 | RV 908 911 Communicatio |
| Department | Total | Health | Center | Courthouse | Justice | Riverside CAC | ns Center |
| 21550-19003- Workforce Development | \$892 | - | - | - | - | - | - |
| 21200-19007- EDA/County Free Library | \$66,314 | - | - | - | - | - | - |
| 22100-19107- County Airports | \$459 | - | - | - | - | - | - |
| 22200-19201- Fair And National Date Fest | \$147,844 | - | - | - | - | - | - |
| 20001- Emergency Management | \$40,582 | - | - | - | - | - | - |
| 22001- District Attorney | \$2,511,277 | - | - | - | - | - | - |
| 23001- Riv Co Dep of Child Supt Svcs | \$117,470 | - | - | - | - | - | - |
| 24001- Public Defender | \$220,027 | - | - | - | - | - | - |
| 25001- Sheriff Administration | \$6,752 | - | - | - | \$6,752 | - | - |
| 25002- Sheriff Support | \$101,981 | - | - | - | \$6,774 | - | \$95,207 |
| 25003- Sheriff Patrol | \$2,382,919 | - | - | - | \$655 | - | - |
| 25004- Sheriff Corrections | \$5,331,926 | - | - | - | \$918 | - | - |
| 25005- Sheriff Court Services | \$6,151 | - | - | \$3,445 | \$2,610 | - | - |
| 25006- CAC Security | \$3,932 | - | - | - | - | \$40 | - |
| 25007- Ben Clark Training Center | \$192,661 | - | - | - | - | - | - |
| 25010- Sheriff Coroner | \$109,185 | - | - | - | - | - | - |
| 25011- Sheriff -Public Administrator | \$26,329 | - | - | - | - | - | - |
| 26001- Juvenile Hall | \$1,138,550 | - | - | - | - | - | - |
| 26002- Probation | \$168,944 | - | - | - | - | - | - |
| 26007- Administration & Support | \$782,431 | - | - | - | - | - | - |
| 27002- Fire Protection | \$1,279,630 | - | - | - | - | \$541 | - |
| 28001- Agricultural Commisioner | \$11,526 | - | - | - | - | \$361 | - |
| 20200-31002- TLMA Administrative Services | \$710 | - | - | - | - | \$710 | - |



Date Printed: 7/1/2019

Building Depreciation Schedule 1.7

| Department | Total | PR811 Perris Health | Valley Community Center | Riverside Historical Courthouse | Riverside Criminal Justice | RV 905 Riverside CAC | RV 908 911 Communicatio ns Center |
|--|-------------|------------------------|-------------------------------|---------------------------------------|----------------------------------|-------------------------|---|
| 20200-31003- Consolidated Counter Services | \$2,079 | - | - | - | | - \$94 | - |
| 20250-31101- Building & Safety | \$336 | - | - | - | | - \$336 | - |
| 31201- Planning | \$347 | - | - | - | | - \$347 | - |
| 20000-31301- Transportation | \$43,657 | - | - | - | | - \$457 | - |
| 31302- Surveyor | \$184 | - | - | - | | - \$184 | - |
| 31401- Code Enforcement | \$27,663 | - | - | - | | - \$125 | - |
| 41002- RUHS- Behavioral Health Treatment | \$1,022,749 | - | - | - | | | - |
| 42001- RUHS- Public Health | \$224,695 | \$51,504 | - | - | | | - |
| 42004- Environmental Health | \$67,308 | - | - | - | | | - |
| 42006- Animal Control Services | \$1,094,699 | - | - | - | | | - |
| 40050-43001- RUHS - Medical Center | \$135,527 | - | - | - | | | - |
| 43006- RUHS - Community Health Clinics | \$122,389 | \$59,267 | - | - | | | - |
| 51001- DPSS Administration | \$471,537 | - | \$46,729 | - | | | - |
| 21050-52002- DCA-Local Initiative Program | \$365 | - | - | - | | | - |
| 54001- Veterans Services | \$13,164 | - | - | - | | | - |
| 63001- Cooperative Extension | \$8,806 | - | - | - | | | - |
| 47200-72002- EDA-Custodial Services | \$12,321 | - | - | - | | | - |
| 47210-72003- EDA-Maintenance Services | \$51,689 | \$856 | - | - | | - \$565 | - |
| 47220-72004- EDA-Real Estate | \$1,200,491 | - | - | - | | | - |
| 45700-73004- Supply Services | \$93,413 | - | - | - | | | - |
| 45300-73005- Fleet Services | \$380,794 | - | - | - | | | - |
| 45500-74001- Information Technology | \$1,014,802 | - | - | - | | - \$386 | - |
| 45520-74006- RCIT Communications Solutions | \$102,311 | - | - | - | | | \$80,092 |
| | | | | | | | |



Date Printed: 7/1/2019

Building Depreciation Schedule 1.7

| Department | Total | PR811 Perris Health | Valley Community Center | Riverside Historical Courthouse | Riverside Criminal Justice | RV 905 Riverside CAC | RV 908 911 Communicatio ns Center |
|--|---------------|------------------------|-------------------------------|---------------------------------------|----------------------------------|-------------------------|---|
| 22570-74009- RCIT Geographical Info System | \$10 | - | - | - | - | \$10 | - |
| 900101-915301- Various CSAs | \$25,221 | - | - | - | - | - | - |
| 00- All Other | \$3,466,538 | \$37,510 | \$405,305 | \$856,712 | \$1,511 | \$7,211 | \$45,902 |
| 2nd Alloc Remains | \$0 | - | - | - | - | - | - |
| Totals | \$26,822,120 | \$149,136 | \$452,034 | \$860,157 | \$19,299 | \$418,672 | \$221,201 |
| Direct Billed | - | | | | | | |
| Total Full Functional Cost | \$26,822,120 | \$149,136 | \$452,034 | \$860,157 | \$19,299 | \$418,672 | \$221,201 |
| Less Direct Billed | - | | | | | | |
| Less CSD Amounts | (\$1,543,598) | - | - | - | (\$79) | (\$259,562) | - |
| | \$25,278,522 | \$149,136 | \$452,034 | \$860,157 | \$19,220 | \$159,110 | \$221,201 |
| Total Receiving Department Allocation | | | | | | | |

Date Printed: 7/1/2019

Building Depreciation Schedule 1.7

| Summary of Allocated Costs (continued) | i | 1 | | | | | |
|--|-------------|---------------------------|---------------------|---------------------|-------------------------|-------------------------|--------------------|
| | | RV919 9990 County Farm | Riverside Health | RV 924 Riverside | Riverside Facilities | Riverside Facilities | RV927 Riverside |
| Department | Total | Road | Administration | | Management | Management | Health Clinic |
| 11001- County Executive Office | \$126,847 | - | - | - | - | - | - |
| 13001- Auditor-Controller | \$78,272 | - | - | - | - | - | - |
| 13002- Audits and Specialized Accounting | \$125 | | - | - | - | - | - |
| 13003- Payroll | \$19,032 | | - | - | - | - | - |
| 15001- County Counsel | \$277,997 | | - | - | - | - | - |
| 11301- Human Resources | \$253,257 | | - | - | - | - | - |
| 72001- EDA FM - Admin | \$23,556 | | - | - | \$5,151 | \$734 | - |
| 72007- EDA Parking | \$764,512 | | - | - | - | - | - |
| Subtotal for CSD | \$1,543,598 | | - | - | \$5,151 | \$734 | - |
| | l | | | | | | |
| 10001- Board of Supervisors | \$268,598 | | - | - | - | - | - |
| 10002- Assessment Appeals Board | \$75 | | - | - | - | - | - |
| 11044- Grand Jury Admin | \$42,110 | | - | - | - | - | - |
| 45960-11310- Liability Insurance | \$15,931 | | - | - | - | - | - |
| 47000-11318- Temporary Assistance | \$56,339 | | - | - | - | - | - |
| 45800-11320- Exclusive Provider Option | \$56,160 | | - | - | - | - | - |
| 12001- Assessor | \$310,035 | | - | - | - | - | - |
| 12002- County Clerk-Recorder | \$203,133 | | - | - | - | - | - |
| 33600-12004- CREST | \$380 | - | - | - | - | - | - |
| 14001- Treasurer-Tax Collector | \$9,281 | | - | - | - | - | - |
| 17001- Registrar of Voters | \$83,636 | - | - | - | - | - | - |
| 21100-19001- AgencyAdministration | \$1,001 | | - | - | \$1,001 | - | - |
| 21350-19002- HUD-CDBG Home Grants | \$261 | | - | - | \$261 | - | - |
| | | | | | | | |



Date Printed: 7/1/2019

Building Depreciation Schedule 1.7

| Summary of Allocated Costs (continued) | | • | | | | | |
|---|-------------|-----------------------------------|---------------------------------------|--------------------------------------|---------------------------------------|---------------------------------------|-------------------------------------|
| Department | Total | RV919 9990 County Farm Road | Riverside Health Administration | RV 924 Riverside Central Plant | Riverside Facilities Management | Riverside Facilities Management | RV927 Riverside Health Clinic |
| 21550-19003- Workforce Development | \$892 | - | | - | \$892 | - | - |
| 21200-19007- EDA/County Free Library | \$66,314 | - | - | - | \$842 | - | - |
| 22100-19107- County Airports | \$459 | - | - | - | \$459 | - | - |
| 22200-19201- Fair And National Date Fest | \$147,844 | - | - | - | \$378 | - | - |
| 20001- Emergency Management | \$40,582 | - | - | - | - | - | - |
| 22001- District Attorney | \$2,511,277 | - | - | - | - | - | - |
| 23001- Riv Co Dep of Child Supt Svcs | \$117,470 | - | - | - | - | - | - |
| 24001- Public Defender | \$220,027 | - | - | - | - | - | - |
| 25001- Sheriff Administration | \$6,752 | - | - | - | - | - | - |
| 25002- Sheriff Support | \$101,981 | - | - | - | - | - | - |
| 25003- Sheriff Patrol | \$2,382,919 | - | - | - | - | - | - |
| 25004- Sheriff Corrections | \$5,331,926 | - | - | - | - | - | - |
| 25005- Sheriff Court Services | \$6,151 | - | - | - | - | - | - |
| 25006- CAC Security | \$3,932 | - | - | - | - | - | - |
| 25007- Ben Clark Training Center | \$192,661 | - | - | - | - | - | - |
| 25010- Sheriff Coroner | \$109,185 | - | - | - | - | - | - |
| 25011- Sheriff -Public Administrator | \$26,329 | - | - | - | - | - | - |
| 26001- Juvenile Hall | \$1,138,550 | - | - | - | - | - | - |
| 26002- Probation | \$168,944 | - | - | - | - | - | - |
| 26007- Administration & Support | \$782,431 | - | - | - | - | - | - |
| 27002- Fire Protection | \$1,279,630 | - | - | - | - | - | - |
| 28001- Agricultural Commisioner | \$11,526 | - | - | - | - | - | - |
| 20200-31002- TLMA Administrative Services | \$710 | - | - | - | - | - | - |
| | | | | | | | |



Date Printed: 7/1/2019

Building Depreciation Schedule 1.7

| Summary of Allocated Costs (continued) | i | | | | | | |
|--|-------------|---------------------------|---------------------|---------------------|-------------------------|-------------------------|--------------------|
| | | RV919 9990 County Farm | Riverside Health | RV 924 Riverside | Riverside Facilities | Riverside Facilities | RV927 Riverside |
| Department | Total | Road | Administration | | Management | Management | Health Clinic |
| 20200-31003- Consolidated Counter Services | \$2,079 | - | - | - | - | - | - |
| 20250-31101- Building & Safety | \$336 | - | - | - | - | - | - |
| 31201- Planning | \$347 | - | - | - | - | - | - |
| 20000-31301- Transportation | \$43,657 | - | - | - | - | - | - |
| 31302- Surveyor | \$184 | - | - | - | - | - | - |
| 31401- Code Enforcement | \$27,663 | - | - | - | - | - | - |
| 41002- RUHS- Behavioral Health Treatment | \$1,022,749 | \$37,083 | - | \$19,769 | - | - | - |
| 42001- RUHS- Public Health | \$224,695 | - | \$48,365 | \$24,632 | - | - | \$17,199 |
| 42004- Environmental Health | \$67,308 | - | \$19,250 | \$8,946 | - | - | - |
| 42006- Animal Control Services | \$1,094,699 | - | - | - | - | - | - |
| 40050-43001- RUHS - Medical Center | \$135,527 | \$111,252 | - | \$23,037 | - | - | \$1,238 |
| 43006- RUHS - Community Health Clinics | \$122,389 | - | \$4,822 | - | - | - | \$25,142 |
| 51001- DPSS Administration | \$471,537 | - | - | \$67,191 | - | - | - |
| 21050-52002- DCA-Local Initiative Program | \$365 | - | - | - | - | - | - |
| 54001- Veterans Services | \$13,164 | - | - | - | - | - | - |
| 63001- Cooperative Extension | \$8,806 | - | - | - | - | - | - |
| 47200-72002- EDA-Custodial Services | \$12,321 | - | - | - | - | - | - |
| 47210-72003- EDA-Maintenance Services | \$51,689 | - | - | \$3,387 | - | \$734 | - |
| 47220-72004- EDA-Real Estate | \$1,200,491 | - | - | - | - | - | - |
| 45700-73004- Supply Services | \$93,413 | - | - | - | - | - | - |
| 45300-73005- Fleet Services | \$380,794 | - | - | \$340 | - | - | - |
| 45500-74001- Information Technology | \$1,014,802 | - | - | \$126 | - | - | - |
| 45520-74006- RCIT Communications Solutions | \$102,311 | - | - | - | - | - | - |

Date Printed: 7/1/2019

Building Depreciation Schedule 1.7

| Department | Total | RV919 9990 County Farm Road | Riverside Health Administration | RV 924 Riverside Central Plant | Riverside Facilities Management | Riverside Facilities Management | RV927 Riverside Health Clinic |
|--|---------------|-----------------------------------|---------------------------------------|--------------------------------------|---------------------------------------|---------------------------------------|-------------------------------------|
| 22570-74009- RCIT Geographical Info System | \$10 | - | - | - | - | - | - |
| 900101-915301- Various CSAs | \$25,221 | - | - | - | \$409 | - | - |
| 00- All Other | \$3,466,538 | - | \$32,356 | \$32,587 | \$32,626 | - | \$33,620 |
| 2nd Alloc Remains | \$0 | - | \$0 | - | - | - | - |
| Totals | \$26,822,120 | \$148,335 | \$104,793 | \$180,015 | \$42,019 | \$1,467 | \$77,200 |
| Direct Billed | - | | | | | | |
| Total Full Functional Cost | \$26,822,120 | \$148,335 | \$104,793 | \$180,015 | \$42,019 | \$1,467 | \$77,200 |
| Less Direct Billed | - | | | | | | |
| Less CSD Amounts | (\$1,543,598) | - | - | - | (\$5,151) | (\$734) | - |
| | \$25,278,522 | \$148,335 | \$104,793 | \$180,015 | \$36,868 | \$734 | \$77,200 |
| Total Receiving Department Allocation | | | | | | | |

Date Printed: 7/1/2019

Building Depreciation Schedule 1.7

| Department | Total | RV 990 3021 Franklin Avenue | RV 996 4075 Main Street | RV1001 Bankruptcy Court | RV1005 Riverside CAC Annex | Riverside EDA- FM Maintenance | RV 1044 Riverside Centre #A |
|--|-------------|-----------------------------------|----------------------------|-------------------------------|----------------------------------|-------------------------------------|-----------------------------------|
| 11001- County Executive Office | \$126,847 | - | - | - | \$126,685 | - | - |
| 13001- Auditor-Controller | \$78,272 | - | - | - | - | - | - |
| 13002- Audits and Specialized Accounting | \$125 | - | - | - | - | - | - |
| 13003- Payroll | \$19,032 | - | - | - | - | - | - |
| 15001- County Counsel | \$277,997 | - | - | - | - | - | - |
| 11301- Human Resources | \$253,257 | - | - | - | - | - | - |
| 72001- EDA FM - Admin | \$23,556 | - | - | - | - | - | - |
| 72007- EDA Parking | \$764,512 | - | - | - | - | - | - |
| Subtotal for CSD | \$1,543,598 | - | - | - | \$126,685 | - | - |
| | ! | | | | | | |
| 10001- Board of Supervisors | \$268,598 | - | - | - | \$257,105 | - | - |
| 10002- Assessment Appeals Board | \$75 | - | - | - | - | - | - |
| 11044- Grand Jury Admin | \$42,110 | - | - | \$4,402 | - | - | - |
| 45960-11310- Liability Insurance | \$15,931 | - | - | - | - | - | - |
| 47000-11318- Temporary Assistance | \$56,339 | - | - | - | - | - | - |
| 45800-11320- Exclusive Provider Option | \$56,160 | - | - | - | - | - | - |
| 12001- Assessor | \$310,035 | - | - | - | - | - | - |
| 12002- County Clerk-Recorder | \$203,133 | - | - | - | - | - | - |
| 33600-12004- CREST | \$380 | - | - | - | - | - | - |
| 14001- Treasurer-Tax Collector | \$9,281 | - | - | - | - | - | - |
| 17001- Registrar of Voters | \$83,636 | - | - | - | - | - | - |
| 21100-19001- AgencyAdministration | \$1,001 | - | - | - | - | - | - |
| 21350-19002- HUD-CDBG Home Grants | \$261 | - | - | - | - | - | - |

Date Printed: 7/1/2019

Building Depreciation Schedule 1.7

| Summary of Anocated Costs (continued) | i | l | | | | | |
|---|-------------|-----------------------------------|----------------------------|-------------------------------|----------------------------------|-------------------------------------|-----------------------------------|
| Department | Total | RV 990 3021 Franklin Avenue | RV 996 4075 Main Street | RV1001 Bankruptcy Court | RV1005 Riverside CAC Annex | Riverside EDA- FM Maintenance | RV 1044 Riverside Centre #A |
| 21550-19003- Workforce Development | \$892 | - | - | | | - | - |
| 21200-19007- EDA/County Free Library | \$66,314 | \$15,040 | - | | | - | - |
| 22100-19107- County Airports | \$459 | - | - | , | | - | - |
| 22200-19201- Fair And National Date Fest | \$147,844 | - | - | | | - | - |
| 20001- Emergency Management | \$40,582 | - | - | | | - | - |
| 22001- District Attorney | \$2,511,277 | - | - | | | - | - |
| 23001- Riv Co Dep of Child Supt Svcs | \$117,470 | - | - | | | - | - |
| 24001- Public Defender | \$220,027 | - | - | | | - | - |
| 25001- Sheriff Administration | \$6,752 | - | - | | | - | - |
| 25002- Sheriff Support | \$101,981 | - | - | | | - | - |
| 25003- Sheriff Patrol | \$2,382,919 | - | - | | | - | - |
| 25004- Sheriff Corrections | \$5,331,926 | - | - | | | - | - |
| 25005- Sheriff Court Services | \$6,151 | - | - | | | - | - |
| 25006- CAC Security | \$3,932 | - | - | | - \$3,892 | - | - |
| 25007- Ben Clark Training Center | \$192,661 | - | - | | | - | - |
| 25010- Sheriff Coroner | \$109,185 | - | - | | | - | - |
| 25011- Sheriff -Public Administrator | \$26,329 | - | - | | | - | - |
| 26001- Juvenile Hall | \$1,138,550 | - | - | | | - | - |
| 26002- Probation | \$168,944 | \$28,298 | - | | | - | - |
| 26007- Administration & Support | \$782,431 | - | - | | | - | - |
| 27002- Fire Protection | \$1,279,630 | - | - | | | - | - |
| 28001- Agricultural Commisioner | \$11,526 | - | - | | | - | - |
| 20200-31002- TLMA Administrative Services | \$710 | - | - | , | | - | - |
| | | | | | | | |



Date Printed: 7/1/2019

Building Depreciation Schedule 1.7

| Department | Total | RV 990 3021 Franklin Avenue | RV 996 4075 Main Street | RV1001 Bankruptcy Court | RV1005 Riverside CAC Annex | Riverside EDA- FM Maintenance | RV 1044 Riverside Centre #A |
|--|-------------|-----------------------------------|----------------------------|-------------------------------|----------------------------------|-------------------------------------|-----------------------------------|
| 20200-31003- Consolidated Counter Services | \$2,079 | - | - | • | - \$1,985 | - | - |
| 20250-31101- Building & Safety | \$336 | - | - | • | | - | - |
| 31201- Planning | \$347 | - | - | | | - | - |
| 20000-31301- Transportation | \$43,657 | - | - | | | - | - |
| 31302- Surveyor | \$184 | - | - | | | - | - |
| 31401- Code Enforcement | \$27,663 | - | - | • | | - | - |
| 41002- RUHS- Behavioral Health Treatment | \$1,022,749 | - | - | | | - | - |
| 42001- RUHS- Public Health | \$224,695 | - | - | • | | - | - |
| 42004- Environmental Health | \$67,308 | - | - | | | - | - |
| 42006- Animal Control Services | \$1,094,699 | - | - | • | | - | - |
| 40050-43001- RUHS - Medical Center | \$135,527 | - | - | | | - | - |
| 43006- RUHS - Community Health Clinics | \$122,389 | - | - | • | | - | - |
| 51001- DPSS Administration | \$471,537 | \$10,757 | - | • | | - | - |
| 21050-52002- DCA-Local Initiative Program | \$365 | - | - | | | - | - |
| 54001- Veterans Services | \$13,164 | - | - | | | - | - |
| 63001- Cooperative Extension | \$8,806 | - | - | | | - | - |
| 47200-72002- EDA-Custodial Services | \$12,321 | - | - | | | - | - |
| 47210-72003- EDA-Maintenance Services | \$51,689 | - | - | \$690 |) - | \$22,519 | - |
| 47220-72004- EDA-Real Estate | \$1,200,491 | - | - | | | - | \$597,311 |
| 45700-73004- Supply Services | \$93,413 | - | - | • | | - | - |
| 45300-73005- Fleet Services | \$380,794 | - | - | • | | - | - |
| 45500-74001- Information Technology | \$1,014,802 | - | - | • | | = | - |
| 45520-74006- RCIT Communications Solutions | \$102,311 | - | - | | | - | - |

Date Printed: 7/1/2019

Building Depreciation Schedule 1.7

| Department | Total | RV 990 3021 Franklin Avenue | RV 996 4075 Main Street | RV1001 Bankruptcy Court | RV1005 Riverside CAC Annex | Riverside EDA- FM Maintenance | RV 1044 Riverside Centre #A |
|--|---------------|-----------------------------------|----------------------------|-------------------------------|----------------------------------|-------------------------------------|-----------------------------------|
| 22570-74009- RCIT Geographical Info System | \$10 | - | - | - | - | - | - |
| 900101-915301- Various CSAs | \$25,221 | - | - | - | - | - | - |
| 00- All Other | \$3,466,538 | \$60,295 | \$242,850 | \$333,565 | \$244,916 | \$5,481 | \$356,044 |
| 2nd Alloc Remains | \$0 | - | - | - | - | - | - |
| Totals | \$26,822,120 | \$114,390 | \$242,850 | \$338,657 | \$634,583 | \$28,000 | \$953,355 |
| Direct Billed | - | | | | | | |
| Total Full Functional Cost | \$26,822,120 | \$114,390 | \$242,850 | \$338,657 | \$634,583 | \$28,000 | \$953,355 |
| Less Direct Billed | - | | | | | | |
| Less CSD Amounts | (\$1,543,598) | - | - | - | (\$126,685) | - | - |
| Total Receiving Department Allocation | \$25,278,522 | \$114,390 | \$242,850 | \$338,657 | \$507,898 | \$28,000 | \$953,355 |



Date Printed: 7/1/2019

Building Depreciation Schedule 1.7

| Summary of Allocated Costs (continued) | i | Ī | | | | | |
|--|-------------|--|-------------------------------------|---------------------------------------|-----------------------------------|---|-----------------------------|
| Department | Total | RV 1045-1046 Riverside Centre #B-C | RV1065 Riverside Law Building | RV 1066 Gateway Office Building | Riverside County Innovation | Jacinto Valley Animal Shelter Bldg. A | TM1501-1503 Temecula CAC |
| 11001- County Executive Office | \$126,847 | - | - | - | - | - | - |
| 13001- Auditor-Controller | \$78,272 | - | - | - | - | - | - |
| 13002- Audits and Specialized Accounting | \$125 | - | - | - | - | - | - |
| 13003- Payroll | \$19,032 | - | - | - | - | - | - |
| 15001- County Counsel | \$277,997 | - | \$264,771 | - | - | - | - |
| 11301- Human Resources | \$253,257 | - | - | - | \$91,207 | - | - |
| 72001- EDA FM - Admin | \$23,556 | - | - | - | - | - | - |
| 72007- EDA Parking | \$764,512 | - | - | - | - | - | - |
| Subtotal for CSD | \$1,543,598 | - | \$264,771 | - | \$91,207 | - | - |
| | ! | l | | | | | |
| 10001- Board of Supervisors | \$268,598 | - | - | - | - | - | - |
| 10002- Assessment Appeals Board | \$75 | - | - | - | - | - | - |
| 11044- Grand Jury Admin | \$42,110 | \$37,708 | - | - | - | - | - |
| 45960-11310- Liability Insurance | \$15,931 | - | - | - | \$15,931 | - | - |
| 47000-11318- Temporary Assistance | \$56,339 | - | - | - | \$56,339 | - | - |
| 45800-11320- Exclusive Provider Option | \$56,160 | - | - | - | \$56,160 | - | - |
| 12001- Assessor | \$310,035 | - | - | - | - | - | \$15,128 |
| 12002- County Clerk-Recorder | \$203,133 | - | - | \$140,910 | - | - | - |
| 33600-12004- CREST | \$380 | - | - | - | - | - | - |
| 14001- Treasurer-Tax Collector | \$9,281 | - | - | - | - | - | - |
| 17001- Registrar of Voters | \$83,636 | - | - | \$83,636 | - | - | - |
| 21100-19001- AgencyAdministration | \$1,001 | - | - | - | - | - | - |
| 21350-19002- HUD-CDBG Home Grants | \$261 | - | - | - | - | - | - |
| | | | | | | | |



Date Printed: 7/1/2019

Building Depreciation Schedule 1.7

| Summary of Allocated Costs (continued) | i | | | | | | |
|---|-------------|---------------------------|-------------------------|--------------------|---------------------|----------------------------------|--------------|
| | | RV 1045-1046 Riverside | RV1065 Riverside Law | RV 1066 Gateway | Riverside County | Jacinto Valley Animal Shelter | TM1501-1503 |
| Department | Total | Centre #B-C | Building | Office Building | Innovation | Bldg. A | Temecula CAC |
| 21550-19003- Workforce Development | \$892 | - | - | - | | | - |
| 21200-19007- EDA/County Free Library | \$66,314 | - | - | - | | | - |
| 22100-19107- County Airports | \$459 | - | - | - | | | - |
| 22200-19201- Fair And National Date Fest | \$147,844 | - | - | - | | | - |
| 20001- Emergency Management | \$40,582 | - | - | - | | | - |
| 22001- District Attorney | \$2,511,277 | - | \$2,046,486 | - | | | - |
| 23001- Riv Co Dep of Child Supt Svcs | \$117,470 | - | - | - | | | - |
| 24001- Public Defender | \$220,027 | - | - | - | | | - |
| 25001- Sheriff Administration | \$6,752 | - | - | - | | | - |
| 25002- Sheriff Support | \$101,981 | - | - | - | | | - |
| 25003- Sheriff Patrol | \$2,382,919 | - | - | - | | | - |
| 25004- Sheriff Corrections | \$5,331,926 | - | - | - | | | - |
| 25005- Sheriff Court Services | \$6,151 | - | - | - | | | - |
| 25006- CAC Security | \$3,932 | - | - | - | | | - |
| 25007- Ben Clark Training Center | \$192,661 | - | - | - | | | - |
| 25010- Sheriff Coroner | \$109,185 | - | - | - | | | - |
| 25011- Sheriff -Public Administrator | \$26,329 | - | - | - | | | - |
| 26001- Juvenile Hall | \$1,138,550 | - | - | - | | | - |
| 26002- Probation | \$168,944 | - | - | - | | | \$8,565 |
| 26007- Administration & Support | \$782,431 | - | \$264,771 | - | | | - |
| 27002- Fire Protection | \$1,279,630 | - | - | - | | | - |
| 28001- Agricultural Commisioner | \$11,526 | - | - | - | | | - |
| 20200-31002- TLMA Administrative Services | \$710 | - | - | - | | | - |



Date Printed: 7/1/2019

Building Depreciation Schedule 1.7

| • | | _ | | | | | | |
|--|-------------|--|-------------------------------------|---------------------------------------|-----------------------------------|---|-----------------------------|--|
| Department | Total | RV 1045-1046 Riverside Centre #B-C | RV1065 Riverside Law Building | RV 1066 Gateway Office Building | Riverside County Innovation | Jacinto Valley Animal Shelter Bldg. A | TM1501-1503 Temecula CAC | |
| 20200-31003- Consolidated Counter Services | \$2,079 | - | - | - | | | - | |
| 20250-31101- Building & Safety | \$336 | - | - | - | | | - | |
| 31201- Planning | \$347 | - | - | - | | | - | |
| 20000-31301- Transportation | \$43,657 | - | - | - | | | - | |
| 31302- Surveyor | \$184 | - | - | - | | | - | |
| 31401- Code Enforcement | \$27,663 | - | - | - | | - \$27,538 | - | |
| 41002- RUHS- Behavioral Health Treatment | \$1,022,749 | - | - | - | | | \$11,313 | |
| 42001- RUHS- Public Health | \$224,695 | - | - | - | | | \$16,810 | |
| 42004- Environmental Health | \$67,308 | - | - | - | | | - | |
| 42006- Animal Control Services | \$1,094,699 | - | - | - | | - \$87,055 | - | |
| 40050-43001- RUHS - Medical Center | \$135,527 | - | - | - | | | - | |
| 43006- RUHS - Community Health Clinics | \$122,389 | - | - | - | | | - | |
| 51001- DPSS Administration | \$471,537 | - | - | - | | | - | |
| 21050-52002- DCA-Local Initiative Program | \$365 | - | - | - | | | - | |
| 54001- Veterans Services | \$13,164 | - | - | - | | | - | |
| 63001- Cooperative Extension | \$8,806 | - | - | - | | | - | |
| 47200-72002- EDA-Custodial Services | \$12,321 | - | - | - | | | - | |
| 47210-72003- EDA-Maintenance Services | \$51,689 | - | - | - | | - \$936 | \$6,380 | |
| 47220-72004- EDA-Real Estate | \$1,200,491 | \$73,032 | - | - | | | - | |
| 45700-73004- Supply Services | \$93,413 | - | - | - | | | - | |
| 45300-73005- Fleet Services | \$380,794 | - | - | | | | - | |
| 45500-74001- Information Technology | \$1,014,802 | - | - | - | \$993,744 | | \$1,544 | |
| 45520-74006- RCIT Communications Solutions | \$102,311 | - | - | - | | | - | |
| | | | | | | | | |

Date Printed: 7/1/2019

Building Depreciation Schedule 1.7

| Department | Total | RV 1045-1046 Riverside Centre #B-C | RV1065 Riverside Law Building | RV 1066 Gateway Office Building | Riverside County Innovation | Jacinto Valley Animal Shelter Bldg. A | TM1501-1503 Temecula CAC |
|--|---------------|--|-------------------------------------|---------------------------------------|-----------------------------------|---|-----------------------------|
| 22570-74009- RCIT Geographical Info System | \$10 | - | - | - | - | - | - |
| 900101-915301- Various CSAs | \$25,221 | - | - | - | - | - | - |
| 00- All Other | \$3,466,538 | \$32,496 | - | \$44,835 | \$72,484 | \$33,192 | \$30,279 |
| 2nd Alloc Remains | \$0 | - | - | - | - | - | - |
| Totals | \$26,822,120 | \$143,236 | \$2,576,028 | \$269,381 | \$1,285,864 | \$148,721 | \$90,019 |
| Direct Billed | - | | | | | | |
| Total Full Functional Cost | \$26,822,120 | \$143,236 | \$2,576,028 | \$269,381 | \$1,285,864 | \$148,721 | \$90,019 |
| Less Direct Billed | - | | | | | | |
| Less CSD Amounts | (\$1,543,598) | - | (\$264,771) | - | (\$91,207) | - | - |
| Total Receiving Department Allocation | \$25,278,522 | \$143,236 | \$2,311,257 | \$269,381 | \$1,194,657 | \$148,721 | \$90,019 |



Date Printed: 7/1/2019

Building Depreciation Schedule 1.7

| | | TR5309 |
|--|-------------|--------------------------|
| Department | Total | Thermal Central Plant |
| 11001- County Executive Office | \$126,847 | - |
| 13001- Auditor-Controller | \$78,272 | - |
| 13002- Audits and Specialized Accounting | \$125 | - |
| 13003- Payroll | \$19,032 | - |
| 15001- County Counsel | \$277,997 | - |
| 11301- Human Resources | \$253,257 | - |
| 72001- EDA FM - Admin | \$23,556 | - |
| 72007- EDA Parking | \$764,512 | - |
| Subtotal for CSD | \$1,543,598 | - |
| | | l |
| 10001- Board of Supervisors | \$268,598 | - |
| 10002- Assessment Appeals Board | \$75 | - |
| 11044- Grand Jury Admin | \$42,110 | - |
| 45960-11310- Liability Insurance | \$15,931 | - |
| 47000-11318- Temporary Assistance | \$56,339 | - |
| 45800-11320- Exclusive Provider Option | \$56,160 | - |
| 12001- Assessor | \$310,035 | - |
| 12002- County Clerk-Recorder | \$203,133 | - |
| 33600-12004- CREST | \$380 | - |
| 14001- Treasurer-Tax Collector | \$9,281 | - |
| 17001- Registrar of Voters | \$83,636 | - |
| 21100-19001- AgencyAdministration | \$1,001 | - |
| 21350-19002- HUD-CDBG Home Grants | \$261 | - |
| | | |



Date Printed: 7/1/2019

Building Depreciation Schedule 1.7

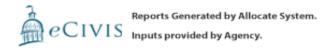
| , | | TR5309 Thermal |
|---|-------------|-------------------|
| Department | Total | Central Plant |
| 21550-19003- Workforce Development | \$892 | - |
| 21200-19007- EDA/County Free Library | \$66,314 | - |
| 22100-19107- County Airports | \$459 | - |
| 22200-19201- Fair And National Date Fest | \$147,844 | - |
| 20001- Emergency Management | \$40,582 | - |
| 22001- District Attorney | \$2,511,277 | - |
| 23001- Riv Co Dep of Child Supt Svcs | \$117,470 | - |
| 24001- Public Defender | \$220,027 | - |
| 25001- Sheriff Administration | \$6,752 | - |
| 25002- Sheriff Support | \$101,981 | - |
| 25003- Sheriff Patrol | \$2,382,919 | \$24,558 |
| 25004- Sheriff Corrections | \$5,331,926 | - |
| 25005- Sheriff Court Services | \$6,151 | - |
| 25006- CAC Security | \$3,932 | - |
| 25007- Ben Clark Training Center | \$192,661 | - |
| 25010- Sheriff Coroner | \$109,185 | - |
| 25011- Sheriff -Public Administrator | \$26,329 | - |
| 26001- Juvenile Hall | \$1,138,550 | - |
| 26002- Probation | \$168,944 | - |
| 26007- Administration & Support | \$782,431 | - |
| 27002- Fire Protection | \$1,279,630 | - |
| 28001- Agricultural Commisioner | \$11,526 | - |
| 20200-31002- TLMA Administrative Services | \$710 | - |



Date Printed: 7/1/2019

Building Depreciation Schedule 1.7

| | | TR5309 |
|---|-------------|--------------------------|
| Domontonout | Total | Thermal Central Plant |
| Department 20200-31003- Consolidated Counter Services | \$2,079 | - |
| 20250-31101- Building & Safety | \$336 | - |
| 31201- Planning | \$347 | - |
| 20000-31301- Transportation | \$43,657 | - |
| 31302- Surveyor | \$184 | - |
| 31401- Code Enforcement | \$27,663 | - |
| 41002- RUHS- Behavioral Health Treatment | \$1,022,749 | - |
| 42001- RUHS- Public Health | \$224,695 | - |
| 42004- Environmental Health | \$67,308 | - |
| 42006- Animal Control Services | \$1,094,699 | - |
| 40050-43001- RUHS - Medical Center | \$135,527 | - |
| 43006- RUHS - Community Health Clinics | \$122,389 | - |
| 51001- DPSS Administration | \$471,537 | - |
| 21050-52002- DCA-Local Initiative Program | \$365 | - |
| 54001- Veterans Services | \$13,164 | - |
| 63001- Cooperative Extension | \$8,806 | - |
| 47200-72002- EDA-Custodial Services | \$12,321 | - |
| 47210-72003- EDA-Maintenance Services | \$51,689 | \$40 |
| 47220-72004- EDA-Real Estate | \$1,200,491 | - |
| 45700-73004- Supply Services | \$93,413 | - |
| 45300-73005- Fleet Services | \$380,794 | - |
| 45500-74001- Information Technology | \$1,014,802 | - |
| 45520-74006- RCIT Communications Solutions | \$102,311 | - |



Date Printed: 7/1/2019

Building Depreciation Schedule 1.7

| Department | Total | TR5309 Thermal Central Plant |
|--|---------------|------------------------------------|
| 22570-74009- RCIT Geographical Info System | \$10 | - |
| 900101-915301- Various CSAs | \$25,221 | - |
| 00- All Other | \$3,466,538 | - |
| 2nd Alloc Remains | \$0 | - |
| Totals | \$26,822,120 | \$24,598 |
| Direct Billed | - | |
| Total Full Functional Cost | \$26,822,120 | \$24,598 |
| Less Direct Billed | - | |
| Less CSD Amounts | (\$1,543,598) | - |
| Total Receiving Department Allocation | \$25,278,522 | \$24,598 |



Fiscal Year 2017-2018 Actuals For Use In Year 2019-2020

Narrative

County of Riverside 2 CFR part 200

Date Printed: 7/1/2019

Equipment Depreciation Schedule 2.1

The County has changed to a actual equipment depreciation schedule to reflect the depreciation of its assets. The Asset Module accounts for equipment by fund and department and is updated for acquisition and retirement of equipment. Only General Fund equipment used for general government purposes are included in the cost plan. Assets purchased with federal or grant funds are excluded from the allocation.

Equipment Depreciation- Allocates cost based on the equipment depreciation per general fund department equipment inventory.



Date Printed: 7/1/2019

Equipment Depreciation Schedule 2.2

Revenue Reconciliation

| Accour | nt | Account Description | Amount | Off the Top | Direct Billed | General Government | Description |
|--------|-----|---------------------|--------|-------------|---------------|-----------------------|-------------|
| C/A | N/A | | - | _ | - | - N/A | |
| | | Total for C/A | | | | | |
| REV | N/A | | - | - | - | - N/A | |
| | | Total for REV | | | | | |

| | Total per Books |
|---|-------------------------|
| | Less General Government |
| | Less Off the Top |
| | Less Direct Billed |
| - | Difference |

Fiscal Year 2017-2018 Actuals For Use In Year 2019-2020

County of Riverside 2 CFR part 200

Date Printed: 7/1/2019

Equipment Depreciation Schedule 2.3

Labor Distribution Summary
No Labor Distribution



Date Printed: 7/1/2019

Equipment Depreciation Schedule 2.4

Schedule of costs to be allocated

| | | Amount | General & Admin | Equipment Depreciation |
|--|----------|-------------|--------------------|---------------------------|
| | Total % | | 100.000% | 0.000% |
| Wages and Benefits Salaries | | _ | - | - |
| Benefits | | - | - | - |
| Wages and Benefits Subtotal | _ | - | - | - |
| Service And Supplies Services and Supplies Subtotal | DIST _ | - | | |
| Cost Adjustments Equipment Use Allow | ADJP | \$9,636,315 | - | \$9,636,315 |
| Cost Adjustments Subtotal | <u> </u> | \$9,636,315 | - | \$9,636,315 |
| Reallocate Admin | | Ī | | |
| Functional Costs | _ | \$9,636,315 | | \$9,636,315 |



Date Printed: 7/1/2019

Equipment Depreciation Schedule 2.5

Service to Service Costs

| Department | First Incom | Secon ning Incomit | - | |
|-----------------------|-------------|-----------------------|---|--|
| | Subtotals | - | - | |
| Functional Costs | \$ | 9,636,315 | | |
| Total Allocated Costs | \$ | \$9,636,315 | | |

Date Printed: 7/1/2019

Equipment Depreciation Schedule 2.6.1

Detail Allocations - Equipment Depreciation

| Department | Allocation Units | Allocation Percent | 1st Allocation | Direct Billed | Department Allocation | 2nd Allocation | Total |
|---------------------------------------|---------------------|-----------------------|----------------|---------------|--------------------------|----------------|-------------|
| 11001- County Executive Office | 3,921 | 0.041% | \$3,921 | - | \$3,921 | - | \$3,921 |
| 13003- Payroll | 5,289 | 0.055% | \$5,289 | - | \$5,289 | - | \$5,289 |
| 15001- County Counsel | 1,266 | 0.013% | \$1,266 | - | \$1,266 | - | \$1,266 |
| 11301- Human Resources | 221 | 0.002% | \$221 | - | \$221 | - | \$221 |
| 73001- Purchasing | 5,016 | 0.052% | \$5,016 | - | \$5,016 | - | \$5,016 |
| 72001- EDA FM - Admin | 2,174 | 0.023% | \$2,174 | - | \$2,174 | - | \$2,174 |
| 72007- EDA Parking | 124 | 0.001% | \$124 | - | \$124 | - | \$124 |
| 10001- Board of Supervisors | 4,165 | 0.043% | \$4,165 | - | \$4,165 | - | \$4,165 |
| 11050- Natl Pollutant Dschrg Elim Sys | 95,695 | 0.993% | \$95,695 | - | \$95,695 | - | \$95,695 |
| 12001- Assessor | 86,190 | 0.894% | \$86,190 | - | \$86,190 | - | \$86,190 |
| 12002- County Clerk-Recorder | 689,908 | 7.159% | \$689,908 | - | \$689,908 | - | \$689,908 |
| 14001- Treasurer-Tax Collector | 42,260 | 0.439% | \$42,260 | - | \$42,260 | - | \$42,260 |
| 17001- Registrar of Voters | 140,178 | 1.455% | \$140,178 | - | \$140,178 | - | \$140,178 |
| 20001- Emergency Management | 46,060 | 0.478% | \$46,060 | - | \$46,060 | - | \$46,060 |
| 22001- District Attorney | 204,178 | 2.119% | \$204,178 | - | \$204,178 | - | \$204,178 |
| 25001- Sheriff Administration | 68,940 | 0.715% | \$68,940 | - | \$68,940 | - | \$68,940 |
| 25002- Sheriff Support | 1,912,738 | 19.849% | \$1,912,738 | - | \$1,912,738 | - | \$1,912,738 |
| 25003- Sheriff Patrol | 2,036,669 | 21.135% | \$2,036,669 | - | \$2,036,669 | - | \$2,036,669 |
| 25004- Sheriff Corrections | 732,362 | 7.600% | \$732,362 | - | \$732,362 | - | \$732,362 |
| 25005- Sheriff Court Services | 152,413 | 1.582% | \$152,413 | - | \$152,413 | - | \$152,413 |
| 25006- CAC Security | 4,895 | 0.051% | \$4,895 | - | \$4,895 | - | \$4,895 |
| 25007- Ben Clark Training Center | 145,169 | 1.506% | \$145,169 | - | \$145,169 | - | \$145,169 |

Equipment Depreciation Schedule 2.6.1

Detail Allocations - Equipment Depreciation (continued)

| Damantmant | Allocation Units | Allocation Percent | 1st Allocation | Direct Billed | Department Allocation | 2nd Allocation | Total |
|--------------------------------------|---------------------|-----------------------|----------------|-----------------|--------------------------|----------------|-------------|
| Department 25010- Sheriff Coroner | 62,347 | 0.647% | \$62,347 | - Direct Billed | \$62,347 | | \$62,347 |
| 25011- Sheriff -Public Administrator | 5,397 | 0.056% | \$5,397 | - | \$5,397 | - | \$5,397 |
| 26001- Juvenile Hall | 28,429 | 0.295% | \$28,429 | - | \$28,429 | - | \$28,429 |
| 26002- Probation | 128,926 | 1.338% | \$128,926 | - | \$128,926 | - | \$128,926 |
| 26007- Administration & Support | 6,123 | 0.064% | \$6,123 | - | \$6,123 | - | \$6,123 |
| 27002- Fire Protection | 2,452,933 | 25.455% | \$2,452,933 | - | \$2,452,933 | - | \$2,452,933 |
| 27004- Fire Protection-Contract Svc | 73,885 | 0.767% | \$73,885 | - | \$73,885 | - | \$73,885 |
| 28001- Agricultural Commisioner | 7,859 | 0.082% | \$7,859 | - | \$7,859 | - | \$7,859 |
| 31201- Planning | 7,256 | 0.075% | \$7,256 | - | \$7,256 | - | \$7,256 |
| 31401- Code Enforcement | 9,854 | 0.102% | \$9,854 | - | \$9,854 | - | \$9,854 |
| 42001- RUHS- Public Health | 68,815 | 0.714% | \$68,815 | - | \$68,815 | - | \$68,815 |
| 42004- Environmental Health | 76,178 | 0.791% | \$76,178 | - | \$76,178 | - | \$76,178 |
| 42006- Animal Control Services | 82,552 | 0.857% | \$82,552 | - | \$82,552 | - | \$82,552 |
| 43003- Correctional Health Systems | 244,007 | 2.532% | \$244,007 | - | \$244,007 | - | \$244,007 |
| 72005- EDA-Project Management | 1,923 | 0.020% | \$1,923 | - | \$1,923 | - | \$1,923 |
| Subtotals | 9,636,315 | 100.000% | \$9,636,315 | | \$9,636,315 | | \$9,636,315 |
| Direct Billed | | | | | | | |
| Total Full Functional Cost | | | | | \$9,636,315 | | \$9,636,315 |

Allocation Basis: Equipment Depreciation per Dept ID



Date Printed: 7/1/2019

Date Printed: 7/1/2019

Equipment Depreciation Schedule 2.7

Summary of Allocated Costs

| Department | Total | Equipment Depreciation |
|---------------------------------------|-------------|---------------------------|
| 11001- County Executive Office | \$3,921 | \$3,921 |
| 13003- Payroll | \$5,289 | \$5,289 |
| 15001- County Counsel | \$1,266 | \$1,266 |
| 11301- Human Resources | \$221 | \$221 |
| 73001- Purchasing | \$5,016 | \$5,016 |
| 72001- EDA FM - Admin | \$2,174 | \$2,174 |
| 72007- EDA Parking | \$124 | \$124 |
| Subtotal for CSD | \$18,011 | \$18,011 |
| | | l |
| 10001- Board of Supervisors | \$4,165 | \$4,165 |
| 11050- Natl Pollutant Dschrg Elim Sys | \$95,695 | \$95,695 |
| 12001- Assessor | \$86,190 | \$86,190 |
| 12002- County Clerk-Recorder | \$689,908 | \$689,908 |
| 14001- Treasurer-Tax Collector | \$42,260 | \$42,260 |
| 17001- Registrar of Voters | \$140,178 | \$140,178 |
| 20001- Emergency Management | \$46,060 | \$46,060 |
| 22001- District Attorney | \$204,178 | \$204,178 |
| 25001- Sheriff Administration | \$68,940 | \$68,940 |
| 25002- Sheriff Support | \$1,912,738 | \$1,912,738 |
| 25003- Sheriff Patrol | \$2,036,669 | \$2,036,669 |
| 25004- Sheriff Corrections | \$732,362 | \$732,362 |
| 25005- Sheriff Court Services | \$152,413 | \$152,413 |
| 25006- CAC Security | \$4,895 | \$4,895 |
| | | |



Date Printed: 7/1/2019

Equipment Depreciation Schedule 2.7

| | | ĺ |
|---------------------------------------|-------------|------------------------|
| Department | Total | Equipment Depreciation |
| 25007- Ben Clark Training Center | \$145,169 | \$145,169 |
| 25010- Sheriff Coroner | \$62,347 | \$62,347 |
| 25011- Sheriff -Public Administrator | \$5,397 | \$5,397 |
| 26001- Juvenile Hall | \$28,429 | \$28,429 |
| 26002- Probation | \$128,926 | \$128,926 |
| 26007- Administration & Support | \$6,123 | \$6,123 |
| 27002- Fire Protection | \$2,452,933 | \$2,452,933 |
| 27004- Fire Protection-Contract Svc | \$73,885 | \$73,885 |
| 28001- Agricultural Commisioner | \$7,859 | \$7,859 |
| 31201- Planning | \$7,256 | \$7,256 |
| 31401- Code Enforcement | \$9,854 | \$9,854 |
| 42001- RUHS- Public Health | \$68,815 | \$68,815 |
| 42004- Environmental Health | \$76,178 | \$76,178 |
| 42006- Animal Control Services | \$82,552 | \$82,552 |
| 43003- Correctional Health Systems | \$244,007 | \$244,007 |
| 72005- EDA-Project Management | \$1,923 | \$1,923 |
| Totals | \$9,636,315 | \$9,636,315 |
| Direct Billed | - | |
| Total Full Functional Cost | \$9,636,315 | \$9,636,315 |
| Less Direct Billed | - | |
| Less CSD Amounts | (\$18,011) | (\$18,011) |
| Total Receiving Department Allocation | \$9,618,304 | \$9,618,304 |
| J .p | | |



County Executive Office Schedule 3.1

Narrative

Executive office costs were allocated into multiple functions, as shown below, based on a summary of employee time charges. Charges incurred for general government operation were either recorded as Board of Supervisors cost or listed as unallowed as required.

- CEO Admin Services- Allocates administrative costs based on direct hour costs charged per department.
 - Coral Accounting- Allocates accounting cost for CORAL based on direct hours per department.
 - Flood Control- Allocates costs based on direct hours charged to Flood Control.
- **Gen County Admin-** Allocates general County administration cost based on department expenditures excluding capital, transfers, and debt expenditures.
- KPMG Consultants- Allocates the cost of the KPMG Consultants based on direct cost per hour.
- Successor Agency- Allocates cost directly to the Redevelopment Successor Agency based on direct charges.
 - **RUHS-** Allocates the cost directly to the RUHS Riverside University Health System based on direct charges.
- Indigent Defense/ Allocates the cost directly to Indigent Defense and Legislative based on direct charges.
 Legislative-



Date Printed: 7/1/2019

Date Printed: 7/1/2019

County Executive Office Schedule 3.2

Revenue Reconciliation

| | | | | | General | |
|---------|--|--------------|-------------|---------------|--------------|---|
| Account | Account Description | Amount | Off the Top | Direct Billed | Government | Description |
| C/A | 572800 Intra-Miscellaneous | \$541,167 | - | - | \$541,167 | 572800 Intra-Miscellaneous |
| C/A | 573400 Intra-Salary & Benefit Reimb | \$294,526 | - | \$294,526 | - | 573400 Intra-Salary & Benefit Reimb |
| | Total for C/A | \$835,693 | | \$294,526 | \$541,167 | |
| REV | 740020 Interest Invested Funds | (\$108) | - | - | (\$108) | 740020 Interest Invested Funds |
| | | | | | | 741270 Landfill Lease |
| REV | 741270 Landfill Lease Agreement | \$4,127,170 | - | - | \$4,127,170 | Agreement |
| REV | 741460 Rental of Buildings | \$490,479 | - | - | \$490,479 | 741460 Rental of Buildings |
| | | * | | | . | |
| REV | 771460 Public Defender Service | \$3,751 | - | - | \$3,751 | 771460 Public Defender Service |
| REV | 774710 Mobile Home Park | \$100,488 | - | - | \$100,488 | 774710 Mobile Home Park |
| REV | 95800 Other Environmental Services | | | | | 95800 Other Environmental |
| REV | 95800 Other Environmental Services | - | - | - | - | 777520 Reimbursement for |
| REV | 777520 Reimbursement for Services | \$500,344 | - | - | \$500,344 | |
| | | | | | | 777540 Reimbursement of |
| REV | 777540 Reimbursement of Salaries | \$1,007,561 | - | \$1,007,561 | - | Salaries |
| REV | 778150 Interfund Leases | \$75,000 | - | - | \$75,000 | 778150 Interfund Leases |
| REV | 778200 Interfund Miscellaneous | \$622,446 | - | - | \$622,446 | 778200 Interfund Miscellaneous |
| | | | | | | 778410 Interfund Admim |
| REV | 778410 Interfund Admim Services | \$147,933 | - | - | \$147,933 | Services |
| REV | 781360 Other Misc Revenue | \$25,782 | - | - | \$25,782 | 781360 Other Misc Revenue |
| REV | 781440 Witness Jury Fees-Employees | _ | - | _ | _ | 781440 Witness Jury Fees- Employees |
| REV | , , , | \$479,968 | _ | | | 790500 Operating Transfer-In |
| IXL V | 790500 Operating Transfer-In | ψ479,900 | _ | _ | ψ479,900 | 790500 Operating Transfer-in 790600 Contrib From Other |
| REV | 790600 Contrib From Other County Funds | \$6,798,657 | - | - | \$6,798,657 | County Funds |
| REV | 769270 City Rev Sharing | \$3,440,577 | - | - | | 769270 City Rev Sharing |
| | Total for REV | \$17,820,048 | | \$1,007,561 | \$16,812,487 | |

Total per Books \$18,655,741 Less General Government (\$17,353,654) Less Off the Top (\$1,302,087) Less Direct Billed Difference



Date Printed: 7/1/2019

County Executive Office Schedule 3.3

Labor Distribution Summary

| Staff Name | Salary | General Admin | CEO Admin Services | Coral Accounting | Flood Control | Gen County Admin | KPMG Consultants |
|------------------|-------------|---------------|-----------------------|---------------------|---------------|---------------------|---------------------|
| All Exec Staff | \$2,699,749 | = | \$179,336 | • | \$701 | \$2,051,085 | = |
| Total | \$2,699,749 | - | \$179,336 | | \$701 | \$2,051,085 | - |
| Total Percentage | 100.000% | 0.000% | 6.643% | 0.000% | 0.026% | 75.973% | 0.000% |

Date Printed: 7/1/2019

County Executive Office Schedule 3.3

Labor Distribution Summary

| Staff Name | Salary | 5 . | | | |
|------------------|-------------|--------|--------|-----------|-----------|
| All Exec Staff | \$2,699,749 | - | | - \$3,376 | \$465,251 |
| Total | \$2,699,749 | - | | - \$3,376 | \$465,251 |
| Total Percentage | 100.000% | 0.000% | 0.000% | 0.125% | 17.233% |



Date Printed: 7/1/2019

County Executive Office Schedule 3.4

Schedule of costs to be allocated

| | | Amount | General & Admin | CEO Admin Services | Coral Accounting | Flood Control | Gen County Admin | KPMG Consultants |
|---|---------|--------------|--------------------|-----------------------|---------------------|---------------|---------------------|---------------------|
| | Total % | | 0.000% | 6.643% | 0.000% | 0.026% | 75.973% | 0.000% |
| Wages and Benefits | | 1 | | | | | | |
| Salaries | | \$2,604,711 | - | \$173,023 | - | \$676 | \$1,978,882 | - |
| Benefits | | \$1,566,904 | - | \$104,085 | - | \$407 | \$1,190,427 | - |
| Wages and Benefits Subtotal | _ | \$4,171,615 | - | \$277,108 | - | \$1,083 | \$3,169,308 | - |
| Service And Supplies | DIST | İ | | | | | | |
| Salaries and Benefits Direct to Successor | PROP | \$678,062 | - | - | - | - | - | - |
| Salaries & Benefits direct to RCRMC | PROP | \$329,499 | - | - | - | - | - | - |
| Salaries & Benefits Indigent Def Dir | PROP | \$294,526 | - | - | - | - | - | - |
| 524660 Consultants | PROP | \$16,870,278 | - | - | - | - | - | \$16,870,278 |
| Other Services & Supplies | SAL | \$1,778,320 | - | \$118,128 | - | \$462 | \$1,351,046 | - |
| 537280 Interfund Exp | SAL | \$20,851 | - | \$1,385 | - | \$5 | \$15,841 | - |
| 546140 Capital Asset Equipment | DISA | \$9,450 | | | | | | |
| 572800 Intra Misc | DISA | (\$541,167) | | | | | | |
| 573400 Intra Salary | DISA | (\$294,526) | | | | | | |
| Services and Supplies Subtotal | _ | \$19,971,536 | - | \$119,513 | - | \$467 | \$1,366,887 | \$16,870,278 |
| Cost Adjustments | | 1 | | | | | | |
| 524660 Consultants (from 06.30.16) | ADJP | \$591,466 | - | - | - | - | - | \$591,466 |
| 546140 Capital Asset Equipment | DISA | (\$9,450) | | | | | | |
| 572800 Intra Misc | DISA | \$541,167 | | | | | | |
| 573400 Intra Salary | DISA | \$294,526 | | | | | | |
| Cost Adjustments Subtotal | _ | \$591,466 | - | - | - | - | - | \$591,466 |
| Reallocate Admin | | I | | | | | | |
| Functional Costs | _ | \$24,734,617 | | \$396,621 | | \$1,550 | \$4,536,196 | \$17,461,744 |



Date Printed: 7/1/2019

County Executive Office Schedule 3.4

Schedule of costs to be allocated (continued)

| Concedite of costs to be allocated (con | , | Amount | Successor Agency | RUHS | Indigent Defense/ Legislative | Unallowed |
|--|------------------|--------------|---------------------|-----------|-------------------------------------|-------------|
| | Total % | | 0.000% | 0.000% | 0.125% | 17.233% |
| Wages and Benefits | | | | | | |
| Salaries | | \$2,604,711 | - | - | \$3,257 | \$448,873 |
| Benefits | | \$1,566,904 | - | - | \$1,959 | \$270,026 |
| Wages and Benefits Subtotal | - | \$4,171,615 | - | - | \$5,217 | \$718,899 |
| Service And Supplies Salaries and Benefits Direct to Successor | DIST PROP | \$678,062 | \$678,062 | _ | _ | _ |
| Salaries & Benefits direct to RCRMC | PROP | \$329,499 | ψ070,00 <u>2</u> | \$329,499 | _ | _ |
| Salaries & Benefits Indigent Def Dir | PROP | \$294,526 | - | - | \$294,526 | _ |
| 524660 Consultants | PROP | \$16,870,278 | - | - | - | _ |
| Other Services & Supplies | SAL | \$1,778,320 | - | - | \$2,224 | \$306,460 |
| 537280 Interfund Exp | SAL | \$20,851 | - | - | \$26 | \$3,593 |
| 546140 Capital Asset Equipment | DISA | \$9,450 | | | | |
| 572800 Intra Misc | DISA | (\$541,167) | | | | |
| 573400 Intra Salary | DISA | (\$294,526) | | | | |
| Services and Supplies Subtotal | _ | \$19,971,536 | \$678,062 | \$329,499 | \$296,776 | \$310,053 |
| Cost Adjustments | | I | | | | |
| 524660 Consultants (from 06.30.16) | ADJP | \$591,466 | - | - | - | - |
| 546140 Capital Asset Equipment | DISA | (\$9,450) | | | | |
| 572800 Intra Misc | DISA | \$541,167 | | | | |
| 573400 Intra Salary | DISA | \$294,526 | | | | |
| Cost Adjustments Subtotal | _ | \$591,466 | - | - | - | - |
| Reallocate Admin | | I | | | | |
| Functional Costs | - | \$24,734,617 | \$678,062 | \$329,499 | \$301,992 | \$1,028,953 |
| | _ | | | | | |



Date Printed: 7/1/2019

County Executive Office Schedule 3.5

Service to Service Costs


| | | Second | CEO Admin | Coral | | Gen County | KPMG |
|--|----------------|-----------|-----------|------------|---------------|-------------|--------------|
| Department | First Incoming | Incoming | Services | Accounting | Flood Control | Admin | Consultants |
| 1- Building Depreciation | \$126,847 | (\$0) | \$2,034 | | \$8 | \$23,263 | \$89,549 |
| 2- Equipment Depreciation | \$3,921 | - | \$63 | | \$0 | \$719 | \$2,768 |
| 11001- County Executive Office | - | \$30,567 | \$490 | | \$2 | \$5,606 | \$21,579 |
| 13001- Auditor-Controller | - | \$5,594 | \$90 | | \$0 | \$1,026 | \$3,949 |
| 13002- Audits and Specialized Accounting | - | \$12,056 | \$193 | | \$1 | \$2,211 | \$8,511 |
| 13003- Payroll | - | (\$34) | (\$1) | | (\$0) | (\$6) | (\$24) |
| 15001- County Counsel | - | \$219,408 | \$3,518 | | \$14 | \$40,238 | \$154,894 |
| 11301- Human Resources | - | \$3,447 | \$55 | | \$0 | \$632 | \$2,433 |
| 73001- Purchasing | - | \$41,086 | \$659 | | \$3 | \$7,535 | \$29,005 |
| 72007- EDA Parking | - | \$2,465 | \$40 | | \$0 | \$452 | \$1,740 |
| Subtotals | \$130,768 | \$314,589 | \$7,141 | | \$28 | \$81,676 | \$314,406 |
| Functional Costs | \$24,734 | 1,617 | \$396,621 | | \$1,550 | \$4,536,196 | \$17,461,744 |
| Total Allocated Costs | \$25,179 | 9,974 | \$403,762 | | \$1,578 | \$4,617,872 | \$17,776,150 |



County Executive Office Schedule 3.5

Service to Service Costs (continued)

| | | Second | Successor | | Indigent Defense/ | |
|--|----------------|-----------|-----------|-----------|----------------------|-------------|
| Department | First Incoming | Incoming | Agency | RUHS | Legislative | Unallowed |
| 1- Building Depreciation | \$126,847 | (\$0) | \$3,477 | \$1,690 | \$1,549 | \$5,277 |
| 2- Equipment Depreciation | \$3,921 | - | \$107 | \$52 | \$48 | \$163 |
| 11001- County Executive Office | - | \$30,567 | \$838 | \$407 | \$373 | \$1,272 |
| 13001- Auditor-Controller | - | \$5,594 | \$153 | \$75 | \$68 | \$233 |
| 13002- Audits and Specialized Accounting | - | \$12,056 | \$330 | \$161 | \$147 | \$502 |
| 13003- Payroll | - | (\$34) | (\$1) | (\$0) | (\$0) | (\$1) |
| 15001- County Counsel | - | \$219,408 | \$6,015 | \$2,923 | \$2,679 | \$9,127 |
| 11301- Human Resources | - | \$3,447 | \$94 | \$46 | \$42 | \$143 |
| 73001- Purchasing | - | \$41,086 | \$1,126 | \$547 | \$502 | \$1,709 |
| 72007- EDA Parking | - | \$2,465 | \$68 | \$33 | \$30 | \$103 |
| Subtotals | \$130,768 | \$314,589 | \$12,209 | \$5,933 | \$5,437 | \$18,527 |
| Functional Costs | \$24,734 | ,617 | \$678,062 | \$329,499 | \$301,992 | \$1,028,953 |
| Total Allocated Costs | \$25,179 | ,974 | \$690,271 | \$335,432 | \$307,430 | \$1,047,479 |



Date Printed: 7/1/2019

Date Printed: 7/1/2019

County Executive Office Schedule 3.6.1

Detail Allocations - CEO Admin Services

| Department | Allocation Units | Allocation Percent | 1st Allocation | Direct Billed | Department Allocation | 2nd Allocation | Total |
|--|---------------------|-----------------------|----------------|---------------|--------------------------|----------------|-----------|
| 11301- Human Resources | 20,255 | 11.295% | \$45,033 | - | \$45,033 | \$570 | \$45,603 |
| 20001- Emergency Management | 1,222 | 0.681% | \$2,717 | - | \$2,717 | \$34 | \$2,751 |
| 22001- District Attorney | 2,212 | 1.233% | \$4,918 | - | \$4,918 | \$62 | \$4,980 |
| 23001- Riv Co Dep of Child Supt Svcs | 11,168 | 6.227% | \$24,830 | - | \$24,830 | \$314 | \$25,144 |
| 24001- Public Defender | 2,095 | 1.168% | \$4,658 | - | \$4,658 | \$59 | \$4,717 |
| 25001- Sheriff Administration | 3,725 | 2.077% | \$8,282 | - | \$8,282 | \$105 | \$8,387 |
| 26002- Probation | 1,950 | 1.087% | \$4,335 | - | \$4,335 | \$55 | \$4,390 |
| 27002- Fire Protection | 1,455 | 0.811% | \$3,235 | - | \$3,235 | \$41 | \$3,276 |
| 20200-31002- TLMA Administrative Services | 680 | 0.379% | \$1,512 | - | \$1,512 | \$19 | \$1,531 |
| 42004- Environmental Health | 598 | 0.333% | \$1,330 | - | \$1,330 | \$17 | \$1,346 |
| 42006- Animal Control Services | 2,061 | 1.149% | \$4,582 | - | \$4,582 | \$58 | \$4,640 |
| 40200-45001- Department of Waste Resources | 453 | 0.253% | \$1,007 | - | \$1,007 | \$13 | \$1,020 |
| 51001- DPSS Administration | 56,173 | 31.323% | \$124,891 | - | \$124,891 | \$1,580 | \$126,471 |
| 21050-52001- Local Initiative Admin DCA | 36,705 | 20.467% | \$81,607 | - | \$81,607 | \$1,032 | \$82,640 |
| 21450-53001- Office of Aging-Title III | 13,321 | 7.428% | \$29,617 | - | \$29,617 | \$375 | \$29,992 |
| 54001- Veterans Services | 10,171 | 5.672% | \$22,613 | - | \$22,613 | \$286 | \$22,900 |
| 63001- Cooperative Extension | 2,925 | 1.631% | \$6,503 | - | \$6,503 | \$82 | \$6,586 |
| 45500-74001- Information Technology | 12,165 | 6.783% | \$27,047 | - | \$27,047 | \$342 | \$27,389 |
| Subtotals | 179,334 | 100.000% | \$398,718 | | \$398,718 | \$5,044 | \$403,762 |
| Direct Billed | | | | | | | |
| Total Full Functional Cost | | | | | \$398,718 | | \$403,762 |

Allocation Basis: Direct Cost



Date Printed: 7/1/2019

County Executive Office Schedule 3.6.2

Detail Allocations - Flood Control

| | Allocation | Allocation | | | Department | | |
|-------------------------------------|------------|------------|----------------|---------------|------------|----------------|---------|
| Department | Units | Percent | 1st Allocation | Direct Billed | Allocation | 2nd Allocation | Total |
| 15100-947200- Flood Cont Dist Admin | 701 | 100.000% | \$1,559 | - | \$1,559 | \$20 | \$1,578 |
| Subtotals | 701 | 100.000% | \$1,559 | | \$1,559 | \$20 | \$1,578 |
| Direct Billed | | | | | | | |
| Total Full Functional Cost | | | | | \$1,559 | | \$1,578 |

Allocation Basis: Direct Hours

Date Printed: 7/1/2019

County Executive Office Schedule 3.6.3

Detail Allocations - Gen County Admin

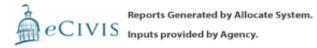
| Department | Allocation Units | Allocation Percent | 1st Allocation | Direct Billed | Department Allocation | 2nd Allocation | Total |
|---|---------------------|-----------------------|----------------|---------------|--------------------------|----------------|----------|
| 11001- County Executive Office | 24,440,972 | 0.670% | \$30,567 | - | \$30,567 | - | \$30,567 |
| 13001- Auditor-Controller | 7,626,400 | 0.209% | \$9,538 | - | \$9,538 | \$121 | \$9,660 |
| 13002- Audits and Specialized Accounting | 1,398,948 | 0.038% | \$1,750 | - | \$1,750 | \$22 | \$1,772 |
| 13003- Payroll | 2,425,897 | 0.067% | \$3,034 | - | \$3,034 | \$39 | \$3,073 |
| 15001- County Counsel | 15,238,585 | 0.418% | \$19,058 | - | \$19,058 | \$243 | \$19,301 |
| 11301- Human Resources | 25,583,999 | 0.702% | \$31,997 | - | \$31,997 | \$408 | \$32,404 |
| 73001- Purchasing | 3,726,163 | 0.102% | \$4,660 | - | \$4,660 | \$59 | \$4,720 |
| 72001- EDA FM - Admin | 5,521,796 | 0.151% | \$6,906 | - | \$6,906 | \$88 | \$6,994 |
| 72006- EDA Energy | 29,438,676 | 0.807% | \$36,818 | - | \$36,818 | \$469 | \$37,287 |
| 72007- EDA Parking | 1,913,939 | 0.052% | \$2,394 | - | \$2,394 | \$30 | \$2,424 |
| 10001- Board of Supervisors | 8,994,863 | 0.247% | \$11,249 | - | \$11,249 | \$143 | \$11,393 |
| 10002- Assessment Appeals Board | 836,168 | 0.023% | \$1,046 | - | \$1,046 | \$13 | \$1,059 |
| 11021- Interest on Trans & Teeter | 42,759 | 0.001% | \$53 | - | \$53 | \$1 | \$54 |
| 11029- Legislative-Admin Support | 2,472,326 | 0.068% | \$3,092 | - | \$3,092 | \$39 | \$3,131 |
| 11033- Confidential Court Orders | 431,047 | 0.012% | \$539 | - | \$539 | \$7 | \$546 |
| 30500-11035- Mitigation Project Operation | 20,000 | 0.001% | \$25 | - | \$25 | \$0 | \$25 |
| 22450-11036- Wc-Mshcp | 3,819,549 | 0.105% | \$4,777 | - | \$4,777 | \$61 | \$4,838 |
| 11038- EO Subfund Operations | 751,492 | 0.021% | \$940 | - | \$940 | \$12 | \$952 |
| 11039- Court Facilities | 1,777,267 | 0.049% | \$2,223 | - | \$2,223 | \$28 | \$2,251 |
| 11043- Court Reporting Transcripts | 1,101,271 | 0.030% | \$1,377 | - | \$1,377 | \$18 | \$1,395 |
| 11044- Grand Jury Admin | 393,873 | 0.011% | \$493 | - | \$493 | \$6 | \$499 |
| 11050- Natl Pollutant Dschrg Elim Sys | 654,187 | 0.018% | \$818 | - | \$818 | \$10 | \$829 |



Date Printed: 7/1/2019

County Executive Office Schedule 3.6.3

| Department | Allocation Units | Allocation Percent | 1st Allocation | Direct Billed | Department Allocation | 2nd Allocation | Total |
|---|---------------------|-----------------------|----------------|---------------|--------------------------|----------------|----------|
| 21410-11052- Comm Red Recid Grant | 90,406 | 0.002% | \$113 | - | \$113 | \$1 | \$115 |
| 11099- Indigent Defense | 10,989,821 | 0.301% | \$13,745 | - | \$13,745 | \$175 | \$13,920 |
| 22000-11303- Air Quality Division | 379,701 | 0.010% | \$475 | - | \$475 | \$6 | \$481 |
| 45860-11306- Delta Dental PPO | 520,403 | 0.014% | \$651 | - | \$651 | \$8 | \$659 |
| 46020-11307- Property Insurance | 6,290,938 | 0.173% | \$7,868 | - | \$7,868 | \$100 | \$7,968 |
| 46100-11308- Workers Compensation | 11,126,492 | 0.305% | \$13,915 | - | \$13,915 | \$177 | \$14,093 |
| 46000-11309- Malpractice Insurance | 3,441,791 | 0.094% | \$4,305 | - | \$4,305 | \$55 | \$4,359 |
| 45960-11310- Liability Insurance | 15,585,266 | 0.427% | \$19,492 | - | \$19,492 | \$248 | \$19,740 |
| 46080-11311- Unemployment Insurance | 172,829 | 0.005% | \$216 | - | \$216 | \$3 | \$219 |
| 46060-11312- STD Disability Insurance | 613,266 | 0.017% | \$767 | - | \$767 | \$10 | \$777 |
| 46040-11313- Safety Loss Control | 2,696,118 | 0.074% | \$3,372 | - | \$3,372 | \$43 | \$3,415 |
| 47000-11318- Temporary Assistance | 4,579,310 | 0.126% | \$5,727 | - | \$5,727 | \$73 | \$5,800 |
| 45800-11320- Exclusive Provider Option | 14,672,954 | 0.402% | \$18,351 | - | \$18,351 | \$234 | \$18,585 |
| 50000-11321- Internal Service Fund | 2,034,055 | 0.056% | \$2,544 | - | \$2,544 | \$32 | \$2,576 |
| 46100-11322- Employee Assistance Services | 1,746,853 | 0.048% | \$2,185 | - | \$2,185 | \$28 | \$2,213 |
| 45920-11325- Local Advantage Blythe Dental | 2,184 | 0.000% | \$3 | - | \$3 | \$0 | \$3 |
| 45900-11326- Local Advantage Plus Dental | 56,702 | 0.002% | \$71 | - | \$71 | \$1 | \$72 |
| 46120-11329- Occupational Health & Wellness | 3,425,392 | 0.094% | \$4,284 | - | \$4,284 | \$55 | \$4,339 |
| 46100-11330- Culture of Health | 838,250 | 0.023% | \$1,048 | - | \$1,048 | \$13 | \$1,062 |
| 22050-11501- CFD Assessment Dist Admin | 683,425 | 0.019% | \$855 | - | \$855 | \$11 | \$866 |
| 12001- Assessor | 26,410,209 | 0.724% | \$33,030 | - | \$33,030 | \$421 | \$33,451 |
| 12002- County Clerk-Recorder | 21,502,090 | 0.590% | \$26,892 | - | \$26,892 | \$343 | \$27,234 |



Date Printed: 7/1/2019

County Executive Office Schedule 3.6.3

| Department | Allocation Units | Allocation Percent | 1st Allocation | Direct Billed | Department Allocation | 2nd Allocation | Total |
|--|---------------------|-----------------------|----------------|---------------|--------------------------|----------------|-----------|
| 45100-12003- Records Mgmt & Archives | 1,235,163 | 0.034% | \$1,545 | | \$1,545 | \$20 | \$1,564 |
| Program | 1,233,103 | 0.00470 | Ψ1,545 | | ψ1,040 | ΨΣΟ | Ψ1,504 |
| 33600-12004- CREST | 3,181,002 | 0.087% | \$3,978 | - | \$3,978 | \$51 | \$4,029 |
| 45100-12005- Archives | 110,824 | 0.003% | \$139 | - | \$139 | \$2 | \$140 |
| 14001- Treasurer-Tax Collector | 14,225,276 | 0.390% | \$17,791 | - | \$17,791 | \$227 | \$18,018 |
| 17001- Registrar of Voters | 10,424,933 | 0.286% | \$13,038 | - | \$13,038 | \$166 | \$13,204 |
| 21100-19001- AgencyAdministration | 6,139,556 | 0.168% | \$7,678 | - | \$7,678 | \$98 | \$7,776 |
| 21350-19002- HUD-CDBG Home Grants | 2,152,068 | 0.059% | \$2,692 | - | \$2,692 | \$34 | \$2,726 |
| 21550-19003- Workforce Development | 9,676,638 | 0.265% | \$12,102 | - | \$12,102 | \$154 | \$12,256 |
| 40600-19004- Housing Authority (County) | 11,378,444 | 0.312% | \$14,231 | - | \$14,231 | \$181 | \$14,412 |
| 21100-19005- Single Family Revenue Bond | 1,524,282 | 0.042% | \$1,906 | - | \$1,906 | \$24 | \$1,931 |
| 21200-19007- EDA/County Free Library | 6,088,764 | 0.167% | \$7,615 | - | \$7,615 | \$97 | \$7,712 |
| 60045-19009- Successor Agency to the RDA | 1,991,664 | 0.055% | \$2,491 | - | \$2,491 | \$32 | \$2,523 |
| 21100-19010- Economic Development | 3,989,198 | 0.109% | \$4,989 | - | \$4,989 | \$64 | \$5,053 |
| 22100-19107- County Airports | 3,050,710 | 0.084% | \$3,815 | - | \$3,815 | \$49 | \$3,864 |
| 22200-19201- Fair And National Date Fest | 3,666,098 | 0.101% | \$4,585 | - | \$4,585 | \$58 | \$4,643 |
| 19301- Edward Dean Museum | 485,632 | 0.013% | \$607 | - | \$607 | \$8 | \$615 |
| 20001- Emergency Management | 19,980,495 | 0.548% | \$24,989 | - | \$24,989 | \$318 | \$25,307 |
| 22001- District Attorney | 121,685,811 | 3.337% | \$152,187 | - | \$152,187 | \$1,938 | \$154,126 |
| 22002- District Attorney Forensic | 453,054 | 0.012% | \$567 | - | \$567 | \$7 | \$574 |
| 23001- Riv Co Dep of Child Supt Svcs | 34,786,653 | 0.954% | \$43,506 | - | \$43,506 | \$554 | \$44,060 |
| 24001- Public Defender | 41,595,392 | 1.141% | \$52,022 | - | \$52,022 | \$663 | \$52,684 |
| 25001- Sheriff Administration | 14,074,998 | 0.386% | \$17,603 | - | \$17,603 | \$224 | \$17,827 |



Date Printed: 7/1/2019

County Executive Office Schedule 3.6.3

| Department | Allocation Units | Allocation Percent | 1st Allocation | Direct Billed | Department Allocation | 2nd Allocation | Total |
|--|---------------------|-----------------------|----------------|---------------|--------------------------|----------------|-----------|
| 25002- Sheriff Support | 48,798,308 | 1.338% | \$61,030 | - | \$61,030 | \$777 | \$61,807 |
| 25003- Sheriff Patrol | 332,239,978 | 9.112% | \$415,518 | - | \$415,518 | \$5,292 | \$420,811 |
| 25004- Sheriff Corrections | 219,257,611 | 6.013% | \$274,216 | - | \$274,216 | \$3,493 | \$277,709 |
| 25005- Sheriff Court Services | 30,258,663 | 0.830% | \$37,843 | - | \$37,843 | \$482 | \$38,325 |
| 25006- CAC Security | 960,287 | 0.026% | \$1,201 | - | \$1,201 | \$15 | \$1,216 |
| 25007- Ben Clark Training Center | 12,876,123 | 0.353% | \$16,104 | - | \$16,104 | \$205 | \$16,309 |
| 25010- Sheriff Coroner | 11,147,873 | 0.306% | \$13,942 | - | \$13,942 | \$178 | \$14,120 |
| 25011- Sheriff -Public Administrator | 1,901,853 | 0.052% | \$2,379 | - | \$2,379 | \$30 | \$2,409 |
| 22250-25051- Sheriff Cal-ID | 4,304,097 | 0.118% | \$5,383 | - | \$5,383 | \$69 | \$5,452 |
| 22250-25052- Sheriff Cal-DNA | 525,082 | 0.014% | \$657 | - | \$657 | \$8 | \$665 |
| 22250-25053- Sheriff Cal-Photo | 85,483 | 0.002% | \$107 | - | \$107 | \$1 | \$108 |
| 26001- Juvenile Hall | 40,096,200 | 1.100% | \$50,147 | - | \$50,147 | \$639 | \$50,785 |
| 26002- Probation | 62,750,355 | 1.721% | \$78,479 | - | \$78,479 | \$1,000 | \$79,479 |
| 26004- Court Placement Care | 25,134 | 0.001% | \$31 | - | \$31 | \$0 | \$32 |
| 26007- Administration & Support | 11,561,611 | 0.317% | \$14,460 | - | \$14,460 | \$184 | \$14,644 |
| 27001- Cont & Land Aqu-Fire | 1,765 | 0.000% | \$2 | - | \$2 | \$0 | \$2 |
| 27002- Fire Protection | 132,016,550 | 3.621% | \$165,108 | - | \$165,108 | \$2,103 | \$167,210 |
| 27004- Fire Protection-Contract Svc | 99,917,100 | 2.740% | \$124,962 | - | \$124,962 | \$1,592 | \$126,554 |
| 28001- Agricultural Commisioner | 5,776,354 | 0.158% | \$7,224 | - | \$7,224 | \$92 | \$7,316 |
| 51215-29001- Local Agency Formation Comm | 766,361 | 0.021% | \$958 | - | \$958 | \$12 | \$971 |
| 20200-31002- TLMA Administrative Services | 9,021,594 | 0.247% | \$11,283 | - | \$11,283 | \$144 | \$11,427 |
| 20200-31003- Consolidated Counter Services | 2,351,265 | 0.064% | \$2,941 | - | \$2,941 | \$37 | \$2,978 |

Date Printed: 7/1/2019

County Executive Office Schedule 3.6.3

| Department | Allocation Units | Allocation Percent | 1st Allocation | Direct Billed | Department Allocation | 2nd Allocation | Total |
|--|---------------------|-----------------------|----------------|---------------|--------------------------|----------------|-----------|
| 20200-31005- Environmental Programs | 383,783 | 0.011% | \$480 | - | \$480 | \$6 | \$486 |
| 20250-31101- Building & Safety | 5,445,958 | 0.149% | \$6,811 | - | \$6,811 | \$87 | \$6,898 |
| 31201- Planning | 6,425,221 | 0.176% | \$8,036 | - | \$8,036 | \$102 | \$8,138 |
| 20000-31301- Transportation | 50,766,438 | 1.392% | \$63,491 | - | \$63,491 | \$809 | \$64,300 |
| 31302- Surveyor | 4,407,163 | 0.121% | \$5,512 | - | \$5,512 | \$70 | \$5,582 |
| 22400-31304- Supervisorial Dist No 4 | 381,944 | 0.010% | \$478 | - | \$478 | \$6 | \$484 |
| 20000-31305- Transportation Const Projects | 95,560,185 | 2.621% | \$119,513 | - | \$119,513 | \$1,522 | \$121,035 |
| 20008-31307- Transportation Equipment | 5,999,851 | 0.165% | \$7,504 | - | \$7,504 | \$96 | \$7,599 |
| 22650-31308- TLMA ALUC | 454,830 | 0.012% | \$569 | - | \$569 | \$7 | \$576 |
| 31401- Code Enforcement | 7,758,815 | 0.213% | \$9,704 | - | \$9,704 | \$124 | \$9,827 |
| 41001- MH-Public Guardian | 4,602,849 | 0.126% | \$5,757 | - | \$5,757 | \$73 | \$5,830 |
| 41002- RUHS- Behavioral Health Treatment | 168,155,179 | 4.612% | \$210,305 | - | \$210,305 | \$2,679 | \$212,983 |
| 41003- Detention | 20,093,486 | 0.551% | \$25,130 | - | \$25,130 | \$320 | \$25,450 |
| 41004- MH Administration | 40,406,216 | 1.108% | \$50,534 | - | \$50,534 | \$644 | \$51,178 |
| 41005- Mental Health Substance Abuse | 19,068,661 | 0.523% | \$23,848 | - | \$23,848 | \$304 | \$24,152 |
| 42001- RUHS- Public Health | 67,489,827 | 1.851% | \$84,407 | - | \$84,407 | \$1,075 | \$85,482 |
| 42002- California Childrens Services | 21,402,198 | 0.587% | \$26,767 | - | \$26,767 | \$341 | \$27,108 |
| 42004- Environmental Health | 27,013,417 | 0.741% | \$33,785 | - | \$33,785 | \$430 | \$34,215 |
| 42006- Animal Control Services | 24,444,333 | 0.670% | \$30,571 | - | \$30,571 | \$389 | \$30,961 |
| 40050-43001- RUHS - Medical Center | 543,044,956 | 14.893% | \$679,163 | - | \$679,163 | \$8,651 | \$687,814 |
| 43002- Med Indigent Services Program | 2,839,071 | 0.078% | \$3,551 | - | \$3,551 | \$45 | \$3,596 |
| 43003- Correctional Health Systems | 46,290,933 | 1.270% | \$57,894 | - | \$57,894 | \$737 | \$58,632 |

Date Printed: 7/1/2019

County Executive Office Schedule 3.6.3

| Department | Allocation Units | Allocation Percent | 1st Allocation | Direct Billed | Department Allocation | 2nd Allocation | Total |
|--|---------------------|-----------------------|----------------|---------------|--------------------------|----------------|-----------|
| 43006- RUHS - Community Health Clinics | 28,435,735 | 0.780% | \$35,563 | - | \$35,563 | \$453 | \$36,016 |
| 40200-45001- Department of Waste Resources | 79,629,610 | 2.184% | \$99,589 | - | \$99,589 | \$1,268 | \$100,858 |
| 51001- DPSS Administration | 441,182,114 | 12.100% | \$551,768 | - | \$551,768 | \$7,028 | \$558,796 |
| 21300-51006- DPSS - Homeless | 326,237 | 0.009% | \$408 | - | \$408 | \$5 | \$413 |
| 21050-52001- Local Initiative Admin DCA | 2,599,315 | 0.071% | \$3,251 | - | \$3,251 | \$41 | \$3,292 |
| 21050-52002- DCA-Local Initiative Program | 3,821,503 | 0.105% | \$4,779 | - | \$4,779 | \$61 | \$4,840 |
| 21050-52003- DCA-Other Programs | 322,301 | 0.009% | \$403 | - | \$403 | \$5 | \$408 |
| 21450-53001- Office of Aging-Title III | 7,978,446 | 0.219% | \$9,978 | - | \$9,978 | \$127 | \$10,105 |
| 54001- Veterans Services | 1,595,394 | 0.044% | \$1,995 | - | \$1,995 | \$25 | \$2,021 |
| 63001- Cooperative Extension | 632,852 | 0.017% | \$791 | - | \$791 | \$10 | \$802 |
| 47200-72002- EDA-Custodial Services | 13,815,728 | 0.379% | \$17,279 | - | \$17,279 | \$220 | \$17,499 |
| 47210-72003- EDA-Maintenance Services | 30,198,402 | 0.828% | \$37,768 | - | \$37,768 | \$481 | \$38,249 |
| 47220-72004- EDA-Real Estate | 69,492,966 | 1.906% | \$86,912 | - | \$86,912 | \$1,107 | \$88,019 |
| 72005- EDA-Project Management | 7,097,928 | 0.195% | \$8,877 | - | \$8,877 | \$113 | \$8,990 |
| 72008- EDA-Capital Projects | 1,095,072 | 0.030% | \$1,370 | - | \$1,370 | \$17 | \$1,387 |
| 45600-73003- Printing Services | 109,878 | 0.003% | \$137 | - | \$137 | \$2 | \$139 |
| 45700-73004- Supply Services | 4,813,027 | 0.132% | \$6,019 | - | \$6,019 | \$77 | \$6,096 |
| 45300-73005- Fleet Services | 19,904,869 | 0.546% | \$24,894 | - | \$24,894 | \$317 | \$25,211 |
| 45620-73006- Central Mail Services | 3,077,421 | 0.084% | \$3,849 | - | \$3,849 | \$49 | \$3,898 |
| 45500-74001- Information Technology | 71,844,408 | 1.970% | \$89,853 | - | \$89,853 | \$1,144 | \$90,997 |
| 74004- RCIT Pass Thru | 14,528,827 | 0.398% | \$18,171 | - | \$18,171 | \$231 | \$18,402 |
| 45520-74006- RCIT Communications Solutions | 12,658,494 | 0.347% | \$15,831 | - | \$15,831 | \$202 | \$16,033 |



Date Printed: 7/1/2019

County Executive Office Schedule 3.6.3

Detail Allocations - Gen County Admin (continued)

| | Allocation | Allocation | | | Department | | |
|---|---------------|------------|----------------|---------------|-------------|----------------|-------------|
| Department | Units | Percent | 1st Allocation | Direct Billed | Allocation | 2nd Allocation | Total |
| 22570-74009- RCIT Geographical Info System | 1,588,411 | 0.044% | \$1,987 | - | \$1,987 | \$25 | \$2,012 |
| 925002- CORAL-General Govt | 576,943 | 0.016% | \$722 | - | \$722 | \$9 | \$731 |
| 25400-931104- Regnl Parks & Open-Space Dist | 13,207,192 | 0.362% | \$16,518 | - | \$16,518 | \$210 | \$16,728 |
| 51470-937001- Van Horn Regional Treatment | 155,841 | 0.004% | \$195 | - | \$195 | \$2 | \$197 |
| 25800-938001- RCCFC - Agency | 23,570,578 | 0.646% | \$29,479 | - | \$29,479 | \$375 | \$29,854 |
| 15100-947200- Flood Cont Dist Admin | 10,010,611 | 0.275% | \$12,520 | - | \$12,520 | \$159 | \$12,679 |
| 51360-960001- Law Library | 1,194,707 | 0.033% | \$1,494 | - | \$1,494 | \$19 | \$1,513 |
| 900101-915301- Various CSAs | 9,317,929 | 0.256% | \$11,654 | - | \$11,654 | \$148 | \$11,802 |
| 00- All Other | 4,000,703 | 0.110% | \$5,004 | - | \$5,004 | \$64 | \$5,067 |
| Subtotals | 3,646,223,690 | 100.000% | \$4,560,178 | | \$4,560,178 | \$57,694 | \$4,617,872 |
| Direct Billed | | | | | | | |
| Total Full Functional Cost | | | | | \$4,560,178 | | \$4,617,872 |

Allocation Basis: Expenditures per dept ID excluding, capital, transfers and debt

Date Printed: 7/1/2019

County Executive Office Schedule 3.6.4

Detail Allocations - KPMG Consultants

| Department | Allocation Units | Allocation Percent | 1st Allocation | Direct Billed | Department Allocation | 2nd Allocation | Total |
|-------------------------------------|---------------------|-----------------------|----------------|---------------|--------------------------|----------------|--------------|
| 11301- Human Resources | 25,746 | 0.357% | \$62,719 | - | \$62,719 | | \$63,513 |
| 72001- EDA FM - Admin | 18,490 | 0.257% | \$45,043 | - | \$45,043 | \$570 | \$45,613 |
| 22001- District Attorney | 1,195,738 | 16.594% | \$2,912,908 | - | \$2,912,908 | \$36,853 | \$2,949,761 |
| 24001- Public Defender | 407,483 | 5.655% | \$992,659 | - | \$992,659 | \$12,559 | \$1,005,218 |
| 25001- Sheriff Administration | 491,023 | 6.814% | \$1,196,169 | - | \$1,196,169 | \$15,134 | \$1,211,303 |
| 25002- Sheriff Support | 154,247 | 2.141% | \$375,757 | - | \$375,757 | \$4,754 | \$380,511 |
| 25003- Sheriff Patrol | 1,258,065 | 17.459% | \$3,064,741 | - | \$3,064,741 | \$38,774 | \$3,103,516 |
| 25004- Sheriff Corrections | 1,181,990 | 16.403% | \$2,879,417 | - | \$2,879,417 | \$36,429 | \$2,915,846 |
| 26002- Probation | 2,189,437 | 30.384% | \$5,333,634 | - | \$5,333,634 | \$67,479 | \$5,401,114 |
| 31201- Planning | 43,045 | 0.597% | \$104,861 | - | \$104,861 | \$1,327 | \$106,188 |
| 31401- Code Enforcement | 14,466 | 0.201% | \$35,240 | - | \$35,240 | \$446 | \$35,686 |
| 41003- Detention | 8,020 | 0.111% | \$19,537 | - | \$19,537 | \$247 | \$19,785 |
| 42006- Animal Control Services | 9,161 | 0.127% | \$22,317 | - | \$22,317 | \$282 | \$22,599 |
| 51001- DPSS Administration | 159,471 | 2.213% | \$388,483 | - | \$388,483 | \$4,915 | \$393,398 |
| 45300-73005- Fleet Services | 18,037 | 0.250% | \$43,939 | - | \$43,939 | \$556 | \$44,495 |
| 45500-74001- Information Technology | 31,458 | 0.437% | \$76,634 | - | \$76,634 | \$970 | \$77,604 |
| Subtotals | 7,205,877 | 100.000% | \$17,554,061 | | \$17,554,061 | \$222,088 | \$17,776,150 |
| Direct Billed | | | | | | | |
| Total Full Functional Cost | | | | | \$17,554,061 | | \$17,776,150 |

Allocation Basis: Direct Cost

Date Printed: 7/1/2019

County Executive Office Schedule 3.6.5

Detail Allocations - Successor Agency

| | Allocation | Allocation | | | Department | | |
|--|------------|------------|----------------|---------------|------------|----------------|-----------|
| Department | Units | Percent | 1st Allocation | Direct Billed | Allocation | 2nd Allocation | Total |
| 60045-19009- Successor Agency to the RDA | 100 | 100.000% | \$681,647 | (\$678,062) | \$3,585 | \$8,624 | \$12,209 |
| Subtotals | 100 | 100.000% | \$681,647 | (\$678,062) | \$3,585 | \$8,624 | \$12,209 |
| Direct Billed | | | | | \$678,062 | | \$678,062 |
| Total Full Functional Cost | | | | | \$681,647 | | \$690,271 |

Allocation Basis: Direct cost

Date Printed: 7/1/2019

County Executive Office Schedule 3.6.6

Detail Allocations - RUHS

| | Allocation | Allocation | | | Department | | |
|------------------------------------|------------|------------|----------------|---------------|------------|----------------|-----------|
| Department | Units | Percent | 1st Allocation | Direct Billed | Allocation | 2nd Allocation | Total |
| 40050-43001- RUHS - Medical Center | 100 | 100.000% | \$331,241 | (\$329,499) | \$1,742 | \$4,191 | \$5,933 |
| Subtotals | 100 | 100.000% | \$331,241 | (\$329,499) | \$1,742 | \$4,191 | \$5,933 |
| Direct Billed | | | | | \$329,499 | | \$329,499 |
| Total Full Functional Cost | | | | | \$331,241 | | \$335,432 |

Allocation Basis: Direct Cost

Date Printed: 7/1/2019

County Executive Office Schedule 3.6.7

Detail Allocations - Indigent Defense/ Legislative

| | | Allocation | Allocation | | | Department | | |
|-------------------------|----------------|------------|------------|----------------|---------------|------------|----------------|-----------|
| Department | | Units | Percent | 1st Allocation | Direct Billed | Allocation | 2nd Allocation | Total |
| 11099- Indigent Defense | | 3,376 | 100.000% | \$303,589 | (\$294,526) | \$9,063 | \$3,841 | \$12,904 |
| | Subtotals | 3,376 | 100.000% | \$303,589 | (\$294,526) | \$9,063 | \$3,841 | \$12,904 |
| | Direct Billed | | | | | \$294,526 | | \$294,526 |
| Total Full Fu | ınctional Cost | | | | | \$303,589 | | \$307,430 |

Allocation Basis: Direct Cost

Date Printed: 7/1/2019

County Executive Office Schedule 3.7

Summary of Allocated Costs

| Department | Total | CEO Admin Services | Coral Accounting | Flood Control | Gen County Admin | KPMG Consultants | Successor Agency |
|---|-----------|-----------------------|---------------------|---------------|---------------------|---------------------|---------------------|
| 11001- County Executive Office | \$30,567 | - | - | - | \$30,567 | - | - |
| 13001- Auditor-Controller | \$9,660 | - | - | - | \$9,660 | - | - |
| 13002- Audits and Specialized Accounting | \$1,772 | - | - | - | \$1,772 | - | - |
| 13003- Payroll | \$3,073 | - | - | - | \$3,073 | - | - |
| 15001- County Counsel | \$19,301 | - | - | - | \$19,301 | - | - |
| 11301- Human Resources | \$141,520 | \$45,603 | - | - | \$32,404 | \$63,513 | - |
| 73001- Purchasing | \$4,720 | - | - | - | \$4,720 | - | - |
| 72001- EDA FM - Admin | \$52,607 | - | - | - | \$6,994 | \$45,613 | - |
| 72006- EDA Energy | \$37,287 | - | - | - | \$37,287 | - | - |
| 72007- EDA Parking | \$2,424 | - | - | - | \$2,424 | - | - |
| Subtotal for CSD | \$302,930 | \$45,603 | - | - | \$148,201 | \$109,126 | - |
| 10001- Board of Supervisors | \$11,393 | 1 _ | _ | _ | \$11,393 | | _ |
| 10002- Assessment Appeals Board | \$1,059 | | | | \$1,059 | | |
| 11021- Interest on Trans & Teeter | \$54 | _ | _ | _ | \$54 | _ | _ |
| 11029- Legislative-Admin Support | \$3,131 | _ | _ | _ | \$3,131 | _ | _ |
| 11033- Confidential Court Orders | \$546 | - | _ | _ | \$546 | _ | _ |
| 30500-11035- Mitigation Project Operation | \$25 | - | _ | _ | \$25 | _ | _ |
| 22450-11036- Wc-Mshcp | \$4,838 | - | _ | _ | \$4,838 | _ | _ |
| 11038- EO Subfund Operations | \$952 | - | _ | _ | \$952 | _ | _ |
| 11039- Court Facilities | \$2,251 | - | _ | - | \$2,251 | - | - |
| 11043- Court Reporting Transcripts | \$1,395 | - | - | - | \$1,395 | - | - |
| 11044- Grand Jury Admin | \$499 | - | - | - | \$499 | - | - |

Date Printed: 7/1/2019

County Executive Office Schedule 3.7

| Department | Total | CEO Admin Services | Coral Accounting | Flood Control | Gen County Admin | KPMG Consultants | Successor Agency |
|---|----------|-----------------------|---------------------|---------------|---------------------|---------------------|---------------------|
| 11050- Natl Pollutant Dschrg Elim Sys | \$829 | - | - | - | \$829 | - | - |
| 21410-11052- Comm Red Recid Grant | \$115 | - | - | - | \$115 | - | - |
| 11099- Indigent Defense | \$26,823 | - | - | - | \$13,920 | - | - |
| 22000-11303- Air Quality Division | \$481 | - | - | | \$481 | - | - |
| 45860-11306- Delta Dental PPO | \$659 | - | - | - | \$659 | - | - |
| 46020-11307- Property Insurance | \$7,968 | - | - | | \$7,968 | - | - |
| 46100-11308- Workers Compensation | \$14,093 | - | - | - | \$14,093 | - | - |
| 46000-11309- Malpractice Insurance | \$4,359 | - | - | | \$4,359 | - | - |
| 45960-11310- Liability Insurance | \$19,740 | - | - | - | \$19,740 | - | - |
| 46080-11311- Unemployment Insurance | \$219 | - | - | - | \$219 | - | - |
| 46060-11312- STD Disability Insurance | \$777 | - | - | - | \$777 | - | - |
| 46040-11313- Safety Loss Control | \$3,415 | - | - | - | \$3,415 | - | - |
| 47000-11318- Temporary Assistance | \$5,800 | - | - | . <u>-</u> | \$5,800 | - | - |
| 45800-11320- Exclusive Provider Option | \$18,585 | - | - | - | \$18,585 | - | - |
| 50000-11321- Internal Service Fund | \$2,576 | - | - | - | \$2,576 | - | - |
| 46100-11322- Employee Assistance Services | \$2,213 | - | - | | \$2,213 | - | - |
| 45920-11325- Local Advantage Blythe Dental | \$3 | - | - | - | \$3 | - | - |
| 45900-11326- Local Advantage Plus Dental | \$72 | - | - | | \$72 | - | - |
| 46120-11329- Occupational Health & Wellness | \$4,339 | - | - | | \$4,339 | - | - |
| 46100-11330- Culture of Health | \$1,062 | - | - | | \$1,062 | - | - |
| 22050-11501- CFD Assessment Dist Admin | \$866 | - | - | - | \$866 | - | - |
| 12001- Assessor | \$33,451 | - | - | | \$33,451 | - | - |
| 12002- County Clerk-Recorder | \$27,234 | - | - | - | \$27,234 | - | - |
| | | | | | | | |



Date Printed: 7/1/2019

County Executive Office Schedule 3.7

| Department | Total | Services | Coral Accounting | Flood Control | Gen County Admin | KPMG Consultants | Successor |
|--|-------------|------------|---------------------|-----------------|---------------------|---------------------|-----------|
| 45100-12003- Records Mgmt & Archives | \$1,564 | Services - | Accounting | - Flood Control | \$1,564 | Consultants | Agency |
| Program 33600-12004- CREST | \$4,029 | - | - | - | \$4,029 | - | - |
| 45100-12005- Archives | \$140 | - | - | - | \$140 | - | - |
| 14001- Treasurer-Tax Collector | \$18,018 | - | - | - | \$18,018 | - | - |
| 17001- Registrar of Voters | \$13,204 | - | - | | \$13,204 | - | - |
| 21100-19001- AgencyAdministration | \$7,776 | - | - | | \$7,776 | - | - |
| 21350-19002- HUD-CDBG Home Grants | \$2,726 | - | - | - | \$2,726 | - | - |
| 21550-19003- Workforce Development | \$12,256 | - | - | | \$12,256 | - | - |
| 40600-19004- Housing Authority (County) | \$14,412 | - | - | - | \$14,412 | - | - |
| 21100-19005- Single Family Revenue Bond | \$1,931 | - | - | - | \$1,931 | - | - |
| 21200-19007- EDA/County Free Library | \$7,712 | - | - | - | \$7,712 | - | - |
| 60045-19009- Successor Agency to the RDA | \$14,731 | - | - | - | \$2,523 | - | \$12,209 |
| 21100-19010- Economic Development | \$5,053 | - | - | - | \$5,053 | - | - |
| 22100-19107- County Airports | \$3,864 | - | - | - | \$3,864 | - | - |
| 22200-19201- Fair And National Date Fest | \$4,643 | - | - | - | \$4,643 | - | - |
| 19301- Edward Dean Museum | \$615 | - | - | - | \$615 | - | - |
| 20001- Emergency Management | \$28,058 | \$2,751 | - | - | \$25,307 | - | - |
| 22001- District Attorney | \$3,108,867 | \$4,980 | - | - | \$154,126 | \$2,949,761 | - |
| 22002- District Attorney Forensic | \$574 | - | - | - | \$574 | - | - |
| 23001- Riv Co Dep of Child Supt Svcs | \$69,205 | \$25,144 | - | - | \$44,060 | - | - |
| 24001- Public Defender | \$1,062,619 | \$4,717 | - | - | \$52,684 | \$1,005,218 | - |
| 25001- Sheriff Administration | \$1,237,517 | \$8,387 | - | - | \$17,827 | \$1,211,303 | - |
| 25002- Sheriff Support | \$442,319 | - | - | - | \$61,807 | \$380,511 | - |

Date Printed: 7/1/2019

County Executive Office Schedule 3.7

| | | CEO Admin | Coral | | Gen County | KPMG | Successor |
|--|-------------|-----------|------------|---------------|------------|-------------|-----------|
| Department | Total | Services | Accounting | Flood Control | Admin | Consultants | Agency |
| 25003- Sheriff Patrol | \$3,524,327 | - | - | - | \$420,811 | \$3,103,516 | - |
| 25004- Sheriff Corrections | \$3,193,555 | - | - | - | \$277,709 | \$2,915,846 | - |
| 25005- Sheriff Court Services | \$38,325 | - | - | - | \$38,325 | - | - |
| 25006- CAC Security | \$1,216 | - | - | - | \$1,216 | - | - |
| 25007- Ben Clark Training Center | \$16,309 | - | - | - | \$16,309 | - | - |
| 25010- Sheriff Coroner | \$14,120 | - | - | - | \$14,120 | - | - |
| 25011- Sheriff -Public Administrator | \$2,409 | - | - | - | \$2,409 | - | - |
| 22250-25051- Sheriff Cal-ID | \$5,452 | - | - | - | \$5,452 | - | - |
| 22250-25052- Sheriff Cal-DNA | \$665 | - | - | - | \$665 | - | - |
| 22250-25053- Sheriff Cal-Photo | \$108 | - | - | - | \$108 | - | - |
| 26001- Juvenile Hall | \$50,785 | - | - | - | \$50,785 | - | - |
| 26002- Probation | \$5,484,983 | \$4,390 | - | - | \$79,479 | \$5,401,114 | - |
| 26004- Court Placement Care | \$32 | - | - | - | \$32 | - | - |
| 26007- Administration & Support | \$14,644 | - | - | - | \$14,644 | - | - |
| 27001- Cont & Land Aqu-Fire | \$2 | - | - | - | \$2 | - | - |
| 27002- Fire Protection | \$170,486 | \$3,276 | - | - | \$167,210 | - | - |
| 27004- Fire Protection-Contract Svc | \$126,554 | - | - | - | \$126,554 | - | - |
| 28001- Agricultural Commisioner | \$7,316 | - | - | - | \$7,316 | - | - |
| 51215-29001- Local Agency Formation Comm | \$971 | - | - | - | \$971 | - | - |
| 20200-31002- TLMA Administrative Services | \$12,958 | \$1,531 | - | - | \$11,427 | - | - |
| 20200-31003- Consolidated Counter Services | \$2,978 | - | - | - | \$2,978 | - | - |
| 20200-31005- Environmental Programs | \$486 | - | - | - | \$486 | - | - |
| 20250-31101- Building & Safety | \$6,898 | - | - | - | \$6,898 | - | - |
| | , | | | | | | |



Date Printed: 7/1/2019

County Executive Office Schedule 3.7

| Department | Total | CEO Admin Services | Coral Accounting | Flood Control | Gen County Admin | KPMG Consultants | Successor Agency |
|--|-------------|-----------------------|---------------------|---------------|---------------------|---------------------|---------------------|
| 31201- Planning | \$114,326 | - | - | - | \$8,138 | \$106,188 | - |
| 20000-31301- Transportation | \$64,300 | - | - | . <u>-</u> | \$64,300 | - | - |
| 31302- Surveyor | \$5,582 | - | - | . <u>-</u> | \$5,582 | - | - |
| 22400-31304- Supervisorial Dist No 4 | \$484 | - | - | - | \$484 | - | - |
| 20000-31305- Transportation Const Projects | \$121,035 | - | - | . <u>-</u> | \$121,035 | - | - |
| 20008-31307- Transportation Equipment | \$7,599 | - | - | - | \$7,599 | - | - |
| 22650-31308- TLMA ALUC | \$576 | - | - | - | \$576 | - | - |
| 31401- Code Enforcement | \$45,513 | - | - | - | \$9,827 | \$35,686 | - |
| 41001- MH-Public Guardian | \$5,830 | - | - | - | \$5,830 | - | - |
| 41002- RUHS- Behavioral Health Treatment | \$212,983 | - | - | - | \$212,983 | - | - |
| 41003- Detention | \$45,235 | - | - | . <u>-</u> | \$25,450 | \$19,785 | - |
| 41004- MH Administration | \$51,178 | - | - | - | \$51,178 | - | - |
| 41005- Mental Health Substance Abuse | \$24,152 | - | - | - | \$24,152 | - | - |
| 42001- RUHS- Public Health | \$85,482 | - | - | - | \$85,482 | - | - |
| 42002- California Childrens Services | \$27,108 | - | - | - | \$27,108 | - | - |
| 42004- Environmental Health | \$35,561 | \$1,346 | - | | \$34,215 | - | - |
| 42006- Animal Control Services | \$58,200 | \$4,640 | - | - | \$30,961 | \$22,599 | - |
| 40050-43001- RUHS - Medical Center | \$693,747 | - | - | | \$687,814 | - | - |
| 43002- Med Indigent Services Program | \$3,596 | - | - | | \$3,596 | - | - |
| 43003- Correctional Health Systems | \$58,632 | - | - | | \$58,632 | - | - |
| 43006- RUHS - Community Health Clinics | \$36,016 | - | - | | \$36,016 | - | - |
| 40200-45001- Department of Waste Resources | \$101,878 | \$1,020 | - | | \$100,858 | - | - |
| 51001- DPSS Administration | \$1,078,665 | \$126,471 | - | - | \$558,796 | \$393,398 | - |
| | | | | | | | |



Date Printed: 7/1/2019

County Executive Office Schedule 3.7

| | | CEO Admin | Coral | | Gen County | KPMG | Successor |
|---|-----------|-----------|------------|---------------|------------|-------------|-----------|
| Department | Total | Services | Accounting | Flood Control | Admin | Consultants | Agency |
| 21300-51006- DPSS - Homeless | \$413 | - | - | - | \$413 | - | - |
| 21050-52001- Local Initiative Admin DCA | \$85,932 | \$82,640 | - | - | \$3,292 | - | - |
| 21050-52002- DCA-Local Initiative Program | \$4,840 | - | - | - | \$4,840 | - | - |
| 21050-52003- DCA-Other Programs | \$408 | - | - | - | \$408 | - | - |
| 21450-53001- Office of Aging-Title III | \$40,097 | \$29,992 | - | - | \$10,105 | - | - |
| 54001- Veterans Services | \$24,920 | \$22,900 | - | - | \$2,021 | - | - |
| 63001- Cooperative Extension | \$7,387 | \$6,586 | - | - | \$802 | - | - |
| 47200-72002- EDA-Custodial Services | \$17,499 | - | - | - | \$17,499 | - | - |
| 47210-72003- EDA-Maintenance Services | \$38,249 | - | - | - | \$38,249 | - | - |
| 47220-72004- EDA-Real Estate | \$88,019 | - | - | - | \$88,019 | - | - |
| 72005- EDA-Project Management | \$8,990 | - | - | - | \$8,990 | - | - |
| 72008- EDA-Capital Projects | \$1,387 | - | - | - | \$1,387 | - | - |
| 45600-73003- Printing Services | \$139 | - | - | - | \$139 | - | - |
| 45700-73004- Supply Services | \$6,096 | - | - | - | \$6,096 | - | - |
| 45300-73005- Fleet Services | \$69,707 | - | - | - | \$25,211 | \$44,495 | - |
| 45620-73006- Central Mail Services | \$3,898 | - | - | - | \$3,898 | - | - |
| 45500-74001- Information Technology | \$195,990 | \$27,389 | - | - | \$90,997 | \$77,604 | - |
| 74004- RCIT Pass Thru | \$18,402 | - | - | - | \$18,402 | - | - |
| 45520-74006- RCIT Communications Solutions | \$16,033 | - | - | - | \$16,033 | - | - |
| 22570-74009- RCIT Geographical Info System | \$2,012 | - | - | - | \$2,012 | - | - |
| 925002- CORAL-General Govt | \$731 | - | - | - | \$731 | - | - |
| 25400-931104- Regnl Parks & Open-Space Dist | \$16,728 | - | - | - | \$16,728 | - | - |
| 51470-937001- Van Horn Regional Treatment | \$197 | - | - | - | \$197 | - | - |

Date Printed: 7/1/2019

County Executive Office Schedule 3.7

| Department | Total | CEO Admin Services | Coral Accounting | Flood Control | Gen County Admin | KPMG Consultants | Successor Agency |
|---------------------------------------|---------------|-----------------------|---------------------|---------------|---------------------|---------------------|---------------------|
| 25800-938001- RCCFC - Agency | \$29,854 | - | - | - | \$29,854 | - | - |
| 15100-947200- Flood Cont Dist Admin | \$14,258 | - | - | \$1,578 | \$12,679 | - | - |
| 51360-960001- Law Library | \$1,513 | - | - | - | \$1,513 | - | - |
| 900101-915301- Various CSAs | \$11,802 | - | - | | \$11,802 | - | - |
| 00- All Other | \$5,067 | - | - | - | \$5,067 | - | - |
| Totals | \$22,830,407 | \$403,762 | | \$1,578 | \$4,617,872 | \$17,776,150 | \$12,209 |
| Direct Billed | \$1,302,087 | | | | | | \$678,062 |
| Total Full Functional Cost | \$24,132,494 | \$403,762 | | \$1,578 | \$4,617,872 | \$17,776,150 | \$690,271 |
| Less Direct Billed | (\$1,302,087) | | | | | | (\$678,062) |
| Less CSD Amounts | (\$302,930) | (\$45,603) | - | - | (\$148,201) | (\$109,126) | - |
| Total Receiving Department Allocation | \$22,527,478 | \$358,159 | - | \$1,578 | \$4,469,671 | \$17,667,024 | \$12,209 |

Date Printed: 7/1/2019

County Executive Office Schedule 3.7

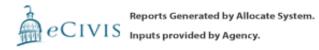
| Cummary of Amountain Court (communica) | | | Indigent |
|---|-----------|------|-------------------------|
| Department | Total | RUHS | Defense/ Legislative |
| 11001- County Executive Office | \$30,567 | - | - |
| 13001- Auditor-Controller | \$9,660 | - | - |
| 13002- Audits and Specialized Accounting | \$1,772 | - | - |
| 13003- Payroll | \$3,073 | - | - |
| 15001- County Counsel | \$19,301 | - | - |
| 11301- Human Resources | \$141,520 | - | - |
| 73001- Purchasing | \$4,720 | - | - |
| 72001- EDA FM - Admin | \$52,607 | - | - |
| 72006- EDA Energy | \$37,287 | - | - |
| 72007- EDA Parking | \$2,424 | - | - |
| Subtotal for CSD | \$302,930 | - | - |
| | ' | | |
| 10001- Board of Supervisors | \$11,393 | - | - |
| 10002- Assessment Appeals Board | \$1,059 | - | - |
| 11021- Interest on Trans & Teeter | \$54 | - | - |
| 11029- Legislative-Admin Support | \$3,131 | - | - |
| 11033- Confidential Court Orders | \$546 | - | - |
| 30500-11035- Mitigation Project Operation | \$25 | - | - |
| 22450-11036- Wc-Mshcp | \$4,838 | - | - |
| 11038- EO Subfund Operations | \$952 | - | - |
| 11039- Court Facilities | \$2,251 | - | - |
| 11043- Court Reporting Transcripts | \$1,395 | - | - |
| 11044- Grand Jury Admin | \$499 | - | - |



Date Printed: 7/1/2019

County Executive Office Schedule 3.7

| Parantina and | Department Total | | Indigent Defense/ Legislative |
|---|------------------|------|-------------------------------------|
| Department 11050- Natl Pollutant Dschrg Elim Sys | \$829 | RUHS | Legislative |
| 21410-11052- Comm Red Recid Grant | \$115 | - | - |
| 11099- Indigent Defense | \$26,823 | - | \$12,904 |
| 22000-11303- Air Quality Division | \$481 | - | - |
| 45860-11306- Delta Dental PPO | \$659 | - | - |
| 46020-11307- Property Insurance | \$7,968 | - | - |
| 46100-11308- Workers Compensation | \$14,093 | - | - |
| 46000-11309- Malpractice Insurance | \$4,359 | - | - |
| 45960-11310- Liability Insurance | \$19,740 | - | - |
| 46080-11311- Unemployment Insurance | \$219 | - | - |
| 46060-11312- STD Disability Insurance | \$777 | - | - |
| 46040-11313- Safety Loss Control | \$3,415 | - | - |
| 47000-11318- Temporary Assistance | \$5,800 | - | - |
| 45800-11320- Exclusive Provider Option | \$18,585 | - | - |
| 50000-11321- Internal Service Fund | \$2,576 | - | - |
| 46100-11322- Employee Assistance Services | \$2,213 | - | - |
| 45920-11325- Local Advantage Blythe Dental | \$3 | - | - |
| 45900-11326- Local Advantage Plus Dental | \$72 | - | - |
| 46120-11329- Occupational Health & Wellness | \$4,339 | - | - |
| 46100-11330- Culture of Health | \$1,062 | - | - |
| 22050-11501- CFD Assessment Dist Admin | \$866 | - | - |
| 12001- Assessor | \$33,451 | - | - |
| 12002- County Clerk-Recorder | \$27,234 | - | - |



Date Printed: 7/1/2019

County Executive Office Schedule 3.7

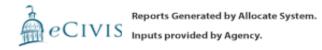
| | | | Indigent Defense/ |
|--|-------------|------|----------------------|
| Department | Total | RUHS | Legislative |
| 45100-12003- Records Mgmt & Archives Program | \$1,564 | - | - |
| 33600-12004- CREST | \$4,029 | - | - |
| 45100-12005- Archives | \$140 | - | - |
| 14001- Treasurer-Tax Collector | \$18,018 | - | - |
| 17001- Registrar of Voters | \$13,204 | - | - |
| 21100-19001- AgencyAdministration | \$7,776 | - | - |
| 21350-19002- HUD-CDBG Home Grants | \$2,726 | - | - |
| 21550-19003- Workforce Development | \$12,256 | - | - |
| 40600-19004- Housing Authority (County) | \$14,412 | - | - |
| 21100-19005- Single Family Revenue Bond | \$1,931 | - | - |
| 21200-19007- EDA/County Free Library | \$7,712 | - | - |
| 60045-19009- Successor Agency to the RDA | \$14,731 | - | - |
| 21100-19010- Economic Development | \$5,053 | - | - |
| 22100-19107- County Airports | \$3,864 | - | - |
| 22200-19201- Fair And National Date Fest | \$4,643 | - | - |
| 19301- Edward Dean Museum | \$615 | - | - |
| 20001- Emergency Management | \$28,058 | - | - |
| 22001- District Attorney | \$3,108,867 | - | - |
| 22002- District Attorney Forensic | \$574 | - | - |
| 23001- Riv Co Dep of Child Supt Svcs | \$69,205 | - | - |
| 24001- Public Defender | \$1,062,619 | - | - |
| 25001- Sheriff Administration | \$1,237,517 | - | - |
| 25002- Sheriff Support | \$442,319 | - | - |



Date Printed: 7/1/2019

County Executive Office Schedule 3.7

| Department | Total | RUHS | Indigent Defense/ Legislative |
|--|-------------|------|-------------------------------------|
| 25003- Sheriff Patrol | \$3,524,327 | - | - |
| 25004- Sheriff Corrections | \$3,193,555 | - | - |
| 25005- Sheriff Court Services | \$38,325 | - | - |
| 25006- CAC Security | \$1,216 | - | - |
| 25007- Ben Clark Training Center | \$16,309 | - | - |
| 25010- Sheriff Coroner | \$14,120 | - | - |
| 25011- Sheriff -Public Administrator | \$2,409 | - | - |
| 22250-25051- Sheriff Cal-ID | \$5,452 | - | - |
| 22250-25052- Sheriff Cal-DNA | \$665 | - | - |
| 22250-25053- Sheriff Cal-Photo | \$108 | - | - |
| 26001- Juvenile Hall | \$50,785 | - | - |
| 26002- Probation | \$5,484,983 | - | - |
| 26004- Court Placement Care | \$32 | - | - |
| 26007- Administration & Support | \$14,644 | - | - |
| 27001- Cont & Land Aqu-Fire | \$2 | - | - |
| 27002- Fire Protection | \$170,486 | - | - |
| 27004- Fire Protection-Contract Svc | \$126,554 | - | - |
| 28001- Agricultural Commisioner | \$7,316 | - | - |
| 51215-29001- Local Agency Formation Comm | \$971 | - | - |
| 20200-31002- TLMA Administrative Services | \$12,958 | - | - |
| 20200-31003- Consolidated Counter Services | \$2,978 | - | - |
| 20200-31005- Environmental Programs | \$486 | - | - |
| 20250-31101- Building & Safety | \$6,898 | - | - |



Date Printed: 7/1/2019

County Executive Office Schedule 3.7

| Department | Total | RUHS | Indigent Defense/ Legislative |
|--|-------------|---------|-------------------------------------|
| 31201- Planning | \$114,326 | - | - |
| 20000-31301- Transportation | \$64,300 | - | - |
| 31302- Surveyor | \$5,582 | - | - |
| 22400-31304- Supervisorial Dist No 4 | \$484 | - | - |
| 20000-31305- Transportation Const Projects | \$121,035 | - | - |
| 20008-31307- Transportation Equipment | \$7,599 | - | - |
| 22650-31308- TLMA ALUC | \$576 | - | - |
| 31401- Code Enforcement | \$45,513 | - | - |
| 41001- MH-Public Guardian | \$5,830 | - | - |
| 41002- RUHS- Behavioral Health Treatment | \$212,983 | - | - |
| 41003- Detention | \$45,235 | - | - |
| 41004- MH Administration | \$51,178 | - | - |
| 41005- Mental Health Substance Abuse | \$24,152 | - | - |
| 42001- RUHS- Public Health | \$85,482 | - | - |
| 42002- California Childrens Services | \$27,108 | - | - |
| 42004- Environmental Health | \$35,561 | - | - |
| 42006- Animal Control Services | \$58,200 | - | - |
| 40050-43001- RUHS - Medical Center | \$693,747 | \$5,933 | - |
| 43002- Med Indigent Services Program | \$3,596 | - | - |
| 43003- Correctional Health Systems | \$58,632 | - | - |
| 43006- RUHS - Community Health Clinics | \$36,016 | - | - |
| 40200-45001- Department of Waste Resources | \$101,878 | - | - |
| 51001- DPSS Administration | \$1,078,665 | - | - |



Date Printed: 7/1/2019


County Executive Office Schedule 3.7

| Donostrona | Total | RUHS | Indigent Defense/ Legislative |
|---|-----------|------|-------------------------------------|
| Department 21300-51006- DPSS - Homeless | \$413 | - | Legislative |
| 21050-52001- Local Initiative Admin DCA | \$85,932 | - | - |
| 21050-52002- DCA-Local Initiative Program | \$4,840 | - | - |
| 21050-52003- DCA-Other Programs | \$408 | - | - |
| 21450-53001- Office of Aging-Title III | \$40,097 | - | - |
| 54001- Veterans Services | \$24,920 | - | - |
| 63001- Cooperative Extension | \$7,387 | - | - |
| 47200-72002- EDA-Custodial Services | \$17,499 | - | - |
| 47210-72003- EDA-Maintenance Services | \$38,249 | - | - |
| 47220-72004- EDA-Real Estate | \$88,019 | - | - |
| 72005- EDA-Project Management | \$8,990 | - | - |
| 72008- EDA-Capital Projects | \$1,387 | - | - |
| 45600-73003- Printing Services | \$139 | - | - |
| 45700-73004- Supply Services | \$6,096 | - | - |
| 45300-73005- Fleet Services | \$69,707 | - | - |
| 45620-73006- Central Mail Services | \$3,898 | - | - |
| 45500-74001- Information Technology | \$195,990 | - | - |
| 74004- RCIT Pass Thru | \$18,402 | - | - |
| 45520-74006- RCIT Communications Solutions | \$16,033 | - | - |
| 22570-74009- RCIT Geographical Info System | \$2,012 | - | - |
| 925002- CORAL-General Govt | \$731 | - | - |
| 25400-931104- Regnl Parks & Open-Space Dist | \$16,728 | - | - |
| 51470-937001- Van Horn Regional Treatment | \$197 | - | - |

Date Printed: 7/1/2019

County Executive Office Schedule 3.7

| | Total | RUHS | Indigent Defense/ |
|---------------------------------------|---------------|-------------|-------------------|
| Department | | кипъ | Legislative |
| 25800-938001- RCCFC - Agency | \$29,854 | - | - |
| 15100-947200- Flood Cont Dist Admin | \$14,258 | - | - |
| 51360-960001- Law Library | \$1,513 | - | - |
| 900101-915301- Various CSAs | \$11,802 | - | - |
| 00- All Other | \$5,067 | - | - |
| Totals | \$22,830,407 | \$5,933 | \$12,904 |
| Direct Billed | \$1,302,087 | \$329,499 | \$294,526 |
| Total Full Functional Cost | \$24,132,494 | \$335,432 | \$307,430 |
| Less Direct Billed | (\$1,302,087) | (\$329,499) | (\$294,526) |
| Less CSD Amounts | (\$302,930) | - | - |
| Total Receiving Department Allocation | \$22,527,478 | \$5,933 | \$12,904 |



Date Printed: 7/1/2019

Auditor-Controller Schedule 4.1

Narrative

The Auditor-Controller is the chief accounting and disbursing officer of the County. The responsibilities of the Controller function includes providing the County of Riverside with professional fiscal leadership through accounting, disbursement and audit services, monitoring financial performance and providing financial reports, information and advice. Further, the Auditor-Controller assists in development of sound financial management policies and procedures. The Auditor-Controller is responsible for reviewing, proposing, and installing accounting systems and improved methods, controls and forms. In addition, the Auditor-Controller maintains appropriation and budgetary controls, provides financial reports, and examines accounting records of departments and special districts for which the Board of Supervisors is the governing body. Salaries and benefits are analyzed by each employee's time and are allocated by function. Services and supply costs are allocated based on salary distribution percentages except where a cost can be directly identified to a function. The direct bills recorded in General Accounting include multiple function costs but can not be broken out separately so they are included in the General Accounting function as a whole. The Auditor-Controller's office is divided into the following functions:

Budget Preparation- Allocates cost based on expenditures per department.

Claims & Disb- Allocates cost based on the number of vendor warrant journal lines by department.

Capital Asset - Allocates cost based on the number of capital assets per department.

General Acctg- Allocates costs based on number of processed journal lines per department.

Internal Audit Support- Allocates Auditor-Controller administrative cost directly to Internal Audit function for further allocation: see Narrative Schedule 5.1.

Specialized Acctg Supt- Allocates Auditor-Controller administrative cost directly to Specialized Accounting function for further allocation; See Narrative Schedule 5.1.

Internal Payroll Support-Allocates Auditor-Controller administrative cost directly to the Payroll function for further allocation; see Narrative Schedule 6.1.

External Audit- Allocates associated cost for external audit based on direct billing per department.

DPSS Administration- Allocates the cost of DPSS administration based on direct cost identifed through hours worked.

Direct Service- Allocates the cost of Direct service based on cost.



Date Printed: 7/1/2019

Auditor-Controller Schedule 4.2

Revenue Reconciliation

| | | | | | General |
|---------|------------------------------------|---------------|-------------|---------------|---|
| Account | Account Description | Amount | Off the Top | Direct Billed | Government Description |
| C/A | 572000 Intra-DPSS | \$206,000 | - | \$206,000 | - 572000 Intra-DPSS |
| C/A | 574000 Intra-In Direct Costs | \$411,840 | - | \$411,840 | - 574000 Intra-In Direct Costs |
| C/A | 572800 Intra-Misc. | \$217,921 | - | \$216,210 | \$1,711 572800 Intra-Misc. |
| | Total for C/A | \$835,761 | | \$834,050 | \$1,711 |
| REV | 770500 Auditor-Accounting Fees | \$88,890 | - | \$88,875 | \$15 770500 Auditor-Accounting Fees |
| REV | 777520 Reimbursement For Services | \$73,153 | - | \$66,895 | 777520 Reimbursement For \$6,258 Services |
| REV | 778200 Interfnd -Miscellaneous | \$38,441 | - | \$38,441 | - 778200 Interfnd -Miscellaneous |
| REV | 778280 Interfnd -Reimb For Service | \$24,480 | - | \$24,480 | 778280 Interfnd -Reimb For - Service |
| REV | 781000 Contractual Revenue | \$107,150,638 | - | - | \$107,150,638 781000 Contractual Revenue |
| REV | 781080 Cash Over-Short | \$8,253 | - | - | \$8,253 781080 Cash Over-Short |
| REV | 781100 El Sobrante Land Fill | \$3,525,822 | - | - | \$3,525,822 781100 El Sobrante Land Fill |
| REV | 781120 Rebates & Refunds | \$10,100 | - | - | \$10,100 781120 Rebates & Refunds |
| REV | 781140 Unclaimed Money | \$38 | - | - | \$38 781140 Unclaimed Money |
| REV | 781360 Other Misc Revenue | \$220 | - | - | \$220 781360 Other Misc Revenue |
| REV | 700020-764500 Non Departmental Rev | \$540,655,357 | - | - | 700020-764500 Non \$540,655,357 Departmental Rev |
| | Total for REV | \$651,575,392 | | \$218,691 | \$651,356,701 |

Total per Books \$652,411,153 Less General Government (\$651,358,412) Less Off the Top Less Direct Billed

Difference



Date Printed: 7/1/2019

Auditor-Controller Schedule 4.3

| | | | Decidence | | | | Indonesia Accelle |
|--------------------------|-----------|---------------|-----------------------|---------------|---------------|---------------|---------------------------|
| Staff Name | Salary | General Admin | Budget Preparation | Claims & Disb | Capital Asset | General Acctg | Internal Audit Support |
| Alan Zhao | \$60,068 | - | | - | - | - | - |
| Andrea Smith | \$51,334 | - | - | - | - | - | - |
| Andrew Johnson | \$67,538 | - | - | \$56,039 | - | \$11,499 | - |
| Angelle Straka | \$69,724 | - | - | \$69,724 | - | - | - |
| April Ashley | \$58,262 | - | - | | - | - | - |
| Arturo Cabrera | \$22,223 | - | - | | - | - | - |
| Brian Burkland | \$110,446 | \$70,758 | - | | - | - | \$8,732 |
| Carmen Lorga | \$12,784 | - | - | \$4,173 | - | \$8,611 | - |
| Carnergie Bowen | \$25,183 | \$16,134 | - | | - | - | \$1,991 |
| Caroline Kim | \$61,431 | - | - | \$61,431 | - | - | - |
| Caroline Santos | \$70,968 | - | - | | \$6,194 | \$64,774 | - |
| Christopher Reid | \$43,802 | - | - | \$43,802 | - | - | - |
| Crisanta Arandia | \$74,083 | - | - | - | - | - | - |
| Denene Guzman | \$73,202 | - | - | \$71,834 | - | \$1,368 | - |
| Donna Greenlee | \$107,416 | - | - | - | - | - | - |
| Eilliana Vasquez Soto | \$11,979 | - | - | - | - | - | - |
| Elsa McKinney | \$7,461 | - | - | \$7,461 | - | - | - |
| Esteban Hernandez Flores | \$97,148 | - | - | - | \$11,084 | \$86,064 | - |
| Evangelina Gregorio | \$88,161 | - | - | \$6,944 | - | \$81,217 | - |
| Eveny Salinas | \$55,306 | - | - | - | - | - | - |
| Farzana Ezzat | \$185,635 | \$118,929 | - | - | - | - | \$14,677 |
| Feng Ming Kao | \$85,819 | - | - | - | - | - | - |
| Frank Partida | \$5,167 | - | - | | - | - | - |
| Genevieve Phelps | \$60,267 | - | - | \$59,934 | - | \$333 | - |
| Gladys Smith | \$76,134 | - | - | | - | \$76,134 | - |
| Hablework Mamo | \$77,333 | - | - | \$544 | - | \$76,789 | - |

Date Printed: 7/1/2019

Auditor-Controller Schedule 4.3

| | | | Budget | | | | Internal Audit |
|-------------------------|-----------|---------------|-------------|---------------|---------------|---------------|----------------|
| Staff Name | Salary | General Admin | Preparation | Claims & Disb | Capital Asset | General Acctg | Support |
| Heydee Koury | \$79,310 | - | \$7,393 | \$40,664 | - | \$31,253 | - |
| Jason King | \$55,605 | - | - | \$696 | - | \$54,909 | - |
| Jean Marcynyszyn | \$65,765 | \$42,133 | - | - | - | - | \$5,200 |
| Jilly Humbert | \$63,149 | - | - | - | - | - | - |
| Judy Green | \$68,149 | \$43,661 | - | - | - | - | \$5,388 |
| Khanh Truong | \$72,157 | - | - | - | - | - | - |
| Kristen Chavez | \$78,565 | - | - | - | - | - | - |
| Laura Hosking Deguire | \$27,895 | - | - | - | - | - | - |
| Lillian Allala | \$34,929 | \$22,377 | - | - | - | - | \$2,762 |
| Linda Dodson | \$5,162 | - | - | \$5,162 | - | - | - |
| Lisa Smith | \$18,535 | - | - | - | - | - | - |
| Louise Roberson | \$59,993 | - | - | \$59,993 | - | - | - |
| Lucinda Rizk | \$48,658 | - | - | \$48,658 | - | - | - |
| Lynne Howarth | \$704 | - | - | - | - | - | - |
| Maria Gonzalez | \$76,841 | - | - | \$75,568 | - | \$1,273 | - |
| Maria Ybanez | \$77,333 | - | - | - | \$51,693 | \$25,640 | - |
| Marilou Tolentino | \$85,993 | - | - | - | - | - | - |
| Mary Yip | \$75,588 | - | - | - | - | \$75,588 | - |
| Michael Nunez | \$938 | - | - | - | - | - | - |
| Misley Wang | \$85,804 | - | \$44,246 | \$27,156 | - | \$14,402 | - |
| Nhat Nguyen | \$10,781 | - | - | - | - | \$10,781 | - |
| Pamela Elias | \$141,248 | - | - | - | - | - | - |
| Patricia Hughes | \$68,258 | - | - | \$22,410 | - | \$45,848 | - |
| Paul Angulo | \$210,222 | \$134,681 | - | - | - | - | \$16,621 |
| Paul Robles | \$77,347 | - | - | - | \$2,089 | \$75,258 | - |
| Raffaal Dominnik Nowden | \$34,494 | \$22,099 | - | - | - | - | \$2,727 |
| | | | | | | | |

Date Printed: 7/1/2019

Auditor-Controller Schedule 4.3

| Staff Name | Salary | General Admin | Budget Preparation | Claims & Disb | Capital Asset | General Acctg | Internal Audit Support |
|-------------------------|-------------|---------------|-----------------------|---------------|---------------|---------------|---------------------------|
| Reginald Arhin | \$19,507 | - | \$19,507 | - | - | - | - |
| Roselyne Prasad | \$43,681 | - | - | - | - | - | - |
| Sandy Armijo | \$11,933 | - | \$11,256 | - | - | \$677 | - |
| Selene Duran | \$41,687 | - | - | - | - | - | - |
| Sommixay Loeun | \$88,202 | - | - | - | - | - | - |
| Susan Porte | \$101,401 | - | - | \$78,644 | - | \$22,757 | - |
| Susana Garcia-Bocanegra | \$102,695 | - | \$12,543 | \$13,297 | - | \$76,855 | - |
| Tanya Harris | \$140,812 | - | \$2,659 | \$48,082 | - | \$90,071 | - |
| Yvonne Beingesser | \$66,684 | - | - | \$66,589 | - | \$95 | - |
| Total | \$3,898,899 | \$470,772 | \$97,603 | \$868,804 | \$71,060 | \$932,197 | \$58,098 |
| Total Percentage | 100.000% | 12.074% | 2.503% | 22.283% | 1.823% | 23.909% | 1.490% |



Date Printed: 7/1/2019

Auditor-Controller Schedule 4.3

| | ecialized ctg Supt | Internal Payroll Support | External Audit | DPSS Administration | | Property Tax/ |
|-----------------------------------|-----------------------|-----------------------------|----------------|------------------------|----------------|---------------|
| | | | | Aummistration | Direct Service | Unallowable |
| | | - | - | - | - | \$60,068 |
| Andrea Smith \$51,334 | - | - | - | - | - | \$51,334 |
| Andrew Johnson \$67,538 | - | - | - | - | - | - |
| Angelle Straka \$69,724 | - | - | - | - | - | - |
| April Ashley \$58,262 | - | - | - | - | - | \$58,262 |
| Arturo Cabrera \$22,223 | - | - | - | - | - | \$22,223 |
| Brian Burkland \$110,446 | \$3,712 | \$27,244 | - | - | - | - |
| Carmen Lorga \$12,784 | - | - | - | - | - | - |
| Carnergie Bowen \$25,183 | \$846 | \$6,212 | - | - | - | - |
| Caroline Kim \$61,431 | - | - | - | - | - | - |
| Caroline Santos \$70,968 | - | - | - | - | - | - |
| Christopher Reid \$43,802 | - | - | - | - | - | - |
| Crisanta Arandia \$74,083 | - | - | - | - | - | \$74,083 |
| Denene Guzman \$73,202 | - | - | - | - | - | - |
| Donna Greenlee \$107,416 | - | - | - | - | - | \$107,416 |
| Eilliana Vasquez Soto \$11,979 | - | - | - | - | - | \$11,979 |
| Elsa McKinney \$7,461 | - | - | - | - | - | - |
| Esteban Hernandez Flores \$97,148 | - | - | - | - | - | - |
| Evangelina Gregorio \$88,161 | - | - | - | - | - | - |
| Eveny Salinas \$55,306 | - | - | - | - | - | \$55,306 |
| Farzana Ezzat \$185,635 | \$6,239 | \$45,790 | - | - | - | - |
| Feng Ming Kao \$85,819 | - | - | - | - | - | \$85,819 |
| Frank Partida \$5,167 | - | - | - | - | - | \$5,167 |
| Genevieve Phelps \$60,267 | - | - | - | - | - | - |
| Gladys Smith \$76,134 | - | - | - | - | - | - |
| Hablework Mamo \$77,333 | - | - | - | - | - | - |

Date Printed: 7/1/2019

Auditor-Controller Schedule 4.3

| Staff Name | Salary | Specialized Acctg Supt | Internal Payroll Support | External Audit | DPSS Administration | Direct Service | Property Tax/ Unallowable |
|-------------------------|-----------|---------------------------|--------------------------|----------------|------------------------|----------------|------------------------------|
| Heydee Koury | \$79,310 | - Accig cupi | - | - | - | - | - |
| Jason King | \$55,605 | - | - | - | _ | - | - |
| Jean Marcynyszyn | \$65,765 | | \$16,222 | - | _ | - | - |
| Jilly Humbert | \$63,149 | - | - | - | _ | - | \$63,149 |
| Judy Green | \$68,149 | \$2,290 | \$16,810 | - | _ | - | - |
| Khanh Truong | \$72,157 | - | - | - | - | - | \$72,157 |
| Kristen Chavez | \$78,565 | - | - | - | - | - | \$78,565 |
| Laura Hosking Deguire | \$27,895 | - | - | - | - | - | \$27,895 |
| Lillian Allala | \$34,929 | \$1,174 | \$8,616 | - | - | - | - |
| Linda Dodson | \$5,162 | - | - | - | - | - | - |
| Lisa Smith | \$18,535 | - | - | - | - | - | \$18,535 |
| Louise Roberson | \$59,993 | - | - | - | - | - | - |
| Lucinda Rizk | \$48,658 | - | - | - | - | - | - |
| Lynne Howarth | \$704 | - | - | - | - | - | \$704 |
| Maria Gonzalez | \$76,841 | - | - | - | - | - | - |
| Maria Ybanez | \$77,333 | - | - | - | - | - | - |
| Marilou Tolentino | \$85,993 | - | - | - | - | - | \$85,993 |
| Mary Yip | \$75,588 | - | - | - | - | - | - |
| Michael Nunez | \$938 | - | - | - | - | - | \$938 |
| Misley Wang | \$85,804 | - | - | - | - | - | - |
| Nhat Nguyen | \$10,781 | - | - | - | - | - | - |
| Pamela Elias | \$141,248 | - | - | - | - | - | \$141,248 |
| Patricia Hughes | \$68,258 | - | - | - | - | - | - |
| Paul Angulo | \$210,222 | \$7,065 | \$51,855 | - | - | - | - |
| Paul Robles | \$77,347 | - | - | - | - | - | - |
| Raffaal Dominnik Nowden | \$34,494 | \$1,159 | \$8,509 | - | - | - | - |

Date Printed: 7/1/2019

Auditor-Controller Schedule 4.3

| Staff Name | Salary | Specialized Acctg Supt | Internal Payroll Support | External Audit | DPSS Administration | Direct Service | Property Tax/ Unallowable |
|-------------------------|-------------|---------------------------|-----------------------------|----------------|------------------------|----------------|------------------------------|
| Reginald Arhin | \$19,507 | | - | - | - | - | - |
| Roselyne Prasad | \$43,681 | - | - | - | - | - | \$43,681 |
| Sandy Armijo | \$11,933 | - | - | - | - | - | - |
| Selene Duran | \$41,687 | - | - | - | - | - | \$41,687 |
| Sommixay Loeun | \$88,202 | - | - | - | - | - | \$88,202 |
| Susan Porte | \$101,401 | - | - | - | - | - | - |
| Susana Garcia-Bocanegra | \$102,695 | - | | - | - | - | - |
| Tanya Harris | \$140,812 | - | | - | - | - | - |
| Yvonne Beingesser | \$66,684 | | | - | - | - | - |
| Total | \$3,898,899 | \$24,695 | \$181,258 | - | - | - | \$1,194,411 |
| Total Percentage | 100.000% | 0.633% | 4.649% | 0.000% | 0.000% | 0.000% | 30.635% |



Date Printed: 7/1/2019

Auditor-Controller Schedule 4.4

Schedule of costs to be allocated

| | | Amount | General & Admin | Budget Preparation | Claims & Disb | Capital Asset | General Acctg | Internal Audit Support |
|---|---------|-------------|--------------------|-----------------------|---------------|---------------|---------------|---------------------------|
| | Total % | • | 12.074% | 2.503% | 22.283% | 1.823% | 23.909% | 1.490% |
| Wages and Benefits | | 1 | | | | | | |
| Salaries | | \$3,650,857 | \$440,822 | \$91,394 | \$813,532 | \$66,539 | \$872,892 | \$54,402 |
| Benefits | | \$1,618,797 | \$195,461 | \$40,524 | \$360,722 | \$29,504 | \$387,042 | \$24,122 |
| Wages and Benefits Subtotal | _ | \$5,269,654 | \$636,283 | \$131,918 | \$1,174,254 | \$96,043 | \$1,259,934 | \$78,524 |
| Service And Supplies | DIST | ĺ | | | | | | |
| Salaries/Benefits Direct to DPSS Admin | PROP | \$206,000 | - | - | - | - | - | - |
| Sal/Ben Direct Service Trans | PROP | \$54,759 | - | - | - | - | - | - |
| 524560 Auditing and Acct | PROP | \$218,411 | - | - | - | - | - | - |
| 525830 RCIT Property System Support | PROP | \$459,127 | - | - | - | - | - | - |
| Other Svc & Supplies | SAL | \$1,399,668 | \$169,003 | \$35,039 | \$311,893 | \$25,510 | \$334,650 | \$20,857 |
| Liability Judgment | SAL | - | - | - | - | - | - | - |
| 525440 Reimbursement for Sales Tax | DISA | - | | | | | | |
| 525440 Other Professional Services Othe | PROP | \$18,781 | \$18,781 | - | - | - | - | - |
| 572000 Intra DPSS | DISA | (\$206,000) | | | | | | |
| 574000 Intra In Direct | DISA | (\$411,840) | | | | | | |
| 572800 Intra-Misc | DISA | (\$217,921) | | | | | | |
| Services and Supplies Subtotal | _ | \$2,356,746 | \$187,784 | \$35,039 | \$311,893 | \$25,510 | \$334,650 | \$20,857 |

| Cost Adjustments | | |
|------------------------------------|------|-----------|
| 525440 Reimbursement for Sales Tax | DISA | - |
| 572000 Intra DPSS | DISA | \$206,000 |
| 574000 Intra In Direct | DISA | \$411,840 |
| 572800 Intra-Misc | DISA | \$217,921 |




Date Printed: 7/1/2019

Schedule of Costs to be Allocated by Function Schedule 4.4

Schedule of costs to be allocated

| | | Amount | General & Admin | Budget Preparation | Claims & Disb | Capital Asset | General Acctg | Internal Audit Support |
|-----------------------------|------|-------------|--------------------|-----------------------|---------------|---------------|---------------|---------------------------|
| IASAD Salaries | ADJS | - | - | - | - | - | - | - |
| IASAD Benefits | ADJS | - | - | - | - | - | - | - |
| IASAD 525440 Cost Plan Prep | ADJS | - | - | - | - | - | - | - |
| Cost Adjustments Subtotal | _ | - | - | - | - | - | - | - |
| Reallocate Admin | | | (\$824,067) | \$23,462 | \$208,847 | \$17,082 | \$224,085 | \$13,966 |
| Functional Costs | | \$7,626,400 | - | \$190,419 | \$1,694,994 | \$138,634 | \$1,818,670 | \$113,346 |



Date Printed: 7/1/2019

Auditor-Controller Schedule 4.4

Schedule of costs to be allocated (continued)

| | | Amount | Specialized Acctg Supt | Internal Payroll Support | | DPSS Administration | Direct Service | Property Tax/ Unallowable |
|---|---------|-------------|---------------------------|-----------------------------|-----------|------------------------|----------------|------------------------------|
| | Total % | - | 0.633% | 4.649% | 0.000% | 0.000% | 0.000% | 30.635% |
| Wages and Benefits | | Ī | | | | | | |
| Salaries | | \$3,650,857 | \$23,124 | \$169,727 | - | - | - | \$1,118,424 |
| Benefits | | \$1,618,797 | \$10,253 | \$75,257 | - | - | - | \$495,912 |
| Wages and Benefits Subtotal | _ | \$5,269,654 | \$33,377 | \$244,984 | - | - | - | \$1,614,336 |
| Service And Supplies | DIST | I | | | | | | |
| Salaries/Benefits Direct to DPSS Admin | PROP | \$206,000 | - | - | - | \$206,000 | - | - |
| Sal/Ben Direct Service Trans | PROP | \$54,759 | - | - | - | - | \$54,759 | - |
| 524560 Auditing and Acct | PROP | \$218,411 | - | \$5,786 | \$212,625 | - | - | - |
| 525830 RCIT Property System Support | PROP | \$459,127 | - | - | - | - | - | \$459,127 |
| Other Svc & Supplies | SAL | \$1,399,668 | \$8,865 | \$65,070 | - | - | - | \$428,782 |
| Liability Judgment | SAL | - | - | - | - | - | - | - |
| 525440 Reimbursement for Sales Tax | DISA | - | | | | | | |
| 525440 Other Professional Services Othe | PROP | \$18,781 | - | - | - | - | - | - |
| 572000 Intra DPSS | DISA | (\$206,000) | | | | | | |
| 574000 Intra In Direct | DISA | (\$411,840) | | | | | | |
| 572800 Intra-Misc | DISA | (\$217,921) | | | | | | |
| Services and Supplies Subtotal | _ | \$2,356,746 | \$8,865 | \$70,856 | \$212,625 | \$206,000 | \$54,759 | \$887,909 |
| Cost Adjustments | | I | | | | | | |
| 525440 Reimbursement for Sales Tax | DISA | - | | | | | | |
| 572000 Intra DPSS | DISA | \$206,000 | | | | | | |
| 574000 Intra In Direct | DISA | \$411,840 | | | | | | |

\$217,921

DISA



572800 Intra-Misc

Schedule of Costs to be Allocated by Function Schedule 4.4

Schedule of costs to be allocated (continued)

| | | Amount | Specialized Acctg Supt | Internal Payroll Support | | DPSS Administration | Direct Service | Property Tax/ Unallowable |
|-----------------------------|------|-------------|---------------------------|-----------------------------|-----------|------------------------|----------------|------------------------------|
| IASAD Salaries | ADJS | - | - | - | - | - | - | - |
| IASAD Benefits | ADJS | - | - | - | - | - | - | - |
| IASAD 525440 Cost Plan Prep | ADJS | - | - | - | - | - | - | - |
| Cost Adjustments Subtotal | - | - | - | - | - | - | - | - |
| Reallocate Admin | | I | \$5,936 | \$43,572 | | | | \$287,117 |
| Functional Costs | - | \$7,626,400 | \$48,179 | \$359,412 | \$212,625 | \$206,000 | \$54,759 | \$2,789,362 |



Date Printed: 7/1/2019

Date Printed: 7/1/2019

Auditor-Controller Schedule 4.5

Service to Service Costs

| | | Second | Budget | | | | Internal Audit |
|--|----------------|------------|-------------|---------------|---------------|---------------|----------------|
| Department | First Incoming | Incoming | Preparation | Claims & Disb | Capital Asset | General Acctg | Support |
| 1- Building Depreciation | \$78,272 | (\$0) | \$1,954 | \$17,396 | \$1,423 | \$18,665 | \$1,163 |
| 11001- County Executive Office | \$9,538 | \$121 | \$241 | \$2,147 | \$176 | \$2,304 | \$144 |
| 13001- Auditor-Controller | - | \$132,813 | \$3,316 | \$29,518 | \$2,414 | \$31,672 | \$1,974 |
| 13002- Audits and Specialized Accounting | - | \$5,398 | \$135 | \$1,200 | \$98 | \$1,287 | \$80 |
| 13003- Payroll | - | (\$65) | (\$2) | (\$15) | (\$1) | (\$16) | (\$1) |
| 15001- County Counsel | - | \$6,190 | \$155 | \$1,376 | \$113 | \$1,476 | \$92 |
| 11301- Human Resources | - | (\$31,156) | (\$778) | (\$6,925) | (\$566) | (\$7,430) | (\$463) |
| 73001- Purchasing | - | \$7,160 | \$179 | \$1,591 | \$130 | \$1,707 | \$106 |
| 72006- EDA Energy | - | \$64,620 | \$1,613 | \$14,362 | \$1,175 | \$15,410 | \$960 |
| 72007- EDA Parking | - | \$1,126 | \$28 | \$250 | \$20 | \$268 | \$17 |
| Subtotals | \$87,810 | \$186,206 | \$6,842 | \$60,901 | \$4,981 | \$65,345 | \$4,073 |
| Functional Costs | \$7,626 | ,400 | \$190,419 | \$1,694,994 | \$138,634 | \$1,818,670 | \$113,346 |
| Total Allocated Costs | \$7,900 | ,416 | \$197,261 | \$1,755,895 | \$143,615 | \$1,884,014 | \$117,419 |



Date Printed: 7/1/2019

Auditor-Controller Schedule 4.5

Service to Service Costs (continued)

| | | Second | Specialized | Internal Payroll | | DPSS | |
|--|----------------|------------|-------------|------------------|-----------|----------------|----------------|
| Department | First Incoming | Incoming | Acctg Supt | Support | | Administration | Direct Service |
| 1- Building Depreciation | \$78,272 | (\$0) | \$494 | \$3,689 | \$2,182 | \$2,114 | \$562 |
| 11001- County Executive Office | \$9,538 | \$121 | \$61 | \$455 | \$269 | \$261 | \$69 |
| 13001- Auditor-Controller | - | \$132,813 | \$839 | \$6,259 | \$3,703 | \$3,587 | \$954 |
| 13002- Audits and Specialized Accounting | - | \$5,398 | \$34 | \$254 | \$150 | \$146 | \$39 |
| 13003- Payroll | - | (\$65) | (\$0) | (\$3) | (\$2) | (\$2) | (\$0) |
| 15001- County Counsel | - | \$6,190 | \$39 | \$292 | \$173 | \$167 | \$44 |
| 11301- Human Resources | - | (\$31,156) | (\$197) | (\$1,468) | (\$869) | (\$842) | (\$224) |
| 73001- Purchasing | - | \$7,160 | \$45 | \$337 | \$200 | \$193 | \$51 |
| 72006- EDA Energy | - | \$64,620 | \$408 | \$3,045 | \$1,802 | \$1,745 | \$464 |
| 72007- EDA Parking | - | \$1,126 | \$7 | \$53 | \$31 | \$30 | \$8 |
| Subtotals | \$87,810 | \$186,206 | \$1,731 | \$12,914 | \$7,640 | \$7,402 | \$1,967 |
| Functional Costs | \$7,626 | ,400 | \$48,179 | \$359,412 | \$212,625 | \$206,000 | \$54,759 |
| Total Allocated Costs | \$7,900 | ,416 | \$49,910 | \$372,325 | \$220,265 | \$213,402 | \$56,726 |

Date Printed: 7/1/2019

Auditor-Controller Schedule 4.5

Service to Service Costs (continued)

| Department | First Incoming | Second Incoming | Property Tax/ Unallowable |
|--|----------------|--------------------|------------------------------|
| 1- Building Depreciation | \$78,272 | (\$0) | \$28,628 |
| 11001- County Executive Office | \$9,538 | \$121 | \$3,533 |
| 13001- Auditor-Controller | - | \$132,813 | \$48,577 |
| 13002- Audits and Specialized Accounting | - | \$5,398 | \$1,974 |
| 13003- Payroll | - | (\$65) | (\$24) |
| 15001- County Counsel | - | \$6,190 | \$2,264 |
| 11301- Human Resources | - | (\$31,156) | (\$11,395) |
| 73001- Purchasing | - | \$7,160 | \$2,619 |
| 72006- EDA Energy | - | \$64,620 | \$23,635 |
| 72007- EDA Parking | - | \$1,126 | \$412 |
| Subtotals | \$87,810 | \$186,206 | \$100,222 |
| Functional Costs | \$7,626 | ,400 | \$2,789,362 |
| Total Allocated Costs | \$7,900 | ,416 | \$2,889,584 |



Date Printed: 7/1/2019

Auditor-Controller Schedule 4.6.1

Detail Allocations - Budget Preparation

| Department | Allocation Units | Allocation Percent | 1st Allocation | Direct Billed | Department Allocation | 2nd Allocation | Total |
|---|---------------------|-----------------------|----------------|---------------|--------------------------|----------------|---------|
| 11001- County Executive Office | 24,440,972 | 0.670% | \$1,291 | - | \$1,291 | - | \$1,291 |
| 13001- Auditor-Controller | 7,626,400 | 0.209% | \$403 | - | \$403 | - | \$403 |
| 13002- Audits and Specialized Accounting | 1,398,948 | 0.038% | \$74 | - | \$74 | \$2 | \$76 |
| 13003- Payroll | 2,425,897 | 0.067% | \$128 | - | \$128 | \$3 | \$131 |
| 15001- County Counsel | 15,238,585 | 0.418% | \$805 | - | \$805 | \$20 | \$825 |
| 11301- Human Resources | 25,583,999 | 0.702% | \$1,351 | - | \$1,351 | \$33 | \$1,384 |
| 73001- Purchasing | 3,726,163 | 0.102% | \$197 | - | \$197 | \$5 | \$202 |
| 72001- EDA FM - Admin | 5,521,796 | 0.151% | \$292 | - | \$292 | \$7 | \$299 |
| 72006- EDA Energy | 29,438,676 | 0.807% | \$1,555 | - | \$1,555 | \$38 | \$1,593 |
| 72007- EDA Parking | 1,913,939 | 0.052% | \$101 | - | \$101 | \$2 | \$104 |
| 10001- Board of Supervisors | 8,994,863 | 0.247% | \$475 | - | \$475 | \$12 | \$487 |
| 10002- Assessment Appeals Board | 836,168 | 0.023% | \$44 | - | \$44 | \$1 | \$45 |
| 11021- Interest on Trans & Teeter | 42,759 | 0.001% | \$2 | - | \$2 | \$0 | \$2 |
| 11029- Legislative-Admin Support | 2,472,326 | 0.068% | \$131 | - | \$131 | \$3 | \$134 |
| 11033- Confidential Court Orders | 431,047 | 0.012% | \$23 | - | \$23 | \$1 | \$23 |
| 30500-11035- Mitigation Project Operation | 20,000 | 0.001% | \$1 | - | \$1 | \$0 | \$1 |
| 22450-11036- Wc-Mshcp | 3,819,549 | 0.105% | \$202 | - | \$202 | \$5 | \$207 |
| 11038- EO Subfund Operations | 751,492 | 0.021% | \$40 | - | \$40 | \$1 | \$41 |
| 11039- Court Facilities | 1,777,267 | 0.049% | \$94 | - | \$94 | \$2 | \$96 |
| 11043- Court Reporting Transcripts | 1,101,271 | 0.030% | \$58 | - | \$58 | \$1 | \$60 |
| 11044- Grand Jury Admin | 393,873 | 0.011% | \$21 | - | \$21 | \$1 | \$21 |
| 11050- Natl Pollutant Dschrg Elim Sys | 654,187 | 0.018% | \$35 | - | \$35 | \$1 | \$35 |



Date Printed: 7/1/2019

Auditor-Controller Schedule 4.6.1

| Department | Allocation Units | Allocation Percent | 1st Allocation | Direct Billed | Department Allocation | 2nd Allocation | Total |
|---|---------------------|-----------------------|----------------|---------------|--------------------------|----------------|---------|
| 21410-11052- Comm Red Recid Grant | 90,406 | 0.002% | \$5 | - | \$5 | \$0 | \$5 |
| 11099- Indigent Defense | 10,989,821 | 0.301% | \$581 | - | \$581 | \$14 | \$595 |
| 22000-11303- Air Quality Division | 379,701 | 0.010% | \$20 | - | \$20 | \$0 | \$21 |
| 45860-11306- Delta Dental PPO | 520,403 | 0.014% | \$27 | - | \$27 | \$1 | \$28 |
| 46020-11307- Property Insurance | 6,290,938 | 0.173% | \$332 | - | \$332 | \$8 | \$340 |
| 46100-11308- Workers Compensation | 11,126,492 | 0.305% | \$588 | - | \$588 | \$14 | \$602 |
| 46000-11309- Malpractice Insurance | 3,441,791 | 0.094% | \$182 | - | \$182 | \$4 | \$186 |
| 45960-11310- Liability Insurance | 15,585,266 | 0.427% | \$823 | - | \$823 | \$20 | \$843 |
| 46080-11311- Unemployment Insurance | 172,829 | 0.005% | \$9 | - | \$9 | \$0 | \$9 |
| 46060-11312- STD Disability Insurance | 613,266 | 0.017% | \$32 | - | \$32 | \$1 | \$33 |
| 46040-11313- Safety Loss Control | 2,696,118 | 0.074% | \$142 | - | \$142 | \$3 | \$146 |
| 47000-11318- Temporary Assistance | 4,579,310 | 0.126% | \$242 | - | \$242 | \$6 | \$248 |
| 45800-11320- Exclusive Provider Option | 14,672,954 | 0.402% | \$775 | - | \$775 | \$19 | \$794 |
| 50000-11321- Internal Service Fund | 2,034,055 | 0.056% | \$107 | - | \$107 | \$3 | \$110 |
| 46100-11322- Employee Assistance Services | 1,746,853 | 0.048% | \$92 | - | \$92 | \$2 | \$95 |
| 45920-11325- Local Advantage Blythe Dental | 2,184 | 0.000% | \$0 | - | \$0 | \$0 | \$0 |
| 45900-11326- Local Advantage Plus Dental | 56,702 | 0.002% | \$3 | - | \$3 | \$0 | \$3 |
| 46120-11329- Occupational Health & Wellness | 3,425,392 | 0.094% | \$181 | - | \$181 | \$4 | \$185 |
| 46100-11330- Culture of Health | 838,250 | 0.023% | \$44 | - | \$44 | \$1 | \$45 |
| 22050-11501- CFD Assessment Dist Admin | 683,425 | 0.019% | \$36 | - | \$36 | \$1 | \$37 |
| 12001- Assessor | 26,410,209 | 0.724% | \$1,395 | - | \$1,395 | \$34 | \$1,429 |
| 12002- County Clerk-Recorder | 21,502,090 | 0.590% | \$1,136 | - | \$1,136 | \$28 | \$1,164 |



Date Printed: 7/1/2019

Auditor-Controller Schedule 4.6.1

| . | Allocation Units | Allocation | 1at Allegation | Direct Billed | Department Allocation | 2nd Allocation | Total |
|---|---------------------|------------|----------------|---------------|--------------------------|----------------|---------|
| Department | | Percent | 1st Allocation | | | | |
| 45100-12003- Records Mgmt & Archives Program | 1,235,163 | 0.034% | \$65 | - | \$65 | \$2 | \$67 |
| 33600-12004- CREST | 3,181,002 | 0.087% | \$168 | - | \$168 | \$4 | \$172 |
| 45100-12005- Archives | 110,824 | 0.003% | \$6 | - | \$6 | \$0 | \$6 |
| 14001- Treasurer-Tax Collector | 14,225,276 | 0.390% | \$751 | - | \$751 | \$18 | \$770 |
| 17001- Registrar of Voters | 10,424,933 | 0.286% | \$551 | - | \$551 | \$13 | \$564 |
| 21100-19001- AgencyAdministration | 6,139,556 | 0.168% | \$324 | - | \$324 | \$8 | \$332 |
| 21350-19002- HUD-CDBG Home Grants | 2,152,068 | 0.059% | \$114 | - | \$114 | \$3 | \$116 |
| 21550-19003- Workforce Development | 9,676,638 | 0.265% | \$511 | - | \$511 | \$12 | \$524 |
| 40600-19004- Housing Authority (County) | 11,378,444 | 0.312% | \$601 | - | \$601 | \$15 | \$616 |
| 21100-19005- Single Family Revenue Bond | 1,524,282 | 0.042% | \$81 | - | \$81 | \$2 | \$82 |
| 21200-19007- EDA/County Free Library | 6,088,764 | 0.167% | \$322 | - | \$322 | \$8 | \$329 |
| 60045-19009- Successor Agency to the RDA | 1,991,664 | 0.055% | \$105 | - | \$105 | \$3 | \$108 |
| 21100-19010- Economic Development | 3,989,198 | 0.109% | \$211 | - | \$211 | \$5 | \$216 |
| 22100-19107- County Airports | 3,050,710 | 0.084% | \$161 | - | \$161 | \$4 | \$165 |
| 22200-19201- Fair And National Date Fest | 3,666,098 | 0.101% | \$194 | - | \$194 | \$5 | \$198 |
| 19301- Edward Dean Museum | 485,632 | 0.013% | \$26 | - | \$26 | \$1 | \$26 |
| 20001- Emergency Management | 19,980,495 | 0.548% | \$1,055 | - | \$1,055 | \$26 | \$1,081 |
| 22001- District Attorney | 121,685,811 | 3.337% | \$6,428 | - | \$6,428 | \$157 | \$6,585 |
| 22002- District Attorney Forensic | 453,054 | 0.012% | \$24 | - | \$24 | \$1 | \$25 |
| 23001- Riv Co Dep of Child Supt Svcs | 34,786,653 | 0.954% | \$1,838 | - | \$1,838 | \$45 | \$1,882 |
| 24001- Public Defender | 41,595,392 | 1.141% | \$2,197 | - | \$2,197 | \$54 | \$2,251 |
| 25001- Sheriff Administration | 14,074,998 | 0.386% | \$744 | - | \$744 | \$18 | \$762 |



Date Printed: 7/1/2019

Auditor-Controller Schedule 4.6.1

| Department | Allocation Units | Allocation Percent | 1st Allocation | Direct Billed | Department Allocation | 2nd Allocation | Total |
|--|---------------------|-----------------------|----------------|---------------|--------------------------|----------------|----------|
| 25002- Sheriff Support | 48,798,308 | 1.338% | \$2,578 | - | \$2,578 | \$63 | \$2,641 |
| 25003- Sheriff Patrol | 332,239,978 | 9.112% | \$17,551 | - | \$17,551 | \$427 | \$17,978 |
| 25004- Sheriff Corrections | 219,257,611 | 6.013% | \$11,582 | - | \$11,582 | \$282 | \$11,864 |
| 25005- Sheriff Court Services | 30,258,663 | 0.830% | \$1,598 | - | \$1,598 | \$39 | \$1,637 |
| 25006- CAC Security | 960,287 | 0.026% | \$51 | - | \$51 | \$1 | \$52 |
| 25007- Ben Clark Training Center | 12,876,123 | 0.353% | \$680 | - | \$680 | \$17 | \$697 |
| 25010- Sheriff Coroner | 11,147,873 | 0.306% | \$589 | - | \$589 | \$14 | \$603 |
| 25011- Sheriff -Public Administrator | 1,901,853 | 0.052% | \$100 | - | \$100 | \$2 | \$103 |
| 22250-25051- Sheriff Cal-ID | 4,304,097 | 0.118% | \$227 | - | \$227 | \$6 | \$233 |
| 22250-25052- Sheriff Cal-DNA | 525,082 | 0.014% | \$28 | - | \$28 | \$1 | \$28 |
| 22250-25053- Sheriff Cal-Photo | 85,483 | 0.002% | \$5 | - | \$5 | \$0 | \$5 |
| 26001- Juvenile Hall | 40,096,200 | 1.100% | \$2,118 | - | \$2,118 | \$52 | \$2,170 |
| 26002- Probation | 62,750,355 | 1.721% | \$3,315 | - | \$3,315 | \$81 | \$3,396 |
| 26004- Court Placement Care | 25,134 | 0.001% | \$1 | - | \$1 | \$0 | \$1 |
| 26007- Administration & Support | 11,561,611 | 0.317% | \$611 | - | \$611 | \$15 | \$626 |
| 27001- Cont & Land Aqu-Fire | 1,765 | 0.000% | \$0 | - | \$0 | \$0 | \$0 |
| 27002- Fire Protection | 132,016,550 | 3.621% | \$6,974 | - | \$6,974 | \$170 | \$7,144 |
| 27004- Fire Protection-Contract Svc | 99,917,100 | 2.740% | \$5,278 | - | \$5,278 | \$129 | \$5,407 |
| 28001- Agricultural Commisioner | 5,776,354 | 0.158% | \$305 | - | \$305 | \$7 | \$313 |
| 51215-29001- Local Agency Formation Comm | 766,361 | 0.021% | \$40 | - | \$40 | \$1 | \$41 |
| 20200-31002- TLMA Administrative Services | 9,021,594 | 0.247% | \$477 | - | \$477 | \$12 | \$488 |
| 20200-31003- Consolidated Counter Services | 2,351,265 | 0.064% | \$124 | - | \$124 | \$3 | \$127 |

Date Printed: 7/1/2019

Auditor-Controller Schedule 4.6.1

| Department | Allocation Units | Allocation Percent | 1st Allocation | Direct Billed | Department Allocation | 2nd Allocation | Total |
|--|---------------------|-----------------------|----------------|---------------|--------------------------|----------------|----------|
| 20200-31005- Environmental Programs | 383,783 | 0.011% | \$20 | - | \$20 | \$0 | \$21 |
| 20250-31101- Building & Safety | 5,445,958 | 0.149% | \$288 | - | \$288 | \$7 | \$295 |
| 31201- Planning | 6,425,221 | 0.176% | \$339 | - | \$339 | \$8 | \$348 |
| 20000-31301- Transportation | 50,766,438 | 1.392% | \$2,682 | - | \$2,682 | \$65 | \$2,747 |
| 31302- Surveyor | 4,407,163 | 0.121% | \$233 | - | \$233 | \$6 | \$238 |
| 22400-31304- Supervisorial Dist No 4 | 381,944 | 0.010% | \$20 | - | \$20 | \$0 | \$21 |
| 20000-31305- Transportation Const Projects | 95,560,185 | 2.621% | \$5,048 | - | \$5,048 | \$123 | \$5,171 |
| 20008-31307- Transportation Equipment | 5,999,851 | 0.165% | \$317 | - | \$317 | \$8 | \$325 |
| 22650-31308- TLMA ALUC | 454,830 | 0.012% | \$24 | - | \$24 | \$1 | \$25 |
| 31401- Code Enforcement | 7,758,815 | 0.213% | \$410 | - | \$410 | \$10 | \$420 |
| 41001- MH-Public Guardian | 4,602,849 | 0.126% | \$243 | - | \$243 | \$6 | \$249 |
| 41002- RUHS- Behavioral Health Treatment | 168,155,179 | 4.612% | \$8,883 | - | \$8,883 | \$216 | \$9,099 |
| 41003- Detention | 20,093,486 | 0.551% | \$1,061 | - | \$1,061 | \$26 | \$1,087 |
| 41004- MH Administration | 40,406,216 | 1.108% | \$2,134 | - | \$2,134 | \$52 | \$2,186 |
| 41005- Mental Health Substance Abuse | 19,068,661 | 0.523% | \$1,007 | - | \$1,007 | \$25 | \$1,032 |
| 42001- RUHS- Public Health | 67,489,827 | 1.851% | \$3,565 | - | \$3,565 | \$87 | \$3,652 |
| 42002- California Childrens Services | 21,402,198 | 0.587% | \$1,131 | - | \$1,131 | \$28 | \$1,158 |
| 42004- Environmental Health | 27,013,417 | 0.741% | \$1,427 | - | \$1,427 | \$35 | \$1,462 |
| 42006- Animal Control Services | 24,444,333 | 0.670% | \$1,291 | - | \$1,291 | \$31 | \$1,323 |
| 40050-43001- RUHS - Medical Center | 543,044,956 | 14.893% | \$28,686 | - | \$28,686 | \$699 | \$29,385 |
| 43002- Med Indigent Services Program | 2,839,071 | 0.078% | \$150 | - | \$150 | \$4 | \$154 |
| 43003- Correctional Health Systems | 46,290,933 | 1.270% | \$2,445 | - | \$2,445 | \$60 | \$2,505 |

Date Printed: 7/1/2019

Auditor-Controller Schedule 4.6.1

| Department | Allocation Units | Allocation Percent | 1st Allocation | Direct Billed | Department Allocation | 2nd Allocation | Total |
|--|---------------------|-----------------------|----------------|---------------|--------------------------|----------------|----------|
| 43006- RUHS - Community Health Clinics | 28,435,735 | 0.780% | \$1,502 | ÷ | \$1,502 | \$37 | \$1,539 |
| 40200-45001- Department of Waste Resources | 79,629,610 | 2.184% | \$4,206 | - | \$4,206 | \$102 | \$4,309 |
| 51001- DPSS Administration | 441,182,114 | 12.100% | \$23,305 | - | \$23,305 | \$568 | \$23,873 |
| 21300-51006- DPSS - Homeless | 326,237 | 0.009% | \$17 | - | \$17 | \$0 | \$18 |
| 21050-52001- Local Initiative Admin DCA | 2,599,315 | 0.071% | \$137 | - | \$137 | \$3 | \$141 |
| 21050-52002- DCA-Local Initiative Program | 3,821,503 | 0.105% | \$202 | - | \$202 | \$5 | \$207 |
| 21050-52003- DCA-Other Programs | 322,301 | 0.009% | \$17 | - | \$17 | \$0 | \$17 |
| 21450-53001- Office of Aging-Title III | 7,978,446 | 0.219% | \$421 | - | \$421 | \$10 | \$432 |
| 54001- Veterans Services | 1,595,394 | 0.044% | \$84 | - | \$84 | \$2 | \$86 |
| 63001- Cooperative Extension | 632,852 | 0.017% | \$33 | - | \$33 | \$1 | \$34 |
| 47200-72002- EDA-Custodial Services | 13,815,728 | 0.379% | \$730 | - | \$730 | \$18 | \$748 |
| 47210-72003- EDA-Maintenance Services | 30,198,402 | 0.828% | \$1,595 | - | \$1,595 | \$39 | \$1,634 |
| 47220-72004- EDA-Real Estate | 69,492,966 | 1.906% | \$3,671 | - | \$3,671 | \$89 | \$3,760 |
| 72005- EDA-Project Management | 7,097,928 | 0.195% | \$375 | - | \$375 | \$9 | \$384 |
| 72008- EDA-Capital Projects | 1,095,072 | 0.030% | \$58 | - | \$58 | \$1 | \$59 |
| 45600-73003- Printing Services | 109,878 | 0.003% | \$6 | - | \$6 | \$0 | \$6 |
| 45700-73004- Supply Services | 4,813,027 | 0.132% | \$254 | - | \$254 | \$6 | \$260 |
| 45300-73005- Fleet Services | 19,904,869 | 0.546% | \$1,051 | - | \$1,051 | \$26 | \$1,077 |
| 45620-73006- Central Mail Services | 3,077,421 | 0.084% | \$163 | - | \$163 | \$4 | \$167 |
| 45500-74001- Information Technology | 71,844,408 | 1.970% | \$3,795 | - | \$3,795 | \$92 | \$3,888 |
| 74004- RCIT Pass Thru | 14,528,827 | 0.398% | \$767 | - | \$767 | \$19 | \$786 |
| 45520-74006- RCIT Communications Solutions | 12,658,494 | 0.347% | \$669 | - | \$669 | \$16 | \$685 |

Date Printed: 7/1/2019

Auditor-Controller Schedule 4.6.1

Detail Allocations - Budget Preparation (continued)

| | Allocation | Allocation | | | Department | | |
|---|---------------|------------|----------------|---------------|------------|----------------|-----------|
| Department | Units | Percent | 1st Allocation | Direct Billed | Allocation | 2nd Allocation | Total |
| 22570-74009- RCIT Geographical Info System | 1,588,411 | 0.044% | \$84 | - | \$84 | \$2 | \$86 |
| 925002- CORAL-General Govt | 576,943 | 0.016% | \$30 | - | \$30 | \$1 | \$31 |
| 25400-931104- Regnl Parks & Open-Space Dist | 13,207,192 | 0.362% | \$698 | - | \$698 | \$17 | \$715 |
| 51470-937001- Van Horn Regional Treatment | 155,841 | 0.004% | \$8 | - | \$8 | \$0 | \$8 |
| 25800-938001- RCCFC - Agency | 23,570,578 | 0.646% | \$1,245 | - | \$1,245 | \$30 | \$1,275 |
| 15100-947200- Flood Cont Dist Admin | 10,010,611 | 0.275% | \$529 | - | \$529 | \$13 | \$542 |
| 51360-960001- Law Library | 1,194,707 | 0.033% | \$63 | - | \$63 | \$2 | \$65 |
| 900101-915301- Various CSAs | 9,317,929 | 0.256% | \$492 | - | \$492 | \$12 | \$504 |
| 00- All Other | 4,000,703 | 0.110% | \$211 | - | \$211 | \$5 | \$216 |
| 2nd Alloc Remains | 0 | 0.000% | - | - | - | \$0 | \$0 |
| Subtotals | 3,646,223,690 | 100.000% | \$192,612 | | \$192,612 | \$4,649 | \$197,261 |
| Direct Billed | | | | | | | |
| Total Full Functional Cost | | | | | \$192,612 | | \$197,261 |

Allocation Basis: Expenditures per dept ID excluding, capital, transfers and debt



Date Printed: 7/1/2019

Auditor-Controller Schedule 4.6.2

Detail Allocations - Claims & Disb

| Department | Allocation Units | Allocation Percent | 1st Allocation | Direct Billed | Department Allocation | 2nd Allocation | Total |
|---|---------------------|-----------------------|----------------|---------------|--------------------------|----------------|-----------|
| 11001- County Executive Office | 412 | 0.070% | \$1,197 | - | \$1,197 | - | \$1,197 |
| 13001- Auditor-Controller | 36,161 | 6.126% | \$105,028 | - | \$105,028 | - | \$105,028 |
| 13002- Audits and Specialized Accounting | 58 | 0.010% | \$168 | - | \$168 | \$4 | \$173 |
| 13003- Payroll | 73 | 0.012% | \$212 | - | \$212 | \$5 | \$217 |
| 15001- County Counsel | 1,012 | 0.171% | \$2,939 | - | \$2,939 | \$76 | \$3,015 |
| 11301- Human Resources | 1,751 | 0.297% | \$5,086 | - | \$5,086 | \$131 | \$5,217 |
| 73001- Purchasing | 269 | 0.046% | \$781 | - | \$781 | \$20 | \$801 |
| 72001- EDA FM - Admin | 611 | 0.104% | \$1,775 | - | \$1,775 | \$46 | \$1,820 |
| 72006- EDA Energy | 21,398 | 3.625% | \$62,150 | - | \$62,150 | \$1,599 | \$63,749 |
| 72007- EDA Parking | 371 | 0.063% | \$1,078 | - | \$1,078 | \$28 | \$1,105 |
| 10001- Board of Supervisors | 2,149 | 0.364% | \$6,242 | - | \$6,242 | \$161 | \$6,402 |
| 10002- Assessment Appeals Board | 212 | 0.036% | \$616 | - | \$616 | \$16 | \$632 |
| 11009- Contrib To Trial Court Funding | 7 | 0.001% | \$20 | - | \$20 | \$1 | \$21 |
| 11010- Contribution to Other Funds | 19 | 0.003% | \$55 | - | \$55 | \$1 | \$57 |
| 11029- Legislative-Admin Support | 214 | 0.036% | \$622 | - | \$622 | \$16 | \$638 |
| 11033- Confidential Court Orders | 19 | 0.003% | \$55 | - | \$55 | \$1 | \$57 |
| 37050-11034- Teeter Debt Service | 4 | 0.001% | \$12 | - | \$12 | \$0 | \$12 |
| 30500-11037- Devel. Impact Fee Op Org | 1 | 0.000% | \$3 | - | \$3 | \$0 | \$3 |
| 11038- EO Subfund Operations | 26 | 0.004% | \$76 | - | \$76 | \$2 | \$77 |
| 11039- Court Facilities | 98 | 0.017% | \$285 | - | \$285 | \$7 | \$292 |
| 35000-11040- Pension Obligation Bonds | 8 | 0.001% | \$23 | - | \$23 | \$1 | \$24 |
| 30700-11042- Cap Imp Prg-Capital Projects | 4 | 0.001% | \$12 | - | \$12 | \$0 | \$12 |



Date Printed: 7/1/2019

Auditor-Controller Schedule 4.6.2

Detail Allocations - Claims & Disb (continued)

| Department | Allocation Units | Allocation Percent | 1st Allocation | Direct Billed | Department Allocation | 2nd Allocation | Total |
|---|---------------------|-----------------------|----------------|---------------|--------------------------|----------------|-----------|
| 11043- Court Reporting Transcripts | 681 | 0.115% | \$1,978 | - | \$1,978 | \$51 | \$2,029 |
| 11044- Grand Jury Admin | 781 | 0.132% | \$2,268 | - | \$2,268 | \$58 | \$2,327 |
| 11050- Natl Pollutant Dschrg Elim Sys | 18 | 0.003% | \$52 | - | \$52 | \$1 | \$54 |
| 21410-11052- Comm Red Recid Grant | 44 | 0.007% | \$128 | - | \$128 | \$3 | \$131 |
| 11099- Indigent Defense | 385 | 0.065% | \$1,118 | - | \$1,118 | \$29 | \$1,147 |
| 22000-11303- Air Quality Division | 112 | 0.019% | \$325 | - | \$325 | \$8 | \$334 |
| 45860-11306- Delta Dental PPO | 115 | 0.019% | \$334 | - | \$334 | \$9 | \$343 |
| 46020-11307- Property Insurance | 2 | 0.000% | \$6 | - | \$6 | \$0 | \$6 |
| 46100-11308- Workers Compensation | 43,006 | 7.285% | \$124,909 | - | \$124,909 | \$3,214 | \$128,123 |
| 46000-11309- Malpractice Insurance | 464 | 0.079% | \$1,348 | - | \$1,348 | \$35 | \$1,382 |
| 45960-11310- Liability Insurance | 7,267 | 1.231% | \$21,107 | - | \$21,107 | \$543 | \$21,650 |
| 46080-11311- Unemployment Insurance | 25 | 0.004% | \$73 | - | \$73 | \$2 | \$74 |
| 46060-11312- STD Disability Insurance | 22 | 0.004% | \$64 | - | \$64 | \$2 | \$66 |
| 46040-11313- Safety Loss Control | 146 | 0.025% | \$424 | - | \$424 | \$11 | \$435 |
| 11314- LTD Insurance ISF | 65 | 0.011% | \$189 | - | \$189 | \$5 | \$194 |
| 47000-11318- Temporary Assistance | 205 | 0.035% | \$595 | - | \$595 | \$15 | \$611 |
| 45800-11320- Exclusive Provider Option | 17,081 | 2.894% | \$49,611 | - | \$49,611 | \$1,277 | \$50,888 |
| 50000-11321- Internal Service Fund | 12 | 0.002% | \$35 | - | \$35 | \$1 | \$36 |
| 46100-11322- Employee Assistance Services | 213 | 0.036% | \$619 | - | \$619 | \$16 | \$635 |
| 45920-11325- Local Advantage Blythe Dental | 49 | 0.008% | \$142 | - | \$142 | \$4 | \$146 |
| 45900-11326- Local Advantage Plus Dental | 62 | 0.011% | \$180 | - | \$180 | \$5 | \$185 |
| 46120-11329- Occupational Health & Wellness | 267 | 0.045% | \$775 | - | \$775 | \$20 | \$795 |



Date Printed: 7/1/2019

Auditor-Controller Schedule 4.6.2

Detail Allocations - Claims & Disb (continued)

| Department | Allocation Units | Allocation Percent | 1st Allocation | Direct Billed | Department Allocation | 2nd Allocation | Total |
|---|---------------------|-----------------------|----------------|---------------|--------------------------|----------------|----------|
| 46100-11330- Culture of Health | 63 | 0.011% | \$183 | - | \$183 | \$5 | \$188 |
| 22050-11501- CFD Assessment Dist Admin | 36 | 0.006% | \$105 | - | \$105 | \$3 | \$107 |
| 12001- Assessor | 1,302 | 0.221% | \$3,782 | - | \$3,782 | \$97 | \$3,879 |
| 12002- County Clerk-Recorder | 3,437 | 0.582% | \$9,983 | - | \$9,983 | \$257 | \$10,239 |
| 45100-12003- Records Mgmt & Archives Program | 361 | 0.061% | \$1,049 | - | \$1,049 | \$27 | \$1,075 |
| 33600-12004- CREST | 275 | 0.047% | \$799 | - | \$799 | \$21 | \$819 |
| 45100-12005- Archives | 137 | 0.023% | \$398 | - | \$398 | \$10 | \$408 |
| 14001- Treasurer-Tax Collector | 10,358 | 1.755% | \$30,084 | - | \$30,084 | \$774 | \$30,859 |
| 17001- Registrar of Voters | 1,293 | 0.219% | \$3,755 | - | \$3,755 | \$97 | \$3,852 |
| 21100-19001- AgencyAdministration | 419 | 0.071% | \$1,217 | - | \$1,217 | \$31 | \$1,248 |
| 21350-19002- HUD-CDBG Home Grants | 738 | 0.125% | \$2,143 | - | \$2,143 | \$55 | \$2,199 |
| 21550-19003- Workforce Development | 2,503 | 0.424% | \$7,270 | - | \$7,270 | \$187 | \$7,457 |
| 40600-19004- Housing Authority (County) | 5 | 0.001% | \$15 | - | \$15 | \$0 | \$15 |
| 21100-19005- Single Family Revenue Bond | 145 | 0.025% | \$421 | - | \$421 | \$11 | \$432 |
| 21250-19006- Home Grant Program | 84 | 0.014% | \$244 | - | \$244 | \$6 | \$250 |
| 21200-19007- EDA/County Free Library | 1,690 | 0.286% | \$4,909 | - | \$4,909 | \$126 | \$5,035 |
| 60045-19009- Successor Agency to the RDA | 158 | 0.027% | \$459 | - | \$459 | \$12 | \$471 |
| 21100-19010- Economic Development | 766 | 0.130% | \$2,225 | - | \$2,225 | \$57 | \$2,282 |
| 22100-19107- County Airports | 1,393 | 0.236% | \$4,046 | - | \$4,046 | \$104 | \$4,150 |
| 22200-19201- Fair And National Date Fest | 1,143 | 0.194% | \$3,320 | - | \$3,320 | \$85 | \$3,405 |
| 19301- Edward Dean Museum | 422 | 0.071% | \$1,226 | - | \$1,226 | \$32 | \$1,257 |
| 20001- Emergency Management | 2,686 | 0.455% | \$7,801 | - | \$7,801 | \$201 | \$8,002 |



Date Printed: 7/1/2019

Auditor-Controller Schedule 4.6.2

Detail Allocations - Claims & Disb (continued)

| Department | Allocation Units | Allocation Percent | 1st Allocation | Direct Billed | Department Allocation | 2nd Allocation | Total |
|--------------------------------------|---------------------|-----------------------|----------------|---------------|--------------------------|----------------|----------|
| 22001- District Attorney | 6,188 | 1.048% | \$17,973 | - | \$17,973 | \$462 | \$18,435 |
| 22002- District Attorney Forensic | 166 | 0.028% | \$482 | - | \$482 | \$12 | \$495 |
| 23001- Riv Co Dep of Child Supt Svcs | 1,920 | 0.325% | \$5,577 | - | \$5,577 | \$143 | \$5,720 |
| 24001- Public Defender | 2,313 | 0.392% | \$6,718 | - | \$6,718 | \$173 | \$6,891 |
| 25001- Sheriff Administration | 1,329 | 0.225% | \$3,860 | - | \$3,860 | \$99 | \$3,959 |
| 25002- Sheriff Support | 4,347 | 0.736% | \$12,626 | - | \$12,626 | \$325 | \$12,951 |
| 25003- Sheriff Patrol | 18,123 | 3.070% | \$52,637 | - | \$52,637 | \$1,354 | \$53,992 |
| 25004- Sheriff Corrections | 14,670 | 2.485% | \$42,608 | - | \$42,608 | \$1,096 | \$43,705 |
| 25005- Sheriff Court Services | 1,938 | 0.328% | \$5,629 | - | \$5,629 | \$145 | \$5,774 |
| 25006- CAC Security | 67 | 0.011% | \$195 | - | \$195 | \$5 | \$200 |
| 25007- Ben Clark Training Center | 2,778 | 0.471% | \$8,069 | - | \$8,069 | \$208 | \$8,276 |
| 25010- Sheriff Coroner | 1,176 | 0.199% | \$3,416 | - | \$3,416 | \$88 | \$3,504 |
| 25011- Sheriff -Public Administrator | 692 | 0.117% | \$2,010 | - | \$2,010 | \$52 | \$2,062 |
| 22250-25051- Sheriff Cal-ID | 504 | 0.085% | \$1,464 | - | \$1,464 | \$38 | \$1,502 |
| 22250-25052- Sheriff Cal-DNA | 1 | 0.000% | \$3 | - | \$3 | \$0 | \$3 |
| 22250-25053- Sheriff Cal-Photo | 5 | 0.001% | \$15 | - | \$15 | \$0 | \$15 |
| 26001- Juvenile Hall | 11,279 | 1.911% | \$32,759 | - | \$32,759 | \$843 | \$33,602 |
| 26002- Probation | 5,787 | 0.980% | \$16,808 | - | \$16,808 | \$433 | \$17,241 |
| 26004- Court Placement Care | 241 | 0.041% | \$700 | - | \$700 | \$18 | \$718 |
| 26007- Administration & Support | 842 | 0.143% | \$2,446 | - | \$2,446 | \$63 | \$2,508 |
| 27001- Cont & Land Aqu-Fire | 13 | 0.002% | \$38 | - | \$38 | \$1 | \$39 |
| 27002- Fire Protection | 32,107 | 5.439% | \$93,253 | - | \$93,253 | \$2,400 | \$95,653 |



Date Printed: 7/1/2019

Auditor-Controller Schedule 4.6.2

Detail Allocations - Claims & Disb (continued)

| Department | Allocation Units | Allocation Percent | 1st Allocation | Direct Billed | Department Allocation | 2nd Allocation | Total |
|--|---------------------|-----------------------|----------------|---------------|--------------------------|----------------|----------|
| 27004- Fire Protection-Contract Svc | 7,182 | 1.217% | \$20,860 | - | \$20,860 | \$537 | \$21,397 |
| 28001- Agricultural Commisioner | 510 | 0.086% | \$1,481 | - | \$1,481 | \$38 | \$1,519 |
| 51215-29001- Local Agency Formation Comm | 225 | 0.038% | \$654 | - | \$654 | \$17 | \$670 |
| 20200-31002- TLMA Administrative Services | 392 | 0.066% | \$1,139 | - | \$1,139 | \$29 | \$1,168 |
| 20200-31003- Consolidated Counter Services | 6,064 | 1.027% | \$17,613 | - | \$17,613 | \$453 | \$18,066 |
| 20250-31101- Building & Safety | 11,976 | 2.029% | \$34,784 | - | \$34,784 | \$895 | \$35,679 |
| 31201- Planning | 5,685 | 0.963% | \$16,512 | - | \$16,512 | \$425 | \$16,937 |
| 20000-31301- Transportation | 13,426 | 2.274% | \$38,995 | - | \$38,995 | \$1,003 | \$39,999 |
| 31302- Surveyor | 303 | 0.051% | \$880 | - | \$880 | \$23 | \$903 |
| 22400-31304- Supervisorial Dist No 4 | 1 | 0.000% | \$3 | - | \$3 | \$0 | \$3 |
| 20000-31305- Transportation Const Projects | 2,695 | 0.457% | \$7,828 | - | \$7,828 | \$201 | \$8,029 |
| 20008-31307- Transportation Equipment | 5,297 | 0.897% | \$15,385 | - | \$15,385 | \$396 | \$15,781 |
| 22650-31308- TLMA ALUC | 109 | 0.018% | \$317 | - | \$317 | \$8 | \$325 |
| 31401- Code Enforcement | 1,121 | 0.190% | \$3,256 | - | \$3,256 | \$84 | \$3,340 |
| 41001- MH-Public Guardian | 494 | 0.084% | \$1,435 | - | \$1,435 | \$37 | \$1,472 |
| 41002- RUHS- Behavioral Health Treatment | 22,323 | 3.782% | \$64,836 | - | \$64,836 | \$1,668 | \$66,505 |
| 41003- Detention | 501 | 0.085% | \$1,455 | - | \$1,455 | \$37 | \$1,493 |
| 41004- MH Administration | 2,067 | 0.350% | \$6,004 | - | \$6,004 | \$154 | \$6,158 |
| 41005- Mental Health Substance Abuse | 2,028 | 0.344% | \$5,890 | - | \$5,890 | \$152 | \$6,042 |
| 42001- RUHS- Public Health | 10,921 | 1.850% | \$31,720 | - | \$31,720 | \$816 | \$32,536 |
| 42002- California Childrens Services | 893 | 0.151% | \$2,594 | - | \$2,594 | \$67 | \$2,660 |
| 42004- Environmental Health | 2,384 | 0.404% | \$6,924 | - | \$6,924 | \$178 | \$7,102 |



Date Printed: 7/1/2019

Auditor-Controller Schedule 4.6.2

Detail Allocations - Claims & Disb (continued)

| Department | Allocation Units | Allocation Percent | 1st Allocation | Direct Billed | Department Allocation | 2nd Allocation | Total |
|--|---------------------|-----------------------|----------------|---------------|--------------------------|----------------|-----------|
| 42006- Animal Control Services | 5,947 | 1.007% | \$17,273 | - | \$17,273 | \$444 | \$17,717 |
| 40050-43001- RUHS - Medical Center | 66,983 | 11.347% | \$194,549 | - | \$194,549 | \$5,006 | \$199,555 |
| 43002- Med Indigent Services Program | 15,100 | 2.558% | \$43,857 | - | \$43,857 | \$1,129 | \$44,986 |
| 43003- Correctional Health Systems | 1,342 | 0.227% | \$3,898 | - | \$3,898 | \$100 | \$3,998 |
| 43006- RUHS - Community Health Clinics | 9,774 | 1.656% | \$28,388 | - | \$28,388 | \$730 | \$29,119 |
| 40200-45001- Department of Waste Resources | 14,972 | 2.536% | \$43,486 | - | \$43,486 | \$1,119 | \$44,605 |
| 51001- DPSS Administration | 16,972 | 2.875% | \$49,294 | - | \$49,294 | \$1,268 | \$50,563 |
| 51003- DPSS Categorical Aid | 977 | 0.166% | \$2,838 | - | \$2,838 | \$73 | \$2,911 |
| 51004- DPSS Other Aid | 61 | 0.010% | \$177 | - | \$177 | \$5 | \$182 |
| 21300-51006- DPSS - Homeless | 423 | 0.072% | \$1,229 | - | \$1,229 | \$32 | \$1,260 |
| 21050-52001- Local Initiative Admin DCA | 939 | 0.159% | \$2,727 | - | \$2,727 | \$70 | \$2,797 |
| 21050-52002- DCA-Local Initiative Program | 1,561 | 0.264% | \$4,534 | - | \$4,534 | \$117 | \$4,651 |
| 21050-52003- DCA-Other Programs | 316 | 0.054% | \$918 | - | \$918 | \$24 | \$941 |
| 21450-53001- Office of Aging-Title III | 5,864 | 0.993% | \$17,032 | - | \$17,032 | \$438 | \$17,470 |
| 54001- Veterans Services | 188 | 0.032% | \$546 | - | \$546 | \$14 | \$560 |
| 63001- Cooperative Extension | 223 | 0.038% | \$648 | - | \$648 | \$17 | \$664 |
| 47200-72002- EDA-Custodial Services | 859 | 0.146% | \$2,495 | - | \$2,495 | \$64 | \$2,559 |
| 47210-72003- EDA-Maintenance Services | 19,110 | 3.237% | \$55,504 | - | \$55,504 | \$1,428 | \$56,932 |
| 47220-72004- EDA-Real Estate | 4,513 | 0.765% | \$13,108 | - | \$13,108 | \$337 | \$13,445 |
| 72005- EDA-Project Management | 785 | 0.133% | \$2,280 | - | \$2,280 | \$59 | \$2,339 |
| 72008- EDA-Capital Projects | 2,653 | 0.449% | \$7,706 | - | \$7,706 | \$198 | \$7,904 |
| 45600-73003- Printing Services | 49 | 0.008% | \$142 | - | \$142 | \$4 | \$146 |



Date Printed: 7/1/2019

Auditor-Controller Schedule 4.6.2

Detail Allocations - Claims & Disb (continued)

| Department | Allocation Units | Allocation Percent | 1st Allocation | Direct Billed | Department Allocation | 2nd Allocation | Total |
|---|---------------------|-----------------------|----------------|---------------|--------------------------|----------------|-------------|
| 45700-73004- Supply Services | 1,378 | 0.233% | \$4,002 | - | \$4,002 | \$103 | \$4,105 |
| 45300-73005- Fleet Services | 9,442 | 1.600% | \$27,424 | - | \$27,424 | \$706 | \$28,130 |
| 45620-73006- Central Mail Services | 753 | 0.128% | \$2,187 | - | \$2,187 | \$56 | \$2,243 |
| 45500-74001- Information Technology | 2,931 | 0.497% | \$8,513 | - | \$8,513 | \$219 | \$8,732 |
| 45520-74006- RCIT Communications Solutions | 3,758 | 0.637% | \$10,915 | - | \$10,915 | \$281 | \$11,196 |
| 22570-74009- RCIT Geographical Info System | 65 | 0.011% | \$189 | - | \$189 | \$5 | \$194 |
| 25400-931104- Regnl Parks & Open-Space Dist | 9,891 | 1.676% | \$28,728 | (\$37,515) | (\$8,787) | \$739 | (\$8,048) |
| 51220-933201- Riverside County Trans Comm | 24 | 0.004% | \$70 | - | \$70 | \$2 | \$72 |
| 51470-937001- Van Horn Regional Treatment | 8 | 0.001% | \$23 | - | \$23 | \$1 | \$24 |
| 25800-938001- RCCFC - Agency | 1,242 | 0.210% | \$3,607 | - | \$3,607 | \$93 | \$3,700 |
| 15100-947200- Flood Cont Dist Admin | 8,721 | 1.477% | \$25,330 | - | \$25,330 | \$652 | \$25,982 |
| 51360-960001- Law Library | 86 | 0.015% | \$250 | - | \$250 | \$6 | \$256 |
| 900101-915301- Various CSAs | 6,625 | 1.122% | \$19,242 | - | \$19,242 | \$495 | \$19,737 |
| 00- All Other | 7,372 | 1.249% | \$21,412 | (\$11,383) | \$10,029 | \$551 | \$10,580 |
| 2nd Alloc Remains | 0 | 0.000% | - | - | - | (\$0) | (\$0) |
| Subtotals | 590,303 | 100.000% | \$1,714,510 | (\$48,898) | \$1,665,612 | \$41,385 | \$1,706,997 |
| Direct Billed | | | | | \$48,898 | | \$48,898 |
| Total Full Functional Cost | | | | | \$1,714,510 | | \$1,755,895 |

Allocation Basis: # of B Warrant journal lines processed

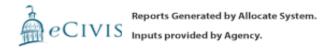


Date Printed: 7/1/2019

Auditor-Controller Schedule 4.6.3

Detail Allocations - Capital Asset

| Department | Allocation Units | Allocation Percent | 1st Allocation | Direct Billed | Department Allocation | 2nd Allocation | Total |
|---------------------------------------|---------------------|-----------------------|----------------|---------------|--------------------------|----------------|----------|
| 11001- County Executive Office | 4 | 0.041% | \$58 | - | \$58 | - | \$58 |
| 13001- Auditor-Controller | 10 | 0.103% | \$144 | - | \$144 | - | \$144 |
| 13003- Payroll | 4 | 0.041% | \$58 | - | \$58 | \$1 | \$59 |
| 15001- County Counsel | 9 | 0.092% | \$129 | - | \$129 | \$3 | \$133 |
| 11301- Human Resources | 2 | 0.021% | \$29 | - | \$29 | \$1 | \$29 |
| 73001- Purchasing | 3 | 0.031% | \$43 | - | \$43 | \$1 | \$44 |
| 72001- EDA FM - Admin | 17 | 0.174% | \$244 | - | \$244 | \$6 | \$250 |
| 72007- EDA Parking | 2 | 0.021% | \$29 | - | \$29 | \$1 | \$29 |
| 10001- Board of Supervisors | 13 | 0.133% | \$187 | - | \$187 | \$5 | \$191 |
| 10002- Assessment Appeals Board | 4 | 0.041% | \$58 | - | \$58 | \$1 | \$59 |
| 11050- Natl Pollutant Dschrg Elim Sys | 1 | 0.010% | \$14 | - | \$14 | \$0 | \$15 |
| 12001- Assessor | 106 | 1.087% | \$1,524 | - | \$1,524 | \$37 | \$1,561 |
| 12002- County Clerk-Recorder | 212 | 2.173% | \$3,048 | - | \$3,048 | \$74 | \$3,121 |
| 14001- Treasurer-Tax Collector | 49 | 0.502% | \$704 | - | \$704 | \$17 | \$721 |
| 17001- Registrar of Voters | 58 | 0.595% | \$834 | - | \$834 | \$20 | \$854 |
| 19301- Edward Dean Museum | 1 | 0.010% | \$14 | - | \$14 | \$0 | \$15 |
| 20001- Emergency Management | 106 | 1.087% | \$1,524 | - | \$1,524 | \$37 | \$1,561 |
| 22001- District Attorney | 217 | 2.225% | \$3,119 | - | \$3,119 | \$75 | \$3,195 |
| 23001- Riv Co Dep of Child Supt Svcs | 19 | 0.195% | \$273 | - | \$273 | \$7 | \$280 |
| 24001- Public Defender | 19 | 0.195% | \$273 | - | \$273 | \$7 | \$280 |
| 25001- Sheriff Administration | 26 | 0.267% | \$374 | - | \$374 | \$9 | \$383 |
| 25002- Sheriff Support | 2,197 | 22.522% | \$31,582 | - | \$31,582 | \$763 | \$32,346 |



Date Printed: 7/1/2019

Auditor-Controller Schedule 4.6.3

Detail Allocations - Capital Asset (continued)

| Department | Allocation Units | Allocation Percent | 1st Allocation | Direct Billed | Department Allocation | 2nd Allocation | Total |
|--|---------------------|-----------------------|----------------|---------------|--------------------------|----------------|----------|
| 25003- Sheriff Patrol | 1,953 | 20.021% | \$28,075 | - | \$28,075 | \$679 | \$28,754 |
| 25004- Sheriff Corrections | 874 | 8.960% | \$12,564 | - | \$12,564 | \$304 | \$12,868 |
| 25005- Sheriff Court Services | 230 | 2.358% | \$3,306 | - | \$3,306 | \$80 | \$3,386 |
| 25006- CAC Security | 7 | 0.072% | \$101 | - | \$101 | \$2 | \$103 |
| 25007- Ben Clark Training Center | 55 | 0.564% | \$791 | - | \$791 | \$19 | \$810 |
| 25010- Sheriff Coroner | 30 | 0.308% | \$431 | - | \$431 | \$10 | \$442 |
| 25011- Sheriff -Public Administrator | 3 | 0.031% | \$43 | - | \$43 | \$1 | \$44 |
| 26001- Juvenile Hall | 45 | 0.461% | \$647 | - | \$647 | \$16 | \$663 |
| 26002- Probation | 185 | 1.896% | \$2,659 | - | \$2,659 | \$64 | \$2,724 |
| 26007- Administration & Support | 21 | 0.215% | \$302 | - | \$302 | \$7 | \$309 |
| 27002- Fire Protection | 894 | 9.165% | \$12,851 | - | \$12,851 | \$311 | \$13,162 |
| 27004- Fire Protection-Contract Svc | 1 | 0.010% | \$14 | - | \$14 | \$0 | \$15 |
| 28001- Agricultural Commisioner | 9 | 0.092% | \$129 | - | \$129 | \$3 | \$133 |
| 31201- Planning | 7 | 0.072% | \$101 | - | \$101 | \$2 | \$103 |
| 31401- Code Enforcement | 8 | 0.082% | \$115 | - | \$115 | \$3 | \$118 |
| 41001- MH-Public Guardian | 5 | 0.051% | \$72 | - | \$72 | \$2 | \$74 |
| 41002- RUHS- Behavioral Health Treatment | 137 | 1.404% | \$1,969 | - | \$1,969 | \$48 | \$2,017 |
| 41003- Detention | 4 | 0.041% | \$58 | - | \$58 | \$1 | \$59 |
| 41004- MH Administration | 116 | 1.189% | \$1,668 | - | \$1,668 | \$40 | \$1,708 |
| 41005- Mental Health Substance Abuse | 16 | 0.164% | \$230 | - | \$230 | \$6 | \$236 |
| 42001- RUHS- Public Health | 98 | 1.005% | \$1,409 | - | \$1,409 | \$34 | \$1,443 |
| 42002- California Childrens Services | 3 | 0.031% | \$43 | - | \$43 | \$1 | \$44 |



Date Printed: 7/1/2019

Auditor-Controller Schedule 4.6.3

Detail Allocations - Capital Asset (continued)

| Department | Allocation Units | Allocation Percent | 1st Allocation | Direct Billed | Department Allocation | 2nd Allocation | Total |
|--------------------------------------|---------------------|-----------------------|----------------|---------------|--------------------------|----------------|-----------|
| 42004- Environmental Health | 56 | 0.574% | \$805 | - | \$805 | \$19 | \$824 |
| 42006- Animal Control Services | 84 | 0.861% | \$1,208 | - | \$1,208 | \$29 | \$1,237 |
| 43002- Med Indigent Services Program | 3 | 0.031% | \$43 | - | \$43 | \$1 | \$44 |
| 43003- Correctional Health Systems | 4 | 0.041% | \$58 | - | \$58 | \$1 | \$59 |
| 51001- DPSS Administration | 503 | 5.156% | \$7,231 | - | \$7,231 | \$175 | \$7,406 |
| 72005- EDA-Project Management | 3 | 0.031% | \$43 | - | \$43 | \$1 | \$44 |
| 72008- EDA-Capital Projects | 6 | 0.062% | \$86 | - | \$86 | \$2 | \$88 |
| 45500-74001- Information Technology | 1,238 | 12.691% | \$17,797 | - | \$17,797 | \$430 | \$18,227 |
| 00- All Other | 78 | 0.800% | \$1,121 | - | \$1,121 | \$27 | \$1,148 |
| 2nd Alloc Remains | 0 | 0.000% | - | - | - | \$0 | \$0 |
| Subtotals | 9,755 | 100.000% | \$140,231 | | \$140,231 | \$3,385 | \$143,615 |
| Direct Billed | | | | | | | |
| Total Full Functional Cost | | | | | \$140,231 | | \$143,615 |

Allocation Basis: Number of capital asset items



Date Printed: 7/1/2019

Auditor-Controller Schedule 4.6.4

Detail Allocations - General Acctg

| Department | Allocation Units | Allocation Percent | 1st Allocation | Direct Billed | Department Allocation | 2nd Allocation | Total |
|--|---------------------|-----------------------|----------------|---------------|--------------------------|----------------|----------|
| 11001- County Executive Office | 1,549 | 0.166% | \$3,048 | - | \$3,048 | - | \$3,048 |
| 13001- Auditor-Controller | 13,841 | 1.481% | \$27,239 | - | \$27,239 | - | \$27,239 |
| 13002- Audits and Specialized Accounting | 358 | 0.038% | \$705 | - | \$705 | \$17 | \$722 |
| 13003- Payroll | 843 | 0.090% | \$1,659 | - | \$1,659 | \$41 | \$1,700 |
| 15001- County Counsel | 5,773 | 0.618% | \$11,361 | - | \$11,361 | \$279 | \$11,640 |
| 11301- Human Resources | 3,619 | 0.387% | \$7,122 | - | \$7,122 | \$175 | \$7,297 |
| 73001- Purchasing | 920 | 0.098% | \$1,811 | - | \$1,811 | \$44 | \$1,855 |
| 72001- EDA FM - Admin | 2,848 | 0.305% | \$5,605 | - | \$5,605 | \$138 | \$5,742 |
| 72006- EDA Energy | 14,412 | 1.542% | \$28,362 | - | \$28,362 | \$696 | \$29,058 |
| 72007- EDA Parking | 3,820 | 0.409% | \$7,518 | - | \$7,518 | \$184 | \$7,702 |
| 10001- Board of Supervisors | 1,366 | 0.146% | \$2,688 | - | \$2,688 | \$66 | \$2,754 |
| 10002- Assessment Appeals Board | 628 | 0.067% | \$1,236 | - | \$1,236 | \$30 | \$1,266 |
| 30000-11003- Cont & Land Acq-ACO | 4 | 0.000% | \$8 | - | \$8 | \$0 | \$8 |
| 35000-11004- Pension Obligation | 2 | 0.000% | \$4 | - | \$4 | \$0 | \$4 |
| 11009- Contrib To Trial Court Funding | 882 | 0.094% | \$1,736 | - | \$1,736 | \$43 | \$1,778 |
| 11010- Contribution to Other Funds | 112 | 0.012% | \$220 | - | \$220 | \$5 | \$226 |
| 11011- Contribution to Com | 2 | 0.000% | \$4 | - | \$4 | \$0 | \$4 |
| 11014- County Contrib to Hlth & MH | 112 | 0.012% | \$220 | - | \$220 | \$5 | \$226 |
| 11017- Domestic Violence | 6 | 0.001% | \$12 | - | \$12 | \$0 | \$12 |
| 11021- Interest on Trans & Teeter | 46 | 0.005% | \$91 | - | \$91 | \$2 | \$93 |
| 11022- Lease-Purchase Long Term | 11 | 0.001% | \$22 | - | \$22 | \$1 | \$22 |
| 11029- Legislative-Admin Support | 176 | 0.019% | \$346 | - | \$346 | \$9 | \$355 |



Date Printed: 7/1/2019

Auditor-Controller Schedule 4.6.4

| Department | Allocation Units | Allocation Percent | 1st Allocation | Direct Billed | Department Allocation | 2nd Allocation | Total |
|---|---------------------|-----------------------|----------------|---------------|--------------------------|----------------|---------|
| 11030- Leased Court Facilities | 2 | 0.000% | \$4 | • | \$4 | \$0 | \$4 |
| 11033- Confidential Court Orders | 14 | 0.001% | \$28 | - | \$28 | \$1 | \$28 |
| 37050-11034- Teeter Debt Service | 82 | 0.009% | \$161 | - | \$161 | \$4 | \$165 |
| 30500-11035- Mitigation Project Operation | 458 | 0.049% | \$901 | - | \$901 | \$22 | \$923 |
| 22450-11036- Wc-Mshcp | 90 | 0.010% | \$177 | - | \$177 | \$4 | \$181 |
| 30500-11037- Devel. Impact Fee Op Org | 1,246 | 0.133% | \$2,452 | - | \$2,452 | \$60 | \$2,512 |
| 11038- EO Subfund Operations | 248 | 0.027% | \$488 | - | \$488 | \$12 | \$500 |
| 11039- Court Facilities | 124 | 0.013% | \$244 | - | \$244 | \$6 | \$250 |
| 35000-11040- Pension Obligation Bonds | 293 | 0.031% | \$577 | - | \$577 | \$14 | \$591 |
| 11041- Solar Program | 26 | 0.003% | \$51 | - | \$51 | \$1 | \$52 |
| 30700-11042- Cap Imp Prg-Capital Projects | 255 | 0.027% | \$502 | - | \$502 | \$12 | \$514 |
| 11043- Court Reporting Transcripts | 188 | 0.020% | \$370 | - | \$370 | \$9 | \$379 |
| 11044- Grand Jury Admin | 225 | 0.024% | \$443 | - | \$443 | \$11 | \$454 |
| 11050- Natl Pollutant Dschrg Elim Sys | 90 | 0.010% | \$177 | - | \$177 | \$4 | \$181 |
| 30120-11051- Tobacco Settlement | 50 | 0.005% | \$98 | - | \$98 | \$2 | \$101 |
| 21410-11052- Comm Red Recid Grant | 62 | 0.007% | \$122 | - | \$122 | \$3 | \$125 |
| 11099- Indigent Defense | 150 | 0.016% | \$295 | - | \$295 | \$7 | \$302 |
| 22000-11303- Air Quality Division | 452 | 0.048% | \$890 | - | \$890 | \$22 | \$911 |
| 45860-11306- Delta Dental PPO | 106 | 0.011% | \$209 | - | \$209 | \$5 | \$214 |
| 46020-11307- Property Insurance | 264 | 0.028% | \$520 | - | \$520 | \$13 | \$532 |
| 46100-11308- Workers Compensation | 3,753 | 0.401% | \$7,386 | - | \$7,386 | \$181 | \$7,567 |
| 46000-11309- Malpractice Insurance | 466 | 0.050% | \$917 | - | \$917 | \$23 | \$940 |

Date Printed: 7/1/2019

Auditor-Controller Schedule 4.6.4

| Department | Allocation Units | Allocation Percent | 1st Allocation | Direct Billed | Department Allocation | 2nd Allocation | Total |
|---|---------------------|-----------------------|----------------|---------------|--------------------------|----------------|----------|
| 45960-11310- Liability Insurance | 2,176 | 0.233% | \$4,282 | - | \$4,282 | \$105 | \$4,387 |
| 46080-11311- Unemployment Insurance | 76 | 0.008% | \$150 | - | \$150 | \$4 | \$153 |
| 46060-11312- STD Disability Insurance | 74 | 0.008% | \$146 | - | \$146 | \$4 | \$149 |
| 46040-11313- Safety Loss Control | 648 | 0.069% | \$1,275 | - | \$1,275 | \$31 | \$1,307 |
| 11314- LTD Insurance ISF | 12 | 0.001% | \$24 | - | \$24 | \$1 | \$24 |
| 47000-11318- Temporary Assistance | 1,253 | 0.134% | \$2,466 | - | \$2,466 | \$61 | \$2,526 |
| 45800-11320- Exclusive Provider Option | 1,260 | 0.135% | \$2,480 | - | \$2,480 | \$61 | \$2,540 |
| 50000-11321- Internal Service Fund | 72 | 0.008% | \$142 | - | \$142 | \$3 | \$145 |
| 46100-11322- Employee Assistance Services | 594 | 0.064% | \$1,169 | - | \$1,169 | \$29 | \$1,198 |
| 11324- United Concordia Preferred | 2 | 0.000% | \$4 | - | \$4 | \$0 | \$4 |
| 45920-11325- Local Advantage Blythe Dental | 60 | 0.006% | \$118 | - | \$118 | \$3 | \$121 |
| 45900-11326- Local Advantage Plus Dental | 66 | 0.007% | \$130 | - | \$130 | \$3 | \$133 |
| 11328- Freedom Dental Plan | 2 | 0.000% | \$4 | - | \$4 | \$0 | \$4 |
| 46120-11329- Occupational Health & Wellness | 622 | 0.067% | \$1,224 | - | \$1,224 | \$30 | \$1,254 |
| 46100-11330- Culture of Health | 358 | 0.038% | \$705 | - | \$705 | \$17 | \$722 |
| 22050-11501- CFD Assessment Dist Admin | 263 | 0.028% | \$518 | - | \$518 | \$13 | \$530 |
| 12001- Assessor | 4,197 | 0.449% | \$8,260 | - | \$8,260 | \$203 | \$8,462 |
| 12002- County Clerk-Recorder | 13,145 | 1.406% | \$25,869 | - | \$25,869 | \$635 | \$26,504 |
| 45100-12003- Records Mgmt & Archives Program | 1,066 | 0.114% | \$2,098 | - | \$2,098 | \$51 | \$2,149 |
| 33600-12004- CREST | 643 | 0.069% | \$1,265 | - | \$1,265 | \$31 | \$1,296 |
| 45100-12005- Archives | 40 | 0.004% | \$79 | - | \$79 | \$2 | \$81 |
| 14001- Treasurer-Tax Collector | 2,313 | 0.247% | \$4,552 | - | \$4,552 | \$112 | \$4,664 |



Date Printed: 7/1/2019

Auditor-Controller Schedule 4.6.4

| Department | Allocation Units | Allocation Percent | 1st Allocation | Direct Billed | Department Allocation | 2nd Allocation | Total |
|--|---------------------|-----------------------|----------------|---------------|--------------------------|----------------|-----------|
| 17001- Registrar of Voters | 5,855 | 0.626% | \$11,522 | - | \$11,522 | \$283 | \$11,805 |
| 21100-19001- AgencyAdministration | 2,382 | 0.255% | \$4,688 | - | \$4,688 | \$115 | \$4,803 |
| 21350-19002- HUD-CDBG Home Grants | 5,071 | 0.542% | \$9,980 | - | \$9,980 | \$245 | \$10,224 |
| 21550-19003- Workforce Development | 1,615 | 0.173% | \$3,178 | - | \$3,178 | \$78 | \$3,256 |
| 40600-19004- Housing Authority (County) | 590 | 0.063% | \$1,161 | - | \$1,161 | \$28 | \$1,190 |
| 21100-19005- Single Family Revenue Bond | 355 | 0.038% | \$699 | - | \$699 | \$17 | \$716 |
| 21250-19006- Home Grant Program | 443 | 0.047% | \$872 | - | \$872 | \$21 | \$893 |
| 21200-19007- EDA/County Free Library | 3,782 | 0.405% | \$7,443 | - | \$7,443 | \$183 | \$7,626 |
| 21140-19008- EDA/Community Centers | 32 | 0.003% | \$63 | - | \$63 | \$2 | \$65 |
| 60045-19009- Successor Agency to the RDA | 1,253 | 0.134% | \$2,466 | - | \$2,466 | \$61 | \$2,526 |
| 21100-19010- Economic Development | 2,022 | 0.216% | \$3,979 | - | \$3,979 | \$98 | \$4,077 |
| 22100-19107- County Airports | 2,453 | 0.262% | \$4,827 | - | \$4,827 | \$118 | \$4,946 |
| 22200-19201- Fair And National Date Fest | 1,095 | 0.117% | \$2,155 | - | \$2,155 | \$53 | \$2,208 |
| 19301- Edward Dean Museum | 886 | 0.095% | \$1,744 | - | \$1,744 | \$43 | \$1,786 |
| 20001- Emergency Management | 7,253 | 0.776% | \$14,274 | - | \$14,274 | \$350 | \$14,624 |
| 22001- District Attorney | 7,539 | 0.807% | \$14,837 | - | \$14,837 | \$364 | \$15,201 |
| 22002- District Attorney Forensic | 60 | 0.006% | \$118 | - | \$118 | \$3 | \$121 |
| 23001- Riv Co Dep of Child Supt Svcs | 2,349 | 0.251% | \$4,623 | - | \$4,623 | \$113 | \$4,736 |
| 24001- Public Defender | 3,170 | 0.339% | \$6,238 | - | \$6,238 | \$153 | \$6,392 |
| 25001- Sheriff Administration | 2,287 | 0.245% | \$4,501 | - | \$4,501 | \$110 | \$4,611 |
| 25002- Sheriff Support | 7,476 | 0.800% | \$14,713 | - | \$14,713 | \$361 | \$15,074 |
| 25003- Sheriff Patrol | 63,659 | 6.810% | \$125,279 | - | \$125,279 | \$3,075 | \$128,354 |



Date Printed: 7/1/2019

Auditor-Controller Schedule 4.6.4

| Department | Allocation Units | Allocation Percent | 1st Allocation | Direct Billed | Department Allocation | 2nd Allocation | Total |
|--|---------------------|-----------------------|----------------|---------------|--------------------------|----------------|----------|
| 25004- Sheriff Corrections | 22,950 | 2.455% | \$45,165 | - | \$45,165 | \$1,108 | \$46,273 |
| 25005- Sheriff Court Services | 6,189 | 0.662% | \$12,180 | - | \$12,180 | \$299 | \$12,479 |
| 25006- CAC Security | 768 | 0.082% | \$1,511 | - | \$1,511 | \$37 | \$1,548 |
| 25007- Ben Clark Training Center | 5,292 | 0.566% | \$10,414 | - | \$10,414 | \$256 | \$10,670 |
| 25010- Sheriff Coroner | 1,753 | 0.188% | \$3,450 | - | \$3,450 | \$85 | \$3,535 |
| 25011- Sheriff -Public Administrator | 760 | 0.081% | \$1,496 | - | \$1,496 | \$37 | \$1,532 |
| 22250-25051- Sheriff Cal-ID | 651 | 0.070% | \$1,281 | - | \$1,281 | \$31 | \$1,313 |
| 22250-25052- Sheriff Cal-DNA | 82 | 0.009% | \$161 | - | \$161 | \$4 | \$165 |
| 22250-25053- Sheriff Cal-Photo | 46 | 0.005% | \$91 | - | \$91 | \$2 | \$93 |
| 26001- Juvenile Hall | 7,050 | 0.754% | \$13,874 | - | \$13,874 | \$341 | \$14,215 |
| 26002- Probation | 18,703 | 2.001% | \$36,807 | - | \$36,807 | \$903 | \$37,710 |
| 26004- Court Placement Care | 124 | 0.013% | \$244 | - | \$244 | \$6 | \$250 |
| 26007- Administration & Support | 1,594 | 0.171% | \$3,137 | - | \$3,137 | \$77 | \$3,214 |
| 27001- Cont & Land Aqu-Fire | 242 | 0.026% | \$476 | - | \$476 | \$12 | \$488 |
| 27002- Fire Protection | 18,918 | 2.024% | \$37,230 | - | \$37,230 | \$914 | \$38,144 |
| 27004- Fire Protection-Contract Svc | 2,359 | 0.252% | \$4,642 | - | \$4,642 | \$114 | \$4,756 |
| 28001- Agricultural Commisioner | 1,582 | 0.169% | \$3,113 | - | \$3,113 | \$76 | \$3,190 |
| 51215-29001- Local Agency Formation Comm | 322 | 0.034% | \$634 | - | \$634 | \$16 | \$649 |
| 20200-31002- TLMA Administrative Services | 2,143 | 0.229% | \$4,217 | - | \$4,217 | \$104 | \$4,321 |
| 20200-31003- Consolidated Counter Services | 2,755 | 0.295% | \$5,422 | - | \$5,422 | \$133 | \$5,555 |
| 20200-31005- Environmental Programs | 126 | 0.013% | \$248 | - | \$248 | \$6 | \$254 |
| 20250-31101- Building & Safety | 4,845 | 0.518% | \$9,535 | - | \$9,535 | \$234 | \$9,769 |

Date Printed: 7/1/2019

Auditor-Controller Schedule 4.6.4

| Department | Allocation Units | Allocation Percent | 1st Allocation | Direct Billed | Department Allocation | 2nd Allocation | Total |
|--|---------------------|-----------------------|----------------|---------------|--------------------------|----------------|-----------|
| 31201- Planning | 3,617 | 0.387% | \$7,118 | - | \$7,118 | \$175 | \$7,293 |
| 20000-31301- Transportation | 19,109 | 2.044% | \$37,606 | - | \$37,606 | \$923 | \$38,529 |
| 31302- Surveyor | 1,761 | 0.188% | \$3,466 | - | \$3,466 | \$85 | \$3,551 |
| 22400-31304- Supervisorial Dist No 4 | 138 | 0.015% | \$272 | - | \$272 | \$7 | \$278 |
| 20000-31305- Transportation Const Projects | 5,110 | 0.547% | \$10,056 | - | \$10,056 | \$247 | \$10,303 |
| 20008-31307- Transportation Equipment | 3,970 | 0.425% | \$7,813 | - | \$7,813 | \$192 | \$8,005 |
| 22650-31308- TLMA ALUC | 510 | 0.055% | \$1,004 | - | \$1,004 | \$25 | \$1,028 |
| 31401- Code Enforcement | 3,934 | 0.421% | \$7,742 | - | \$7,742 | \$190 | \$7,932 |
| 41001- MH-Public Guardian | 868 | 0.093% | \$1,708 | - | \$1,708 | \$42 | \$1,750 |
| 41002- RUHS- Behavioral Health Treatment | 20,236 | 2.165% | \$39,824 | - | \$39,824 | \$977 | \$40,801 |
| 41003- Detention | 1,210 | 0.129% | \$2,381 | - | \$2,381 | \$58 | \$2,440 |
| 41004- MH Administration | 3,150 | 0.337% | \$6,199 | - | \$6,199 | \$152 | \$6,351 |
| 41005- Mental Health Substance Abuse | 2,656 | 0.284% | \$5,227 | - | \$5,227 | \$128 | \$5,355 |
| 42001- RUHS- Public Health | 42,951 | 4.595% | \$84,526 | - | \$84,526 | \$2,074 | \$86,601 |
| 42002- California Childrens Services | 2,427 | 0.260% | \$4,776 | - | \$4,776 | \$117 | \$4,893 |
| 42004- Environmental Health | 4,716 | 0.505% | \$9,281 | - | \$9,281 | \$228 | \$9,509 |
| 42006- Animal Control Services | 14,034 | 1.501% | \$27,618 | - | \$27,618 | \$678 | \$28,296 |
| 40050-43001- RUHS - Medical Center | 186,627 | 19.965% | \$367,276 | - | \$367,276 | \$9,014 | \$376,290 |
| 43002- Med Indigent Services Program | 540 | 0.058% | \$1,063 | - | \$1,063 | \$26 | \$1,089 |
| 43003- Correctional Health Systems | 1,465 | 0.157% | \$2,883 | - | \$2,883 | \$71 | \$2,954 |
| 43006- RUHS - Community Health Clinics | 32,196 | 3.444% | \$63,361 | - | \$63,361 | \$1,555 | \$64,916 |
| 40200-45001- Department of Waste Resources | 22,524 | 2.410% | \$44,327 | - | \$44,327 | \$1,088 | \$45,414 |



Date Printed: 7/1/2019

Auditor-Controller Schedule 4.6.4

| Department | Allocation Units | Allocation Percent | 1st Allocation | Direct Billed | Department Allocation | 2nd Allocation | Total |
|---|---------------------|-----------------------|----------------|---------------|--------------------------|----------------|----------|
| 51001- DPSS Administration | 34,282 | 3.667% | \$67,466 | - | \$67,466 | | \$69,122 |
| 51003- DPSS Categorical Aid | 7,125 | 0.762% | \$14,022 | - | \$14,022 | \$344 | \$14,366 |
| 51004- DPSS Other Aid | 1,431 | 0.153% | \$2,816 | - | \$2,816 | \$69 | \$2,885 |
| 21300-51006- DPSS - Homeless | 304 | 0.033% | \$598 | - | \$598 | \$15 | \$613 |
| 21050-52001- Local Initiative Admin DCA | 1,035 | 0.111% | \$2,037 | - | \$2,037 | \$50 | \$2,087 |
| 21050-52002- DCA-Local Initiative Program | 1,332 | 0.142% | \$2,621 | - | \$2,621 | \$64 | \$2,686 |
| 21050-52003- DCA-Other Programs | 520 | 0.056% | \$1,023 | - | \$1,023 | \$25 | \$1,048 |
| 21450-53001- Office of Aging-Title III | 9,995 | 1.069% | \$19,670 | - | \$19,670 | \$483 | \$20,153 |
| 54001- Veterans Services | 590 | 0.063% | \$1,161 | - | \$1,161 | \$28 | \$1,190 |
| 63001- Cooperative Extension | 583 | 0.062% | \$1,147 | - | \$1,147 | \$28 | \$1,175 |
| 47200-72002- EDA-Custodial Services | 13,419 | 1.436% | \$26,408 | - | \$26,408 | \$648 | \$27,056 |
| 47210-72003- EDA-Maintenance Services | 27,916 | 2.986% | \$54,938 | - | \$54,938 | \$1,348 | \$56,286 |
| 47220-72004- EDA-Real Estate | 16,267 | 1.740% | \$32,013 | - | \$32,013 | \$786 | \$32,799 |
| 72005- EDA-Project Management | 5,460 | 0.584% | \$10,745 | - | \$10,745 | \$264 | \$11,009 |
| 72008- EDA-Capital Projects | 6,022 | 0.644% | \$11,851 | - | \$11,851 | \$291 | \$12,142 |
| 45600-73003- Printing Services | 806 | 0.086% | \$1,586 | - | \$1,586 | \$39 | \$1,625 |
| 45700-73004- Supply Services | 957 | 0.102% | \$1,883 | - | \$1,883 | \$46 | \$1,930 |
| 45300-73005- Fleet Services | 6,712 | 0.718% | \$13,209 | - | \$13,209 | \$324 | \$13,533 |
| 45620-73006- Central Mail Services | 654 | 0.070% | \$1,287 | - | \$1,287 | \$32 | \$1,319 |
| 22300-73007- AB2766 Air Quality | 12 | 0.001% | \$24 | - | \$24 | \$1 | \$24 |
| 45500-74001- Information Technology | 12,160 | 1.301% | \$23,931 | - | \$23,931 | \$587 | \$24,518 |
| 74005- Business Systems Tech Architct | 6 | 0.001% | \$12 | - | \$12 | \$0 | \$12 |



Date Printed: 7/1/2019

Auditor-Controller Schedule 4.6.4

Detail Allocations - General Acctg (continued)

| Department | Allocation Units | Allocation Percent | 1st Allocation | Direct Billed | Department Allocation | 2nd Allocation | Total |
|---|---------------------|-----------------------|----------------|---------------|--------------------------|----------------|-------------|
| 45520-74006- RCIT Communications Solutions | 15,653 | 1.675% | \$30,805 | - | \$30,805 | | \$31,561 |
| 22570-74009- RCIT Geographical Info System | 630 | 0.067% | \$1,240 | - | \$1,240 | \$30 | \$1,270 |
| 25400-931104- Regnl Parks & Open-Space Dist | 15,720 | 1.682% | \$30,936 | (\$926) | \$30,010 | \$759 | \$30,770 |
| 51220-933201- Riverside County Trans Comm | 230 | 0.025% | \$453 | - | \$453 | \$11 | \$464 |
| 51470-937001- Van Horn Regional Treatment | 92 | 0.010% | \$181 | - | \$181 | \$4 | \$185 |
| 25800-938001- RCCFC - Agency | 1,227 | 0.131% | \$2,415 | - | \$2,415 | \$59 | \$2,474 |
| 15100-947200- Flood Cont Dist Admin | 35,166 | 3.762% | \$69,206 | - | \$69,206 | \$1,698 | \$70,904 |
| 51360-960001- Law Library | 120 | 0.013% | \$236 | - | \$236 | \$6 | \$242 |
| 900101-915301- Various CSAs | 9,603 | 1.027% | \$18,898 | - | \$18,898 | \$464 | \$19,362 |
| 00- All Other | 25,200 | 2.696% | \$49,593 | (\$754) | \$48,839 | \$1,217 | \$50,056 |
| 2nd Alloc Remains | 0 | 0.000% | - | - | - | \$0 | \$0 |
| Subtotals | 934,775 | 100.000% | \$1,839,610 | (\$1,680) | \$1,837,930 | \$44,405 | \$1,882,334 |
| Direct Billed | | | | | \$1,680 | | \$1,680 |
| Total Full Functional Cost | | | | | \$1,839,610 | | \$1,884,014 |

Allocation Basis: # of Journal Lines per department



Date Printed: 7/1/2019

Auditor-Controller Schedule 4.6.5

Detail Allocations - Internal Audit Support

| | Allocation | Allocation | | | Department | | |
|--|------------|------------|----------------|---------------|------------|----------------|-----------|
| Department | Units | Percent | 1st Allocation | Direct Billed | Allocation | 2nd Allocation | Total |
| 13002- Audits and Specialized Accounting | 100 | 100.000% | \$114,651 | (\$4,050) | \$110,601 | \$2,767 | \$113,369 |
| Subtotals | 100 | 100.000% | \$114,651 | (\$4,050) | \$110,601 | \$2,767 | \$113,369 |
| Direct Billed | | | | | \$4,050 | | \$4,050 |
| Total Full Functional Cost | | | | | \$114,651 | | \$117,419 |

Allocation Basis: Direct Identified



Auditor-Controller Schedule 4.6.6

Detail Allocations - Specialized Acctg Supt

| | Allocation | Allocation | | | Department | | |
|--|------------|------------|----------------|---------------|-------------|----------------|-------------|
| Department | Units | Percent | 1st Allocation | Direct Billed | Allocation | 2nd Allocation | Total |
| 13002- Audits and Specialized Accounting | 100 | 100.000% | \$48,733 | (\$180,000) | (\$131,267) | \$1,176 | (\$130,090) |
| Subtotals | 100 | 100.000% | \$48,733 | (\$180,000) | (\$131,267) | \$1,176 | (\$130,090) |
| Direct Billed | | | | | \$180,000 | | \$180,000 |
| Total Full Functional Cost | | | | | \$48,733 | | \$49,910 |

Allocation Basis: Direct Identified



Date Printed: 7/1/2019


Date Printed: 7/1/2019

Auditor-Controller Schedule 4.6.7

Detail Allocations - Internal Payroll Support

| | Department | | Allocation Units | Allocation Percent | 1st Allocation | Direct Billed | Department Allocation | 2nd Allocation | Total |
|----------------|--------------|----------------|---------------------|-----------------------|----------------|---------------|--------------------------|----------------|------------|
| 13003- Payroll | | | 100 | 100.000% | \$363,550 | (\$444,000) | (\$80,450) | \$8,775 | (\$71,675) |
| | | Subtotals | 100 | 100.000% | \$363,550 | (\$444,000) | (\$80,450) | \$8,775 | (\$71,675) |
| | | Direct Billed | | | | | \$444,000 | | \$444,000 |
| | Total Full F | unctional Cost | | | | | \$363,550 | | \$372,325 |

Allocation Basis: Direct Identified



Date Printed: 7/1/2019

Auditor-Controller Schedule 4.6.8

Detail Allocations - External Audit

| Department | Allocation Units | Allocation Percent | 1st Allocation | Direct Billed | Department Allocation | 2nd Allocation | Total |
|--|---------------------|-----------------------|----------------|---------------|--------------------------|----------------|-----------|
| 47000-11318- Temporary Assistance | 25,700 | 22.672% | | (\$25,700) | \$23,062 | | \$24,239 |
| 40050-43001- RUHS - Medical Center | 44,350 | 39.125% | \$84,147 | (\$18,825) | \$65,322 | \$2,031 | \$67,353 |
| 40200-45001- Department of Waste Resources | 18,825 | 16.607% | \$35,717 | (\$44,350) | (\$8,633) | \$862 | (\$7,770) |
| 00- All Other | 24,480 | 21.596% | \$46,447 | (\$24,480) | \$21,967 | \$1,121 | \$23,088 |
| Subtotals | 113,355 | 100.000% | \$215,073 | (\$113,355) | \$101,718 | \$5,191 | \$106,910 |
| Direct Billed | | | | | \$113,355 | | \$113,355 |
| Total Full Functional Cost | | | | | \$215,073 | | \$220,265 |

Allocation Basis: Direct Identified

Date Printed: 7/1/2019

Auditor-Controller Schedule 4.6.9

Detail Allocations - DPSS Administration

| | Allocation | Allocation | | | Department | | |
|----------------------------|------------|------------|----------------|---------------|------------|----------------|-----------|
| Department | Units | Percent | 1st Allocation | Direct Billed | Allocation | 2nd Allocation | Total |
| 51001- DPSS Administration | 100 | 100.000% | \$208,372 | (\$206,000) | \$2,372 | \$5,030 | \$7,402 |
| Subtota | als 100 | 100.000% | \$208,372 | (\$206,000) | \$2,372 | \$5,030 | \$7,402 |
| Direct Bill | ed | | | | \$206,000 | 1 | \$206,000 |
| Total Full Functional Co | ost | | | | \$208,372 | | \$213,402 |

Allocation Basis: Direct Cost of Service

Date Printed: 7/1/2019

Auditor-Controller Schedule 4.6.10

Detail Allocations - Direct Service

| | Allocation | Allocation | | | Department | | |
|---|------------|------------|----------------|---------------|------------|----------------|----------|
| Department | Units | Percent | 1st Allocation | Direct Billed | Allocation | 2nd Allocation | Total |
| 11021- Interest on Trans & Teeter | 42,759 | 78.086% | \$43,251 | (\$42,759) | \$492 | \$1,044 | \$1,536 |
| 51220-933201- Riverside County Trans Comm | 12,000 | 21.914% | \$12,138 | (\$12,000) | \$138 | \$293 | \$431 |
| 2nd Alloc Remains | 0 | 0.000% | - | - | | (\$0) | (\$0) |
| Subtotals | 54,759 | 100.000% | \$55,389 | (\$54,759) | \$630 | \$1,337 | \$1,967 |
| Direct Billed | | | | | \$54,759 | ı | \$54,759 |
| Total Full Functional Cost | | | | | \$55,389 | | \$56,726 |

Allocation Basis: Direct Cost of Services

Date Printed: 7/1/2019

Auditor-Controller Schedule 4.7

Summary of Allocated Costs

| Department | Total | Budget Preparation | Claims & Disb | Capital Asset | General Acctg | Internal Audit Support | Specialized Acctg Supt |
|--|------------|-----------------------|---------------|---------------|---------------|---------------------------|---------------------------|
| 11001- County Executive Office | \$5,594 | \$1,291 | \$1,197 | \$58 | \$3,048 | - | - |
| 13001- Auditor-Controller | \$132,813 | \$403 | \$105,028 | \$144 | \$27,239 | - | - |
| 13002- Audits and Specialized Accounting | (\$15,751) | \$76 | \$173 | - | \$722 | \$113,369 | (\$130,090) |
| 13003- Payroll | (\$69,567) | \$131 | \$217 | \$59 | \$1,700 | - | - |
| 15001- County Counsel | \$15,612 | \$825 | \$3,015 | \$133 | \$11,640 | - | - |
| 11301- Human Resources | \$13,927 | \$1,384 | \$5,217 | \$29 | \$7,297 | - | - |
| 73001- Purchasing | \$2,902 | \$202 | \$801 | \$44 | \$1,855 | - | - |
| 72001- EDA FM - Admin | \$8,112 | \$299 | \$1,820 | \$250 | \$5,742 | - | - |
| 72006- EDA Energy | \$94,400 | \$1,593 | \$63,749 | - | \$29,058 | - | - |
| 72007- EDA Parking | \$8,940 | \$104 | \$1,105 | \$29 | \$7,702 | - | - |
| Subtotal for CSD | \$196,983 | \$6,307 | \$182,322 | \$746 | \$96,003 | \$113,369 | (\$130,090) |
| | l | | | | | | |
| 10001- Board of Supervisors | \$9,835 | \$487 | \$6,402 | \$191 | \$2,754 | - | - |
| 10002- Assessment Appeals Board | \$2,002 | \$45 | \$632 | \$59 | \$1,266 | - | - |
| 30000-11003- Cont & Land Acq-ACO | \$8 | - | - | - | \$8 | - | - |
| 35000-11004- Pension Obligation | \$4 | - | - | - | \$4 | - | - |
| 11009- Contrib To Trial Court Funding | \$1,799 | - | \$21 | - | \$1,778 | - | - |
| 11010- Contribution to Other Funds | \$282 | - | \$57 | - | \$226 | - | - |
| 11011- Contribution to Com | \$4 | - | - | - | \$4 | - | - |
| 11014- County Contrib to Hlth & MH | \$226 | - | - | - | \$226 | - | - |
| 11017- Domestic Violence | \$12 | - | - | - | \$12 | - | - |
| 11021- Interest on Trans & Teeter | \$1,631 | \$2 | - | - | \$93 | - | - |
| 11022- Lease-Purchase Long Term | \$22 | - | - | - | \$22 | - | - |
| | | | | | | | |

Date Printed: 7/1/2019

Auditor-Controller Schedule 4.7

| Department | Total | Budget Preparation | Claims & Disb | Capital Asset | General Acctg | Internal Audit Support | Specialized Acctg Supt |
|---|-----------|-----------------------|---------------|---------------|---------------|---------------------------|---------------------------|
| 11029- Legislative-Admin Support | \$1,126 | \$134 | \$638 | - | \$355 | - | |
| 11030- Leased Court Facilities | \$4 | - | - | - | \$4 | - | |
| 11033- Confidential Court Orders | \$108 | \$23 | \$57 | - | \$28 | - | |
| 37050-11034- Teeter Debt Service | \$177 | - | \$12 | - | \$165 | - | |
| 30500-11035- Mitigation Project Operation | \$925 | \$1 | - | - | \$923 | - | |
| 22450-11036- Wc-Mshcp | \$388 | \$207 | - | - | \$181 | - | |
| 30500-11037- Devel. Impact Fee Op Org | \$2,515 | - | \$3 | - | \$2,512 | - | |
| 11038- EO Subfund Operations | \$618 | \$41 | \$77 | - | \$500 | - | |
| 11039- Court Facilities | \$638 | \$96 | \$292 | - | \$250 | - | |
| 35000-11040- Pension Obligation Bonds | \$615 | - | \$24 | - | \$591 | - | |
| 11041- Solar Program | \$52 | - | - | - | \$52 | - | |
| 30700-11042- Cap Imp Prg-Capital Projects | \$526 | - | \$12 | - | \$514 | - | |
| 11043- Court Reporting Transcripts | \$2,467 | \$60 | \$2,029 | - | \$379 | - | |
| 11044- Grand Jury Admin | \$2,802 | \$21 | \$2,327 | - | \$454 | - | |
| 11050- Natl Pollutant Dschrg Elim Sys | \$285 | \$35 | \$54 | \$15 | \$181 | - | |
| 30120-11051- Tobacco Settlement | \$101 | - | - | - | \$101 | - | |
| 21410-11052- Comm Red Recid Grant | \$261 | \$5 | \$131 | - | \$125 | - | |
| 11099- Indigent Defense | \$2,044 | \$595 | \$1,147 | - | \$302 | - | |
| 22000-11303- Air Quality Division | \$1,266 | \$21 | \$334 | - | \$911 | - | |
| 45860-11306- Delta Dental PPO | \$584 | \$28 | \$343 | - | \$214 | - | |
| 46020-11307- Property Insurance | \$879 | \$340 | \$6 | - | \$532 | - | |
| 46100-11308- Workers Compensation | \$136,292 | \$602 | \$128,123 | - | \$7,567 | - | |
| 46000-11309- Malpractice Insurance | \$2,508 | \$186 | \$1,382 | - | \$940 | - | |
| | | | | | | | |

Date Printed: 7/1/2019

Auditor-Controller Schedule 4.7

| | | Budget | | | | Internal Audit | Specialized |
|---|----------|-------------|---------------|---------------|---------------|----------------|-------------|
| Department | Total | Preparation | Claims & Disb | Capital Asset | General Acctg | Support | Acctg Supt |
| 45960-11310- Liability Insurance | \$26,881 | \$843 | \$21,650 | - | \$4,387 | - | - |
| 46080-11311- Unemployment Insurance | \$237 | \$9 | \$74 | - | \$153 | - | - |
| 46060-11312- STD Disability Insurance | \$248 | \$33 | \$66 | - | \$149 | - | - |
| 46040-11313- Safety Loss Control | \$1,887 | \$146 | \$435 | - | \$1,307 | - | - |
| 11314- LTD Insurance ISF | \$218 | - | \$194 | - | \$24 | - | - |
| 47000-11318- Temporary Assistance | \$27,624 | \$248 | \$611 | - | \$2,526 | - | - |
| 45800-11320- Exclusive Provider Option | \$54,222 | \$794 | \$50,888 | - | \$2,540 | - | - |
| 50000-11321- Internal Service Fund | \$291 | \$110 | \$36 | - | \$145 | - | - |
| 46100-11322- Employee Assistance Services | \$1,927 | \$95 | \$635 | - | \$1,198 | - | - |
| 11324- United Concordia Preferred | \$4 | - | - | - | \$4 | - | - |
| 45920-11325- Local Advantage Blythe Dental | \$267 | \$0 | \$146 | - | \$121 | - | - |
| 45900-11326- Local Advantage Plus Dental | \$321 | \$3 | \$185 | - | \$133 | - | - |
| 11328- Freedom Dental Plan | \$4 | - | - | - | \$4 | - | - |
| 46120-11329- Occupational Health & Wellness | \$2,235 | \$185 | \$795 | - | \$1,254 | - | - |
| 46100-11330- Culture of Health | \$955 | \$45 | \$188 | - | \$722 | - | - |
| 22050-11501- CFD Assessment Dist Admin | \$675 | \$37 | \$107 | - | \$530 | - | - |
| 12001- Assessor | \$15,331 | \$1,429 | \$3,879 | \$1,561 | \$8,462 | - | - |
| 12002- County Clerk-Recorder | \$41,028 | \$1,164 | \$10,239 | \$3,121 | \$26,504 | - | - |
| 45100-12003- Records Mgmt & Archives | \$3,292 | \$67 | \$1,075 | - | \$2,149 | - | - |
| 33600-12004- CREST | \$2,288 | \$172 | \$819 | - | \$1,296 | - | - |
| 45100-12005- Archives | \$495 | \$6 | \$408 | - | \$81 | - | - |
| 14001- Treasurer-Tax Collector | \$37,013 | \$770 | \$30,859 | \$721 | \$4,664 | - | - |
| 17001- Registrar of Voters | \$17,075 | \$564 | \$3,852 | \$854 | \$11,805 | - | - |
| | | | | | | | |

Date Printed: 7/1/2019

Auditor-Controller Schedule 4.7

| Department | Total | Budget Preparation | Claims & Disb | Capital Asset | General Acctg | Internal Audit Support | Specialized Acctg Supt |
|--|-----------|-----------------------|---------------|---------------|---------------|---------------------------|---------------------------|
| 21100-19001- AgencyAdministration | \$6,383 | • | \$1,248 | - | \$4,803 | - | - |
| 21350-19002- HUD-CDBG Home Grants | \$12,540 | \$116 | \$2,199 | - | \$10,224 | - | - |
| 21550-19003- Workforce Development | \$11,237 | \$524 | \$7,457 | - | \$3,256 | - | - |
| 40600-19004- Housing Authority (County) | \$1,820 | \$616 | \$15 | - | \$1,190 | - | - |
| 21100-19005- Single Family Revenue Bond | \$1,230 | \$82 | \$432 | - | \$716 | - | - |
| 21250-19006- Home Grant Program | \$1,143 | - | \$250 | - | \$893 | - | - |
| 21200-19007- EDA/County Free Library | \$12,990 | \$329 | \$5,035 | - | \$7,626 | - | - |
| 21140-19008- EDA/Community Centers | \$65 | - | - | - | \$65 | - | - |
| 60045-19009- Successor Agency to the RDA | \$3,105 | \$108 | \$471 | - | \$2,526 | - | - |
| 21100-19010- Economic Development | \$6,575 | \$216 | \$2,282 | - | \$4,077 | - | - |
| 22100-19107- County Airports | \$9,261 | \$165 | \$4,150 | - | \$4,946 | - | - |
| 22200-19201- Fair And National Date Fest | \$5,811 | \$198 | \$3,405 | - | \$2,208 | - | - |
| 19301- Edward Dean Museum | \$3,085 | \$26 | \$1,257 | \$15 | \$1,786 | - | - |
| 20001- Emergency Management | \$25,268 | \$1,081 | \$8,002 | \$1,561 | \$14,624 | - | - |
| 22001- District Attorney | \$43,415 | \$6,585 | \$18,435 | \$3,195 | \$15,201 | - | - |
| 22002- District Attorney Forensic | \$640 | \$25 | \$495 | - | \$121 | - | - |
| 23001- Riv Co Dep of Child Supt Svcs | \$12,618 | \$1,882 | \$5,720 | \$280 | \$4,736 | - | - |
| 24001- Public Defender | \$15,813 | \$2,251 | \$6,891 | \$280 | \$6,392 | - | - |
| 25001- Sheriff Administration | \$9,715 | \$762 | \$3,959 | \$383 | \$4,611 | - | - |
| 25002- Sheriff Support | \$63,011 | \$2,641 | \$12,951 | \$32,346 | \$15,074 | - | - |
| 25003- Sheriff Patrol | \$229,077 | \$17,978 | \$53,992 | \$28,754 | \$128,354 | - | - |
| 25004- Sheriff Corrections | \$114,710 | \$11,864 | \$43,705 | \$12,868 | \$46,273 | - | = |
| 25005- Sheriff Court Services | \$23,276 | \$1,637 | \$5,774 | \$3,386 | \$12,479 | - | - |
| | | | | | | | |

Date Printed: 7/1/2019


Auditor-Controller Schedule 4.7

| Department | Total | Budget Preparation | Claims & Disb | Capital Asset | General Acctg | Internal Audit Support | Specialized Acctg Supt |
|--|-----------|-----------------------|---------------|---------------|---------------|---------------------------|---------------------------|
| 25006- CAC Security | \$1,903 | \$52 | \$200 | \$103 | \$1,548 | - | |
| 25007- Ben Clark Training Center | \$20,453 | \$697 | \$8,276 | \$810 | \$10,670 | - | - |
| 25010- Sheriff Coroner | \$8,083 | \$603 | \$3,504 | \$442 | \$3,535 | - | - |
| 25011- Sheriff -Public Administrator | \$3,741 | \$103 | \$2,062 | \$44 | \$1,532 | - | - |
| 22250-25051- Sheriff Cal-ID | \$3,047 | \$233 | \$1,502 | - | \$1,313 | - | - |
| 22250-25052- Sheriff Cal-DNA | \$197 | \$28 | \$3 | - | \$165 | - | - |
| 22250-25053- Sheriff Cal-Photo | \$112 | \$5 | \$15 | - | \$93 | - | - |
| 26001- Juvenile Hall | \$50,649 | \$2,170 | \$33,602 | \$663 | \$14,215 | - | - |
| 26002- Probation | \$61,070 | \$3,396 | \$17,241 | \$2,724 | \$37,710 | - | - |
| 26004- Court Placement Care | \$969 | \$1 | \$718 | - | \$250 | - | - |
| 26007- Administration & Support | \$6,657 | \$626 | \$2,508 | \$309 | \$3,214 | - | - |
| 27001- Cont & Land Aqu-Fire | \$527 | \$0 | \$39 | - | \$488 | - | - |
| 27002- Fire Protection | \$154,103 | \$7,144 | \$95,653 | \$13,162 | \$38,144 | - | - |
| 27004- Fire Protection-Contract Svc | \$31,574 | \$5,407 | \$21,397 | \$15 | \$4,756 | - | - |
| 28001- Agricultural Commisioner | \$5,154 | \$313 | \$1,519 | \$133 | \$3,190 | - | - |
| 51215-29001- Local Agency Formation Comm | \$1,361 | \$41 | \$670 | - | \$649 | - | - |
| 20200-31002- TLMA Administrative Services | \$5,977 | \$488 | \$1,168 | - | \$4,321 | - | - |
| 20200-31003- Consolidated Counter Services | \$23,748 | \$127 | \$18,066 | - | \$5,555 | - | - |
| 20200-31005- Environmental Programs | \$275 | \$21 | - | - | \$254 | - | - |
| 20250-31101- Building & Safety | \$45,742 | \$295 | \$35,679 | - | \$9,769 | - | - |
| 31201- Planning | \$24,680 | \$348 | \$16,937 | \$103 | \$7,293 | - | - |
| 20000-31301- Transportation | \$81,275 | \$2,747 | \$39,999 | - | \$38,529 | - | - |
| 31302- Surveyor | \$4,692 | \$238 | \$903 | - | \$3,551 | - | - |
| | | | | | | | |

Date Printed: 7/1/2019

Auditor-Controller Schedule 4.7

| | | Budeet | | | | latama l Assilt | On a station of |
|--|-----------|-----------------------|---------------|---------------|---------------|---------------------------|---------------------------|
| Department | Total | Budget Preparation | Claims & Disb | Capital Asset | General Acctg | Internal Audit Support | Specialized Acctg Supt |
| 22400-31304- Supervisorial Dist No 4 | \$302 | \$21 | \$3 | - | \$278 | - | - |
| 20000-31305- Transportation Const Projects | \$23,503 | \$5,171 | \$8,029 | - | \$10,303 | - | - |
| 20008-31307- Transportation Equipment | \$24,110 | \$325 | \$15,781 | - | \$8,005 | - | - |
| 22650-31308- TLMA ALUC | \$1,378 | \$25 | \$325 | - | \$1,028 | - | - |
| 31401- Code Enforcement | \$11,809 | \$420 | \$3,340 | \$118 | \$7,932 | - | - |
| 41001- MH-Public Guardian | \$3,545 | \$249 | \$1,472 | \$74 | \$1,750 | - | - |
| 41002- RUHS- Behavioral Health Treatment | \$118,422 | \$9,099 | \$66,505 | \$2,017 | \$40,801 | - | - |
| 41003- Detention | \$5,078 | \$1,087 | \$1,493 | \$59 | \$2,440 | - | - |
| 41004- MH Administration | \$16,404 | \$2,186 | \$6,158 | \$1,708 | \$6,351 | - | - |
| 41005- Mental Health Substance Abuse | \$12,664 | \$1,032 | \$6,042 | \$236 | \$5,355 | - | - |
| 42001- RUHS- Public Health | \$124,231 | \$3,652 | \$32,536 | \$1,443 | \$86,601 | - | - |
| 42002- California Childrens Services | \$8,756 | \$1,158 | \$2,660 | \$44 | \$4,893 | - | - |
| 42004- Environmental Health | \$18,897 | \$1,462 | \$7,102 | \$824 | \$9,509 | - | - |
| 42006- Animal Control Services | \$48,573 | \$1,323 | \$17,717 | \$1,237 | \$28,296 | - | - |
| 40050-43001- RUHS - Medical Center | \$672,584 | \$29,385 | \$199,555 | - | \$376,290 | - | - |
| 43002- Med Indigent Services Program | \$46,272 | \$154 | \$44,986 | \$44 | \$1,089 | - | - |
| 43003- Correctional Health Systems | \$9,516 | \$2,505 | \$3,998 | \$59 | \$2,954 | - | - |
| 43006- RUHS - Community Health Clinics | \$95,573 | \$1,539 | \$29,119 | - | \$64,916 | - | - |
| 40200-45001- Department of Waste Resources | \$86,557 | \$4,309 | \$44,605 | - | \$45,414 | - | - |
| 51001- DPSS Administration | \$158,365 | \$23,873 | \$50,563 | \$7,406 | \$69,122 | - | - |
| 51003- DPSS Categorical Aid | \$17,277 | - | \$2,911 | - | \$14,366 | - | - |
| 51004- DPSS Other Aid | \$3,067 | - | \$182 | - | \$2,885 | - | - |
| 21300-51006- DPSS - Homeless | \$1,891 | \$18 | \$1,260 | - | \$613 | - | - |
| | | 1 | | | | | |



Date Printed: 7/1/2019

Auditor-Controller Schedule 4.7

| Department | Total | Budget Preparation | Claims & Disb | Capital Asset | General Acctg | Internal Audit Support | Specialized Acctg Supt |
|---|-----------|-----------------------|---------------|---------------|---------------|---------------------------|---------------------------|
| 21050-52001- Local Initiative Admin DCA | \$5,025 | \$141 | \$2,797 | - | \$2,087 | - | - |
| 21050-52002- DCA-Local Initiative Program | \$7,543 | \$207 | \$4,651 | - | \$2,686 | - | - |
| 21050-52003- DCA-Other Programs | \$2,007 | \$17 | \$941 | - | \$1,048 | - | - |
| 21450-53001- Office of Aging-Title III | \$38,054 | \$432 | \$17,470 | - | \$20,153 | - | - |
| 54001- Veterans Services | \$1,836 | \$86 | \$560 | - | \$1,190 | - | - |
| 63001- Cooperative Extension | \$1,874 | \$34 | \$664 | - | \$1,175 | - | - |
| 47200-72002- EDA-Custodial Services | \$30,363 | \$748 | \$2,559 | - | \$27,056 | - | - |
| 47210-72003- EDA-Maintenance Services | \$114,853 | \$1,634 | \$56,932 | - | \$56,286 | - | - |
| 47220-72004- EDA-Real Estate | \$50,004 | \$3,760 | \$13,445 | - | \$32,799 | - | - |
| 72005- EDA-Project Management | \$13,776 | \$384 | \$2,339 | \$44 | \$11,009 | - | - |
| 72008- EDA-Capital Projects | \$20,193 | \$59 | \$7,904 | \$88 | \$12,142 | - | - |
| 45600-73003- Printing Services | \$1,777 | \$6 | \$146 | - | \$1,625 | - | - |
| 45700-73004- Supply Services | \$6,295 | \$260 | \$4,105 | - | \$1,930 | - | - |
| 45300-73005- Fleet Services | \$42,740 | \$1,077 | \$28,130 | - | \$13,533 | - | - |
| 45620-73006- Central Mail Services | \$3,728 | \$167 | \$2,243 | - | \$1,319 | - | - |
| 22300-73007- AB2766 Air Quality | \$24 | - | - | - | \$24 | - | - |
| 45500-74001- Information Technology | \$55,364 | \$3,888 | \$8,732 | \$18,227 | \$24,518 | - | - |
| 74004- RCIT Pass Thru | \$786 | \$786 | - | - | - | - | - |
| 74005- Business Systems Tech Architct | \$12 | - | - | - | \$12 | - | - |
| 45520-74006- RCIT Communications Solutions | \$43,441 | \$685 | \$11,196 | - | \$31,561 | - | - |
| 22570-74009- RCIT Geographical Info System | \$1,550 | \$86 | \$194 | - | \$1,270 | - | - |
| 925002- CORAL-General Govt | \$31 | \$31 | - | - | - | - | - |
| 25400-931104- Regnl Parks & Open-Space Dist | \$23,437 | \$715 | (\$8,048) | - | \$30,770 | - | - |



Date Printed: 7/1/2019

Auditor-Controller Schedule 4.7

| Department | Total | Budget Preparation | Claims & Disb | Capital Asset | General Acctg | Internal Audit Support | Specialized Acctg Supt |
|---|---------------|-----------------------|---------------|---------------|---------------|---------------------------|---------------------------|
| 51220-933201- Riverside County Trans Comm | \$966 | - | \$72 | - | \$464 | ÷ | - |
| 51470-937001- Van Horn Regional Treatment | \$218 | \$8 | \$24 | - | \$185 | - | - |
| 25800-938001- RCCFC - Agency | \$7,450 | \$1,275 | \$3,700 | - | \$2,474 | - | - |
| 15100-947200- Flood Cont Dist Admin | \$97,427 | \$542 | \$25,982 | - | \$70,904 | - | - |
| 51360-960001- Law Library | \$563 | \$65 | \$256 | - | \$242 | - | - |
| 900101-915301- Various CSAs | \$39,604 | \$504 | \$19,737 | - | \$19,362 | - | - |
| 00- All Other | \$85,089 | \$216 | \$10,580 | \$1,148 | \$50,056 | - | - |
| 2nd Alloc Remains | (\$0) | \$0 | (\$0) | \$0 | \$0 | - | - |
| Totals | \$3,958,090 | \$197,261 | \$1,706,997 | \$143,615 | \$1,882,334 | \$113,369 | (\$130,090) |
| Direct Billed | \$1,052,742 | | \$48,898 | | \$1,680 | \$4,050 | \$180,000 |
| Total Full Functional Cost | \$5,010,832 | \$197,261 | \$1,755,895 | \$143,615 | \$1,884,014 | \$117,419 | \$49,910 |
| Less Direct Billed | (\$1,052,742) | | (\$48,898) | | (\$1,680) | (\$4,050) | (\$180,000) |
| Less CSD Amounts | (\$196,983) | (\$6,307) | (\$182,322) | (\$746) | (\$96,003) | (\$113,369) | \$130,090 |
| Total Receiving Department Allocation | \$3,761,108 | \$190,954 | \$1,524,674 | \$142,869 | \$1,786,331 | - | - |



Date Printed: 7/1/2019

Auditor-Controller Schedule 4.7

| Department | Total | Internal Payroll Support | External Audit | DPSS Administration | Direct Service |
|--|------------|-----------------------------|----------------|------------------------|----------------|
| 11001- County Executive Office | \$5,594 | - | - | - | - |
| 13001- Auditor-Controller | \$132,813 | - | - | - | - |
| 13002- Audits and Specialized Accounting | (\$15,751) | - | - | - | - |
| 13003- Payroll | (\$69,567) | (\$71,675) | - | - | - |
| 15001- County Counsel | \$15,612 | - | - | - | - |
| 11301- Human Resources | \$13,927 | - | - | - | - |
| 73001- Purchasing | \$2,902 | - | - | - | - |
| 72001- EDA FM - Admin | \$8,112 | - | - | - | - |
| 72006- EDA Energy | \$94,400 | - | - | - | - |
| 72007- EDA Parking | \$8,940 | - | - | - | - |
| Subtotal for CSD | \$196,983 | (\$71,675) | - | - | - |
| 10001- Board of Supervisors | \$9,835 | - | - | - | - |
| 10002- Assessment Appeals Board | \$2,002 | - | - | - | - |
| 30000-11003- Cont & Land Acq-ACO | \$8 | - | - | - | - |
| 35000-11004- Pension Obligation | \$4 | - | - | - | - |
| 11009- Contrib To Trial Court Funding | \$1,799 | - | - | - | - |
| 11010- Contribution to Other Funds | \$282 | - | - | - | - |
| 11011- Contribution to Com | \$4 | - | - | - | - |
| 11014- County Contrib to Hlth & MH | \$226 | - | - | - | - |
| 11017- Domestic Violence | \$12 | - | - | - | - |
| 11021- Interest on Trans & Teeter | \$1,631 | - | - | - | \$1,536 |
| 11022- Lease-Purchase Long Term | \$22 | - | - | - | - |



Date Printed: 7/1/2019

Auditor-Controller Schedule 4.7

| | | Internal Payroll | | DPSS | |
|---|-----------|------------------|----------------|----------------|----------------|
| Department Advisor Operation | Total | Support | External Audit | Administration | Direct Service |
| 11029- Legislative-Admin Support | \$1,126 | - | - | - | - |
| 11030- Leased Court Facilities | \$4 | - | - | - | - |
| 11033- Confidential Court Orders | \$108 | - | - | - | - |
| 37050-11034- Teeter Debt Service | \$177 | - | - | - | - |
| 30500-11035- Mitigation Project Operation | \$925 | - | - | - | - |
| 22450-11036- Wc-Mshcp | \$388 | - | - | - | - |
| 30500-11037- Devel. Impact Fee Op Org | \$2,515 | - | - | - | - |
| 11038- EO Subfund Operations | \$618 | - | - | - | - |
| 11039- Court Facilities | \$638 | - | - | - | - |
| 35000-11040- Pension Obligation Bonds | \$615 | - | - | - | - |
| 11041- Solar Program | \$52 | - | - | - | - |
| 30700-11042- Cap Imp Prg-Capital Projects | \$526 | - | - | - | - |
| 11043- Court Reporting Transcripts | \$2,467 | - | - | - | - |
| 11044- Grand Jury Admin | \$2,802 | - | - | - | - |
| 11050- Natl Pollutant Dschrg Elim Sys | \$285 | - | - | - | - |
| 30120-11051- Tobacco Settlement | \$101 | - | - | - | - |
| 21410-11052- Comm Red Recid Grant | \$261 | - | - | - | - |
| 11099- Indigent Defense | \$2,044 | - | - | - | - |
| 22000-11303- Air Quality Division | \$1,266 | - | - | - | - |
| 45860-11306- Delta Dental PPO | \$584 | - | - | - | - |
| 46020-11307- Property Insurance | \$879 | - | - | - | - |
| 46100-11308- Workers Compensation | \$136,292 | - | - | - | - |
| 46000-11309- Malpractice Insurance | \$2,508 | - | - | - | - |



Date Printed: 7/1/2019

Auditor-Controller Schedule 4.7

| , | | | | | |
|---|----------|------------------|----------|----------------|---|
| | | Internal Payroll | | DPSS | |
| Department | Total | Support | | Administration | |
| 45960-11310- Liability Insurance | \$26,881 | | - | - | - |
| 46080-11311- Unemployment Insurance | \$237 | - | - | - | - |
| 46060-11312- STD Disability Insurance | \$248 | - | - | - | - |
| 46040-11313- Safety Loss Control | \$1,887 | - | - | - | - |
| 11314- LTD Insurance ISF | \$218 | - | - | - | - |
| 47000-11318- Temporary Assistance | \$27,624 | - | \$24,239 | - | - |
| 45800-11320- Exclusive Provider Option | \$54,222 | - | - | - | - |
| 50000-11321- Internal Service Fund | \$291 | - | - | - | - |
| 46100-11322- Employee Assistance Services | \$1,927 | - | - | - | - |
| 11324- United Concordia Preferred | \$4 | - | - | - | - |
| 45920-11325- Local Advantage Blythe Dental | \$267 | - | - | - | - |
| 45900-11326- Local Advantage Plus Dental | \$321 | - | - | - | - |
| 11328- Freedom Dental Plan | \$4 | - | - | - | - |
| 46120-11329- Occupational Health & Wellness | \$2,235 | - | - | - | - |
| 46100-11330- Culture of Health | \$955 | - | - | - | - |
| 22050-11501- CFD Assessment Dist Admin | \$675 | - | - | - | - |
| 12001- Assessor | \$15,331 | - | - | - | - |
| 12002- County Clerk-Recorder | \$41,028 | - | - | - | - |
| 45100-12003- Records Mgmt & Archives | \$3,292 | - | - | - | - |
| 33600-12004- CREST | \$2,288 | - | - | - | - |
| 45100-12005- Archives | \$495 | - | - | - | - |
| 14001- Treasurer-Tax Collector | \$37,013 | - | - | - | - |
| 17001- Registrar of Voters | \$17,075 | - | - | - | - |
| | | | | | |



Date Printed: 7/1/2019

Auditor-Controller Schedule 4.7

| | Total | Internal Payroll | Fortening I Accelle | DPSS | Discoul Country |
|--|-----------|------------------|---------------------|----------------|-----------------|
| Department 21100-19001- AgencyAdministration | \$6,383 | Support | External Audit | Administration | Direct Service |
| 21350-19002- HUD-CDBG Home Grants | \$12,540 | | _ | _ | _ |
| 21550-19003- Workforce Development | \$11,237 | _ | _ | _ | _ |
| 40600-19004- Housing Authority (County) | \$1,820 | _ | _ | _ | _ |
| 21100-19005- Single Family Revenue Bond | \$1,230 | | _ | _ | _ |
| 21250-19006- Home Grant Program | \$1,143 | | _ | _ | _ |
| 21200-19007- EDA/County Free Library | \$12,990 | | | _ | |
| 21140-19008- EDA/Community Centers | \$65 | | | _ | |
| 60045-19009- Successor Agency to the RDA | \$3,105 | | _ | - | _ |
| 21100-19010- Economic Development | \$6,575 | | - | - | - |
| · | | - | - | · - | - |
| 22100-19107- County Airports | \$9,261 | - | - | - | - |
| 22200-19201- Fair And National Date Fest | \$5,811 | - | - | - | - |
| 19301- Edward Dean Museum | \$3,085 | | - | - | - |
| 20001- Emergency Management | \$25,268 | - | - | - | - |
| 22001- District Attorney | \$43,415 | - | - | - | - |
| 22002- District Attorney Forensic | \$640 | - | - | - | - |
| 23001- Riv Co Dep of Child Supt Svcs | \$12,618 | - | - | - | - |
| 24001- Public Defender | \$15,813 | - | - | - | - |
| 25001- Sheriff Administration | \$9,715 | - | - | - | - |
| 25002- Sheriff Support | \$63,011 | - | - | - | - |
| 25003- Sheriff Patrol | \$229,077 | - | - | - | - |
| 25004- Sheriff Corrections | \$114,710 | - | - | - | - |
| 25005- Sheriff Court Services | \$23,276 | - | - | - | - |



Date Printed: 7/1/2019

Auditor-Controller Schedule 4.7

| , | | | | | |
|--|-----------|-----------------------------|----------------|------------------------|----------------|
| Department | Total | Internal Payroll Support | External Audit | DPSS Administration | Direct Service |
| 25006- CAC Security | \$1,903 | | - | - | - |
| 25007- Ben Clark Training Center | \$20,453 | - | - | _ | |
| 25010- Sheriff Coroner | \$8,083 | - | - | - | - |
| 25011- Sheriff -Public Administrator | \$3,741 | - | - | - | - |
| 22250-25051- Sheriff Cal-ID | \$3,047 | - | - | - | - |
| 22250-25052- Sheriff Cal-DNA | \$197 | - | - | - | - |
| 22250-25053- Sheriff Cal-Photo | \$112 | - | - | - | - |
| 26001- Juvenile Hall | \$50,649 | - | - | - | - |
| 26002- Probation | \$61,070 | - | - | - | - |
| 26004- Court Placement Care | \$969 | - | - | - | - |
| 26007- Administration & Support | \$6,657 | - | - | - | - |
| 27001- Cont & Land Aqu-Fire | \$527 | - | - | - | - |
| 27002- Fire Protection | \$154,103 | - | - | - | - |
| 27004- Fire Protection-Contract Svc | \$31,574 | - | - | - | - |
| 28001- Agricultural Commisioner | \$5,154 | - | - | - | - |
| 51215-29001- Local Agency Formation Comm | \$1,361 | - | - | - | - |
| 20200-31002- TLMA Administrative Services | \$5,977 | - | - | - | - |
| 20200-31003- Consolidated Counter Services | \$23,748 | - | - | - | - |
| 20200-31005- Environmental Programs | \$275 | - | - | - | - |
| 20250-31101- Building & Safety | \$45,742 | - | - | - | - |
| 31201- Planning | \$24,680 | - | - | - | - |
| 20000-31301- Transportation | \$81,275 | - | - | - | - |
| 31302- Surveyor | \$4,692 | - | - | - | - |
| | | | | | |



Date Printed: 7/1/2019

Auditor-Controller Schedule 4.7

| | | Internal Payroll | | DPSS | D |
|--|-----------|------------------|----------------|----------------|----------------|
| Department District No. 4 | Total | Support | External Audit | Administration | Direct Service |
| 22400-31304- Supervisorial Dist No 4 | \$302 | - | - | - | - |
| 20000-31305- Transportation Const Projects | \$23,503 | - | - | - | - |
| 20008-31307- Transportation Equipment | \$24,110 | - | - | - | - |
| 22650-31308- TLMA ALUC | \$1,378 | - | - | - | - |
| 31401- Code Enforcement | \$11,809 | - | - | - | - |
| 41001- MH-Public Guardian | \$3,545 | - | - | - | - |
| 41002- RUHS- Behavioral Health Treatment | \$118,422 | - | - | - | - |
| 41003- Detention | \$5,078 | - | - | - | - |
| 41004- MH Administration | \$16,404 | - | - | - | - |
| 41005- Mental Health Substance Abuse | \$12,664 | - | - | - | - |
| 42001- RUHS- Public Health | \$124,231 | - | - | - | - |
| 42002- California Childrens Services | \$8,756 | - | - | - | - |
| 42004- Environmental Health | \$18,897 | - | - | - | - |
| 42006- Animal Control Services | \$48,573 | - | - | - | - |
| 40050-43001- RUHS - Medical Center | \$672,584 | - | \$67,353 | - | - |
| 43002- Med Indigent Services Program | \$46,272 | - | - | - | - |
| 43003- Correctional Health Systems | \$9,516 | - | - | - | - |
| 43006- RUHS - Community Health Clinics | \$95,573 | - | - | - | - |
| 40200-45001- Department of Waste Resources | \$86,557 | - | (\$7,770) | - | - |
| 51001- DPSS Administration | \$158,365 | - | - | \$7,402 | - |
| 51003- DPSS Categorical Aid | \$17,277 | - | - | - | - |
| 51004- DPSS Other Aid | \$3,067 | - | - | - | - |
| 21300-51006- DPSS - Homeless | \$1,891 | - | - | - | - |



Date Printed: 7/1/2019

Auditor-Controller Schedule 4.7

| Downstown | Total | Internal Payroll Support | External Audit | DPSS Administration | Direct Service |
|--|-----------|--------------------------|----------------|------------------------|------------------|
| Department 21050-52001- Local Initiative Admin DCA | \$5,025 | | | - Administration | - Direct Service |
| 21050-52002- DCA-Local Initiative Program | \$7,543 | - | - | - | - |
| 21050-52003- DCA-Other Programs | \$2,007 | - | - | - | - |
| 21450-53001- Office of Aging-Title III | \$38,054 | - | - | - | - |
| 54001- Veterans Services | \$1,836 | - | - | - | - |
| 63001- Cooperative Extension | \$1,874 | - | - | - | - |
| 47200-72002- EDA-Custodial Services | \$30,363 | - | - | - | - |
| 47210-72003- EDA-Maintenance Services | \$114,853 | - | - | - | - |
| 47220-72004- EDA-Real Estate | \$50,004 | - | - | - | - |
| 72005- EDA-Project Management | \$13,776 | - | - | - | - |
| 72008- EDA-Capital Projects | \$20,193 | - | - | - | - |
| 45600-73003- Printing Services | \$1,777 | - | - | - | - |
| 45700-73004- Supply Services | \$6,295 | - | - | - | - |
| 45300-73005- Fleet Services | \$42,740 | - | - | - | - |
| 45620-73006- Central Mail Services | \$3,728 | - | - | - | - |
| 22300-73007- AB2766 Air Quality | \$24 | - | - | - | - |
| 45500-74001- Information Technology | \$55,364 | - | - | - | - |
| 74004- RCIT Pass Thru | \$786 | - | - | - | - |
| 74005- Business Systems Tech Architct | \$12 | - | - | - | - |
| 45520-74006- RCIT Communications Solutions | \$43,441 | - | - | - | - |
| 22570-74009- RCIT Geographical Info System | \$1,550 | - | - | - | - |
| 925002- CORAL-General Govt | \$31 | - | - | - | - |
| 25400-931104- Regnl Parks & Open-Space Dist | \$23,437 | - | - | - | - |



Date Printed: 7/1/2019

Auditor-Controller Schedule 4.7

| | | Internal Payroll | | DPSS | |
|---|---------------|------------------|----------------|----------------|----------------|
| Department | Total | Support | External Audit | Administration | Direct Service |
| 51220-933201- Riverside County Trans Comm | \$966 | - | - | - | \$431 |
| 51470-937001- Van Horn Regional Treatment | \$218 | - | - | - | - |
| 25800-938001- RCCFC - Agency | \$7,450 | - | - | - | - |
| 15100-947200- Flood Cont Dist Admin | \$97,427 | - | - | - | - |
| 51360-960001- Law Library | \$563 | - | - | - | - |
| 900101-915301- Various CSAs | \$39,604 | - | - | - | - |
| 00- All Other | \$85,089 | - | \$23,088 | - | - |
| 2nd Alloc Remains | (\$0) | - | - | - | (\$0) |
| Totals | \$3,958,090 | (\$71,675) | \$106,910 | \$7,402 | \$1,967 |
| Direct Billed | \$1,052,742 | \$444,000 | \$113,355 | \$206,000 | \$54,759 |
| Total Full Functional Cost | \$5,010,832 | \$372,325 | \$220,265 | \$213,402 | \$56,726 |
| Less Direct Billed | (\$1,052,742) | (\$444,000) | (\$113,355) | (\$206,000) | (\$54,759) |
| Less CSD Amounts | (\$196,983) | \$71,675 | - | - | - |
| Total Receiving Department Allocation | \$3,761,108 | - | \$106,910 | \$7,402 | \$1,967 |



Audits and Specialized Accounting Schedule 5.1

Narrative

The Riverside County Audits and Specialized Accounting Division operates two countywide functional units; Internal Audits and Specialized Accounting. Internal Audits conducts independent, objective financial and operational audits of departments, offices, boards, and institutions under the Board of Supervisors control, and of any district maintaining money in the County treasury. The unit provides consulting services to assist management in bringing systematic and disciplined approach to risk management and control. Specialized Accounting prepares, reviews and certifies countywide cost and revenue reimbursement reports. In addition to exercising oversight over state mandated cost programs and inter-governmental cost recovery programs, the unit reviews and makes recommendations on rate proposals, cost studies and cost allocations affecting County operations. The Audits and Specialized Accounting Division costs are represented by the following functions:

Internal Audit Services- Allocates cost of Internal Audit Services based on the number of hours spent per department.

Cost Plan Prep- Allocates cost to prepare cost plan based on expenditures per department, excluding capital and transfers.

Rate Review- Allocates cost based on number of rate review hours charged per department.

Single Audit - Allocates single audit cost based on number of County administered Federal programs.

Single Audit Contract- Allocated single audit contract cost based on actual audit hours per federal program. Audit hours for federal programs involving multiple departments are further allocated by federal expenditure.

Courts- Allocates cost of distributing court collections based on employee direct time.

Treasury Audit- Allocated Direct costs directly to the Treasury department (Deptid 14001)



Date Printed: 7/1/2019

Audits and Specialized Accounting Schedule 5.2

Revenue Reconciliation

| Account | Account Description | | Amount | Off the Top | Direct Billed | General Government | Description |
|---------|-------------------------------------|---------------|-----------|-------------|---------------|-----------------------|---------------------------------|
| C/A | 572800 Intra Misc | | \$116,160 | - | \$50,958 | \$65,202 57 | 2800 Intra Misc |
| | | Total for C/A | \$116,160 | | \$50,958 | \$65,202 | |
| REV | 778280 Interfnd - Reimb for Service | | \$15,092 | - | \$15,092 | | 8280 Interfnd - Reimb for rvice |
| | 7 | Total for REV | \$15,092 | | \$15,092 | | |
| | Total per Books | \$131,252 | | | | | |
| | Less General Government | (\$65,202) | | | | | |
| | Less Off the Top | | | | | | |
| | Less Direct Billed | (\$66,050) | | | | | |
| | Difference | | | | | | |



Audits and Specialized Accounting Schedule 5.3

Labor Distribution Summary

| | | | Internal Audit | | | | Single Audit |
|---------------------|-----------|---------------|----------------|----------------|-------------|--------------|--------------|
| Staff Name | Salary | General Admin | Services | Cost Plan Prep | Rate Review | Single Audit | Contract |
| Rene Casillas | \$107,046 | - | \$107,046 | - | - | - | - |
| Beverly Markwardt | \$79,310 | - | - | \$18,835 | \$6,418 | \$8,236 | - |
| Marla Pendleton | \$43,723 | - | \$3,093 | \$21,955 | \$12,584 | \$517 | - |
| Teresita Soriano | \$77,347 | - | - | \$44,437 | \$29,510 | \$354 | - |
| Russell Dominski | \$61,051 | - | \$61,051 | - | - | - | - |
| Carmen McGowin-Paul | \$91,500 | - | \$86,220 | - | \$5,280 | - | - |
| Thomas Ornelas | \$62,835 | - | \$62,835 | - | - | - | - |
| Gerardo Grau | \$82,511 | - | \$80,910 | - | \$1,601 | - | - |
| Jose Felix | \$18,674 | - | \$18,674 | - | - | - | - |
| Jennifer McReynolds | \$2,988 | - | \$2,988 | - | - | - | - |
| Spencer Jones | \$61,658 | - | \$60,686 | - | \$972 | - | - |
| Alexander Lopez | \$12,664 | - | \$12,664 | - | - | - | - |
| Total | \$701,307 | - | \$496,167 | \$85,226 | \$56,366 | \$9,107 | - |
| Total Percentage | 100.000% | 0.000% | 70.749% | 12.152% | 8.037% | 1.299% | 0.000% |



Audits and Specialized Accounting

Schedule 5.3

Labor Distribution Summary

| Staff Name | Salary | Courts | Treasury Audit | SB 90/Unallow |
|---------------------|-----------|----------|----------------|---------------|
| Rene Casillas | \$107,046 | - | - | - |
| Beverly Markwardt | \$79,310 | \$35,799 | - | \$10,022 |
| Marla Pendleton | \$43,723 | \$3,335 | - | \$2,239 |
| Teresita Soriano | \$77,347 | \$1,972 | - | \$1,074 |
| Russell Dominski | \$61,051 | - | - | - |
| Carmen McGowin-Paul | \$91,500 | - | - | - |
| Thomas Ornelas | \$62,835 | - | - | - |
| Gerardo Grau | \$82,511 | - | - | - |
| Jose Felix | \$18,674 | - | - | - |
| Jennifer McReynolds | \$2,988 | - | - | - |
| Spencer Jones | \$61,658 | - | - | - |
| Alexander Lopez | \$12,664 | - | - | - |
| Total | \$701,307 | \$41,106 | - | \$13,335 |
| Total Percentage | 100.000% | 5.861% | 0.000% | 1.901% |



Date Printed: 7/1/2019

Audits and Specialized Accounting Schedule 5.4

Schedule of costs to be allocated

| | | Amount | General & Admin | Internal Audit Services | Cost Plan Prep | Rate Review | Single Audit | Single Audit Contract |
|--------------------------------|---------|-------------|--------------------|----------------------------|----------------|-------------|--------------|--------------------------|
| | Total % | | 0.000% | 70.749% | 12.152% | 8.037% | 1.299% | 0.000% |
| Wages and Benefits | | | | | | | | |
| Salaries | | \$638,628 | - | \$451,822 | \$77,609 | \$51,328 | \$8,293 | - |
| Benefits | | \$232,441 | - | \$164,449 | \$28,247 | \$18,682 | \$3,018 | - |
| Wages and Benefits Subtotal | _ | \$871,069 | - | \$616,272 | \$105,856 | \$70,010 | \$11,312 | - |
| Service And Supplies | DIST | | | | | | | |
| 524560 Auditing & Accounting | PROP | \$61,591 | \$891 | - | - | - | - | \$56,000 |
| 525440 Professional Services | PROP | \$112,570 | - | - | \$43,670 | - | - | - |
| Other Services & Supplies | SAL | \$353,718 | - | \$250,252 | \$42,985 | \$28,429 | \$4,593 | - |
| 572800 Intra-Misc | DISA | (\$116,160) | | | | | | |
| Services and Supplies Subtotal | _ | \$527,879 | \$891 | \$250,252 | \$86,655 | \$28,429 | \$4,593 | \$56,000 |
| Cost Adjustments | | | | | | | | |
| 572800 Intra-Misc | DISA | \$116,160 | | | | | | |
| Cost Adjustments Subtotal | _ | - | | | | | | |
| Reallocate Admin | | | (\$891) | \$630 | \$108 | \$72 | \$12 | |
| Functional Costs | _ | \$1,398,948 | - | \$867,154 | \$192,620 | \$98,511 | \$15,916 | \$56,000 |



Date Printed: 7/1/2019

Audits and Specialized Accounting Schedule 5.4

Schedule of costs to be allocated (continued)

| Concadio or coole to be anotated (c | onimaca, | 1 | | | |
|-------------------------------------|----------|-------------|----------|----------------|---------------|
| | | | | | |
| | | Amount | Courts | Treasury Audit | SB 90/Unallow |
| | Total % | • | 5.861% | 0.000% | 1.901% |
| Wages and Benefits | | I | | | |
| Salaries | | \$638,628 | \$37,432 | - | \$12,143 |
| Benefits | | \$232,441 | \$13,624 | - | \$4,420 |
| Wages and Benefits Subtotal | _ | \$871,069 | \$51,056 | - | \$16,563 |
| | | • | | | |
| Service And Supplies | DIST | | | | |
| 524560 Auditing & Accounting | PROP | \$61,591 | - | \$4,700 | - |
| 525440 Professional Services | PROP | \$112,570 | - | - | \$68,900 |
| Other Services & Supplies | SAL | \$353,718 | \$20,733 | - | \$6,726 |
| 572800 Intra-Misc | DISA | (\$116,160) | | | |
| Services and Supplies Subtotal | _ | \$527,879 | \$20,733 | \$4,700 | \$75,626 |
| Cost Adjustments | | İ | | | |
| 572800 Intra-Misc | DISA | \$116,160 | | | |
| Cost Adjustments Subtotal | _ | - | | | |
| Reallocate Admin | | I | \$52 | | \$17 |
| Functional Costs | _ | \$1,398,948 | \$71,841 | \$4,700 | \$92,206 |
| | _ | | | | |




Date Printed: 7/1/2019

Audits and Specialized Accounting Schedule 5.5

Service to Service Costs


| Department | First Incoming | Second Incoming | Internal Audit Services | Cost Plan Prep | Rate Review | Single Audit | Single Audit Contract |
|--|----------------|--------------------|----------------------------|----------------|-------------|--------------|--------------------------|
| 1- Building Depreciation | \$125 | (\$0) | \$88 | \$15 | \$10 | \$2 | - |
| 11001- County Executive Office | \$1,750 | \$22 | \$1,254 | \$215 | \$142 | \$23 | - |
| 13001- Auditor-Controller | (\$19,718) | \$3,967 | (\$11,144) | (\$1,914) | (\$1,266) | (\$205) | - |
| 13002- Audits and Specialized Accounting | - | \$73 | \$52 | \$9 | \$6 | \$1 | - |
| 13003- Payroll | - | (\$10) | (\$7) | (\$1) | (\$1) | (\$0) | - |
| 11301- Human Resources | - | (\$7,820) | (\$5,533) | (\$950) | (\$629) | (\$102) | - |
| 73001- Purchasing | - | \$178 | \$126 | \$22 | \$14 | \$2 | - |
| 72006- EDA Energy | - | \$8,401 | \$5,944 | \$1,021 | \$675 | \$109 | - |
| Subtotal | s (\$17,844) | \$4,812 | (\$9,220) | (\$1,584) | (\$1,047) | (\$169) | = |
| Functional Costs | \$1,398 | ,948 | \$867,154 | \$192,620 | \$98,511 | \$15,916 | \$56,000 |
| Total Allocated Costs | \$1,385 | ,917 | \$857,934 | \$191,036 | \$97,463 | \$15,747 | \$56,000 |



Audits and Specialized Accounting Schedule 5.5

Service to Service Costs (continued)

| Department | First Incoming | Second Incoming | Courts | Treasury Audit | SB 90/Unallow |
|--|----------------|--------------------|----------|----------------|---------------|
| 1- Building Depreciation | \$125 | (\$0) | \$7 | - | \$2 |
| 11001- County Executive Office | \$1,750 | \$22 | \$104 | - | \$34 |
| 13001- Auditor-Controller | (\$19,718) | \$3,967 | (\$923) | - | (\$299) |
| 13002- Audits and Specialized Accounting | - | \$73 | \$4 | - | \$1 |
| 13003- Payroll | - | (\$10) | (\$1) | - | (\$0) |
| 11301- Human Resources | - | (\$7,820) | (\$458) | - | (\$149) |
| 73001- Purchasing | - | \$178 | \$10 | - | \$3 |
| 72006- EDA Energy | - | \$8,401 | \$492 | - | \$160 |
| Subtotal | s (\$17,844) | \$4,812 | (\$764) | - | (\$248) |
| Functional Costs | \$1,398 | ,948 | \$71,841 | \$4,700 | \$92,206 |
| Total Allocated Costs | \$1,385 | ,917 | \$71,078 | \$4,700 | \$91,958 |



Audits and Specialized Accounting Schedule 5.6.1

Detail Allocations - Internal Audit Services

| Danastmant | Allocation Units | Allocation Percent | 1st Allocation | Direct Billed | Department Allocation | 2nd Allocation | Total |
|--|---------------------|-----------------------|----------------|---------------|--------------------------|----------------|----------|
| Department 11001- County Executive Office | 62 | 1.261% | \$10,779 | - | \$10,779 | | \$10,779 |
| 11301- Human Resources | 404 | 8.224% | \$70,274 | - | \$70,274 | \$284 | \$70,558 |
| 73001- Purchasing | 93 | 1.882% | \$16,082 | - | \$16,082 | \$65 | \$16,147 |
| 12001- Assessor | 1 | 0.027% | \$235 | - | \$235 | \$1 | \$236 |
| 14001- Treasurer-Tax Collector | 206 | 4.188% | \$35,789 | - | \$35,789 | \$144 | \$35,933 |
| 22100-19107- County Airports | 224 | 4.563% | \$38,988 | - | \$38,988 | \$157 | \$39,145 |
| 19301- Edward Dean Museum | 301 | 6.118% | \$52,280 | - | \$52,280 | \$211 | \$52,491 |
| 20001- Emergency Management | 18 | 0.366% | \$3,129 | - | \$3,129 | \$13 | \$3,142 |
| 22001- District Attorney | 104 | 2.116% | \$18,081 | - | \$18,081 | \$73 | \$18,154 |
| 23001- Riv Co Dep of Child Supt Svcs | 218 | 4.432% | \$37,875 | - | \$37,875 | \$153 | \$38,028 |
| 24001- Public Defender | 176 | 3.586% | \$30,643 | - | \$30,643 | \$124 | \$30,766 |
| 25001- Sheriff Administration | 97 | 1.963% | \$16,777 | - | \$16,777 | \$68 | \$16,845 |
| 26002- Probation | 242 | 4.931% | \$42,135 | - | \$42,135 | \$170 | \$42,305 |
| 27002- Fire Protection | 300 | 6.098% | \$52,106 | - | \$52,106 | \$210 | \$52,316 |
| 28001- Agricultural Commisioner | 8 | 0.163% | \$1,391 | - | \$1,391 | \$6 | \$1,396 |
| 20250-31101- Building & Safety | 11 | 0.218% | \$1,860 | - | \$1,860 | \$8 | \$1,868 |
| 31201- Planning | 13 | 0.261% | \$2,234 | - | \$2,234 | \$9 | \$2,243 |
| 31401- Code Enforcement | 21 | 0.432% | \$3,695 | - | \$3,695 | \$15 | \$3,709 |
| 41002- RUHS- Behavioral Health Treatment | 301 | 6.133% | \$52,405 | - | \$52,405 | \$211 | \$52,616 |
| 42001- RUHS- Public Health | 223 | 4.545% | \$38,840 | - | \$38,840 | \$157 | \$38,997 |
| 42004- Environmental Health | 366 | 7.449% | \$63,650 | - | \$63,650 | \$257 | \$63,907 |
| 42006- Animal Control Services | 18 | 0.361% | \$3,086 | - | \$3,086 | \$12 | \$3,098 |



2 CFR part 200

Detail Allocations - Internal Audit Services (continued)

| Department | Allocation Units | Allocation Percent | 1st Allocation | Direct Billed | Department Allocation | 2nd Allocation | Total |
|---|---------------------|-----------------------|----------------|---------------|--------------------------|----------------|-----------|
| 40050-43001- RUHS - Medical Center | 151 | 3.067% | \$26,211 | - | \$26,211 | \$106 | \$26,317 |
| 40200-45001- Department of Waste Resources | 305 | 6.205% | \$53,027 | - | \$53,027 | \$214 | \$53,241 |
| 51001- DPSS Administration | 12 | 0.253% | \$2,159 | - | \$2,159 | \$9 | \$2,168 |
| 21050-52001- Local Initiative Admin DCA | 235 | 4.776% | \$40,814 | - | \$40,814 | \$165 | \$40,978 |
| 54001- Veterans Services | 7 | 0.142% | \$1,217 | - | \$1,217 | \$5 | \$1,222 |
| 45500-74001- Information Technology | 438 | 8.904% | \$76,090 | - | \$76,090 | \$307 | \$76,397 |
| 25400-931104- Regnl Parks & Open-Space Dist | 232 | 4.720% | \$40,335 | - | \$40,335 | \$163 | \$40,498 |
| 900101-915301- Various CSAs | 129 | 2.614% | \$22,341 | - | \$22,341 | \$90 | \$22,431 |
| 2nd Alloc Remains | 0 | 0.000% | - | - | - | (\$0) | (\$0) |
| Subtotals | 4,915 | 100.000% | \$854,530 | | \$854,530 | \$3,405 | \$857,934 |
| Direct Billed | | | | | | | |
| Total Full Functional Cost | | | | | \$854,530 | | \$857,934 |

Audits and Specialized Accounting Schedule 5.6.1

Allocation Basis: Audit hours spent per dept ID



Audits and Specialized Accounting Schedule 5.6.2

Detail Allocations - Cost Plan Prep

| Department | Allocation Units | Allocation Percent | 1st Allocation | Direct Billed | Department Allocation | 2nd Allocation | Total |
|---|---------------------|-----------------------|----------------|---------------|--------------------------|----------------|---------|
| 11001- County Executive Office | 24,440,972 | 0.670% | \$1,277 | - | \$1,277 | - | \$1,277 |
| 13001- Auditor-Controller | 7,626,400 | 0.209% | \$398 | - | \$398 | - | \$398 |
| 13002- Audits and Specialized Accounting | 1,398,948 | 0.038% | \$73 | - | \$73 | - | \$73 |
| 13003- Payroll | 2,425,897 | 0.067% | \$127 | - | \$127 | \$0 | \$127 |
| 15001- County Counsel | 15,238,585 | 0.418% | \$796 | - | \$796 | \$2 | \$798 |
| 11301- Human Resources | 25,583,999 | 0.702% | \$1,336 | - | \$1,336 | \$4 | \$1,340 |
| 73001- Purchasing | 3,726,163 | 0.102% | \$195 | - | \$195 | \$1 | \$195 |
| 72001- EDA FM - Admin | 5,521,796 | 0.151% | \$288 | - | \$288 | \$1 | \$289 |
| 72006- EDA Energy | 29,438,676 | 0.807% | \$1,538 | - | \$1,538 | \$5 | \$1,542 |
| 72007- EDA Parking | 1,913,939 | 0.052% | \$100 | - | \$100 | \$0 | \$100 |
| 10001- Board of Supervisors | 8,994,863 | 0.247% | \$470 | - | \$470 | \$1 | \$471 |
| 10002- Assessment Appeals Board | 836,168 | 0.023% | \$44 | - | \$44 | \$0 | \$44 |
| 11021- Interest on Trans & Teeter | 42,759 | 0.001% | \$2 | - | \$2 | \$0 | \$2 |
| 11029- Legislative-Admin Support | 2,472,326 | 0.068% | \$129 | - | \$129 | \$0 | \$130 |
| 11033- Confidential Court Orders | 431,047 | 0.012% | \$23 | - | \$23 | \$0 | \$23 |
| 30500-11035- Mitigation Project Operation | 20,000 | 0.001% | \$1 | - | \$1 | \$0 | \$1 |
| 22450-11036- Wc-Mshcp | 3,819,549 | 0.105% | \$200 | - | \$200 | \$1 | \$200 |
| 11038- EO Subfund Operations | 751,492 | 0.021% | \$39 | - | \$39 | \$0 | \$39 |
| 11039- Court Facilities | 1,777,267 | 0.049% | \$93 | - | \$93 | \$0 | \$93 |
| 11043- Court Reporting Transcripts | 1,101,271 | 0.030% | \$58 | - | \$58 | \$0 | \$58 |
| 11044- Grand Jury Admin | 393,873 | 0.011% | \$21 | - | \$21 | \$0 | \$21 |
| 11050- Natl Pollutant Dschrg Elim Sys | 654,187 | 0.018% | \$34 | - | \$34 | \$0 | \$34 |



Audits and Specialized Accounting Schedule 5.6.2

Detail Allocations - Cost Plan Prep (continued)

| Department | Allocation Units | Allocation Percent | 1st Allocation | Direct Billed | Department Allocation | 2nd Allocation | Total |
|---|---------------------|-----------------------|----------------|---------------|--------------------------|----------------|---------|
| 21410-11052- Comm Red Recid Grant | 90,406 | 0.002% | \$5 | - | \$5 | \$0 | \$5 |
| 11099- Indigent Defense | 10,989,821 | 0.301% | \$574 | - | \$574 | \$2 | \$576 |
| 22000-11303- Air Quality Division | 379,701 | 0.010% | \$20 | - | \$20 | \$0 | \$20 |
| 45860-11306- Delta Dental PPO | 520,403 | 0.014% | \$27 | - | \$27 | \$0 | \$27 |
| 46020-11307- Property Insurance | 6,290,938 | 0.173% | \$329 | - | \$329 | \$1 | \$330 |
| 46100-11308- Workers Compensation | 11,126,492 | 0.305% | \$581 | - | \$581 | \$2 | \$583 |
| 46000-11309- Malpractice Insurance | 3,441,791 | 0.094% | \$180 | - | \$180 | \$1 | \$180 |
| 45960-11310- Liability Insurance | 15,585,266 | 0.427% | \$814 | - | \$814 | \$3 | \$817 |
| 46080-11311- Unemployment Insurance | 172,829 | 0.005% | \$9 | - | \$9 | \$0 | \$9 |
| 46060-11312- STD Disability Insurance | 613,266 | 0.017% | \$32 | - | \$32 | \$0 | \$32 |
| 46040-11313- Safety Loss Control | 2,696,118 | 0.074% | \$141 | - | \$141 | \$0 | \$141 |
| 47000-11318- Temporary Assistance | 4,579,310 | 0.126% | \$239 | - | \$239 | \$1 | \$240 |
| 45800-11320- Exclusive Provider Option | 14,672,954 | 0.402% | \$766 | - | \$766 | \$2 | \$769 |
| 50000-11321- Internal Service Fund | 2,034,055 | 0.056% | \$106 | - | \$106 | \$0 | \$107 |
| 46100-11322- Employee Assistance Services | 1,746,853 | 0.048% | \$91 | - | \$91 | \$0 | \$92 |
| 45920-11325- Local Advantage Blythe Dental | 2,184 | 0.000% | \$0 | - | \$0 | \$0 | \$0 |
| 45900-11326- Local Advantage Plus Dental | 56,702 | 0.002% | \$3 | - | \$3 | \$0 | \$3 |
| 46120-11329- Occupational Health & Wellness | 3,425,392 | 0.094% | \$179 | - | \$179 | \$1 | \$179 |
| 46100-11330- Culture of Health | 838,250 | 0.023% | \$44 | - | \$44 | \$0 | \$44 |
| 22050-11501- CFD Assessment Dist Admin | 683,425 | 0.019% | \$36 | - | \$36 | \$0 | \$36 |
| 12001- Assessor | 26,410,209 | 0.724% | \$1,379 | - | \$1,379 | \$4 | \$1,384 |
| 12002- County Clerk-Recorder | 21,502,090 | 0.590% | \$1,123 | - | \$1,123 | \$3 | \$1,127 |



Date Printed: 7/1/2019

Audits and Specialized Accounting Schedule 5.6.2


Detail Allocations - Cost Plan Prep (continued)

| Department | Allocation Units | Allocation Percent | 1st Allocation | Direct Billed | Department Allocation | 2nd Allocation | Total |
|---|---------------------|-----------------------|----------------|---------------|--------------------------|----------------|---------|
| 45100-12003- Records Mgmt & Archives Program | 1,235,163 | 0.034% | \$65 | - | \$65 | \$0 | \$65 |
| 33600-12004- CREST | 3,181,002 | 0.087% | \$166 | - | \$166 | \$1 | \$167 |
| 45100-12005- Archives | 110,824 | 0.003% | \$6 | - | \$6 | \$0 | \$6 |
| 14001- Treasurer-Tax Collector | 14,225,276 | 0.390% | \$743 | - | \$743 | \$2 | \$745 |
| 17001- Registrar of Voters | 10,424,933 | 0.286% | \$545 | - | \$545 | \$2 | \$546 |
| 21100-19001- AgencyAdministration | 6,139,556 | 0.168% | \$321 | - | \$321 | \$1 | \$322 |
| 21350-19002- HUD-CDBG Home Grants | 2,152,068 | 0.059% | \$112 | - | \$112 | \$0 | \$113 |
| 21550-19003- Workforce Development | 9,676,638 | 0.265% | \$505 | - | \$505 | \$2 | \$507 |
| 40600-19004- Housing Authority (County) | 11,378,444 | 0.312% | \$594 | - | \$594 | \$2 | \$596 |
| 21100-19005- Single Family Revenue Bond | 1,524,282 | 0.042% | \$80 | - | \$80 | \$0 | \$80 |
| 21200-19007- EDA/County Free Library | 6,088,764 | 0.167% | \$318 | - | \$318 | \$1 | \$319 |
| 60045-19009- Successor Agency to the RDA | 1,991,664 | 0.055% | \$104 | - | \$104 | \$0 | \$104 |
| 21100-19010- Economic Development | 3,989,198 | 0.109% | \$208 | - | \$208 | \$1 | \$209 |
| 22100-19107- County Airports | 3,050,710 | 0.084% | \$159 | - | \$159 | \$0 | \$160 |
| 22200-19201- Fair And National Date Fest | 3,666,098 | 0.101% | \$191 | - | \$191 | \$1 | \$192 |
| 19301- Edward Dean Museum | 485,632 | 0.013% | \$25 | - | \$25 | \$0 | \$25 |
| 20001- Emergency Management | 19,980,495 | 0.548% | \$1,044 | - | \$1,044 | \$3 | \$1,047 |
| 22001- District Attorney | 121,685,811 | 3.337% | \$6,356 | - | \$6,356 | \$20 | \$6,376 |
| 22002- District Attorney Forensic | 453,054 | 0.012% | \$24 | - | \$24 | \$0 | \$24 |
| 23001- Riv Co Dep of Child Supt Svcs | 34,786,653 | 0.954% | \$1,817 | - | \$1,817 | \$6 | \$1,823 |
| 24001- Public Defender | 41,595,392 | 1.141% | \$2,173 | - | \$2,173 | \$7 | \$2,179 |
| 25001- Sheriff Administration | 14,074,998 | 0.386% | \$735 | - | \$735 | \$2 | \$737 |

Audits and Specialized Accounting Schedule 5.6.2

Detail Allocations - Cost Plan Prep (continued)

| Department | Allocation Units | Allocation Percent | 1st Allocation | Direct Billed | Department Allocation | 2nd Allocation | Total |
|--|---------------------|-----------------------|----------------|---------------|--------------------------|----------------|----------|
| 25002- Sheriff Support | 48,798,308 | 1.338% | \$2,549 | - | \$2,549 | \$8 | \$2,557 |
| 25003- Sheriff Patrol | 332,239,978 | 9.112% | \$17,354 | - | \$17,354 | \$54 | \$17,408 |
| 25004- Sheriff Corrections | 219,257,611 | 6.013% | \$11,452 | - | \$11,452 | \$35 | \$11,488 |
| 25005- Sheriff Court Services | 30,258,663 | 0.830% | \$1,580 | - | \$1,580 | \$5 | \$1,585 |
| 25006- CAC Security | 960,287 | 0.026% | \$50 | - | \$50 | \$0 | \$50 |
| 25007- Ben Clark Training Center | 12,876,123 | 0.353% | \$673 | - | \$673 | \$2 | \$675 |
| 25010- Sheriff Coroner | 11,147,873 | 0.306% | \$582 | - | \$582 | \$2 | \$584 |
| 25011- Sheriff -Public Administrator | 1,901,853 | 0.052% | \$99 | - | \$99 | \$0 | \$100 |
| 22250-25051- Sheriff Cal-ID | 4,304,097 | 0.118% | \$225 | - | \$225 | \$1 | \$226 |
| 22250-25052- Sheriff Cal-DNA | 525,082 | 0.014% | \$27 | - | \$27 | \$0 | \$28 |
| 22250-25053- Sheriff Cal-Photo | 85,483 | 0.002% | \$4 | - | \$4 | \$0 | \$4 |
| 26001- Juvenile Hall | 40,096,200 | 1.100% | \$2,094 | - | \$2,094 | \$6 | \$2,101 |
| 26002- Probation | 62,750,355 | 1.721% | \$3,278 | - | \$3,278 | \$10 | \$3,288 |
| 26004- Court Placement Care | 25,134 | 0.001% | \$1 | - | \$1 | \$0 | \$1 |
| 26007- Administration & Support | 11,561,611 | 0.317% | \$604 | - | \$604 | \$2 | \$606 |
| 27001- Cont & Land Aqu-Fire | 1,765 | 0.000% | \$0 | - | \$0 | \$0 | \$0 |
| 27002- Fire Protection | 132,016,550 | 3.621% | \$6,896 | - | \$6,896 | \$21 | \$6,917 |
| 27004- Fire Protection-Contract Svc | 99,917,100 | 2.740% | \$5,219 | - | \$5,219 | \$16 | \$5,235 |
| 28001- Agricultural Commisioner | 5,776,354 | 0.158% | \$302 | - | \$302 | \$1 | \$303 |
| 51215-29001- Local Agency Formation Comm | 766,361 | 0.021% | \$40 | - | \$40 | \$0 | \$40 |
| 20200-31002- TLMA Administrative Services | 9,021,594 | 0.247% | \$471 | - | \$471 | \$1 | \$473 |
| 20200-31003- Consolidated Counter Services | 2,351,265 | 0.064% | \$123 | - | \$123 | \$0 | \$123 |



Audits and Specialized Accounting Schedule 5.6.2

Detail Allocations - Cost Plan Prep (continued)

| Department | Allocation Units | Allocation Percent | 1st Allocation | Direct Billed | Department Allocation | 2nd Allocation | Total |
|--|---------------------|-----------------------|----------------|---------------|--------------------------|----------------|----------|
| 20200-31005- Environmental Programs | 383,783 | 0.011% | \$20 | - | \$20 | \$0 | \$20 |
| 20250-31101- Building & Safety | 5,445,958 | 0.149% | \$284 | - | \$284 | \$1 | \$285 |
| 31201- Planning | 6,425,221 | 0.176% | \$336 | - | \$336 | \$1 | \$337 |
| 20000-31301- Transportation | 50,766,438 | 1.392% | \$2,652 | - | \$2,652 | \$8 | \$2,660 |
| 31302- Surveyor | 4,407,163 | 0.121% | \$230 | - | \$230 | \$1 | \$231 |
| 22400-31304- Supervisorial Dist No 4 | 381,944 | 0.010% | \$20 | - | \$20 | \$0 | \$20 |
| 20000-31305- Transportation Const Projects | 95,560,185 | 2.621% | \$4,991 | - | \$4,991 | \$15 | \$5,007 |
| 20008-31307- Transportation Equipment | 5,999,851 | 0.165% | \$313 | - | \$313 | \$1 | \$314 |
| 22650-31308- TLMA ALUC | 454,830 | 0.012% | \$24 | - | \$24 | \$0 | \$24 |
| 31401- Code Enforcement | 7,758,815 | 0.213% | \$405 | - | \$405 | \$1 | \$407 |
| 41001- MH-Public Guardian | 4,602,849 | 0.126% | \$240 | - | \$240 | \$1 | \$241 |
| 41002- RUHS- Behavioral Health Treatment | 168,155,179 | 4.612% | \$8,783 | - | \$8,783 | \$27 | \$8,810 |
| 41003- Detention | 20,093,486 | 0.551% | \$1,050 | - | \$1,050 | \$3 | \$1,053 |
| 41004- MH Administration | 40,406,216 | 1.108% | \$2,111 | - | \$2,111 | \$7 | \$2,117 |
| 41005- Mental Health Substance Abuse | 19,068,661 | 0.523% | \$996 | - | \$996 | \$3 | \$999 |
| 42001- RUHS- Public Health | 67,489,827 | 1.851% | \$3,525 | - | \$3,525 | \$11 | \$3,536 |
| 42002- California Childrens Services | 21,402,198 | 0.587% | \$1,118 | - | \$1,118 | \$3 | \$1,121 |
| 42004- Environmental Health | 27,013,417 | 0.741% | \$1,411 | - | \$1,411 | \$4 | \$1,415 |
| 42006- Animal Control Services | 24,444,333 | 0.670% | \$1,277 | - | \$1,277 | \$4 | \$1,281 |
| 40050-43001- RUHS - Medical Center | 543,044,956 | 14.893% | \$28,365 | - | \$28,365 | \$88 | \$28,453 |
| 43002- Med Indigent Services Program | 2,839,071 | 0.078% | \$148 | - | \$148 | \$0 | \$149 |
| 43003- Correctional Health Systems | 46,290,933 | 1.270% | \$2,418 | - | \$2,418 | \$7 | \$2,425 |



Date Printed: 7/1/2019

Audits and Specialized Accounting Schedule 5.6.2

Detail Allocations - Cost Plan Prep (continued)

| Department | Allocation Units | Allocation Percent | 1st Allocation | Direct Billed | Department Allocation | 2nd Allocation | Total |
|--|---------------------|-----------------------|----------------|---------------|--------------------------|----------------|----------|
| 43006- RUHS - Community Health Clinics | 28,435,735 | 0.780% | \$1,485 | - | \$1,485 | \$5 | \$1,490 |
| 40200-45001- Department of Waste Resources | 79,629,610 | 2.184% | \$4,159 | - | \$4,159 | \$13 | \$4,172 |
| 51001- DPSS Administration | 441,182,114 | 12.100% | \$23,044 | - | \$23,044 | \$71 | \$23,115 |
| 21300-51006- DPSS - Homeless | 326,237 | 0.009% | \$17 | - | \$17 | \$0 | \$17 |
| 21050-52001- Local Initiative Admin DCA | 2,599,315 | 0.071% | \$136 | - | \$136 | \$0 | \$136 |
| 21050-52002- DCA-Local Initiative Program | 3,821,503 | 0.105% | \$200 | - | \$200 | \$1 | \$200 |
| 21050-52003- DCA-Other Programs | 322,301 | 0.009% | \$17 | - | \$17 | \$0 | \$17 |
| 21450-53001- Office of Aging-Title III | 7,978,446 | 0.219% | \$417 | - | \$417 | \$1 | \$418 |
| 54001- Veterans Services | 1,595,394 | 0.044% | \$83 | - | \$83 | \$0 | \$84 |
| 63001- Cooperative Extension | 632,852 | 0.017% | \$33 | - | \$33 | \$0 | \$33 |
| 47200-72002- EDA-Custodial Services | 13,815,728 | 0.379% | \$722 | - | \$722 | \$2 | \$724 |
| 47210-72003- EDA-Maintenance Services | 30,198,402 | 0.828% | \$1,577 | - | \$1,577 | \$5 | \$1,582 |
| 47220-72004- EDA-Real Estate | 69,492,966 | 1.906% | \$3,630 | - | \$3,630 | \$11 | \$3,641 |
| 72005- EDA-Project Management | 7,097,928 | 0.195% | \$371 | - | \$371 | \$1 | \$372 |
| 72008- EDA-Capital Projects | 1,095,072 | 0.030% | \$57 | - | \$57 | \$0 | \$57 |
| 45600-73003- Printing Services | 109,878 | 0.003% | \$6 | - | \$6 | \$0 | \$6 |
| 45700-73004- Supply Services | 4,813,027 | 0.132% | \$251 | - | \$251 | \$1 | \$252 |
| 45300-73005- Fleet Services | 19,904,869 | 0.546% | \$1,040 | - | \$1,040 | \$3 | \$1,043 |
| 45620-73006- Central Mail Services | 3,077,421 | 0.084% | \$161 | - | \$161 | \$0 | \$161 |
| 45500-74001- Information Technology | 71,844,408 | 1.970% | \$3,753 | - | \$3,753 | \$12 | \$3,764 |
| 74004- RCIT Pass Thru | 14,528,827 | 0.398% | \$759 | - | \$759 | \$2 | \$761 |
| 45520-74006- RCIT Communications Solutions | 12,658,494 | 0.347% | \$661 | - | \$661 | \$2 | \$663 |




Audits and Specialized Accounting Schedule 5.6.2

Detail Allocations - Cost Plan Prep (continued)

| Department | Allocation Units | Allocation Percent | 1st Allocation | Direct Billed | Department Allocation | 2nd Allocation | Total |
|---|---------------------|-----------------------|----------------|---------------|--------------------------|----------------|-----------|
| 22570-74009- RCIT Geographical Info System | 1,588,411 | 0.044% | \$83 | - | \$83 | \$0 | \$83 |
| 925002- CORAL-General Govt | 576,943 | 0.016% | \$30 | - | \$30 | \$0 | \$30 |
| 25400-931104- Regnl Parks & Open-Space Dist | 13,207,192 | 0.362% | \$690 | - | \$690 | \$2 | \$692 |
| 51470-937001- Van Horn Regional Treatment | 155,841 | 0.004% | \$8 | - | \$8 | \$0 | \$8 |
| 25800-938001- RCCFC - Agency | 23,570,578 | 0.646% | \$1,231 | - | \$1,231 | \$4 | \$1,235 |
| 15100-947200- Flood Cont Dist Admin | 10,010,611 | 0.275% | \$523 | - | \$523 | \$2 | \$525 |
| 51360-960001- Law Library | 1,194,707 | 0.033% | \$62 | - | \$62 | \$0 | \$63 |
| 900101-915301- Various CSAs | 9,317,929 | 0.256% | \$487 | - | \$487 | \$2 | \$488 |
| 00- All Other | 4,000,703 | 0.110% | \$209 | - | \$209 | \$1 | \$210 |
| 2nd Alloc Remains | 0 | 0.000% | - | - | - | (\$0) | (\$0) |
| Subtotals | 3,646,223,690 | 100.000% | \$190,452 | | \$190,452 | \$585 | \$191,036 |
| Direct Billed | | | | | | | |
| Total Full Functional Cost | | | | | \$190,452 | | \$191,036 |

Allocation Basis: Expenditures per dept ID excluding, capital, transfers and debt



Date Printed: 7/1/2019

Audits and Specialized Accounting Schedule 5.6.3

Detail Allocations - Rate Review

| Department | Allocation Units | Allocation Percent | 1st Allocation | Direct Billed | Department Allocation | 2nd Allocation | Total |
|---|---------------------|-----------------------|----------------|---------------|--------------------------|----------------|----------|
| 13001- Auditor-Controller | 51 | 5.150% | \$4,999 | - | \$4,999 | - | \$4,999 |
| 13003- Payroll | 2 | 0.201% | \$195 | - | \$195 | \$1 | \$196 |
| 15001- County Counsel | 17 | 1.678% | \$1,629 | - | \$1,629 | \$7 | \$1,636 |
| 11301- Human Resources | 51 | 5.100% | \$4,951 | - | \$4,951 | \$21 | \$4,971 |
| 72001- EDA FM - Admin | 113 | 11.330% | \$10,999 | - | \$10,999 | \$46 | \$11,045 |
| 10002- Assessment Appeals Board | 1 | 0.126% | \$122 | - | \$122 | \$1 | \$122 |
| 46020-11307- Property Insurance | 2 | 0.176% | \$171 | - | \$171 | \$1 | \$171 |
| 46100-11308- Workers Compensation | 10 | 0.980% | \$951 | - | \$951 | \$4 | \$955 |
| 46000-11309- Malpractice Insurance | 0 | 0.025% | \$24 | - | \$24 | \$0 | \$24 |
| 45960-11310- Liability Insurance | 5 | 0.528% | \$512 | - | \$512 | \$2 | \$514 |
| 46080-11311- Unemployment Insurance | 7 | 0.729% | \$707 | - | \$707 | \$3 | \$710 |
| 46060-11312- STD Disability Insurance | 8 | 0.829% | \$805 | - | \$805 | \$3 | \$808 |
| 47000-11318- Temporary Assistance | 17 | 1.658% | \$1,610 | - | \$1,610 | \$7 | \$1,616 |
| 12002- County Clerk-Recorder | 3 | 0.251% | \$244 | - | \$244 | \$1 | \$245 |
| 45100-12003- Records Mgmt & Archives Program | 32 | 3.216% | \$3,122 | - | \$3,122 | \$13 | \$3,135 |
| 14001- Treasurer-Tax Collector | 27 | 2.713% | \$2,634 | - | \$2,634 | \$11 | \$2,645 |
| 21100-19010- Economic Development | 25 | 2.487% | \$2,414 | - | \$2,414 | \$10 | \$2,424 |
| 22200-19201- Fair And National Date Fest | 2 | 0.171% | \$166 | - | \$166 | \$1 | \$167 |
| 19301- Edward Dean Museum | 10 | 0.955% | \$927 | - | \$927 | \$4 | \$931 |
| 25001- Sheriff Administration | 3 | 0.327% | \$317 | - | \$317 | \$1 | \$318 |
| 25002- Sheriff Support | 60 | 6.004% | \$5,829 | - | \$5,829 | \$24 | \$5,853 |
| 25003- Sheriff Patrol | 87 | 8.768% | \$8,511 | - | \$8,511 | \$36 | \$8,547 |



Audits and Specialized Accounting Schedule 5.6.3

Detail Allocations - Rate Review (continued)

| Department | Allocation Units | Allocation Percent | 1st Allocation | Direct Billed | Department Allocation | 2nd Allocation | Total |
|--|---------------------|-----------------------|----------------|---------------|--------------------------|----------------|----------|
| 25004- Sheriff Corrections | 48 | 4.798% | \$4,658 | - | \$4,658 | | \$4,678 |
| 25007- Ben Clark Training Center | 0 | 0.025% | \$24 | - | \$24 | \$0 | \$24 |
| 27002- Fire Protection | 75 | 7.511% | \$7,292 | - | \$7,292 | \$31 | \$7,322 |
| 31201- Planning | 10 | 1.005% | \$975 | - | \$975 | \$4 | \$980 |
| 42001- RUHS- Public Health | 6 | 0.603% | \$585 | - | \$585 | \$2 | \$588 |
| 40200-45001- Department of Waste Resources | 18 | 1.834% | \$1,780 | - | \$1,780 | \$7 | \$1,788 |
| 47200-72002- EDA-Custodial Services | 57 | 5.678% | \$5,512 | - | \$5,512 | \$23 | \$5,535 |
| 47210-72003- EDA-Maintenance Services | 40 | 4.019% | \$3,902 | - | \$3,902 | \$16 | \$3,918 |
| 47220-72004- EDA-Real Estate | 33 | 3.291% | \$3,195 | - | \$3,195 | \$13 | \$3,208 |
| 72005- EDA-Project Management | 58 | 5.828% | \$5,658 | - | \$5,658 | \$24 | \$5,682 |
| 45500-74001- Information Technology | 117 | 11.707% | \$11,365 | - | \$11,365 | \$48 | \$11,412 |
| 51360-960001- Law Library | 3 | 0.301% | \$293 | - | \$293 | \$1 | \$294 |
| 2nd Alloc Remains | 0 | 0.000% | - | - | - | \$0 | \$0 |
| Subtotals | 995 | 100.000% | \$97,076 | | \$97,076 | \$387 | \$97,463 |
| Direct Billed | | | | | | | |
| Total Full Functional Cost | | | | | \$97,076 | | \$97,463 |

Allocation Basis: Direct hours based on rate review



Date Printed: 7/1/2019

Audits and Specialized Accounting Schedule 5.6.4

Detail Allocations - Single Audit

| Department | Allocation Units | Allocation Percent | 1st Allocation | Direct Billed | Department Allocation | 2nd Allocation | Total |
|--|---------------------|-----------------------|----------------|---------------|--------------------------|----------------|---------|
| 21350-19002- HUD-CDBG Home Grants | 4 | 2.260% | \$354 | - | \$354 | \$1 | \$356 |
| 21550-19003- Workforce Development | 3 | 1.695% | \$266 | - | \$266 | \$1 | \$267 |
| 21250-19006- Home Grant Program | 1 | 0.565% | \$89 | - | \$89 | \$0 | \$89 |
| 22100-19107- County Airports | 8 | 4.520% | \$709 | - | \$709 | \$3 | \$712 |
| 20001- Emergency Management | 19 | 10.734% | \$1,684 | - | \$1,684 | \$7 | \$1,690 |
| 22001- District Attorney | 19 | 10.734% | \$1,684 | - | \$1,684 | \$7 | \$1,690 |
| 23001- Riv Co Dep of Child Supt Svcs | 1 | 0.565% | \$89 | - | \$89 | \$0 | \$89 |
| 25002- Sheriff Support | 1 | 0.565% | \$89 | - | \$89 | \$0 | \$89 |
| 25003- Sheriff Patrol | 20 | 11.299% | \$1,772 | - | \$1,772 | \$7 | \$1,779 |
| 25004- Sheriff Corrections | 2 | 1.130% | \$177 | - | \$177 | \$1 | \$178 |
| 25007- Ben Clark Training Center | 1 | 0.565% | \$89 | - | \$89 | \$0 | \$89 |
| 25010- Sheriff Coroner | 1 | 0.565% | \$89 | - | \$89 | \$0 | \$89 |
| 26001- Juvenile Hall | 1 | 0.565% | \$89 | - | \$89 | \$0 | \$89 |
| 26002- Probation | 2 | 1.130% | \$177 | - | \$177 | \$1 | \$178 |
| 27002- Fire Protection | 1 | 0.565% | \$89 | - | \$89 | \$0 | \$89 |
| 20000-31301- Transportation | 2 | 1.130% | \$177 | - | \$177 | \$1 | \$178 |
| 20000-31305- Transportation Const Projects | 9 | 5.085% | \$798 | - | \$798 | \$3 | \$801 |
| 41002- RUHS- Behavioral Health Treatment | 12 | 6.780% | \$1,063 | - | \$1,063 | \$4 | \$1,068 |
| 41005- Mental Health Substance Abuse | 1 | 0.565% | \$89 | - | \$89 | \$0 | \$89 |
| 42001- RUHS- Public Health | 22 | 12.429% | \$1,950 | - | \$1,950 | \$8 | \$1,957 |
| 42002- California Childrens Services | 1 | 0.565% | \$89 | - | \$89 | \$0 | \$89 |
| 51001- DPSS Administration | 14 | 7.910% | \$1,241 | - | \$1,241 | \$5 | \$1,246 |



Audits and Specialized Accounting Schedule 5.6.4

Detail Allocations - Single Audit (continued)

| Department | Allocation Units | Allocation Percent | 1st Allocation | Direct Billed | Department Allocation | 2nd Allocation | Total |
|---|---------------------|-----------------------|----------------|---------------|--------------------------|----------------|----------|
| 21300-51006- DPSS - Homeless | 5 | 2.825% | \$443 | - | \$443 | \$2 | \$445 |
| 21050-52001- Local Initiative Admin DCA | 2 | 1.130% | \$177 | - | \$177 | \$1 | \$178 |
| 21050-52002- DCA-Local Initiative Program | 3 | 1.695% | \$266 | - | \$266 | \$1 | \$267 |
| 21050-52003- DCA-Other Programs | 1 | 0.565% | \$89 | - | \$89 | \$0 | \$89 |
| 21450-53001- Office of Aging-Title III | 20 | 11.299% | \$1,772 | - | \$1,772 | \$7 | \$1,779 |
| 00- All Other | 1 | 0.565% | \$89 | - | \$89 | \$0 | \$89 |
| 2nd Alloc Remains | 0 | 0.000% | - | - | - | \$0 | \$0 |
| Subtotals | 177 | 100.000% | \$15,685 | | \$15,685 | \$62 | \$15,747 |
| Direct Billed | | | | | | | |
| Total Full Functional Cost | | | | | \$15,685 | | \$15,747 |

Allocation Basis: Number of programs by department



Audits and Specialized Accounting Schedule 5.6.5

Detail Allocations - Single Audit Contract

| Department | Allocation Units | Allocation Percent | 1st Allocation | Direct Billed | Department Allocation | 2nd Allocation | Total |
|--|---------------------|-----------------------|----------------|---------------|--------------------------|----------------|-----------|
| 21350-19002- HUD-CDBG Home Grants | 80 | 12.308% | \$6,892 | (\$8,049) | (\$1,157) | - | (\$1,157) |
| 20001- Emergency Management | 70 | 10.769% | \$6,031 | (\$7,043) | (\$1,012) | - | (\$1,012) |
| 23001- Riv Co Dep of Child Supt Svcs | 60 | 9.231% | \$5,169 | (\$6,037) | (\$868) | - | (\$868) |
| 20000-31301- Transportation | 70 | 10.769% | \$6,031 | (\$7,043) | (\$1,012) | - | (\$1,012) |
| 41002- RUHS- Behavioral Health Treatment | 50 | 7.692% | \$4,308 | (\$5,031) | (\$723) | - | (\$723) |
| 51001- DPSS Administration | 320 | 49.231% | \$27,569 | (\$32,197) | (\$4,628) | - | (\$4,628) |
| Subtotals | 650 | 100.000% | \$56,000 | (\$65,400) | (\$9,400) | | (\$9,400) |
| Direct Billed | | | | | \$65,400 | | \$65,400 |
| Total Full Functional Cost | | | | | \$56,000 | | \$56,000 |

Allocation Basis: Program audit hours per department



Audits and Specialized Accounting Schedule 5.6.6

Detail Allocations - Courts

| | Department | | Allocation Units | Allocation Percent | 1st Allocation | Direct Billed | Department Allocation | 2nd Allocation | Total |
|---------------|----------------|---------------|---------------------|-----------------------|----------------|---------------|--------------------------|----------------|----------|
| 00- All Other | • | | 100 | 100.000% | \$70,795 | - | \$70,795 | \$282 | \$71,078 |
| | | Subtotals | 100 | 100.000% | \$70,795 | | \$70,795 | \$282 | \$71,078 |
| | | Direct Billed | | | | | | | |
| | Total Full Fun | ctional Cost | | | | | \$70,795 | | \$71,078 |

Allocation Basis: Direct Identified



Date Printed: 7/1/2019

Audits and Specialized Accounting Schedule 5.6.7

Detail Allocations - Treasury Audit

| | | Allocation | Allocation | | | Department | | |
|--------------------------------|----------------|------------|------------|----------------|---------------|------------|----------------|---------|
| Department | | Units | Percent | 1st Allocation | Direct Billed | Allocation | 2nd Allocation | Total |
| 14001- Treasurer-Tax Collector | | 4,700 | 100.000% | \$4,700 | (\$650) | \$4,050 | - | \$4,050 |
| - | Subtotals | 4,700 | 100.000% | \$4,700 | (\$650) | \$4,050 | | \$4,050 |
| | Direct Billed | | | | | \$650 | | \$650 |
| Total Full F | unctional Cost | | | | | \$4,700 | | \$4,700 |

Allocation Basis: Direct to Treasury Dept

Date Printed: 7/1/2019

Audits and Specialized Accounting Schedule 5.7

Summary of Allocated Costs

| | | | | | | . | |
|---|-----------|----------------------------|----------------|-------------|--------------|--------------------------|--------|
| Department | Total | Internal Audit Services | Cost Plan Prep | Rate Review | Single Audit | Single Audit Contract | Courts |
| 11001- County Executive Office | \$12,056 | \$10,779 | \$1,277 | - | - | - | - |
| 13001- Auditor-Controller | \$5,398 | | \$398 | \$4,999 | - | - | - |
| 13002- Audits and Specialized Accounting | \$73 | | \$73 | - | - | - | - |
| 13003- Payroll | \$323 | | \$127 | \$196 | - | - | - |
| 15001- County Counsel | \$2,434 | | \$798 | \$1,636 | - | - | - |
| 11301- Human Resources | \$76,870 | \$70,558 | \$1,340 | \$4,971 | - | - | - |
| 73001- Purchasing | \$16,342 | \$16,147 | \$195 | - | - | - | - |
| 72001- EDA FM - Admin | \$11,334 | | \$289 | \$11,045 | - | - | - |
| 72006- EDA Energy | \$1,542 | | \$1,542 | - | - | - | - |
| 72007- EDA Parking | \$100 | | \$100 | - | - | - | - |
| Subtotal for CSD | \$126,473 | \$97,484 | \$6,141 | \$22,848 | - | - | - |
| | ļ | | | | | | |
| 10001- Board of Supervisors | \$471 | | \$471 | - | - | - | - |
| 10002- Assessment Appeals Board | \$166 | | \$44 | \$122 | - | - | - |
| 11021- Interest on Trans & Teeter | \$2 | | \$2 | - | - | - | - |
| 11029- Legislative-Admin Support | \$130 | | \$130 | - | - | - | - |
| 11033- Confidential Court Orders | \$23 | | \$23 | - | - | - | - |
| 30500-11035- Mitigation Project Operation | \$1 | | - \$1 | - | - | - | - |
| 22450-11036- Wc-Mshcp | \$200 | | \$200 | - | - | - | - |
| 11038- EO Subfund Operations | \$39 | | \$39 | - | - | - | - |
| 11039- Court Facilities | \$93 | | \$93 | - | - | - | - |
| 11043- Court Reporting Transcripts | \$58 | | \$58 | - | - | - | - |
| 11044- Grand Jury Admin | \$21 | | \$21 | - | - | = | - |
| | | | | | | | |



Date Printed: 7/1/2019

Audits and Specialized Accounting Schedule 5.7

| outilitary of Allocated Gosta (Continued) | | | | | | | |
|---|---------|----------------|----------------|-------------|--------------|--------------|--------|
| | | Internal Audit | | | | Single Audit | |
| Department | Total | Services | Cost Plan Prep | Rate Review | Single Audit | Contract | Courts |
| 11050- Natl Pollutant Dschrg Elim Sys | \$34 | - | \$34 | - | - | - | - |
| 21410-11052- Comm Red Recid Grant | \$5 | - | \$5 | - | - | - | - |
| 11099- Indigent Defense | \$576 | - | \$576 | - | - | - | - |
| 22000-11303- Air Quality Division | \$20 | - | \$20 | - | - | - | - |
| 45860-11306- Delta Dental PPO | \$27 | - | \$27 | - | - | - | - |
| 46020-11307- Property Insurance | \$501 | - | \$330 | \$171 | - | - | - |
| 46100-11308- Workers Compensation | \$1,538 | - | \$583 | \$955 | - | - | - |
| 46000-11309- Malpractice Insurance | \$205 | - | \$180 | \$24 | - | - | - |
| 45960-11310- Liability Insurance | \$1,331 | - | \$817 | \$514 | - | - | - |
| 46080-11311- Unemployment Insurance | \$719 | - | \$9 | \$710 | - | - | - |
| 46060-11312- STD Disability Insurance | \$840 | - | \$32 | \$808 | - | - | - |
| 46040-11313- Safety Loss Control | \$141 | - | \$141 | - | - | - | - |
| 47000-11318- Temporary Assistance | \$1,856 | - | \$240 | \$1,616 | - | - | - |
| 45800-11320- Exclusive Provider Option | \$769 | - | \$769 | - | - | - | - |
| 50000-11321- Internal Service Fund | \$107 | - | \$107 | - | - | - | - |
| 46100-11322- Employee Assistance Services | \$92 | - | \$92 | - | - | - | - |
| 45920-11325- Local Advantage Blythe Dental | \$0 | - | \$0 | - | - | - | - |
| 45900-11326- Local Advantage Plus Dental | \$3 | - | \$3 | - | - | - | - |
| 46120-11329- Occupational Health & Wellness | \$179 | - | \$179 | - | - | - | - |
| 46100-11330- Culture of Health | \$44 | - | \$44 | - | - | - | - |
| 22050-11501- CFD Assessment Dist Admin | \$36 | - | \$36 | - | - | - | - |
| 12001- Assessor | \$1,619 | \$236 | \$1,384 | - | - | - | - |
| 12002- County Clerk-Recorder | \$1,371 | - | \$1,127 | \$245 | - | - | - |



Date Printed: 7/1/2019

Audits and Specialized Accounting Schedule 5.7

| Summary of Anocated Costs (Continued) | ı | | | | | | |
|--|----------|----------------|----------------|-------------|--------------|--------------|--------|
| | | Internal Audit | | | | Single Audit | |
| Department | Total | Services | Cost Plan Prep | Rate Review | Single Audit | Contract | Courts |
| 45100-12003- Records Mgmt & Archives | \$3,199 | - | \$65 | \$3,135 | - | - | = |
| 33600-12004- CREST | \$167 | - | \$167 | - | - | - | - |
| 45100-12005- Archives | \$6 | - | \$6 | - | - | - | - |
| 14001- Treasurer-Tax Collector | \$43,374 | \$35,933 | \$745 | \$2,645 | - | - | - |
| 17001- Registrar of Voters | \$546 | - | \$546 | - | - | - | - |
| 21100-19001- AgencyAdministration | \$322 | - | \$322 | - | - | - | - |
| 21350-19002- HUD-CDBG Home Grants | (\$688) | - | \$113 | - | \$356 | (\$1,157) | - |
| 21550-19003- Workforce Development | \$774 | - | \$507 | - | \$267 | - | - |
| 40600-19004- Housing Authority (County) | \$596 | - | \$596 | - | - | - | - |
| 21100-19005- Single Family Revenue Bond | \$80 | - | \$80 | - | - | - | - |
| 21250-19006- Home Grant Program | \$89 | - | - | - | \$89 | - | - |
| 21200-19007- EDA/County Free Library | \$319 | - | \$319 | - | - | - | - |
| 60045-19009- Successor Agency to the RDA | \$104 | - | \$104 | - | - | - | - |
| 21100-19010- Economic Development | \$2,634 | - | \$209 | \$2,424 | - | - | - |
| 22100-19107- County Airports | \$40,017 | \$39,145 | \$160 | - | \$712 | - | - |
| 22200-19201- Fair And National Date Fest | \$359 | - | \$192 | \$167 | - | - | - |
| 19301- Edward Dean Museum | \$53,447 | \$52,491 | \$25 | \$931 | - | - | - |
| 20001- Emergency Management | \$4,867 | \$3,142 | \$1,047 | - | \$1,690 | (\$1,012) | - |
| 22001- District Attorney | \$26,220 | \$18,154 | \$6,376 | - | \$1,690 | - | - |
| 22002- District Attorney Forensic | \$24 | - | \$24 | - | - | - | - |
| 23001- Riv Co Dep of Child Supt Svcs | \$39,072 | \$38,028 | \$1,823 | - | \$89 | (\$868) | - |
| 24001- Public Defender | \$32,946 | \$30,766 | \$2,179 | - | - | - | - |
| 25001- Sheriff Administration | \$17,901 | \$16,845 | \$737 | \$318 | - | - | - |

Date Printed: 7/1/2019

Audits and Specialized Accounting Schedule 5.7

| Department | Total | Internal Audit Services | Cost Plan Prep | Rate Review | Single Audit | Single Audit Contract | Courts |
|--|----------|----------------------------|----------------|-------------|--------------|--------------------------|--------|
| 25002- Sheriff Support | \$8,499 | - | \$2,557 | \$5,853 | \$89 | - | - |
| 25003- Sheriff Patrol | \$27,734 | - | \$17,408 | \$8,547 | \$1,779 | - | - |
| 25004- Sheriff Corrections | \$16,343 | - | \$11,488 | \$4,678 | \$178 | - | - |
| 25005- Sheriff Court Services | \$1,585 | - | \$1,585 | - | - | - | - |
| 25006- CAC Security | \$50 | - | \$50 | - | - | - | - |
| 25007- Ben Clark Training Center | \$788 | - | \$675 | \$24 | \$89 | - | - |
| 25010- Sheriff Coroner | \$673 | - | \$584 | - | \$89 | - | - |
| 25011- Sheriff -Public Administrator | \$100 | - | \$100 | - | - | - | - |
| 22250-25051- Sheriff Cal-ID | \$226 | - | \$226 | - | - | - | - |
| 22250-25052- Sheriff Cal-DNA | \$28 | - | \$28 | - | - | - | - |
| 22250-25053- Sheriff Cal-Photo | \$4 | - | \$4 | - | - | - | - |
| 26001- Juvenile Hall | \$2,190 | - | \$2,101 | - | \$89 | - | - |
| 26002- Probation | \$45,771 | \$42,305 | \$3,288 | - | \$178 | - | - |
| 26004- Court Placement Care | \$1 | - | - \$1 | - | - | - | - |
| 26007- Administration & Support | \$606 | - | \$606 | - | - | - | - |
| 27001- Cont & Land Aqu-Fire | \$0 | - | \$0 | - | - | - | - |
| 27002- Fire Protection | \$66,644 | \$52,316 | \$6,917 | \$7,322 | \$89 | - | - |
| 27004- Fire Protection-Contract Svc | \$5,235 | - | \$5,235 | - | - | - | - |
| 28001- Agricultural Commisioner | \$1,699 | \$1,396 | \$303 | - | - | - | - |
| 51215-29001- Local Agency Formation Comm | \$40 | - | \$40 | - | - | - | - |
| 20200-31002- TLMA Administrative Services | \$473 | - | \$473 | - | - | - | - |
| 20200-31003- Consolidated Counter Services | \$123 | - | \$123 | - | - | - | - |
| 20200-31005- Environmental Programs | \$20 | - | \$20 | - | - | - | - |
| | | | | | | | |

Date Printed: 7/1/2019

Audits and Specialized Accounting Schedule 5.7

| Department | Total | Internal Audit Services | Cost Plan Prep | Rate Review | Single Audit | Single Audit Contract | Courts |
|--|----------|----------------------------|----------------|-------------|--------------|--------------------------|--------|
| 20250-31101- Building & Safety | \$2,153 | \$1,868 | | - | - | - | - |
| 31201- Planning | \$3,559 | \$2,243 | \$337 | \$980 | - | - | - |
| 20000-31301- Transportation | \$1,826 | - | \$2,660 | - | \$178 | (\$1,012) | - |
| 31302- Surveyor | \$231 | - | \$231 | - | - | - | - |
| 22400-31304- Supervisorial Dist No 4 | \$20 | - | \$20 | - | - | - | - |
| 20000-31305- Transportation Const Projects | \$5,808 | - | \$5,007 | - | \$801 | - | - |
| 20008-31307- Transportation Equipment | \$314 | - | \$314 | - | - | - | - |
| 22650-31308- TLMA ALUC | \$24 | - | \$24 | - | - | - | - |
| 31401- Code Enforcement | \$4,116 | \$3,709 | \$407 | - | - | - | - |
| 41001- MH-Public Guardian | \$241 | - | \$241 | - | - | - | - |
| 41002- RUHS- Behavioral Health Treatment | \$61,771 | \$52,616 | \$8,810 | - | \$1,068 | (\$723) | - |
| 41003- Detention | \$1,053 | - | \$1,053 | - | - | - | - |
| 41004- MH Administration | \$2,117 | - | \$2,117 | - | - | - | - |
| 41005- Mental Health Substance Abuse | \$1,088 | - | \$999 | - | \$89 | - | - |
| 42001- RUHS- Public Health | \$45,078 | \$38,997 | \$3,536 | \$588 | \$1,957 | - | - |
| 42002- California Childrens Services | \$1,210 | - | \$1,121 | - | \$89 | - | - |
| 42004- Environmental Health | \$65,322 | \$63,907 | \$1,415 | - | - | - | - |
| 42006- Animal Control Services | \$4,379 | \$3,098 | \$1,281 | - | - | - | - |
| 40050-43001- RUHS - Medical Center | \$54,769 | \$26,317 | \$28,453 | - | - | - | - |
| 43002- Med Indigent Services Program | \$149 | - | \$149 | - | - | - | - |
| 43003- Correctional Health Systems | \$2,425 | - | \$2,425 | - | - | - | - |
| 43006- RUHS - Community Health Clinics | \$1,490 | - | \$1,490 | - | - | - | - |
| 40200-45001- Department of Waste Resources | \$59,201 | \$53,241 | \$4,172 | \$1,788 | - | - | - |

Date Printed: 7/1/2019

Audits and Specialized Accounting Schedule 5.7

| | | Internal Audit | | | | Single Audit | |
|---|----------|----------------|----------------|----------|--------------|--------------|--------|
| Department | Total | Services | Cost Plan Prep | | Single Audit | Contract | Courts |
| 51001- DPSS Administration | \$21,901 | \$2,168 | \$23,115 | - | \$1,246 | (\$4,628) | |
| 21300-51006- DPSS - Homeless | \$462 | - | \$17 | - | \$445 | - | |
| 21050-52001- Local Initiative Admin DCA | \$41,292 | \$40,978 | \$136 | - | \$178 | - | |
| 21050-52002- DCA-Local Initiative Program | \$467 | - | \$200 | - | \$267 | - | |
| 21050-52003- DCA-Other Programs | \$106 | - | \$17 | - | \$89 | - | |
| 21450-53001- Office of Aging-Title III | \$2,197 | - | \$418 | - | \$1,779 | - | |
| 54001- Veterans Services | \$1,306 | \$1,222 | \$84 | - | - | - | |
| 63001- Cooperative Extension | \$33 | - | \$33 | - | - | - | |
| 17200-72002- EDA-Custodial Services | \$6,259 | - | \$724 | \$5,535 | - | - | |
| 17210-72003- EDA-Maintenance Services | \$5,501 | - | \$1,582 | \$3,918 | - | - | |
| 17220-72004- EDA-Real Estate | \$6,849 | - | \$3,641 | \$3,208 | - | - | |
| 72005- EDA-Project Management | \$6,054 | - | \$372 | \$5,682 | - | - | |
| 72008- EDA-Capital Projects | \$57 | - | \$57 | - | - | - | |
| 45600-73003- Printing Services | \$6 | - | \$6 | - | - | - | |
| 45700-73004- Supply Services | \$252 | - | \$252 | - | - | - | |
| 45300-73005- Fleet Services | \$1,043 | - | \$1,043 | - | - | - | |
| 45620-73006- Central Mail Services | \$161 | - | \$161 | - | - | - | |
| 45500-74001- Information Technology | \$91,573 | \$76,397 | \$3,764 | \$11,412 | - | - | |
| 74004- RCIT Pass Thru | \$761 | - | \$761 | - | - | - | |
| 45520-74006- RCIT Communications Solutions | \$663 | - | \$663 | - | - | - | |
| 22570-74009- RCIT Geographical Info System | \$83 | - | \$83 | - | - | - | |
| 925002- CORAL-General Govt | \$30 | - | \$30 | - | - | - | |
| 25400-931104- Regnl Parks & Open-Space Dist | \$41,190 | \$40,498 | \$692 | - | - | - | |



Date Printed: 7/1/2019

Audits and Specialized Accounting Schedule 5.7

| | | Internal Audit | | | | Single Audit | _ |
|---|-------------|----------------|----------------|-------------|--------------|--------------|----------|
| Department | Total | Services | Cost Plan Prep | Rate Review | Single Audit | Contract | Courts |
| 51470-937001- Van Horn Regional Treatment | \$8 | - | \$8 | - | - | - | - |
| 25800-938001- RCCFC - Agency | \$1,235 | - | \$1,235 | - | - | - | - |
| 15100-947200- Flood Cont Dist Admin | \$525 | - | \$525 | - | - | - | - |
| 51360-960001- Law Library | \$356 | - | \$63 | \$294 | - | - | - |
| 900101-915301- Various CSAs | \$22,919 | \$22,431 | \$488 | - | - | - | - |
| 00- All Other | \$71,376 | - | \$210 | - | \$89 | - | \$71,078 |
| 2nd Alloc Remains | (\$0) | (\$0) | (\$0) | \$0 | \$0 | - | - |
| Totals | \$1,227,909 | \$857,934 | \$191,036 | \$97,463 | \$15,747 | (\$9,400) | \$71,078 |
| Direct Billed | \$66,050 | | | | | \$65,400 | |
| Total Full Functional Cost | \$1,293,959 | \$857,934 | \$191,036 | \$97,463 | \$15,747 | \$56,000 | \$71,078 |
| Less Direct Billed | (\$66,050) | | | | | (\$65,400) | |
| Less CSD Amounts | (\$126,473) | (\$97,484) | (\$6,141) | (\$22,848) | - | - | - |
| Total Receiving Department Allocation | \$1,101,436 | \$760,450 | \$184,895 | \$74,616 | \$15,747 | (\$9,400) | \$71,078 |

Audits and Specialized Accounting Schedule 5.7

Summary of Allocated Costs (continued)

| Camman, Crymonaton Control | | |
|---|-----------|----------------|
| Department | Total | Treasury Audit |
| 11001- County Executive Office | \$12,056 | - |
| 13001- Auditor-Controller | \$5,398 | - |
| 13002- Audits and Specialized Accounting | \$73 | - |
| 13003- Payroll | \$323 | - |
| 15001- County Counsel | \$2,434 | - |
| 11301- Human Resources | \$76,870 | - |
| 73001- Purchasing | \$16,342 | - |
| 72001- EDA FM - Admin | \$11,334 | - |
| 72006- EDA Energy | \$1,542 | - |
| 72007- EDA Parking | \$100 | - |
| Subtotal for CSD | \$126,473 | - |
| | | _ |
| 10001- Board of Supervisors | \$471 | - |
| 10002- Assessment Appeals Board | \$166 | - |
| 11021- Interest on Trans & Teeter | \$2 | - |
| 11029- Legislative-Admin Support | \$130 | - |
| 11033- Confidential Court Orders | \$23 | - |
| 30500-11035- Mitigation Project Operation | \$1 | - |
| 22450-11036- Wc-Mshcp | \$200 | - |
| 11038- EO Subfund Operations | \$39 | - |
| 11039- Court Facilities | \$93 | - |
| 11043- Court Reporting Transcripts | \$58 | - |
| 11044- Grand Jury Admin | \$21 | - |
| | | |



Date Printed: 7/1/2019

Audits and Specialized Accounting Schedule 5.7


| Department | Total | Treasury Audit |
|---|---------|----------------|
| 11050- Natl Pollutant Dschrg Elim Sys | \$34 | - |
| 21410-11052- Comm Red Recid Grant | \$5 | - |
| 11099- Indigent Defense | \$576 | - |
| 22000-11303- Air Quality Division | \$20 | - |
| 45860-11306- Delta Dental PPO | \$27 | - |
| 46020-11307- Property Insurance | \$501 | - |
| 46100-11308- Workers Compensation | \$1,538 | - |
| 46000-11309- Malpractice Insurance | \$205 | - |
| 45960-11310- Liability Insurance | \$1,331 | - |
| 46080-11311- Unemployment Insurance | \$719 | - |
| 46060-11312- STD Disability Insurance | \$840 | - |
| 46040-11313- Safety Loss Control | \$141 | - |
| 47000-11318- Temporary Assistance | \$1,856 | - |
| 45800-11320- Exclusive Provider Option | \$769 | - |
| 50000-11321- Internal Service Fund | \$107 | - |
| 46100-11322- Employee Assistance Services | \$92 | - |
| 45920-11325- Local Advantage Blythe Dental | \$0 | - |
| 45900-11326- Local Advantage Plus Dental | \$3 | - |
| 46120-11329- Occupational Health & Wellness | \$179 | - |
| 46100-11330- Culture of Health | \$44 | - |
| 22050-11501- CFD Assessment Dist Admin | \$36 | - |
| 12001- Assessor | \$1,619 | - |
| 12002- County Clerk-Recorder | \$1,371 | - |



Date Printed: 7/1/2019

Audits and Specialized Accounting Schedule 5.7

| duminary of Anotated Oosis (continued) | | |
|---|----------|----------------|
| | Total | T Adit |
| Department 45100-12003- Records Mgmt & Archives | \$3,199 | Treasury Audit |
| Program | . , | |
| 33600-12004- CREST | \$167 | - |
| 45100-12005- Archives | \$6 | - |
| 14001- Treasurer-Tax Collector | \$43,374 | \$4,050 |
| 17001- Registrar of Voters | \$546 | - |
| 21100-19001- AgencyAdministration | \$322 | - |
| 21350-19002- HUD-CDBG Home Grants | (\$688) | - |
| 21550-19003- Workforce Development | \$774 | - |
| 40600-19004- Housing Authority (County) | \$596 | - |
| 21100-19005- Single Family Revenue Bond | \$80 | - |
| 21250-19006- Home Grant Program | \$89 | - |
| 21200-19007- EDA/County Free Library | \$319 | - |
| 60045-19009- Successor Agency to the RDA | \$104 | - |
| 21100-19010- Economic Development | \$2,634 | - |
| 22100-19107- County Airports | \$40,017 | - |
| 22200-19201- Fair And National Date Fest | \$359 | - |
| 19301- Edward Dean Museum | \$53,447 | - |
| 20001- Emergency Management | \$4,867 | - |
| 22001- District Attorney | \$26,220 | - |
| 22002- District Attorney Forensic | \$24 | - |
| 23001- Riv Co Dep of Child Supt Svcs | \$39,072 | - |
| 24001- Public Defender | \$32,946 | - |
| 25001- Sheriff Administration | \$17,901 | - |



Date Printed: 7/1/2019

Audits and Specialized Accounting Schedule 5.7


| , , , , | | |
|--|----------|----------------|
| Department | Total | Treasury Audit |
| 25002- Sheriff Support | \$8,499 | - |
| 25003- Sheriff Patrol | \$27,734 | - |
| 25004- Sheriff Corrections | \$16,343 | - |
| 25005- Sheriff Court Services | \$1,585 | - |
| 25006- CAC Security | \$50 | - |
| 25007- Ben Clark Training Center | \$788 | - |
| 25010- Sheriff Coroner | \$673 | - |
| 25011- Sheriff -Public Administrator | \$100 | - |
| 22250-25051- Sheriff Cal-ID | \$226 | - |
| 22250-25052- Sheriff Cal-DNA | \$28 | - |
| 22250-25053- Sheriff Cal-Photo | \$4 | - |
| 26001- Juvenile Hall | \$2,190 | - |
| 26002- Probation | \$45,771 | - |
| 26004- Court Placement Care | \$1 | - |
| 26007- Administration & Support | \$606 | - |
| 27001- Cont & Land Aqu-Fire | \$0 | - |
| 27002- Fire Protection | \$66,644 | - |
| 27004- Fire Protection-Contract Svc | \$5,235 | - |
| 28001- Agricultural Commisioner | \$1,699 | - |
| 51215-29001- Local Agency Formation Comm | \$40 | - |
| 20200-31002- TLMA Administrative Services | \$473 | - |
| 20200-31003- Consolidated Counter Services | \$123 | - |
| 20200-31005- Environmental Programs | \$20 | - |



Date Printed: 7/1/2019

Audits and Specialized Accounting Schedule 5.7

| Department | Total | Treasury Audit |
|--|----------|----------------|
| 20250-31101- Building & Safety | \$2,153 | - |
| 31201- Planning | \$3,559 | - |
| 20000-31301- Transportation | \$1,826 | - |
| 31302- Surveyor | \$231 | - |
| 22400-31304- Supervisorial Dist No 4 | \$20 | - |
| 20000-31305- Transportation Const Projects | \$5,808 | - |
| 20008-31307- Transportation Equipment | \$314 | - |
| 22650-31308- TLMA ALUC | \$24 | - |
| 31401- Code Enforcement | \$4,116 | - |
| 41001- MH-Public Guardian | \$241 | - |
| 41002- RUHS- Behavioral Health Treatment | \$61,771 | - |
| 41003- Detention | \$1,053 | - |
| 41004- MH Administration | \$2,117 | - |
| 41005- Mental Health Substance Abuse | \$1,088 | - |
| 42001- RUHS- Public Health | \$45,078 | - |
| 42002- California Childrens Services | \$1,210 | - |
| 42004- Environmental Health | \$65,322 | - |
| 42006- Animal Control Services | \$4,379 | - |
| 40050-43001- RUHS - Medical Center | \$54,769 | - |
| 43002- Med Indigent Services Program | \$149 | - |
| 43003- Correctional Health Systems | \$2,425 | - |
| 43006- RUHS - Community Health Clinics | \$1,490 | - |
| 40200-45001- Department of Waste Resources | \$59,201 | - |



Date Printed: 7/1/2019

Audits and Specialized Accounting Schedule 5.7

| Department | Total | Treasury Audit |
|---|----------|----------------|
| 51001- DPSS Administration | \$21,901 | - |
| 21300-51006- DPSS - Homeless | \$462 | - |
| 21050-52001- Local Initiative Admin DCA | \$41,292 | - |
| 21050-52002- DCA-Local Initiative Program | \$467 | - |
| 21050-52003- DCA-Other Programs | \$106 | - |
| 21450-53001- Office of Aging-Title III | \$2,197 | - |
| 54001- Veterans Services | \$1,306 | - |
| 63001- Cooperative Extension | \$33 | - |
| 47200-72002- EDA-Custodial Services | \$6,259 | - |
| 47210-72003- EDA-Maintenance Services | \$5,501 | - |
| 47220-72004- EDA-Real Estate | \$6,849 | - |
| 72005- EDA-Project Management | \$6,054 | - |
| 72008- EDA-Capital Projects | \$57 | - |
| 45600-73003- Printing Services | \$6 | - |
| 45700-73004- Supply Services | \$252 | - |
| 45300-73005- Fleet Services | \$1,043 | - |
| 45620-73006- Central Mail Services | \$161 | - |
| 45500-74001- Information Technology | \$91,573 | - |
| 74004- RCIT Pass Thru | \$761 | - |
| 45520-74006- RCIT Communications Solutions | \$663 | - |
| 22570-74009- RCIT Geographical Info System | \$83 | - |
| 925002- CORAL-General Govt | \$30 | - |
| 25400-931104- Regnl Parks & Open-Space Dist | \$41,190 | - |



Date Printed: 7/1/2019

Audits and Specialized Accounting Schedule 5.7

| Department | Total | Treasury Audit |
|---|-------------|----------------|
| 51470-937001- Van Horn Regional Treatment | \$8 | - |
| 25800-938001- RCCFC - Agency | \$1,235 | - |
| 15100-947200- Flood Cont Dist Admin | \$525 | - |
| 51360-960001- Law Library | \$356 | - |
| 900101-915301- Various CSAs | \$22,919 | - |
| 00- All Other | \$71,376 | - |
| 2nd Alloc Remains | (\$0) | - |
| Totals | \$1,227,909 | \$4,050 |
| Direct Billed | \$66,050 | \$650 |
| Total Full Functional Cost | \$1,293,959 | \$4,700 |
| Less Direct Billed | (\$66,050) | (\$650) |
| Less CSD Amounts | (\$126,473) | - |
| Total Receiving Department Allocation | \$1,101,436 | \$4,050 |



Fiscal Year 2017-2018 Actuals For Use In Year 2019-2020

Narrative

County of Riverside 2 CFR part 200

Date Printed: 7/1/2019

Payroll Schedule 6.1

Payroll is a division of the Auditor-Controller's office. The division is responsible for processing, reporting and paying Countywide employee pay and related employee withholdings and employer paid benefits.

Payroll- Allocates payroll processing costs by the number of payroll transactions per department.

Date Printed: 7/1/2019

Payroll Schedule 6.2

Revenue Reconciliation

| | | | | | General | |
|---------|-------------------------------------|-------------|-------------|---------------|------------|---|
| Account | Account Description | Amount | Off the Top | Direct Billed | Government | Description |
| C/A | 573900 Intra-Payroll Distribution | \$1,671,519 | - | \$1,671,519 | - | 573900 Intra-Payroll Distribution |
| 1 | Total for C/A | \$1,671,519 | | \$1,671,519 | | |
| REV | 770500 Auditor - Accounting Fees | \$500 | - | - | \$500 | 770500 Auditor - Accounting Fees 770510 Auditor - Garnishment |
| REV | 770510 Auditor - Garnishment Fee | \$31,194 | - | - | \$31,194 | |
| REV | 770520 Payroll Service - County | \$590,105 | - | \$590,105 | - | 770520 Payroll Service - County |
| REV | 777520 Reimb. for Services | \$32,360 | - | - | \$32,360 | 777520 Reimb. for Services 778420 Interfnd Acctg Auditing |
| REV | 778420 Interfnd Acctg Auditing Fees | \$152,487 | - | \$140,755 | \$11,732 | |
| REV | 781500 Outdated Warrants | \$148 | - | - | \$148 | 781500 Outdated Warrants |
| • | Total for REV | \$806,794 | | \$730,860 | \$75.934 | |

| \$2,478,313 | Total per Books |
|---------------|-------------------------|
| (\$75,934) | Less General Government |
| | Less Off the Top |
| (\$2,402,379) | Less Direct Billed |
| | · |

Difference



Fiscal Year 2017-2018 Actuals For Use In Year 2019-2020

County of Riverside 2 CFR part 200

Date Printed: 7/1/2019

Payroll Schedule 6.3

Labor Distribution Summary
No Labor Distribution



Date Printed: 7/1/2019

Payroll Schedule 6.4

Schedule of costs to be allocated

| | | Amount | General & Admin | Payroll |
|--|---------|---------------|--------------------|-------------|
| | Total % | | 0.000% | 100.000% |
| Wages and Benefits | | 1 | | |
| Salaries | | \$1,148,048 | - | \$1,148,048 |
| Benefits | | \$477,598 | - | \$477,598 |
| Wages and Benefits Subtotal | - | \$1,625,646 | - | \$1,625,646 |
| Service And Supplies | DIST | I | | |
| Services & Supplies | SAL | \$800,252 | - | \$800,252 |
| 573900 Intra Payroll Dist | DISA | (\$1,671,519) | | |
| Services and Supplies Subtotal | _ | \$800,252 | - | \$800,252 |
| Cost Adjustments 573900 Intra Payroll Dist | DISA | \$1,671,519 | | |
| Cost Adjustments Subtotal | | - | | |
| Reallocate Admin | _ | | | |
| Functional Costs | _ _ | \$2,425,898 | | \$2,425,898 |



Date Printed: 7/1/2019

Payroll Schedule 6.5

Service to Service Costs

| | | Second | |
|--|----------------|------------|-------------|
| Department | First Incoming | Incoming | Payroll |
| 1- Building Depreciation | \$19,032 | (\$0) | \$19,032 |
| 2- Equipment Depreciation | \$5,289 | - | \$5,289 |
| 11001- County Executive Office | \$3,034 | \$39 | \$3,073 |
| 13001- Auditor-Controller | (\$78,393) | \$8,826 | (\$69,567) |
| 13002- Audits and Specialized Accounting | \$322 | \$1 | \$323 |
| 13003- Payroll | - | (\$23) | (\$23) |
| 11301- Human Resources | - | (\$11,292) | (\$11,292) |
| 73001- Purchasing | - | \$270 | \$270 |
| 72006- EDA Energy | - | \$12,563 | \$12,563 |
| Subtotal | s (\$50,717) | \$10,385 | (\$40,332) |
| Functional Costs | \$2,425 | ,898 | \$2,425,898 |
| Total Allocated Costs | \$2,385 | ,566 | \$2,385,566 |



Date Printed: 7/1/2019

Payroll Schedule 6.6.1

Detail Allocations - Payroll

| Department | Allocation Units | Allocation Percent | 1st Allocation | Direct Billed | Department Allocation | 2nd Allocation | Total |
|--|---------------------|-----------------------|----------------|---------------|--------------------------|----------------|---------|
| 11001- County Executive Office | 690 | 0.126% | \$2,995 | (\$3,029) | (\$34) | - | (\$34) |
| 13001- Auditor-Controller | 1,318 | 0.241% | \$5,721 | (\$5,786) | (\$65) | - | (\$65) |
| 13002- Audits and Specialized Accounting | 203 | 0.037% | \$881 | (\$891) | (\$10) | - | (\$10) |
| 13003- Payroll | 451 | 0.082% | \$1,957 | (\$1,980) | (\$23) | - | (\$23) |
| 15001- County Counsel | 1,977 | 0.361% | \$8,581 | (\$8,679) | (\$98) | \$38 | (\$61) |
| 11301- Human Resources | 4,793 | 0.876% | \$20,803 | (\$21,041) | (\$238) | \$91 | (\$147) |
| 73001- Purchasing | 686 | 0.125% | \$2,977 | (\$3,012) | (\$35) | \$13 | (\$21) |
| 72001- EDA FM - Admin | 1,160 | 0.212% | \$5,035 | (\$5,092) | (\$57) | \$22 | (\$35) |
| 72006- EDA Energy | 68 | 0.012% | \$295 | (\$299) | (\$4) | \$1 | (\$3) |
| 72007- EDA Parking | 494 | 0.090% | \$2,144 | (\$2,169) | (\$25) | \$9 | (\$15) |
| 10001- Board of Supervisors | 1,521 | 0.278% | \$6,602 | (\$6,677) | (\$75) | \$29 | (\$46) |
| 10002- Assessment Appeals Board | 287 | 0.052% | \$1,246 | (\$1,260) | (\$14) | \$5 | (\$9) |
| 11044- Grand Jury Admin | 19 | 0.003% | \$82 | (\$83) | (\$1) | \$0 | (\$0) |
| 11050- Natl Pollutant Dschrg Elim Sys | 19 | 0.003% | \$82 | (\$83) | (\$1) | \$0 | (\$0) |
| 22000-11303- Air Quality Division | 52 | 0.010% | \$226 | (\$228) | (\$2) | \$1 | (\$1) |
| 46020-11307- Property Insurance | 26 | 0.005% | \$113 | (\$114) | (\$1) | \$0 | (\$1) |
| 46100-11308- Workers Compensation | 1,289 | 0.236% | \$5,595 | (\$5,659) | (\$64) | \$25 | (\$40) |
| 46000-11309- Malpractice Insurance | 52 | 0.010% | \$226 | (\$228) | (\$2) | \$1 | (\$1) |
| 45960-11310- Liability Insurance | 794 | 0.145% | \$3,446 | (\$3,486) | (\$40) | \$15 | (\$25) |
| 46040-11313- Safety Loss Control | 431 | 0.079% | \$1,871 | (\$1,892) | (\$21) | \$8 | (\$13) |
| 47000-11318- Temporary Assistance | 915 | 0.167% | \$3,971 | (\$4,017) | (\$46) | \$17 | (\$28) |
| 45800-11320- Exclusive Provider Option | 1,126 | 0.206% | \$4,887 | (\$4,943) | (\$56) | \$21 | (\$34) |



Date Printed: 7/1/2019

Payroll Schedule 6.6.1

Detail Allocations - Payroll (continued)

| Department | Allocation Units | Allocation Percent | 1st Allocation | Direct Billed | Department Allocation | 2nd Allocation | Total |
|---|---------------------|-----------------------|----------------|---------------|--------------------------|----------------|---------|
| 46100-11322- Employee Assistance Services | 336 | 0.061% | \$1,458 | (\$1,475) | (\$17) | \$6 | (\$10) |
| 46120-11329- Occupational Health & Wellness | 442 | 0.081% | \$1,918 | (\$1,940) | (\$22) | \$8 | (\$13) |
| 46100-11330- Culture of Health | 83 | 0.015% | \$360 | (\$364) | (\$4) | \$2 | (\$2) |
| 22050-11501- CFD Assessment Dist Admin | 103 | 0.019% | \$447 | (\$452) | (\$5) | \$2 | (\$3) |
| 12001- Assessor | 4,934 | 0.902% | \$21,415 | (\$21,660) | (\$245) | \$94 | (\$151) |
| 12002- County Clerk-Recorder | 4,445 | 0.812% | \$19,293 | (\$19,514) | (\$221) | \$85 | (\$137) |
| 45100-12003- Records Mgmt & Archives Program | 224 | 0.041% | \$972 | (\$983) | (\$11) | \$4 | (\$7) |
| 33600-12004- CREST | 582 | 0.106% | \$2,526 | (\$2,555) | (\$29) | \$11 | (\$18) |
| 45100-12005- Archives | 52 | 0.010% | \$226 | (\$228) | (\$2) | \$1 | (\$1) |
| 14001- Treasurer-Tax Collector | 2,577 | 0.471% | \$11,185 | (\$11,313) | (\$128) | \$49 | (\$79) |
| 17001- Registrar of Voters | 1,704 | 0.311% | \$7,396 | (\$7,481) | (\$85) | \$32 | (\$53) |
| 21100-19001- AgencyAdministration | 1,226 | 0.224% | \$5,321 | (\$5,382) | (\$61) | \$23 | (\$37) |
| 21350-19002- HUD-CDBG Home Grants | 297 | 0.054% | \$1,289 | (\$1,304) | (\$15) | \$6 | (\$9) |
| 21550-19003- Workforce Development | 1,833 | 0.335% | \$7,956 | (\$8,047) | (\$91) | \$35 | (\$56) |
| 40600-19004- Housing Authority (County) | 3,298 | 0.603% | \$14,314 | (\$14,478) | (\$164) | \$63 | (\$101) |
| 21200-19007- EDA/County Free Library | 59 | 0.011% | \$256 | (\$259) | (\$3) | \$1 | (\$2) |
| 21100-19010- Economic Development | 435 | 0.079% | \$1,888 | (\$1,910) | (\$22) | \$8 | (\$14) |
| 22100-19107- County Airports | 258 | 0.047% | \$1,120 | (\$1,133) | (\$13) | \$5 | (\$8) |
| 22200-19201- Fair And National Date Fest | 447 | 0.082% | \$1,940 | (\$1,962) | (\$22) | \$9 | (\$13) |
| 19301- Edward Dean Museum | 78 | 0.014% | \$339 | (\$342) | (\$3) | \$1 | (\$2) |
| 20001- Emergency Management | 1,813 | 0.331% | \$7,869 | (\$7,959) | (\$90) | \$35 | (\$55) |
| 22001- District Attorney | 18,645 | 3.407% | \$80,925 | (\$81,852) | (\$927) | \$356 | (\$572) |



Date Printed: 7/1/2019

Payroll Schedule 6.6.1

Detail Allocations - Payroll (continued)

| Department | Allocation Units | Allocation Percent | 1st Allocation | Direct Billed | Department Allocation | 2nd Allocation | Total |
|--|---------------------|-----------------------|----------------|---------------|--------------------------|----------------|-----------|
| 23001- Riv Co Dep of Child Supt Svcs | 6,911 | 1.263% | \$29,996 | (\$30,339) | (\$343) | \$132 | (\$211) |
| 24001- Public Defender | 6,022 | 1.100% | \$26,137 | (\$26,437) | (\$300) | \$115 | (\$185) |
| 25001- Sheriff Administration | 1,461 | 0.267% | \$6,341 | (\$6,414) | (\$73) | \$28 | (\$45) |
| 25002- Sheriff Support | 8,628 | 1.577% | \$37,448 | (\$37,877) | (\$429) | \$165 | (\$264) |
| 25003- Sheriff Patrol | 41,047 | 7.501% | \$178,156 | (\$180,196) | (\$2,040) | \$783 | (\$1,257) |
| 25004- Sheriff Corrections | 35,169 | 6.427% | \$152,644 | (\$154,392) | (\$1,748) | \$671 | (\$1,077) |
| 25005- Sheriff Court Services | 4,785 | 0.874% | \$20,768 | (\$21,006) | (\$238) | \$91 | (\$146) |
| 25006- CAC Security | 74 | 0.014% | \$321 | (\$325) | (\$4) | \$1 | (\$2) |
| 25007- Ben Clark Training Center | 1,570 | 0.287% | \$6,814 | (\$6,892) | (\$78) | \$30 | (\$48) |
| 25010- Sheriff Coroner | 1,547 | 0.283% | \$6,714 | (\$6,791) | (\$77) | \$29 | (\$47) |
| 25011- Sheriff -Public Administrator | 407 | 0.074% | \$1,767 | (\$1,787) | (\$20) | \$8 | (\$13) |
| 22250-25051- Sheriff Cal-ID | 759 | 0.139% | \$3,294 | (\$3,332) | (\$38) | \$14 | (\$23) |
| 26001- Juvenile Hall | 9,331 | 1.705% | \$40,499 | (\$40,963) | (\$464) | \$178 | (\$286) |
| 26002- Probation | 13,503 | 2.467% | \$58,607 | (\$59,278) | (\$671) | \$257 | (\$413) |
| 26007- Administration & Support | 1,991 | 0.364% | \$8,642 | (\$8,740) | (\$98) | \$38 | (\$60) |
| 27002- Fire Protection | 5,557 | 1.015% | \$24,119 | (\$24,395) | (\$276) | \$106 | (\$170) |
| 27004- Fire Protection-Contract Svc | 858 | 0.157% | \$3,724 | (\$3,767) | (\$43) | \$16 | (\$27) |
| 28001- Agricultural Commisioner | 1,385 | 0.253% | \$6,011 | (\$6,080) | (\$69) | \$26 | (\$42) |
| 51215-29001- Local Agency Formation Comm | 162 | 0.030% | \$703 | (\$711) | (\$8) | \$3 | (\$5) |
| 20200-31002- TLMA Administrative Services | 1,364 | 0.249% | \$5,920 | (\$5,988) | (\$68) | \$26 | (\$42) |
| 20200-31003- Consolidated Counter Services | 523 | 0.096% | \$2,270 | (\$2,296) | (\$26) | \$10 | (\$16) |
| 20200-31005- Environmental Programs | 125 | 0.023% | \$543 | (\$549) | (\$6) | \$2 | (\$4) |

Date Printed: 7/1/2019

Payroll Schedule 6.6.1

Detail Allocations - Payroll (continued)

| Department | Allocation Units | Allocation Percent | 1st Allocation | Direct Billed | Department Allocation | 2nd Allocation | Total |
|--|---------------------|-----------------------|----------------|---------------|--------------------------|----------------|-----------|
| 20250-31101- Building & Safety | 909 | 0.166% | \$3,945 | (\$3,991) | (\$46) | \$17 | (\$28) |
| 31201- Planning | 755 | 0.138% | \$3,277 | (\$3,314) | (\$37) | \$14 | (\$23) |
| 20000-31301- Transportation | 7,399 | 1.352% | \$32,114 | (\$32,482) | (\$368) | \$141 | (\$227) |
| 31302- Surveyor | 763 | 0.139% | \$3,312 | (\$3,350) | (\$38) | \$15 | (\$24) |
| 20008-31307- Transportation Equipment | 596 | 0.109% | \$2,587 | (\$2,616) | (\$29) | \$11 | (\$18) |
| 22650-31308- TLMA ALUC | 147 | 0.027% | \$638 | (\$645) | (\$7) | \$3 | (\$4) |
| 31401- Code Enforcement | 1,071 | 0.196% | \$4,648 | (\$4,702) | (\$54) | \$20 | (\$33) |
| 41001- MH-Public Guardian | 957 | 0.175% | \$4,154 | (\$4,201) | (\$47) | \$18 | (\$29) |
| 41002- RUHS- Behavioral Health Treatment | 32,277 | 5.898% | \$140,092 | (\$141,696) | (\$1,604) | \$615 | (\$989) |
| 41003- Detention | 3,733 | 0.682% | \$16,202 | (\$16,388) | (\$186) | \$71 | (\$114) |
| 41004- MH Administration | 6,998 | 1.279% | \$30,373 | (\$30,721) | (\$348) | \$133 | (\$214) |
| 41005- Mental Health Substance Abuse | 5,125 | 0.937% | \$22,244 | (\$22,499) | (\$255) | \$98 | (\$157) |
| 42001- RUHS- Public Health | 12,826 | 2.344% | \$55,669 | (\$56,306) | (\$637) | \$245 | (\$393) |
| 42002- California Childrens Services | 3,801 | 0.695% | \$16,497 | (\$16,686) | (\$189) | \$72 | (\$116) |
| 42004- Environmental Health | 4,695 | 0.858% | \$20,378 | (\$20,611) | (\$233) | \$90 | (\$144) |
| 42006- Animal Control Services | 5,489 | 1.003% | \$23,824 | (\$24,097) | (\$273) | \$105 | (\$168) |
| 40050-43001- RUHS - Medical Center | 84,859 | 15.507% | \$368,313 | (\$372,531) | (\$4,218) | \$1,618 | (\$2,599) |
| 43002- Med Indigent Services Program | 847 | 0.155% | \$3,676 | (\$3,718) | (\$42) | \$16 | (\$26) |
| 43003- Correctional Health Systems | 6,943 | 1.269% | \$30,135 | (\$30,480) | (\$345) | \$132 | (\$213) |
| 43006- RUHS - Community Health Clinics | 9,197 | 1.681% | \$39,918 | (\$40,375) | (\$457) | \$175 | (\$282) |
| 40200-45001- Department of Waste Resources | 4,846 | 0.886% | \$21,033 | (\$21,274) | (\$241) | \$92 | (\$148) |
| 51001- DPSS Administration | 105,835 | 19.340% | \$459,356 | (\$464,616) | (\$5,260) | \$2,018 | (\$3,242) |



Date Printed: 7/1/2019

Payroll Schedule 6.6.1

Detail Allocations - Payroll (continued)

| Department | Allocation Units | Allocation Percent | 1st Allocation | Direct Billed | Department Allocation | 2nd Allocation | Total |
|--|---------------------|-----------------------|----------------|---------------|--------------------------|----------------|-------------|
| 21050-52001- Local Initiative Admin DCA | 917 | 0.168% | \$3,980 | (\$4,026) | (\$46) | \$17 | (\$28) |
| 21050-52002- DCA-Local Initiative Program | 1,034 | 0.189% | \$4,488 | (\$4,539) | (\$51) | \$20 | (\$31) |
| 21050-52003- DCA-Other Programs | 61 | 0.011% | \$265 | (\$268) | (\$3) | \$1 | (\$2) |
| 21450-53001- Office of Aging-Title III | 2,662 | 0.486% | \$11,554 | (\$11,686) | (\$132) | \$51 | (\$81) |
| 54001- Veterans Services | 432 | 0.079% | \$1,875 | (\$1,896) | (\$21) | \$8 | (\$13) |
| 63001- Cooperative Extension | 144 | 0.026% | \$625 | (\$632) | (\$7) | \$3 | (\$4) |
| 47200-72002- EDA-Custodial Services | 4,588 | 0.838% | \$19,913 | (\$20,141) | (\$228) | \$87 | (\$140) |
| 47210-72003- EDA-Maintenance Services | 4,229 | 0.773% | \$18,355 | (\$18,565) | (\$210) | \$81 | (\$129) |
| 47220-72004- EDA-Real Estate | 677 | 0.124% | \$2,938 | (\$2,972) | (\$34) | \$13 | (\$21) |
| 72005- EDA-Project Management | 700 | 0.128% | \$3,038 | (\$3,073) | (\$35) | \$13 | (\$21) |
| 45600-73003- Printing Services | 8 | 0.001% | \$35 | (\$35) | (\$0) | \$0 | (\$0) |
| 45700-73004- Supply Services | 106 | 0.019% | \$460 | (\$465) | (\$5) | \$2 | (\$3) |
| 45300-73005- Fleet Services | 1,368 | 0.250% | \$5,938 | (\$6,006) | (\$68) | \$26 | (\$42) |
| 45620-73006- Central Mail Services | 258 | 0.047% | \$1,120 | (\$1,133) | (\$13) | \$5 | (\$8) |
| 45500-74001- Information Technology | 9,523 | 1.740% | \$41,333 | (\$41,806) | (\$473) | \$182 | (\$292) |
| 45520-74006- RCIT Communications Solutions | 845 | 0.154% | \$3,668 | (\$3,710) | (\$42) | \$16 | (\$26) |
| 22570-74009- RCIT Geographical Info System | 185 | 0.034% | \$803 | (\$812) | (\$9) | \$4 | (\$6) |
| 25800-938001- RCCFC - Agency | 956 | 0.175% | \$4,149 | (\$4,197) | (\$48) | \$18 | (\$29) |
| 40250-943001- WRMD Operations | 465 | 0.085% | \$2,018 | (\$2,041) | (\$23) | \$9 | (\$14) |
| 15100-947200- Flood Cont Dist Admin | 6,010 | 1.098% | \$26,085 | (\$26,384) | (\$299) | \$115 | (\$184) |
| 900101-915301- Various CSAs | 889 | 0.162% | \$3,859 | (\$17,056) | (\$13,197) | \$17 | (\$13,181) |
| 00- All Other | 5,693 | 1.040% | \$24,709 | (\$11,841) | \$12,868 | \$109 | \$12,977 |
| Subtotals | 547,239 | 100.000% | \$2,375,181 | (\$2,402,379) | (\$27,198) | \$10,385 | (\$16,813) |
| Direct Billed | | | | | \$2,402,379 | | \$2,402,379 |
| Total Full Functional Cost | | | | | \$2,375,181 | | \$2,385,566 |

Allocation Basis: # of Payroll checks by department



Date Printed: 7/1/2019

Payroll Schedule 6.7

Summary of Allocated Costs

| 5. 7 | 1 | |
|--|---------|---------|
| Department | Total | Payroll |
| 11001- County Executive Office | (\$34) | (\$34) |
| 13001- Auditor-Controller | (\$65) | (\$65) |
| 13002- Audits and Specialized Accounting | (\$10) | (\$10) |
| 13003- Payroll | (\$23) | (\$23) |
| 15001- County Counsel | (\$61) | (\$61) |
| 11301- Human Resources | (\$147) | (\$147) |
| 73001- Purchasing | (\$21) | (\$21) |
| 72001- EDA FM - Admin | (\$35) | (\$35) |
| 72006- EDA Energy | (\$3) | (\$3) |
| 72007- EDA Parking | (\$15) | (\$15) |
| Subtotal for CSD | (\$414) | (\$414) |
| | • | |
| 10001- Board of Supervisors | (\$46) | (\$46) |
| 10002- Assessment Appeals Board | (\$9) | (\$9) |
| 11044- Grand Jury Admin | (\$0) | (\$0) |
| 11050- Natl Pollutant Dschrg Elim Sys | (\$0) | (\$0) |
| 22000-11303- Air Quality Division | (\$1) | (\$1) |
| 46020-11307- Property Insurance | (\$1) | (\$1) |
| 46100-11308- Workers Compensation | (\$40) | (\$40) |
| 46000-11309- Malpractice Insurance | (\$1) | (\$1) |
| 45960-11310- Liability Insurance | (\$25) | (\$25) |
| 46040-11313- Safety Loss Control | (\$13) | (\$13) |
| 47000-11318- Temporary Assistance | (\$28) | (\$28) |
| | | |



Date Printed: 7/1/2019

Payroll Schedule 6.7

| , , | | |
|---|---------|---------|
| Department | Total | Payroll |
| 45800-11320- Exclusive Provider Option | (\$34) | (\$34) |
| 46100-11322- Employee Assistance Services | (\$10) | (\$10) |
| 46120-11329- Occupational Health & Wellness | (\$13) | (\$13) |
| 46100-11330- Culture of Health | (\$2) | (\$2) |
| 22050-11501- CFD Assessment Dist Admin | (\$3) | (\$3) |
| 12001- Assessor | (\$151) | (\$151) |
| 12002- County Clerk-Recorder | (\$137) | (\$137) |
| 45100-12003- Records Mgmt & Archives | (\$7) | (\$7) |
| 33600-12004- CREST | (\$18) | (\$18) |
| 45100-12005- Archives | (\$1) | (\$1) |
| 14001- Treasurer-Tax Collector | (\$79) | (\$79) |
| 17001- Registrar of Voters | (\$53) | (\$53) |
| 21100-19001- AgencyAdministration | (\$37) | (\$37) |
| 21350-19002- HUD-CDBG Home Grants | (\$9) | (\$9) |
| 21550-19003- Workforce Development | (\$56) | (\$56) |
| 40600-19004- Housing Authority (County) | (\$101) | (\$101) |
| 21200-19007- EDA/County Free Library | (\$2) | (\$2) |
| 21100-19010- Economic Development | (\$14) | (\$14) |
| 22100-19107- County Airports | (\$8) | (\$8) |
| 22200-19201- Fair And National Date Fest | (\$13) | (\$13) |
| 19301- Edward Dean Museum | (\$2) | (\$2) |
| 20001- Emergency Management | (\$55) | (\$55) |
| 22001- District Attorney | (\$572) | (\$572) |
| | | |



Date Printed: 7/1/2019

Payroll Schedule 6.7

| , , , | | |
|--|-----------|-----------|
| Department | Total | Payroll |
| 23001- Riv Co Dep of Child Supt Svcs | (\$211) | (\$211) |
| 24001- Public Defender | (\$185) | (\$185) |
| 25001- Sheriff Administration | (\$45) | (\$45) |
| 25002- Sheriff Support | (\$264) | (\$264) |
| 25003- Sheriff Patrol | (\$1,257) | (\$1,257) |
| 25004- Sheriff Corrections | (\$1,077) | (\$1,077) |
| 25005- Sheriff Court Services | (\$146) | (\$146) |
| 25006- CAC Security | (\$2) | (\$2) |
| 25007- Ben Clark Training Center | (\$48) | (\$48) |
| 25010- Sheriff Coroner | (\$47) | (\$47) |
| 25011- Sheriff -Public Administrator | (\$13) | (\$13) |
| 22250-25051- Sheriff Cal-ID | (\$23) | (\$23) |
| 26001- Juvenile Hall | (\$286) | (\$286) |
| 26002- Probation | (\$413) | (\$413) |
| 26007- Administration & Support | (\$60) | (\$60) |
| 27002- Fire Protection | (\$170) | (\$170) |
| 27004- Fire Protection-Contract Svc | (\$27) | (\$27) |
| 28001- Agricultural Commisioner | (\$42) | (\$42) |
| 51215-29001- Local Agency Formation Comm | (\$5) | (\$5) |
| 20200-31002- TLMA Administrative Services | (\$42) | (\$42) |
| 20200-31003- Consolidated Counter Services | (\$16) | (\$16) |
| 20200-31005- Environmental Programs | (\$4) | (\$4) |
| 20250-31101- Building & Safety | (\$28) | (\$28) |
| | | |



Date Printed: 7/1/2019

Payroll Schedule 6.7

| Department | Total | Payroll |
|--|-----------|-----------|
| 31201- Planning | (\$23) | (\$23) |
| 20000-31301- Transportation | (\$227) | (\$227) |
| 31302- Surveyor | (\$24) | (\$24) |
| 20008-31307- Transportation Equipment | (\$18) | (\$18) |
| 22650-31308- TLMA ALUC | (\$4) | (\$4) |
| 31401- Code Enforcement | (\$33) | (\$33) |
| 41001- MH-Public Guardian | (\$29) | (\$29) |
| 41002- RUHS- Behavioral Health Treatment | (\$989) | (\$989) |
| 41003- Detention | (\$114) | (\$114) |
| 41004- MH Administration | (\$214) | (\$214) |
| 41005- Mental Health Substance Abuse | (\$157) | (\$157) |
| 42001- RUHS- Public Health | (\$393) | (\$393) |
| 42002- California Childrens Services | (\$116) | (\$116) |
| 42004- Environmental Health | (\$144) | (\$144) |
| 42006- Animal Control Services | (\$168) | (\$168) |
| 40050-43001- RUHS - Medical Center | (\$2,599) | (\$2,599) |
| 43002- Med Indigent Services Program | (\$26) | (\$26) |
| 43003- Correctional Health Systems | (\$213) | (\$213) |
| 43006- RUHS - Community Health Clinics | (\$282) | (\$282) |
| 40200-45001- Department of Waste Resources | (\$148) | (\$148) |
| 51001- DPSS Administration | (\$3,242) | (\$3,242) |
| 21050-52001- Local Initiative Admin DCA | (\$28) | (\$28) |
| 21050-52002- DCA-Local Initiative Program | (\$31) | (\$31) |



Date Printed: 7/1/2019

Payroll Schedule 6.7

| , , , | | |
|--|---------------|---------------|
| Department | Total | Payroll |
| 21050-52003- DCA-Other Programs | (\$2) | (\$2) |
| 21450-53001- Office of Aging-Title III | (\$81) | (\$81) |
| 54001- Veterans Services | (\$13) | (\$13) |
| 63001- Cooperative Extension | (\$4) | (\$4) |
| 47200-72002- EDA-Custodial Services | (\$140) | (\$140) |
| 47210-72003- EDA-Maintenance Services | (\$129) | (\$129) |
| 47220-72004- EDA-Real Estate | (\$21) | (\$21) |
| 72005- EDA-Project Management | (\$21) | (\$21) |
| 45600-73003- Printing Services | (\$0) | (\$0) |
| 45700-73004- Supply Services | (\$3) | (\$3) |
| 45300-73005- Fleet Services | (\$42) | (\$42) |
| 45620-73006- Central Mail Services | (\$8) | (\$8) |
| 45500-74001- Information Technology | (\$292) | (\$292) |
| 45520-74006- RCIT Communications Solutions | (\$26) | (\$26) |
| 22570-74009- RCIT Geographical Info System | (\$6) | (\$6) |
| 25800-938001- RCCFC - Agency | (\$29) | (\$29) |
| 40250-943001- WRMD Operations | (\$14) | (\$14) |
| 15100-947200- Flood Cont Dist Admin | (\$184) | (\$184) |
| 900101-915301- Various CSAs | (\$13,181) | (\$13,181) |
| 00- All Other | \$12,977 | \$12,977 |
| Totals | (\$16,813) | (\$16,813) |
| Direct Billed | \$2,402,379 | \$2,402,379 |
| Total Full Functional Cost | \$2,385,566 | \$2,385,566 |
| Less Direct Billed | (\$2,402,379) | (\$2,402,379) |
| Less CSD Amounts | \$414 | \$414 |
| Total Receiving Department Allocation | (\$16,399) | (\$16,399) |



Fiscal Year 2017-2018 Actuals For Use In Year 2019-2020

County of Riverside 2 CFR part 200

County Counsel

Narrative

County Counsel has been considered allowable for inclusion as a support service department. Attorney and paralegal salary costs are supported by time records, which are sufficiently detailed to support charges. The department costs are allocated based on two functions.

Schedule 7.1

Attorney Legal Services- Allocates Attorneys legal service cost based on actual hours billed by the Attorneys per department.

Paralegal Legal Allocates Paralegals legal service cost based on actual hours billed by the Paralegals per Services- department.



Date Printed: 7/1/2019

Date Printed: 7/1/2019

County Counsel Schedule 7.2

Revenue Reconciliation

| | | | | | General | |
|---------|---------------------------------------|-------------|-------------|---------------|-------------|--|
| Account | Account Description | Amount | Off the Top | Direct Billed | Government | Description |
| C/A | 572000 Intra-DPSS | \$5,537,111 | - | \$5,537,111 | - ! | 572000 Intra-DPSS |
| C/A | 572800 Intra-Miscellaneous | \$2,369,048 | - | \$2,369,048 | - ! | 572800 Intra-Miscellaneous |
| C/A | 573000 Intra-Planning | \$188,902 | - | \$188,902 | - ! | 573000 Intra-Planning |
| | Total for C/A | \$8,095,061 | | \$8,095,061 | | |
| REV | 755380 CA Penal Code 1305 | \$9,150 | - | - | \$9,150 | 755380 CA Penal Code 1305 |
| REV | 771410 Flood Control District | \$285,957 | - | \$285,957 | - ' | 771410 Flood Control District |
| REV | 771420 Housing Authority | \$61,110 | - | \$61,110 | | 771420 Housing Authority |
| REV | 771430 Legal Service | \$871,423 | - | \$871,423 | | 771430 Legal Service |
| REV | 771440 Liability Insurance | \$806,701 | - | \$61,688 | \$745,013 | 771440 Liability Insurance |
| REV | 771450 LPS Conservatorship | \$109,581 | - | - | \$109,581 | 771450 LPS Conservatorship |
| REV | 771470 School Districts | \$16,188 | - | - | \$16,188 | 771470 School Districts |
| REV | 771930 Deposit Based Fee Draws | \$519,699 | - | - | \$519,699 | 771930 Deposit Based Fee Draws |
| REV | 777520 Reimb. for Services | \$413,582 | - | \$413,582 | | 777520 Reimb. for Services |
| REV | 778160 Interfnd Legal Services | \$741,529 | - | \$741,671 | | 778160 Interfnd Legal Services 778280 Interfnd Reimb, for |
| REV | 778280 Interfnd Reimb. for Service | - | - | - | | Service |
| REV | 781080 Cash Over-Short | (\$11) | - | - | (\$11) | 781080 Cash Over-Short |
| REV | 781360 Other Misc Revenue | \$288,104 | - | - | \$288,104 | 781360 Other Misc Revenue |
| REV | 781180 Judgements | \$1,350,934 | - | - | | 781180 Judgements 790600 Contr. from Other |
| REV | 790600 Contr. from Other County Funds | \$90 | - | - | | County Funds |
| | Total for REV | \$5,474,037 | | \$2,435,431 | \$3,038,606 | |

\$13,569,098 Total per Books (\$3,038,606) **Less General Government**

Less Off the Top

Less Direct Billed (\$10,530,492)

Difference



Fiscal Year 2017-2018 Actuals For Use In Year 2019-2020

County of Riverside 2 CFR part 200

Date Printed: 7/1/2019

County Counsel Schedule 7.3

Labor Distribution Summary
No Labor Distribution



Date Printed: 7/1/2019

County Counsel Schedule 7.4

Schedule of costs to be allocated

| | | Amount | General & Admin | Attorney Legal Services | Paralegal Legal Services |
|--------------------------------|---------|---------------|--------------------|----------------------------|-----------------------------|
| | Total % | | 0.000% | 95.843% | 4.157% |
| Wages and Benefits | | | | | |
| Salaries | | \$10,098,178 | - | \$9,678,376 | \$419,802 |
| Benefits | | \$3,652,085 | - | \$3,500,260 | \$151,825 |
| Wages and Benefits Subtotal | - | \$13,750,263 | - | \$13,178,637 | \$571,626 |
| Service And Supplies | DIST | 1 | | | |
| Services & Supplies | SAL | \$1,488,322 | - | \$1,426,449 | \$61,873 |
| Interfnd Exp - Bldg Improv | SAL | (\$8,360) | - | (\$8,012) | (\$348) |
| 57200 Intra DPSS | DISA | (\$5,537,111) | | | |
| 572800 Intra Misc | DISA | (\$2,369,048) | | | |
| 573000 Intra Planning | DISA | (\$188,902) | | | |
| Services and Supplies Subtotal | - - | \$1,479,962 | - | \$1,418,437 | \$61,525 |
| Cost Adjustments | | 1 | | | |
| 57200 Intra DPSS | DISA | \$5,537,111 | | | |
| 572800 Intra Misc | DISA | \$2,369,048 | | | |
| 573000 Intra Planning | DISA | \$188,902 | | | |
| Cost Adjustments Subtotal | - - | - | | | |
| Reallocate Admin | | 1 | | | |
| Functional Costs | _ | \$15,230,225 | | \$14,597,074 | \$633,151 |



Date Printed: 7/1/2019

County Counsel Schedule 7.5

Service to Service Costs

| Department | First Incoming | Second Incoming | Attorney Legal Services | Paralegal Legal Services |
|--|----------------|--------------------|----------------------------|-----------------------------|
| 1- Building Depreciation | \$277,997 | - | \$266,440 | \$11,557 |
| 2- Equipment Depreciation | \$1,266 | - | \$1,213 | \$53 |
| 11001- County Executive Office | \$19,058 | \$243 | \$18,499 | \$802 |
| 13001- Auditor-Controller | \$15,235 | \$377 | \$14,963 | \$649 |
| 13002- Audits and Specialized Accounting | \$2,425 | \$9 | \$2,333 | \$101 |
| 13003- Payroll | (\$98) | \$38 | (\$58) | (\$3) |
| 11301- Human Resources | - | \$6,015 | \$5,765 | \$250 |
| 73001- Purchasing | - | \$2,005 | \$1,922 | \$83 |
| 72006- EDA Energy | - | \$4,925 | \$4,721 | \$205 |
| 72007- EDA Parking | - | \$1,506 | \$1,443 | \$63 |
| Subtotals | \$315,883 | \$15,118 | \$317,241 | \$13,760 |
| Functional Costs | \$15,230 |),225 | \$14,597,074 | \$633,151 |
| Total Allocated Costs | \$15,561 | ,226 | \$14,914,315 | \$646,912 |



Date Printed: 7/1/2019

County Counsel Schedule 7.6.1

Detail Allocations - Attorney Legal Services

| Department | Allocation Units | Allocation Percent | 1st Allocation | Direct Billed | Department Allocation | 2nd Allocation | Total |
|---|---------------------|-----------------------|----------------|---------------|--------------------------|----------------|-----------|
| 11001- County Executive Office | 1,158 | 1.740% | \$259,305 | (\$40,247) | \$219,058 | - | \$219,058 |
| 13001- Auditor-Controller | 31 | 0.046% | \$6,874 | (\$1,158) | \$5,716 | - | \$5,716 |
| 11301- Human Resources | 271 | 0.407% | \$60,681 | (\$48,910) | \$11,771 | \$60 | \$11,831 |
| 73001- Purchasing | 228 | 0.342% | \$51,013 | - | \$51,013 | \$51 | \$51,064 |
| 72006- EDA Energy | 80 | 0.120% | \$17,862 | (\$14,364) | \$3,498 | \$18 | \$3,516 |
| 10001- Board of Supervisors | 2,218 | 3.332% | \$496,409 | (\$159,372) | \$337,037 | \$492 | \$337,528 |
| 10002- Assessment Appeals Board | 309 | 0.464% | \$69,166 | - | \$69,166 | \$68 | \$69,235 |
| 11029- Legislative-Admin Support | 1,229 | 1.847% | \$275,166 | (\$219,746) | \$55,420 | \$272 | \$55,692 |
| 37050-11034- Teeter Debt Service | 35 | 0.052% | \$7,767 | (\$12,942) | (\$5,175) | \$8 | (\$5,167) |
| 11038- EO Subfund Operations | 20 | 0.030% | \$4,432 | (\$3,564) | \$868 | \$4 | \$872 |
| 11044- Grand Jury Admin | 5 | 0.007% | \$1,007 | - | \$1,007 | \$1 | \$1,008 |
| 11050- Natl Pollutant Dschrg Elim Sys | 14 | 0.021% | \$3,201 | (\$2,574) | \$627 | \$3 | \$630 |
| 11099- Indigent Defense | 43 | 0.065% | \$9,616 | (\$7,733) | \$1,883 | \$10 | \$1,893 |
| 22000-11303- Air Quality Division | 8 | 0.013% | \$1,880 | (\$1,512) | \$368 | \$2 | \$370 |
| 46100-11308- Workers Compensation | 16 | 0.024% | \$3,604 | (\$2,898) | \$706 | \$4 | \$709 |
| 45960-11310- Liability Insurance | 5 | 0.007% | \$1,074 | (\$864) | \$210 | \$1 | \$211 |
| 47000-11318- Temporary Assistance | 22 | 0.033% | \$4,924 | (\$3,960) | \$964 | \$5 | \$969 |
| 45800-11320- Exclusive Provider Option | 300 | 0.451% | \$67,259 | (\$52,562) | \$14,697 | \$67 | \$14,764 |
| 46100-11322- Employee Assistance Services | 1 | 0.002% | \$246 | (\$198) | \$48 | \$0 | \$48 |
| 46100-11330- Culture of Health | 3 | 0.004% | \$627 | (\$504) | \$123 | \$1 | \$123 |
| 22050-11501- CFD Assessment Dist Admin | 33 | 0.049% | \$7,340 | (\$5,902) | \$1,438 | \$7 | \$1,445 |
| 12001- Assessor | 1,279 | 1.921% | \$286,185 | (\$13,580) | \$272,605 | \$283 | \$272,889 |

Date Printed: 7/1/2019

County Counsel Schedule 7.6.1

Detail Allocations - Attorney Legal Services (continued)

| Department | Allocation Units | Allocation Percent | 1st Allocation | Direct Billed | Department Allocation | 2nd Allocation | Total |
|--|---------------------|-----------------------|----------------|---------------|--------------------------|----------------|-----------|
| 14001- Treasurer-Tax Collector | 730 | 1.097% | \$163,405 | (\$50,927) | \$112,478 | \$162 | \$112,640 |
| 17001- Registrar of Voters | 165 | 0.248% | \$36,949 | (\$29,806) | \$7,143 | \$37 | \$7,180 |
| 21100-19001- AgencyAdministration | 0 | 0.000% | \$67 | (\$54) | \$13 | \$0 | \$13 |
| 21350-19002- HUD-CDBG Home Grants | 211 | 0.317% | \$47,255 | (\$38,000) | \$9,255 | \$47 | \$9,302 |
| 21550-19003- Workforce Development | 180 | 0.270% | \$40,237 | (\$32,357) | \$7,880 | \$40 | \$7,920 |
| 40600-19004- Housing Authority (County) | 509 | 0.765% | \$113,963 | (\$91,786) | \$22,177 | \$113 | \$22,290 |
| 21100-19005- Single Family Revenue Bond | 20 | 0.030% | \$4,410 | (\$3,546) | \$864 | \$4 | \$868 |
| 21250-19006- Home Grant Program | 105 | 0.157% | \$23,461 | (\$18,866) | \$4,595 | \$23 | \$4,618 |
| 21200-19007- EDA/County Free Library | 33 | 0.050% | \$7,456 | (\$5,995) | \$1,461 | \$7 | \$1,468 |
| 60045-19009- Successor Agency to the RDA | 173 | 0.261% | \$38,832 | (\$41,678) | (\$2,846) | \$38 | (\$2,808) |
| 21100-19010- Economic Development | 129 | 0.194% | \$28,960 | (\$23,288) | \$5,672 | \$29 | \$5,701 |
| 22100-19107- County Airports | 483 | 0.726% | \$108,211 | (\$87,016) | \$21,195 | \$107 | \$21,302 |
| 22200-19201- Fair And National Date Fest | 19 | 0.028% | \$4,141 | (\$3,330) | \$811 | \$4 | \$815 |
| 20001- Emergency Management | 380 | 0.572% | \$85,164 | (\$71,768) | \$13,396 | \$84 | \$13,481 |
| 22001- District Attorney | 2 | 0.003% | \$448 | - | \$448 | \$0 | \$448 |
| 23001- Riv Co Dep of Child Supt Svcs | 9 | 0.013% | \$1,947 | (\$1,566) | \$381 | \$2 | \$383 |
| 24001- Public Defender | 60 | 0.091% | \$13,502 | (\$7,416) | \$6,086 | \$13 | \$6,099 |
| 25001- Sheriff Administration | 1,579 | 2.372% | \$353,386 | (\$209,043) | \$144,343 | \$350 | \$144,693 |
| 25003- Sheriff Patrol | 149 | 0.224% | \$33,354 | (\$26,822) | \$6,532 | \$33 | \$6,565 |
| 25004- Sheriff Corrections | 269 | 0.404% | \$60,217 | (\$48,424) | \$11,793 | \$60 | \$11,853 |
| 25005- Sheriff Court Services | 25 | 0.037% | \$5,556 | (\$4,468) | \$1,088 | \$6 | \$1,093 |
| 26001- Juvenile Hall | 156 | 0.235% | \$34,941 | - | \$34,941 | \$35 | \$34,976 |



Date Printed: 7/1/2019

County Counsel Schedule 7.6.1

Detail Allocations - Attorney Legal Services (continued)

| Department | Allocation Units | Allocation Percent | 1st Allocation | Direct Billed | Department Allocation | 2nd Allocation | Total |
|--|---------------------|-----------------------|----------------|---------------|--------------------------|----------------|-------------|
| 27002- Fire Protection | 84 | 0.126% | \$18,758 | - | \$18,758 | \$19 | \$18,776 |
| 28001- Agricultural Commisioner | 83 | 0.125% | \$18,556 | - | \$18,556 | \$18 | \$18,575 |
| 51215-29001- Local Agency Formation Comm | 252 | 0.378% | \$56,372 | (\$45,483) | \$10,889 | \$56 | \$10,945 |
| 20200-31002- TLMA Administrative Services | 40 | 0.060% | \$8,907 | (\$7,615) | \$1,292 | \$9 | \$1,300 |
| 20250-31101- Building & Safety | 1 | 0.001% | \$172 | (\$138) | \$34 | \$0 | \$35 |
| 31201- Planning | 1,022 | 1.535% | \$228,733 | (\$186,357) | \$42,376 | \$226 | \$42,602 |
| 20000-31301- Transportation | 562 | 0.845% | \$125,865 | (\$101,215) | \$24,650 | \$125 | \$24,775 |
| 31302- Surveyor | 52 | 0.078% | \$11,620 | (\$9,344) | \$2,276 | \$12 | \$2,287 |
| 20000-31305- Transportation Const Projects | 575 | 0.864% | \$128,683 | (\$110,444) | \$18,239 | \$127 | \$18,366 |
| 22650-31308- TLMA ALUC | 100 | 0.150% | \$22,339 | (\$17,964) | \$4,375 | \$22 | \$4,397 |
| 31401- Code Enforcement | 4,688 | 7.042% | \$1,049,303 | (\$863,746) | \$185,557 | \$1,039 | \$186,596 |
| 41002- RUHS- Behavioral Health Treatment | 1 | 0.002% | \$246 | (\$198) | \$48 | \$0 | \$48 |
| 41004- MH Administration | 5,290 | 7.947% | \$1,184,059 | (\$310,752) | \$873,307 | \$1,172 | \$874,480 |
| 41005- Mental Health Substance Abuse | 72 | 0.108% | \$16,072 | (\$12,924) | \$3,148 | \$16 | \$3,164 |
| 42001- RUHS- Public Health | 36 | 0.054% | \$8,105 | (\$6,932) | \$1,173 | \$8 | \$1,181 |
| 42004- Environmental Health | 73 | 0.110% | \$16,347 | (\$13,320) | \$3,027 | \$16 | \$3,043 |
| 42006- Animal Control Services | 164 | 0.246% | \$36,723 | (\$30,079) | \$6,644 | \$36 | \$6,680 |
| 40050-43001- RUHS - Medical Center | 3,109 | 4.670% | \$695,834 | (\$455,163) | \$240,671 | \$689 | \$241,360 |
| 40200-45001- Department of Waste Resources | 606 | 0.910% | \$135,582 | (\$110,258) | \$25,324 | \$134 | \$25,458 |
| 51001- DPSS Administration | 30,530 | 45.864% | \$6,833,726 | (\$5,537,908) | \$1,295,818 | \$6,767 | \$1,302,585 |
| 21050-52001- Local Initiative Admin DCA | 30 | 0.045% | \$6,704 | (\$5,391) | \$1,313 | \$7 | \$1,320 |
| 21050-52002- DCA-Local Initiative Program | 28 | 0.041% | \$6,182 | (\$4,972) | \$1,210 | \$6 | \$1,217 |

Date Printed: 7/1/2019

County Counsel Schedule 7.6.1

Detail Allocations - Attorney Legal Services (continued)

| | Allocation | Allocation | | | Department | | |
|---|------------|------------|----------------|----------------|--------------|----------------|--------------|
| Department | Units | Percent | 1st Allocation | Direct Billed | Allocation | 2nd Allocation | Total |
| 21050-52003- DCA-Other Programs | 3 | 0.005% | \$716 | (\$576) | \$140 | \$1 | \$141 |
| 21450-53001- Office of Aging-Title III | 83 | 0.124% | \$18,512 | - | \$18,512 | \$18 | \$18,530 |
| 54001- Veterans Services | 5 | 0.008% | \$1,209 | - | \$1,209 | \$1 | \$1,210 |
| 47210-72003- EDA-Maintenance Services | 1 | 0.002% | \$269 | (\$216) | \$53 | \$0 | \$53 |
| 47220-72004- EDA-Real Estate | 1,593 | 2.394% | \$356,664 | (\$290,338) | \$66,326 | \$353 | \$66,679 |
| 72005- EDA-Project Management | 54 | 0.081% | \$12,139 | (\$9,762) | \$2,377 | \$12 | \$2,389 |
| 72008- EDA-Capital Projects | 607 | 0.912% | \$135,850 | (\$109,244) | \$26,606 | \$135 | \$26,741 |
| 45520-74006- RCIT Communications Solutions | 356 | 0.535% | \$79,736 | (\$1,768) | \$77,968 | \$79 | \$78,047 |
| 925002- CORAL-General Govt | 124 | 0.187% | \$27,846 | (\$22,392) | \$5,454 | \$28 | \$5,481 |
| 25400-931104- Regnl Parks & Open-Space Dist | 423 | 0.636% | \$94,776 | (\$76,212) | \$18,564 | \$94 | \$18,658 |
| 25800-938001- RCCFC - Agency | 199 | 0.299% | \$44,531 | (\$35,807) | \$8,724 | \$44 | \$8,768 |
| 15100-947200- Flood Cont Dist Admin | 1,551 | 2.330% | \$347,209 | (\$279,207) | \$68,002 | \$344 | \$68,345 |
| 900101-915301- Various CSAs | 155 | 0.233% | \$34,697 | (\$27,902) | \$6,795 | \$34 | \$6,830 |
| 00- All Other | 1,319 | 1.982% | \$295,282 | (\$233,305) | \$61,977 | \$292 | \$62,270 |
| Subtotals | 66,565 | 100.000% | \$14,899,825 | (\$10,305,678) | \$4,594,147 | \$14,490 | \$4,608,637 |
| Direct Billed | | | | | \$10,305,678 | | \$10,305,678 |
| Total Full Functional Cost | | | | | \$14,899,825 | | \$14,914,315 |

Allocation Basis: Hours billed per department



Date Printed: 7/1/2019

County Counsel Schedule 7.6.2

Detail Allocations - Paralegal Legal Services

| | Allocation | Allocation | 4 . 40 | D: . D | Department | | |
|---|------------|-------------------|-------------------------|---------------|---------------------|----------------|----------------|
| Department 11001- County Executive Office | Units 1 | Percent 0.054% | 1st Allocation \$351 | Direct Billed | Allocation \$351 | 2nd Allocation | Total \$351 |
| • | - | | * | - | * | - | * |
| 13001- Auditor-Controller | 3 | 0.129% | \$837 | (\$363) | \$474 | - | \$474 |
| 11301- Human Resources | 6 | 0.251% | \$1,619 | (\$702) | \$917 | \$2 | \$919 |
| 73001- Purchasing | 32 | 1.345% | \$8,691 | - | \$8,691 | \$8 | \$8,699 |
| 10001- Board of Supervisors | 5 | 0.217% | \$1,403 | - | \$1,403 | \$1 | \$1,405 |
| 10002- Assessment Appeals Board | 3 | 0.104% | \$675 | - | \$675 | \$1 | \$675 |
| 11029- Legislative-Admin Support | 137 | 5.705% | \$36,869 | (\$15,982) | \$20,887 | \$36 | \$20,923 |
| 11044- Grand Jury Admin | 1 | 0.033% | \$216 | - | \$216 | \$0 | \$216 |
| 45800-11320- Exclusive Provider Option | 6 | 0.251% | \$1,619 | (\$702) | \$917 | \$2 | \$919 |
| 12001- Assessor | 300 | 12.512% | \$80,863 | (\$246) | \$80,617 | \$79 | \$80,696 |
| 14001- Treasurer-Tax Collector | 81 | 3.379% | \$21,835 | - | \$21,835 | \$21 | \$21,856 |
| 17001- Registrar of Voters | 1 | 0.033% | \$216 | - | \$216 | \$0 | \$216 |
| 40600-19004- Housing Authority (County) | 21 | 0.864% | \$5,587 | (\$2,422) | \$3,165 | \$5 | \$3,170 |
| 60045-19009- Successor Agency to the RDA | 225 | 9.376% | \$60,593 | (\$26,267) | \$34,326 | \$59 | \$34,385 |
| 22100-19107- County Airports | 22 | 0.906% | \$5,857 | (\$2,539) | \$3,318 | \$6 | \$3,324 |
| 20001- Emergency Management | 11 | 0.443% | \$2,861 | (\$1,240) | \$1,621 | \$3 | \$1,624 |
| 25001- Sheriff Administration | 27 | 1.107% | \$7,152 | (\$2,621) | \$4,531 | \$7 | \$4,538 |
| 27002- Fire Protection | 25 | 1.040% | \$6,721 | - | \$6,721 | \$7 | \$6,727 |
| 51215-29001- Local Agency Formation Comm | 3 | 0.142% | \$918 | (\$398) | \$520 | \$1 | \$521 |
| 20200-31002- TLMA Administrative Services | 122 | 5.108% | \$33,009 | (\$14,075) | \$18,934 | \$32 | \$18,966 |
| 20250-31101- Building & Safety | 2 | 0.063% | \$405 | (\$176) | \$229 | \$0 | \$229 |
| 31201- Planning | 48 | 1.988% | \$12,847 | (\$5,569) | \$7,278 | \$13 | \$7,291 |

Date Printed: 7/1/2019

County Counsel Schedule 7.6.2

Detail Allocations - Paralegal Legal Services (continued)

| Department | Allocation Units | Allocation Percent | 1st Allocation | Direct Billed | Department Allocation | 2nd Allocation | Total |
|---|---------------------|-----------------------|----------------|---------------|--------------------------|----------------|-----------|
| 20000-31305- Transportation Const Projects | 30 | 1.245% | \$8,043 | (\$3,487) | \$4,556 | \$8 | \$4,564 |
| 31401- Code Enforcement | 922 | 38.497% | \$248,797 | (\$107,851) | \$140,946 | \$242 | \$141,188 |
| 42006- Animal Control Services | 88 | 3.683% | \$23,805 | (\$10,319) | \$13,486 | \$23 | \$13,510 |
| 40050-43001- RUHS - Medical Center | 33 | 1.382% | \$8,934 | (\$3,873) | \$5,061 | \$9 | \$5,070 |
| 40200-45001- Department of Waste Resources | 45 | 1.871% | \$12,092 | (\$5,242) | \$6,850 | \$12 | \$6,861 |
| 51001- DPSS Administration | 26 | 1.065% | \$6,883 | (\$2,984) | \$3,899 | \$7 | \$3,905 |
| 21450-53001- Office of Aging-Title III | 1 | 0.025% | \$162 | - | \$162 | \$0 | \$162 |
| 47210-72003- EDA-Maintenance Services | 2 | 0.084% | \$540 | (\$234) | \$306 | \$1 | \$306 |
| 47220-72004- EDA-Real Estate | 22 | 0.935% | \$6,046 | (\$2,621) | \$3,425 | \$6 | \$3,431 |
| 72008- EDA-Capital Projects | 48 | 2.005% | \$12,955 | (\$5,616) | \$7,339 | \$13 | \$7,352 |
| 45520-74006- RCIT Communications Solutions | 23 | 0.952% | \$6,154 | (\$304) | \$5,850 | \$6 | \$5,856 |
| 25400-931104- Regnl Parks & Open-Space Dist | 10 | 0.430% | \$2,780 | (\$1,205) | \$1,575 | \$3 | \$1,578 |
| 15100-947200- Flood Cont Dist Admin | 58 | 2.410% | \$15,573 | (\$6,751) | \$8,822 | \$15 | \$8,838 |
| 900101-915301- Various CSAs | 5 | 0.226% | \$1,457 | (\$632) | \$825 | \$1 | \$827 |
| 00- All Other | 3 | 0.142% | \$918 | (\$398) | \$520 | \$1 | \$521 |
| 2nd Alloc Remains | 0 | 0.000% | - | - | - | \$0 | \$0 |
| Subtotals | 2,395 | 100.000% | \$646,283 | (\$224,819) | \$421,464 | \$629 | \$422,093 |
| Direct Billed | | | | | \$224,819 | | \$224,819 |
| Total Full Functional Cost | | | | | \$646,283 | | \$646,912 |

Allocation Basis: Hours billed per department



Date Printed: 7/1/2019

County Counsel Schedule 7.7

Summary of Allocated Costs


| Department | Total | Attorney Legal Services | Paralegal Legal Services |
|---|-----------|----------------------------|-----------------------------|
| 11001- County Executive Office | \$219,408 | \$219,058 | \$351 |
| 13001- Auditor-Controller | \$6,190 | \$5,716 | \$474 |
| 11301- Human Resources | \$12,750 | \$11,831 | \$919 |
| 73001- Purchasing | \$59,763 | \$51,064 | \$8,699 |
| 72006- EDA Energy | \$3,516 | \$3,516 | - |
| Subtotal for CSD | \$301,627 | \$291,184 | \$10,443 |
| 10001- Board of Supervisors | \$338,933 | \$337,528 | \$1,405 |
| 10002- Assessment Appeals Board | \$69,910 | \$69,235 | \$675 |
| 11029- Legislative-Admin Support | \$76,615 | \$55,692 | \$20,923 |
| 37050-11034- Teeter Debt Service | (\$5,167) | (\$5,167) | - |
| 11038- EO Subfund Operations | \$872 | \$872 | - |
| 11044- Grand Jury Admin | \$1,224 | \$1,008 | \$216 |
| 11050- Natl Pollutant Dschrg Elim Sys | \$630 | \$630 | - |
| 11099- Indigent Defense | \$1,893 | \$1,893 | - |
| 22000-11303- Air Quality Division | \$370 | \$370 | - |
| 46100-11308- Workers Compensation | \$709 | \$709 | - |
| 45960-11310- Liability Insurance | \$211 | \$211 | - |
| 47000-11318- Temporary Assistance | \$969 | \$969 | - |
| 45800-11320- Exclusive Provider Option | \$15,683 | \$14,764 | \$919 |
| 46100-11322- Employee Assistance Services | \$48 | \$48 | - |
| 46100-11330- Culture of Health | \$123 | \$123 | - |
| 22050-11501- CFD Assessment Dist Admin | \$1,445 | \$1,445 | - |



Date Printed: 7/1/2019

County Counsel Schedule 7.7

| , | | | |
|--|-----------|----------------------------|-----------------------------|
| . | Total | Attorney Legal Services | Paralegal Legal Services |
| Department 12001- Assessor | \$353,585 | | \$80,696 |
| 14001- Treasurer-Tax Collector | \$134,496 | | \$21,856 |
| | | | |
| 17001- Registrar of Voters | \$7,396 | . , | • |
| 21100-19001- AgencyAdministration | \$13 | \$13 | - |
| 21350-19002- HUD-CDBG Home Grants | \$9,302 | \$9,302 | - |
| 21550-19003- Workforce Development | \$7,920 | \$7,920 | - |
| 40600-19004- Housing Authority (County) | \$25,461 | \$22,290 | \$3,170 |
| 21100-19005- Single Family Revenue Bond | \$868 | \$868 | - |
| 21250-19006- Home Grant Program | \$4,618 | \$4,618 | - |
| 21200-19007- EDA/County Free Library | \$1,468 | \$1,468 | - |
| 60045-19009- Successor Agency to the RDA | \$31,577 | (\$2,808) | \$34,385 |
| 21100-19010- Economic Development | \$5,701 | \$5,701 | - |
| 22100-19107- County Airports | \$24,625 | \$21,302 | \$3,324 |
| 22200-19201- Fair And National Date Fest | \$815 | \$815 | - |
| 20001- Emergency Management | \$15,104 | \$13,481 | \$1,624 |
| 22001- District Attorney | \$448 | \$448 | - |
| 23001- Riv Co Dep of Child Supt Svcs | \$383 | \$383 | - |
| 24001- Public Defender | \$6,099 | \$6,099 | - |
| 25001- Sheriff Administration | \$149,232 | \$144,693 | \$4,538 |
| 25003- Sheriff Patrol | \$6,565 | \$6,565 | - |
| 25004- Sheriff Corrections | \$11,853 | \$11,853 | - |
| 25005- Sheriff Court Services | \$1,093 | \$1,093 | - |
| 26001- Juvenile Hall | \$34,976 | \$34,976 | - |



Date Printed: 7/1/2019

County Counsel Schedule 7.7

| Danastmant | Total | Attorney Legal Services | Paralegal Legal Services |
|--|-------------|----------------------------|-----------------------------|
| Department 27002- Fire Protection | \$25,503 | \$18,776 | \$6,727 |
| 28001- Agricultural Commisioner | \$18,575 | , , | - |
| 51215-29001- Local Agency Formation Comm | \$11,465 | \$10,945 | \$521 |
| 20200-31002- TLMA Administrative Services | \$20,267 | \$1,300 | \$18,966 |
| 20250-31101- Building & Safety | \$264 | \$35 | \$229 |
| 31201- Planning | \$49,893 | \$42,602 | \$7,291 |
| 20000-31301- Transportation | \$24,775 | \$24,775 | - |
| 31302- Surveyor | \$2,287 | \$2,287 | - |
| 20000-31305- Transportation Const Projects | \$22,930 | \$18,366 | \$4,564 |
| 22650-31308- TLMA ALUC | \$4,397 | \$4,397 | - |
| 31401- Code Enforcement | \$327,784 | \$186,596 | \$141,188 |
| 41002- RUHS- Behavioral Health Treatment | \$48 | \$48 | - |
| 41004- MH Administration | \$874,480 | \$874,480 | - |
| 41005- Mental Health Substance Abuse | \$3,164 | \$3,164 | - |
| 42001- RUHS- Public Health | \$1,181 | \$1,181 | - |
| 42004- Environmental Health | \$3,043 | \$3,043 | - |
| 42006- Animal Control Services | \$20,190 | \$6,680 | \$13,510 |
| 40050-43001- RUHS - Medical Center | \$246,429 | \$241,360 | \$5,070 |
| 40200-45001- Department of Waste Resources | \$32,319 | \$25,458 | \$6,861 |
| 51001- DPSS Administration | \$1,306,490 | \$1,302,585 | \$3,905 |
| 21050-52001- Local Initiative Admin DCA | \$1,320 | \$1,320 | - |
| 21050-52002- DCA-Local Initiative Program | \$1,217 | \$1,217 | - |
| 21050-52003- DCA-Other Programs | \$141 | \$141 | - |



Date Printed: 7/1/2019

County Counsel Schedule 7.7

| , | | | |
|---|----------------|----------------------------|-----------------------------|
| Department | Total | Attorney Legal Services | Paralegal Legal Services |
| 21450-53001- Office of Aging-Title III | \$18,692 | \$18,530 | \$162 |
| 54001- Veterans Services | \$1,210 | \$1,210 | - |
| 47210-72003- EDA-Maintenance Services | \$359 | \$53 | \$306 |
| 47220-72004- EDA-Real Estate | \$70,109 | \$66,679 | \$3,431 |
| 72005- EDA-Project Management | \$2,389 | \$2,389 | - |
| 72008- EDA-Capital Projects | \$34,093 | \$26,741 | \$7,352 |
| 45520-74006- RCIT Communications Solutions | \$83,903 | \$78,047 | \$5,856 |
| 925002- CORAL-General Govt | \$5,481 | \$5,481 \$5,481 | |
| 25400-931104- Regnl Parks & Open-Space Dist | \$20,235 | \$18,658 | \$1,578 |
| 25800-938001- RCCFC - Agency | \$8,768 | \$8,768 | - |
| 15100-947200- Flood Cont Dist Admin | \$77,183 | \$68,345 | \$8,838 |
| 900101-915301- Various CSAs | \$7,657 | \$6,830 | \$827 |
| 00- All Other | \$62,790 | \$62,270 | \$521 |
| 2nd Alloc Remains | \$0 | - | \$0 |
| Totals | \$5,030,729 | \$4,608,637 | \$422,093 |
| Direct Billed | \$10,530,497 | \$10,305,678 | \$224,819 |
| Total Full Functional Cost | \$15,561,226 | \$14,914,315 | \$646,912 |
| Less Direct Billed | (\$10,530,497) | (\$10,305,678) | (\$224,819) |
| Less CSD Amounts | (\$301,627) | (\$291,184) | (\$10,443) |
| Total Receiving Department Allocation | \$4,729,102 | \$4,317,453 | \$411,650 |



Narrative

County of Riverside 2 CFR part 200

Date Printed: 7/1/2019

Human Resources Schedule 8.1

The Human Resources department provides services to all county departments and districts governed by the Board of Supervisors. The department provides services from recruitment through employee separation to an assigned group of departments through nine Human Resource Service Teams. In addition, some departments have staff fully dedicated to their service needs and reimburse costs related to these positions. Costs related to overall human resources services such as classification and compensation, benefits, employee and labor relations and employee assistance are allocated to departments based on the average number of full-time employees per department supported. The Human Resource Service Teams and cost centers are as follows:

- **HR General-** Allocates Human Resources General based on the number of FTE's by department countywide.
- **LOI Srvs Team-** Allocates Linking Opportunities through Innovation (LOI) Service Team costs based on average number of full-time employees per department supported.
- **Justice Srvs Team-** Allocates team costs based on average number of full-time employees per department supported.
- **Admin Srvs Team-** Allocates team costs based on average number of full-time employees per department supported.
- Social Services Srvs Allocates team costs based on average number of full-time employees per department Team- supported.
- Sheriff Coroner Srvs Allocates team costs based on average number of full-time employees per department Team- supported.
- **Health Services Srvs** Allocates team costs based on average number of full-time employees per department **Team-** supported.
- **Mental Health Srvs** Allocates team costs based on average number of full-time employees per department **Team-** supported.
- **RUHS Srvs Team-** Allocates Riverside University Health System (RUHS) Service Team costs based on average number of full-time employees per department supported.
 - HR Direct- Allocates Human Resources Direct cost directly to department funding per agreement.
 - Direct Bills HR- A function used to offset the direct bills for HR.



Date Printed: 7/1/2019

Human Resources Schedule 8.2

Revenue Reconciliation

| | | | | | General | |
|---------|---------------------------------------|--------------|-------------|---------------|-------------|--|
| Account | Account Description | Amount | Off the Top | Direct Billed | Government | Description |
| C/A | 572800 Intra-Miscellaneous | \$1,184,457 | - | - | \$1,184,457 | 572800 Intra-Miscellaneous |
| C/A | 572900 Intra-Personnel | \$12,715,957 | - | \$12,715,957 | - | 572900 Intra-Personnel |
| C/A | 573500 Intra-Training | \$132,595 | - | - | \$132,595 | 573500 Intra-Training |
| | Total for C/A | \$14,033,009 | | \$12,715,957 | \$1,317,052 | |
| REV | 774580 Fees Other Health | \$85,354 | - | - | \$85,354 | 774580 Fees Other Health |
| REV | 777030 Personnel Services | \$7,715,881 | - | \$6,794,048 | \$921,833 | 777030 Personnel Services |
| REV | 777040 Training | \$54,668 | - | - | \$54,668 | 777040 Training |
| REV | 777520 Reimbursement for Services | \$613,874 | - | - | \$613,874 | 777520 Reimbursement for Services |
| REV | 777780 Subpoena Fees | \$892 | - | - | \$892 | 777780 Subpoena Fees |
| REV | 778230 Interfnd - Personnel Serivce | \$1,146,797 | - | \$1,146,797 | - | 778230 Interfnd - Personnel Serivce |
| REV | 778280 Interfnd - Reimb for Service | \$22,625 | - | - | \$22,625 | 778280 Interfnd - Reimb for Service |
| REV | 778340 Interfnd - Training | \$19,820 | - | - | \$19,820 | 778340 Interfnd - Training |
| REV | 781220 Contr. & Donations | \$968,191 | - | - | \$968,191 | 781220 Contr. & Donations |
| REV | 781360 Other Misc. Rev. | \$41,631 | - | - | \$41,631 | 781360 Other Misc. Rev. |
| REV | 781440 Witness Jury Fees - Employees | \$37 | - | - | \$37 | 781440 Witness Jury Fees - Employees |
| REV | 790600 Contr. from Other County Funds | \$235,000 | - | | \$235,000 | 790600 Contr. from Other County Funds |
| | Total for REV | \$10,904,770 | • | \$7,940,845 | \$2,963,925 | |

| \$24,937,779 | Total per Books | |
|----------------|-------------------------|--|
| (\$4,280,977) | Less General Government | |
| | Less Off the Top | |
| (\$20,656,802) | Less Direct Billed | |
| - | Difference | |



Date Printed: 7/1/2019

Human Resources Schedule 8.3

Labor Distribution Summary

| Staff Name Salary | General Admin | HR General | LOI Srvs Team | Justice Srvs Team | Admin Srvs Team | Social Services Srvs Team |
|--------------------------|---------------|------------|---------------|----------------------|--------------------|---------------------------------|
| Aaron Cyr \$75,1 | - 36 | \$75,186 | - | - | - | - |
| Adriana Molina \$17,7 | - 31 | - | - | - | - | - |
| Agnes Defever \$31,9 | - | \$31,994 | - | - | - | - |
| Alana Norton \$7,9 | | \$7,939 | - | - | - | - |
| Alisa Lynch \$93,9 | | - | - | - | - | - |
| Alisha Witt \$46,2 | - | \$46,253 | - | - | - | - |
| Allison Hull \$49,5 | - 20 | - | - | - | - | - |
| Amanda Duarte \$48,9 | - 75 | - | - | - | - | - |
| Amanda Pettey \$67,1 | | - | - | - | \$67,153 | - |
| Amanda Vasquez \$49,5 | | \$49,561 | - | - | - | - |
| Amaris Rodriguez \$35,7 | - 58 | - | - | - | - | - |
| Amy Keller \$39,3 | 71 - | - | - | - | - | - |
| Amy Onopas \$127,2 | - 59 | - | - | - | - | - |
| Anabel Mulhern \$68,5 | | - | - | \$68,570 | - | - |
| Andrea Evans \$56,6 | - 50 | - | - | - | \$56,650 | - |
| Angela Levinson \$95,5 | | - | - | - | - | - |
| Angela Tavaglione \$38,2 | | \$38,261 | - | - | - | - |
| Angelica Bernabe \$87,5 | - | - | - | \$87,524 | - | - |
| Anita Pacheco \$64,8 | - | - | - | - | - | - |
| Anna Juszczak \$72,4 | 71 - | - | - | - | - | - |
| Anne Patten \$81,4 | 52 - | \$81,452 | - | - | - | - |
| April Arias \$48,3 | - 47 | - | - | - | - | - |
| Ashley Gomez \$47,4 | - 27 | \$47,427 | - | - | - | - |
| Ashley Siegfried \$81,7 | - 14 | - | - | - | - | - |
| Ashley Voegele \$45,6 | - | - | - | - | - | - |
| Beatris Ordaz \$69,2 | - 18 | - | - | \$69,248 | - | - |

Date Printed: 7/1/2019

Human Resources Schedule 8.3

Labor Distribution Summary

| Staff Name Salary | General Admin | HR General | LOI Srvs Team | Justice Srvs Team | Admin Srvs Team | Social Services Srvs Team |
|----------------------------|-------------------|------------|---------------|----------------------|--------------------|---------------------------------|
| Beatriz Logan \$52, | ⁷ 49 - | - | - | - | | |
| Bedan Kamau \$104, | - 324 | \$104,324 | - | - | | |
| Betty Foldenauer \$27, | 325 - | - | - | - | | |
| Blanca Zamora Guzman \$48, | - 799 | - | - | - | | |
| Brande Hune \$116, | - 002 | \$116,002 | - | - | | |
| Brandon Lee \$89, | 945 - | \$89,945 | - | - | | |
| Brenda Chavez \$37, | - 356 | \$37,356 | - | - | | |
| Brenda Davila \$70, | - 861 | - | - | \$70,861 | | |
| Brian Arcinas \$48, | - 145 | - | - | - | | |
| Brianna Daudert \$45, | - 451 | - | - | - | | |
| Brigitte Wright \$38, | | - | - | - | | |
| Brinton Schulte \$98, | - 136 | - | - | - | | |
| Brittany Cobb \$72, | - 216 | \$72,216 | - | - | | |
| Brittany Kendrick \$41, | - 167 | - | - | - | | |
| Brittney Mathis \$39, | | - | \$39,377 | - | | |
| Bryant Pantoja \$3, | ⁷ 83 - | \$3,783 | - | - | | |
| Cameron Hacker \$58, | 925 - | - | - | - | | \$58,925 |
| Carla Anderson \$56, | - 550 | - | - | - | | |
| Carly Obenberger \$88, | - 662 | - | - | - | | |
| Carmen Posey \$89, | - 502 | - | - | - | | |
| Carol-Ann Myers \$48, | - | - | - | - | | |
| Chris Hoogerwerf \$79, | - 883 | - | - | - | | |
| Christina Fabela \$53, | 709 - | - | - | - | | |
| Christine Orr \$11, | | \$11,949 | - | - | | |
| Clara Macias \$42, | - 967 | - | \$42,967 | - | | |
| Claudrina Suazo \$49, | - 080 | - | - | - | • | |

Date Printed: 7/1/2019

Human Resources Schedule 8.3

| Staff Name S | alary | General Admin | HR General | LOI Srvs Team | Justice Srvs Team | Admin Srvs Team | Social Services Srvs Team |
|--------------------|-----------|---------------|------------|---------------|----------------------|--------------------|---------------------------------|
| Cleopatra Valencia | \$31,194 | - | - | - | - | | \$31,194 |
| Colleen Tracy | \$80,390 | - | - | - | - | | - |
| Conrad Morris | \$64,380 | - | - | - | - | | - |
| Coral Quijada | \$96,497 | - | - | - | - | | - |
| Corina Laffond | \$81,262 | - | \$81,262 | - | - | | - |
| Cynthia Laurenson | \$107,953 | - | \$107,953 | - | - | | - |
| Cynthia Munoz | \$88,721 | - | - | - | - | | · - |
| Dajuan Sterling | \$56,478 | - | - | - | - | | · - |
| Dana Webb | \$124,358 | - | - | - | - | | - |
| Daniela Ruiz | \$34,277 | - | - | - | - | | - |
| Danielle Martinez | \$43,475 | - | \$43,475 | - | - | | - |
| David Paharik | \$23,157 | - | \$23,157 | - | - | | · - |
| David Williams | \$79,087 | - | - | \$79,087 | - | | - |
| Deborah Santos | \$50,883 | - | - | - | - | | · - |
| Delia Lott | \$40,117 | - | - | - | - | | · - |
| Denise Walker | \$143,764 | - | \$143,764 | - | - | | · - |
| Diana Gomez | \$33,080 | - | - | \$33,080 | - | | · - |
| Donald Bradburn | \$75,590 | - | - | - | - | | · - |
| Ebelyn Skinner | \$91,892 | - | - | - | - | | · - |
| Eileen Vazquez | \$34,915 | - | - | - | - | | - |
| Elizabeth Jonas | \$124,358 | - | - | - | \$124,358 | | - |
| Eric Castro | \$50,921 | - | - | - | - | \$50,921 | - |
| Erik Collier | \$117,627 | - | - | - | - | \$117,627 | - |
| Esther Jones | \$7,601 | - | - | - | - | | |
| Felicitas Poole | \$102,058 | - | - | - | - | | |
| Gabino Gomez-Canul | \$54,650 | - | \$54,650 | - | - | | - |

Date Printed: 7/1/2019

Human Resources Schedule 8.3

| Staff Name | Salary | General Admin | HR General | LOI Srvs Team | Justice Srvs Team | Admin Srvs Team | Social Services Srvs Team |
|-----------------------|-----------|---------------|------------|---------------|----------------------|--------------------|---------------------------------|
| Gary Soldan | \$56,987 | - | \$56,987 | - | - | - | - |
| Gloria Castaneda | \$102,137 | - | - | - | - | \$102,137 | - |
| Guadalupe Lara | \$10,589 | - | - | - | - | - | - |
| Guadalupe Suazo | \$16,325 | - | \$16,325 | - | - | - | - |
| Gwendolyn Logans | \$48,791 | - | - | - | - | - | - |
| Harold Jones | \$82,549 | - | - | - | - | - | - |
| Heidi Tavaglione | \$41,890 | - | \$41,890 | - | - | - | - |
| Hermelinda Nicolas | \$47,991 | - | - | - | - | - | - |
| Irene Martinez | \$52,018 | - | - | - | - | - | - |
| Isabel Angulo | \$51,459 | - | \$51,459 | - | - | - | - |
| Jamie Miller | \$45,400 | - | - | - | - | - | - |
| Jamie Wickam | \$119,387 | - | - | - | - | - | - |
| Jammie Smith | \$44,331 | - | - | - | - | - | - |
| Jennifer Fuller | \$171,416 | - | \$171,416 | - | - | - | - |
| Jennifer Harper | \$47,182 | - | - | - | - | - | - |
| Jennifer Sosa | \$98,436 | - | - | - | - | - | \$98,436 |
| Jennifer Soto | \$92,792 | - | \$92,792 | - | - | - | - |
| Jeremy Holforty | \$88,694 | - | - | - | - | - | - |
| Jessica Urban | \$83,561 | - | - | - | - | - | - |
| Jillaine Eastman | \$45,508 | - | - | - | - | - | - |
| Jody Frey | \$48,429 | - | - | - | - | - | - |
| Joel Theodore Legaspi | \$68,675 | - | \$68,675 | - | - | - | - |
| Johanna Sandoval | \$37,371 | - | \$37,371 | - | - | - | - |
| Johanne Michel | \$113,758 | - | \$113,758 | - | - | - | - |
| John Horspool | \$100,684 | - | - | - | - | - | - |
| John Mooney | \$8,048 | - | \$8,048 | - | - | - | - |

Date Printed: 7/1/2019

Human Resources Schedule 8.3

| Labor Distribution Summary | | | | | | | Social |
|----------------------------|-----------|---------------|------------|---------------|----------------------|--------------------|-----------------------|
| Staff Name | Salary | General Admin | HR General | LOI Srvs Team | Justice Srvs Team | Admin Srvs Team | Services Srvs Team |
| Kareem Gongora | \$87,177 | | \$87,177 | - | - | | |
| Karla Medrano | \$62,356 | - | - | _ | - | \$62,356 | - |
| Kathy Byrd | \$129,141 | - | - | - | - | - | \$129,141 |
| Katovia Reeves | \$71,708 | - | - | - | - | - | - |
| Kayleigh Boyd | \$1,749 | - | - | - | - | - | - |
| Kelly Campbell | \$80,810 | - | \$80,810 | - | - | - | - |
| Kevin Cobb | \$82,468 | - | - | - | - | \$82,468 | - |
| Kevin Cooney | \$95,517 | - | - | - | - | - | - |
| Kevin Richard | \$55,062 | - | - | - | - | - | - |
| Kimberly Darby | \$40,658 | - | \$40,658 | - | - | - | - |
| Kimette Hillary | \$49,865 | - | - | - | - | - | - |
| Kira Williams | \$31,489 | - | - | - | - | - | - |
| Kori Cruz | \$51,251 | - | \$51,251 | - | - | - | - |
| Kristine Gutierrez | \$87,451 | - | - | - | - | - | - |
| Laura Chamberlain | \$69,467 | - | - | - | - | - | - |
| Laura Sanchez | \$2,179 | - | - | - | - | - | \$2,179 |
| Lauren Cummings | \$80,716 | - | \$80,716 | - | - | - | - |
| LaVon Morris | \$117,511 | - | - | - | - | - | - |
| Leonard Wittrock | \$104,557 | - | - | - | - | - | - |
| Letisia Jimenez | \$52,250 | - | - | - | - | - | - |
| Lilia Calibara | \$232 | - | - | - | - | - | - |
| Lisa Webbs | \$108,429 | - | - | - | - | - | - |
| Lisette Jimenez | \$45,652 | - | - | - | - | - | - |
| Lori Rosas | \$48,033 | - | - | - | - | - | - |
| Lorie Helmers | \$8,200 | - | - | - | - | - | - |
| Lucinda Meulenberg | \$73,945 | - | - | - | - | - | - |

Date Printed: 7/1/2019

Human Resources Schedule 8.3

| Staff Name | Salary | General Admin | HR General | LOI Srvs Team | Justice Srvs Team | Admin Srvs Team | Social Services Srvs Team |
|---------------------|-----------|---------------|------------|---------------|----------------------|--------------------|---------------------------------|
| Maha Hammoud | \$76,233 | - | \$76,233 | - | - | • | |
| Maneeya Pinyavatana | \$100,684 | - | - | - | - | • | |
| Maria Torres | \$148,423 | - | \$148,423 | - | - | • | |
| Mariela Aguilar | \$50,216 | - | - | - | - | • | |
| Marielena Sandoval | \$57,536 | - | - | - | - | • | |
| Marina Norton | \$11,715 | - | - | - | - | | |
| Marisela Campos | \$56,650 | - | - | - | - | | |
| Marlene Gonzales | \$51,070 | - | - | - | - | | - |
| Melissa Stuckey | \$43,109 | - | - | - | - | | |
| Michael Coringrato | \$97,635 | - | - | - | \$97,635 | | |
| Michael Simpson | \$128,086 | - | - | - | - | | |
| Michael Stock | \$294,504 | - | \$294,504 | - | - | | |
| Michael Wilson | \$27,622 | - | - | - | - | | |
| Monica Bettencourt | \$82,733 | - | - | \$82,733 | - | | |
| Monika Kirkland | \$44,494 | - | \$44,494 | - | - | | |
| Nadia Flores | \$35,656 | - | \$35,656 | - | - | | |
| Naomi Marin | \$101,405 | - | - | - | - | | |
| Natalie Hagen | \$53,157 | - | - | - | \$53,157 | | |
| Nereida Medrano | \$18,983 | - | \$18,983 | - | - | | |
| Noraida Curren | \$100,684 | - | - | - | - | | \$100,684 |
| Noreen Somontan | \$97,861 | - | - | \$97,861 | - | | |
| Omar Muhammad | \$52,577 | - | \$52,577 | - | - | | |
| Petra Del Real | \$62,705 | - | - | - | - | | |
| Pia Arceo | \$83,933 | - | - | \$83,933 | - | | |
| Qiana Ridley | \$80,904 | - | - | - | - | | |
| Rachel Reeder | \$56,612 | - | - | - | - | | |

Date Printed: 7/1/2019

Human Resources Schedule 8.3

| Staff Name Salary | General Admin | HR General | LOI Srvs Team | Justice Srvs Team | Admin Srvs Team | Social Services Srvs Team |
|--------------------------------|---------------|------------|---------------|----------------------|--------------------|---------------------------------|
| Rachell Anderson \$31,9 | 35 - | - | | - | | |
| Raquel Ceniceros \$37,4 | - 01 | - | - | - | | |
| Rebecca Chavez \$61,4 | - 47 | \$61,447 | - | - | | |
| Rebecca Marshall \$5 | 18 - | \$518 | - | - | | |
| Ricardo Gomez Valencia \$41,9 | - 23 | - | - | - | | |
| Robert Allspaw \$44,8 | - 18 | - | - | - | | |
| Robert Taylor III \$100,6 | - 84 | - | - | - | | |
| Robin Downs \$176,4 | - 24 | \$176,424 | - | - | | |
| Rosa Ayala \$49,3 | - 11 | - | - | - | | |
| Rosa Nuno \$90,5 | 75 - | - | - | - | | |
| Rosalia Morse \$56,7 | - 88 | - | - | - | | - \$56,788 |
| Rosalina Tamallo \$43,0 | 41 - | - | - | - | | |
| Rosalina Tamallo \$14,9 | 42 - | \$14,942 | - | - | | |
| Rose Rouille \$117,5 | - 11 | - | - | - | | |
| Ruth Dunham-Mendoza \$43,0 | - 46 | \$43,046 | - | - | | |
| Sergio Pena \$57,4 | 92 - | - | - | - | | |
| Shannon Mohr \$35,9 | - 80 | - | \$35,980 | - | | |
| Shelly Morales \$56,7 | - 59 | - | - | - | | |
| Sheryl Melendrez-Pullem \$46,8 | - 68 | - | - | - | | |
| Shondi Miller \$121,3 | 23 - | \$121,323 | - | - | | |
| Sihay Tran \$76,5 | - 39 | - | - | - | | - \$76,539 |
| Silvia Trammell \$56,3 | - 26 | - | \$56,326 | - | | |
| Sonia Moreno \$80,0 | 41 - | - | - | - | | |
| Stacey Beale \$151,8 | 95 - | \$151,895 | - | - | | |
| Starquetta Metoyer \$33,9 | - 44 | - | - | - | | |
| Stephanie Jones \$80,3 | 71 - | \$80,371 | - | - | | |

Date Printed: 7/1/2019

Human Resources Schedule 8.3

| Staff Name | Salary | General Admin | HR General | LOI Srvs Team | Justice Srvs Team | Admin Srvs Team | Social Services Srvs Team |
|-----------------------|--------------|---------------|-------------|---------------|----------------------|--------------------|---------------------------------|
| Stephen Hill | \$59,403 | | - | - | - | | |
| Tammy Hodge | \$56,650 | - | - | - | - | - | - |
| Tammy Johnson | \$57,368 | - | \$57,368 | - | - | - | - |
| Tammy Nester | \$52,840 | - | - | - | - | | - |
| Tanganyika Carlos | \$54,495 | - | \$54,495 | - | - | | - |
| Tania Leventakis | \$57,369 | - | - | - | - | | - |
| Terry Wade | \$104,557 | - | - | - | - | | - |
| Theresa Tijerina | \$79,747 | - | \$79,747 | - | - | - | - |
| Tracy Felton | \$31,282 | - | \$31,282 | - | - | - | - |
| Valerie Roque | \$56,789 | - | - | - | - | - | - |
| Veronica Arnold | \$90,130 | - | - | - | - | - | - |
| Veronica Garcia | \$56,650 | - | - | - | - | - | - |
| Veronica Pinkett-Veal | \$124,358 | - | - | - | - | - | - |
| Victor Soto-Marquez | \$83,701 | - | - | - | - | - | \$83,701 |
| Vivian Nunez | \$107,290 | - | \$107,290 | - | - | - | = |
| Wandra Gibson | \$54,037 | - | - | - | - | - | = |
| William Marin | \$81,815 | - | \$81,815 | - | - | - | = |
| Yaneth Fierros | \$80,261 | - | - | - | - | - | = |
| Yvette Marquez | \$56,650 | - | - | - | - | - | \$56,650 |
| Total | \$13,334,421 | - | \$4,000,075 | | \$571,353 | \$539,312 | |
| Total Percentage | 100.000% | 0.000% | 29.998% | 4.135% | 4.285% | 4.045% | 5.206% |

Date Printed: 7/1/2019

Human Resources Schedule 8.3

| Staff Name | Salary | Sheriff Coroner Srvs Team | Health Services Srvs Team | Mental Health Srvs Team | RUHS Srvs Team | HR Direct | Direct Bills HR |
|-------------------|-----------|---------------------------------|---------------------------------|----------------------------|-------------------|-----------|-----------------|
| Aaron Cyr | \$75,186 | - | - | - | - | - | - |
| Adriana Molina | \$17,781 | - | - | - | - | \$17,781 | - |
| Agnes Defever | \$31,994 | - | - | - | - | - | - |
| Alana Norton | \$7,939 | - | - | - | - | - | - |
| Alisa Lynch | \$93,903 | - | - | - | - | - | - |
| Alisha Witt | \$46,253 | - | - | - | - | - | - |
| Allison Hull | \$49,520 | - | - | - | - | \$49,520 | - |
| Amanda Duarte | \$48,975 | - | - | - | - | \$48,975 | - |
| Amanda Pettey | \$67,153 | - | - | - | - | - | - |
| Amanda Vasquez | \$49,561 | - | - | - | - | - | - |
| Amaris Rodriguez | \$35,758 | - | - | - | - | \$35,758 | - |
| Amy Keller | \$39,371 | - | - | - | - | \$39,371 | - |
| Amy Onopas | \$127,259 | - | - | - | - | - | - |
| Anabel Mulhern | \$68,570 | - | - | - | - | - | - |
| Andrea Evans | \$56,650 | - | - | - | - | - | - |
| Angela Levinson | \$95,517 | - | - | - | \$95,517 | - | - |
| Angela Tavaglione | \$38,261 | - | - | - | - | - | - |
| Angelica Bernabe | \$87,524 | - | - | - | - | - | - |
| Anita Pacheco | \$64,866 | - | - | - | - | \$64,866 | - |
| Anna Juszczak | \$72,471 | - | - | - | - | \$72,471 | - |
| Anne Patten | \$81,452 | - | - | - | - | - | - |
| April Arias | \$48,347 | - | - | - | - | \$48,347 | - |
| Ashley Gomez | \$47,427 | - | - | - | - | - | - |
| Ashley Siegfried | \$81,744 | - | - | _ | \$81,744 | - | - |
| Ashley Voegele | \$45,692 | - | - | \$45,692 | - | - | - |
| Beatris Ordaz | \$69,248 | - | - | _ | - | - | - |

Date Printed: 7/1/2019

Human Resources Schedule 8.3

| Staff Name | Salary | Sheriff Coroner Srvs Team | Health Services Srvs Team | Mental Health Srvs Team | RUHS Srvs Team | HR Direct | Direct Bills HR |
|----------------------|-----------|---------------------------------|---------------------------------|----------------------------|-------------------|-----------|-----------------|
| Beatriz Logan | \$52,749 | - | - | - | - | - | - |
| Bedan Kamau | \$104,324 | - | - | - | - | - | - |
| Betty Foldenauer | \$27,825 | - | - | - | - | - | - |
| Blanca Zamora Guzman | \$48,799 | \$48,799 | - | - | - | - | - |
| Brande Hune | \$116,002 | - | - | - | - | - | - |
| Brandon Lee | \$89,945 | - | - | - | - | - | - |
| Brenda Chavez | \$37,356 | - | - | - | - | - | - |
| Brenda Davila | \$70,861 | - | - | - | - | - | - |
| Brian Arcinas | \$48,445 | - | - | - | - | \$48,445 | - |
| Brianna Daudert | \$45,451 | - | - | - | - | \$45,451 | - |
| Brigitte Wright | \$38,874 | - | - | - | - | \$38,874 | - |
| Brinton Schulte | \$98,436 | - | - | - | - | \$98,436 | - |
| Brittany Cobb | \$72,216 | - | - | - | - | - | - |
| Brittany Kendrick | \$41,467 | - | - | - | - | \$41,467 | - |
| Brittney Mathis | \$39,377 | - | - | - | - | - | - |
| Bryant Pantoja | \$3,783 | - | - | - | - | - | - |
| Cameron Hacker | \$58,925 | - | - | - | - | - | - |
| Carla Anderson | \$56,650 | - | - | - | \$56,650 | - | - |
| Carly Obenberger | \$88,662 | - | - | - | \$88,662 | - | - |
| Carmen Posey | \$89,502 | - | \$89,502 | - | - | - | - |
| Carol-Ann Myers | \$48,915 | - | - | - | - | \$48,915 | - |
| Chris Hoogerwerf | \$79,383 | - | - | - | - | \$79,383 | - |
| Christina Fabela | \$53,709 | - | - | - | - | - | = |
| Christine Orr | \$11,949 | - | - | - | - | - | - |
| Clara Macias | \$42,967 | - | - | - | - | - | - |
| Claudrina Suazo | \$49,980 | - | - | - | - | - | - |

Date Printed: 7/1/2019

Human Resources Schedule 8.3

| Staff Name | Salary | Sheriff Coroner Srvs Team | Health Services Srvs Team | Mental Health Srvs Team | RUHS Srvs Team | HR Direct | Direct Bills HR |
|--------------------|-----------|---------------------------------|---------------------------------|----------------------------|-------------------|-----------|-----------------|
| Cleopatra Valencia | \$31,194 | - | - | - | - | - | - |
| Colleen Tracy | \$80,390 | - | - | - | - | \$80,390 | - |
| Conrad Morris | \$64,380 | - | - | - | - | \$64,380 | - |
| Coral Quijada | \$96,497 | \$96,497 | - | - | - | - | - |
| Corina Laffond | \$81,262 | - | - | - | - | - | - |
| Cynthia Laurenson | \$107,953 | - | - | - | - | - | - |
| Cynthia Munoz | \$88,721 | - | - | - | - | \$88,721 | - |
| Dajuan Sterling | \$56,478 | - | - | - | - | - | - |
| Dana Webb | \$124,358 | - | - | - | - | - | - |
| Daniela Ruiz | \$34,277 | - | - | - | - | \$34,277 | - |
| Danielle Martinez | \$43,475 | - | - | - | - | - | - |
| David Paharik | \$23,157 | - | - | - | - | - | - |
| David Williams | \$79,087 | - | - | - | - | - | - |
| Deborah Santos | \$50,883 | - | \$50,883 | - | - | - | - |
| Delia Lott | \$40,117 | - | - | - | - | \$40,117 | - |
| Denise Walker | \$143,764 | - | - | - | - | - | - |
| Diana Gomez | \$33,080 | - | - | - | - | - | - |
| Donald Bradburn | \$75,590 | - | - | - | \$75,590 | - | - |
| Ebelyn Skinner | \$91,892 | - | - | - | - | \$91,892 | - |
| Eileen Vazquez | \$34,915 | - | - | - | - | - | - |
| Elizabeth Jonas | \$124,358 | - | - | - | - | - | - |
| Eric Castro | \$50,921 | - | - | - | - | - | - |
| Erik Collier | \$117,627 | - | - | - | - | - | - |
| Esther Jones | \$7,601 | - | - | - | - | - | - |
| Felicitas Poole | \$102,058 | - | - | - | - | \$102,058 | - |
| Gabino Gomez-Canul | \$54,650 | - | - | - | - | - | - |

Date Printed: 7/1/2019

Human Resources Schedule 8.3

| Staff Name | Salary | Sheriff Coroner Srvs Team | Health Services Srvs Team | Mental Health Srvs Team | RUHS Srvs Team | HR Direct | Direct Bills HR |
|-----------------------|-----------|---------------------------------|---------------------------------|----------------------------|-------------------|-----------|-----------------|
| Gary Soldan | \$56,987 | - | - | - | - | - | - |
| Gloria Castaneda | \$102,137 | - | - | - | - | - | - |
| Guadalupe Lara | \$10,589 | - | - | - | - | - | - |
| Guadalupe Suazo | \$16,325 | - | - | - | - | - | - |
| Gwendolyn Logans | \$48,791 | - | \$48,791 | - | - | - | - |
| Harold Jones | \$82,549 | - | - | - | - | - | · - |
| Heidi Tavaglione | \$41,890 | - | - | - | - | - | · - |
| Hermelinda Nicolas | \$47,991 | - | - | - | - | \$47,991 | - |
| Irene Martinez | \$52,018 | - | - | - | - | \$52,018 | - |
| Isabel Angulo | \$51,459 | - | - | - | - | - | · - |
| Jamie Miller | \$45,400 | - | - | - | - | - | · - |
| Jamie Wickam | \$119,387 | \$119,387 | - | - | - | - | · - |
| Jammie Smith | \$44,331 | - | \$44,331 | - | - | - | · - |
| Jennifer Fuller | \$171,416 | - | - | - | - | - | · - |
| Jennifer Harper | \$47,182 | - | - | - | - | \$47,182 | = |
| Jennifer Sosa | \$98,436 | - | - | - | - | - | · - |
| Jennifer Soto | \$92,792 | - | - | - | - | - | · - |
| Jeremy Holforty | \$88,694 | - | - | - | - | \$88,694 | . <u>-</u> |
| Jessica Urban | \$83,561 | - | - | - | - | \$83,561 | - |
| Jillaine Eastman | \$45,508 | - | - | - | - | \$45,508 | - |
| Jody Frey | \$48,429 | \$48,429 | - | - | - | - | · - |
| Joel Theodore Legaspi | \$68,675 | - | - | - | - | - | · - |
| Johanna Sandoval | \$37,371 | - | - | - | - | - | - |
| Johanne Michel | \$113,758 | - | - | - | - | | |
| John Horspool | \$100,684 | - | - | - | - | | |
| John Mooney | \$8,048 | - | - | - | - | | |

Date Printed: 7/1/2019

Human Resources Schedule 8.3

| Staff Name | Salary | Sheriff Coroner Srvs Team | Health Services Srvs Team | Mental Health Srvs Team | RUHS Srvs Team | HR Direct | Direct Bills HR |
|--------------------|-----------|---------------------------------|---------------------------------|----------------------------|-------------------|-----------|-----------------|
| Kareem Gongora | \$87,177 | - | - | - | - | - | - |
| Karla Medrano | \$62,356 | - | - | - | - | - | - |
| Kathy Byrd | \$129,141 | - | - | - | - | - | - |
| Katovia Reeves | \$71,708 | - | \$71,708 | - | - | - | - |
| Kayleigh Boyd | \$1,749 | - | \$1,749 | - | - | - | - |
| Kelly Campbell | \$80,810 | - | - | - | - | - | - |
| Kevin Cobb | \$82,468 | - | - | - | - | - | - |
| Kevin Cooney | \$95,517 | - | - | - | - | \$95,517 | - |
| Kevin Richard | \$55,062 | \$55,062 | - | - | - | - | - |
| Kimberly Darby | \$40,658 | - | - | - | - | - | - |
| Kimette Hillary | \$49,865 | - | - | - | \$49,865 | - | - |
| Kira Williams | \$31,489 | - | - | - | - | \$31,489 | - |
| Kori Cruz | \$51,251 | - | - | - | - | - | - |
| Kristine Gutierrez | \$87,451 | - | - | - | - | \$87,451 | - |
| Laura Chamberlain | \$69,467 | - | - | - | - | \$69,467 | - |
| Laura Sanchez | \$2,179 | - | - | - | - | - | - |
| Lauren Cummings | \$80,716 | - | - | - | - | - | - |
| LaVon Morris | \$117,511 | - | - | \$117,511 | - | - | - |
| Leonard Wittrock | \$104,557 | - | - | - | - | - | - |
| Letisia Jimenez | \$52,250 | \$52,250 | - | - | - | - | - |
| Lilia Calibara | \$232 | - | - | - | - | \$232 | - |
| Lisa Webbs | \$108,429 | - | - | - | - | \$108,429 | - |
| Lisette Jimenez | \$45,652 | - | - | - | \$45,652 | - | - |
| Lori Rosas | \$48,033 | - | - | - | - | \$48,033 | - |
| Lorie Helmers | \$8,200 | - | - | \$8,200 | - | - | - |
| Lucinda Meulenberg | \$73,945 | - | - | - | - | \$73,945 | - |
| | | | | | | | |

Date Printed: 7/1/2019

Human Resources Schedule 8.3

| Staff Name | Salary | Sheriff Coroner Srvs Team | Health Services Srvs Team | Mental Health Srvs Team | RUHS Srvs Team | HR Direct | Direct Bills HR |
|---------------------|-----------|---------------------------------|---------------------------------|----------------------------|-------------------|-----------|-----------------|
| Maha Hammoud | \$76,233 | - | - | - | - | - | - |
| Maneeya Pinyavatana | \$100,684 | - | - | - | - | \$100,684 | - |
| Maria Torres | \$148,423 | - | - | - | - | - | - |
| Mariela Aguilar | \$50,216 | - | - | - | \$50,216 | - | - |
| Marielena Sandoval | \$57,536 | \$57,536 | - | - | - | - | - |
| Marina Norton | \$11,715 | - | - | - | \$11,715 | - | - |
| Marisela Campos | \$56,650 | - | - | - | \$56,650 | - | - |
| Marlene Gonzales | \$51,070 | - | - | - | - | - | - |
| Melissa Stuckey | \$43,109 | - | - | - | - | \$43,109 | - |
| Michael Coringrato | \$97,635 | - | - | - | - | - | - |
| Michael Simpson | \$128,086 | - | - | - | - | \$128,086 | - |
| Michael Stock | \$294,504 | - | - | - | - | - | - |
| Michael Wilson | \$27,622 | - | - | - | - | - | - |
| Monica Bettencourt | \$82,733 | - | - | - | - | - | - |
| Monika Kirkland | \$44,494 | - | - | - | - | - | - |
| Nadia Flores | \$35,656 | - | - | - | - | - | - |
| Naomi Marin | \$101,405 | - | \$101,405 | - | - | - | - |
| Natalie Hagen | \$53,157 | - | - | - | - | - | - |
| Nereida Medrano | \$18,983 | - | - | - | - | - | - |
| Noraida Curren | \$100,684 | - | - | - | - | - | - |
| Noreen Somontan | \$97,861 | - | - | - | - | - | - |
| Omar Muhammad | \$52,577 | - | - | - | - | - | - |
| Petra Del Real | \$62,705 | - | - | - | - | \$62,705 | - |
| Pia Arceo | \$83,933 | - | - | - | - | - | - |
| Qiana Ridley | \$80,904 | - | - | - | \$80,904 | - | - |
| Rachel Reeder | \$56,612 | - | - | - | - | \$56,612 | - |

Date Printed: 7/1/2019

Human Resources Schedule 8.3

| Staff Name | Salary | Sheriff Coroner Srvs Team | Health Services Srvs Team | Mental Health Srvs Team | RUHS Srvs Team | HR Direct | Direct Bills HR |
|-------------------------|-----------|---------------------------------|---------------------------------|----------------------------|-------------------|-----------|-----------------|
| Rachell Anderson | \$31,935 | \$31,935 | - | - | - | - | - |
| Raquel Ceniceros | \$37,401 | - | - | - | - | \$37,401 | - |
| Rebecca Chavez | \$61,447 | - | - | - | - | - | - |
| Rebecca Marshall | \$518 | - | - | - | - | - | - |
| Ricardo Gomez Valencia | \$41,923 | - | - | - | - | \$41,923 | - |
| Robert Allspaw | \$44,818 | - | - | - | - | \$44,818 | - |
| Robert Taylor III | \$100,684 | - | - | - | - | \$100,684 | - |
| Robin Downs | \$176,424 | - | - | - | - | - | - |
| Rosa Ayala | \$49,311 | - | \$49,311 | - | - | - | - |
| Rosa Nuno | \$90,575 | - | - | - | - | - | - |
| Rosalia Morse | \$56,788 | - | - | - | - | - | - |
| Rosalina Tamallo | \$43,041 | - | - | - | - | - | - |
| Rosalina Tamallo | \$14,942 | - | - | - | - | - | - |
| Rose Rouille | \$117,511 | - | - | - | \$117,511 | - | - |
| Ruth Dunham-Mendoza | \$43,046 | - | - | - | - | - | - |
| Sergio Pena | \$57,492 | - | - | - | - | \$57,492 | - |
| Shannon Mohr | \$35,980 | - | - | - | - | - | - |
| Shelly Morales | \$56,759 | - | - | - | - | - | - |
| Sheryl Melendrez-Pullem | \$46,868 | - | - | - | - | \$46,868 | - |
| Shondi Miller | \$121,323 | - | - | - | - | - | - |
| Sihay Tran | \$76,539 | - | - | - | - | - | - |
| Silvia Trammell | \$56,326 | - | - | - | - | - | - |
| Sonia Moreno | \$80,041 | - | - | - | - | - | - |
| Stacey Beale | \$151,895 | - | - | - | - | - | - |
| Starquetta Metoyer | \$33,944 | - | - | - | \$33,944 | - | - |
| Stephanie Jones | \$80,371 | - | - | - | - | - | - |

Date Printed: 7/1/2019

Human Resources Schedule 8.3

| Staff Name | Salary | Sheriff Coroner Srvs Team | Health Services Srvs Team | Mental Health Srvs Team | RUHS Srvs Team | HR Direct | Direct Bills HR |
|-------------------------|--------------------------|---------------------------------|---------------------------------|----------------------------|---------------------|------------------------|-----------------|
| Stephen Hill | \$59,403 | \$59,403 | - | - | - | - | - |
| Tammy Hodge | \$56,650 | - | - | - | - | \$56,650 | - |
| Tammy Johnson | \$57,368 | - | - | - | - | - | - |
| Tammy Nester | \$52,840 | - | - | - | - | \$52,840 | - |
| Tanganyika Carlos | \$54,495 | - | - | - | - | - | - |
| Tania Leventakis | \$57,369 | - | - | - | - | \$57,369 | - |
| Terry Wade | \$104,557 | - | - | - | - | \$104,557 | - |
| Theresa Tijerina | \$79,747 | - | - | - | - | - | - |
| Tracy Felton | \$31,282 | - | - | - | - | - | - |
| Valerie Roque | \$56,789 | - | - | - | - | - | - |
| Veronica Arnold | \$90,130 | - | - | - | - | \$90,130 | - |
| Veronica Garcia | \$56,650 | - | - | - | \$56,650 | - | - |
| Veronica Pinkett-Veal | \$124,358 | - | \$124,358 | - | - | - | - |
| Victor Soto-Marquez | \$83,701 | - | - | - | - | - | - |
| Vivian Nunez | \$107,290 | - | - | - | - | - | - |
| Wandra Gibson | \$54,037 | - | - | - | - | - | - |
| William Marin | \$81,815 | - | - | - | - | - | - |
| Yaneth Fierros | \$80,261 | - | - | - | \$80,261 | - | - |
| Yvette Marquez | \$56,650 | - | - | - | - | - | - |
| Total Total Percentage | \$13,334,421 100.000% | \$569,298 4.269% | \$582,038 4.365% | \$171,403 1.285% | \$981,531 7.361% | \$3,241,340 24.308% | 0.000% |



Date Printed: 7/1/2019

Human Resources Schedule 8.3

| • | | | |
|-------------------|-----------|----------------|--------------|
| | | Benefit/Retire | |
| Staff Name | Salary | ment Fees | CGE Training |
| Aaron Cyr | \$75,186 | - | - |
| Adriana Molina | \$17,781 | - | - |
| Agnes Defever | \$31,994 | - | - |
| Alana Norton | \$7,939 | - | - |
| Alisa Lynch | \$93,903 | \$93,903 | - |
| Alisha Witt | \$46,253 | - | - |
| Allison Hull | \$49,520 | - | - |
| Amanda Duarte | \$48,975 | - | - |
| Amanda Pettey | \$67,153 | - | - |
| Amanda Vasquez | \$49,561 | - | - |
| Amaris Rodriguez | \$35,758 | - | - |
| Amy Keller | \$39,371 | - | - |
| Amy Onopas | \$127,259 | \$127,259 | - |
| Anabel Mulhern | \$68,570 | - | - |
| Andrea Evans | \$56,650 | - | - |
| Angela Levinson | \$95,517 | - | - |
| Angela Tavaglione | \$38,261 | - | - |
| Angelica Bernabe | \$87,524 | - | - |
| Anita Pacheco | \$64,866 | - | - |
| Anna Juszczak | \$72,471 | - | - |
| Anne Patten | \$81,452 | - | - |
| April Arias | \$48,347 | - | - |
| Ashley Gomez | \$47,427 | - | - |
| Ashley Siegfried | \$81,744 | - | - |
| Ashley Voegele | \$45,692 | - | - |
| Beatris Ordaz | \$69,248 | - | - |

Date Printed: 7/1/2019

Human Resources Schedule 8.3

| | | Benefit/Retire | |
|----------------------|-----------|----------------|--------------|
| Staff Name | Salary | ment Fees | CGE Training |
| Beatriz Logan | \$52,749 | \$52,749 | = |
| Bedan Kamau | \$104,324 | - | - |
| Betty Foldenauer | \$27,825 | \$27,825 | - |
| Blanca Zamora Guzman | \$48,799 | - | - |
| Brande Hune | \$116,002 | - | - |
| Brandon Lee | \$89,945 | - | - |
| Brenda Chavez | \$37,356 | - | - |
| Brenda Davila | \$70,861 | - | - |
| Brian Arcinas | \$48,445 | - | - |
| Brianna Daudert | \$45,451 | - | - |
| Brigitte Wright | \$38,874 | - | - |
| Brinton Schulte | \$98,436 | - | - |
| Brittany Cobb | \$72,216 | - | - |
| Brittany Kendrick | \$41,467 | - | - |
| Brittney Mathis | \$39,377 | - | - |
| Bryant Pantoja | \$3,783 | - | - |
| Cameron Hacker | \$58,925 | - | - |
| Carla Anderson | \$56,650 | - | - |
| Carly Obenberger | \$88,662 | - | - |
| Carmen Posey | \$89,502 | - | - |
| Carol-Ann Myers | \$48,915 | - | - |
| Chris Hoogerwerf | \$79,383 | - | - |
| Christina Fabela | \$53,709 | \$53,709 | - |
| Christine Orr | \$11,949 | - | - |
| Clara Macias | \$42,967 | - | - |
| Claudrina Suazo | \$49,980 | \$49,980 | - |

Date Printed: 7/1/2019

Human Resources Schedule 8.3

| , | İ | | |
|--------------------|-----------|----------------|--------------|
| | | Benefit/Retire | |
| Staff Name | Salary | ment Fees | CGE Training |
| Cleopatra Valencia | \$31,194 | - | - |
| Colleen Tracy | \$80,390 | - | - |
| Conrad Morris | \$64,380 | - | - |
| Coral Quijada | \$96,497 | - | - |
| Corina Laffond | \$81,262 | - | - |
| Cynthia Laurenson | \$107,953 | - | - |
| Cynthia Munoz | \$88,721 | - | - |
| Dajuan Sterling | \$56,478 | \$56,478 | - |
| Dana Webb | \$124,358 | \$124,358 | - |
| Daniela Ruiz | \$34,277 | - | - |
| Danielle Martinez | \$43,475 | - | - |
| David Paharik | \$23,157 | - | - |
| David Williams | \$79,087 | - | - |
| Deborah Santos | \$50,883 | - | - |
| Delia Lott | \$40,117 | - | - |
| Denise Walker | \$143,764 | - | - |
| Diana Gomez | \$33,080 | - | - |
| Donald Bradburn | \$75,590 | - | - |
| Ebelyn Skinner | \$91,892 | - | - |
| Eileen Vazquez | \$34,915 | \$34,915 | - |
| Elizabeth Jonas | \$124,358 | - | - |
| Eric Castro | \$50,921 | - | - |
| Erik Collier | \$117,627 | - | - |
| Esther Jones | \$7,601 | \$7,601 | - |
| Felicitas Poole | \$102,058 | - | - |
| Gabino Gomez-Canul | \$54,650 | - | - |

Date Printed: 7/1/2019

Human Resources Schedule 8.3

| , | | 1 | |
|-----------------------|-----------|----------------|--------------|
| | | Benefit/Retire | |
| Staff Name | Salary | ment Fees | CGE Training |
| Gary Soldan | \$56,987 | - | - |
| Gloria Castaneda | \$102,137 | - | - |
| Guadalupe Lara | \$10,589 | \$10,589 | - |
| Guadalupe Suazo | \$16,325 | - | - |
| Gwendolyn Logans | \$48,791 | - | - |
| Harold Jones | \$82,549 | \$82,549 | - |
| Heidi Tavaglione | \$41,890 | - | - |
| Hermelinda Nicolas | \$47,991 | - | - |
| Irene Martinez | \$52,018 | - | - |
| Isabel Angulo | \$51,459 | - | - |
| Jamie Miller | \$45,400 | \$45,400 | - |
| Jamie Wickam | \$119,387 | - | - |
| Jammie Smith | \$44,331 | - | - |
| Jennifer Fuller | \$171,416 | - | - |
| Jennifer Harper | \$47,182 | - | - |
| Jennifer Sosa | \$98,436 | - | - |
| Jennifer Soto | \$92,792 | - | - |
| Jeremy Holforty | \$88,694 | - | - |
| Jessica Urban | \$83,561 | - | - |
| Jillaine Eastman | \$45,508 | - | - |
| Jody Frey | \$48,429 | - | - |
| Joel Theodore Legaspi | \$68,675 | - | - |
| Johanna Sandoval | \$37,371 | - | - |
| Johanne Michel | \$113,758 | - | - |
| John Horspool | \$100,684 | - | \$100,684 |
| John Mooney | \$8,048 | - | - |



Date Printed: 7/1/2019

Human Resources Schedule 8.3

| | | Benefit/Retire | |
|--------------------|-----------|----------------|--------------|
| Staff Name | Salary | ment Fees | CGE Training |
| Kareem Gongora | \$87,177 | - | = |
| Karla Medrano | \$62,356 | - | - |
| Kathy Byrd | \$129,141 | - | - |
| Katovia Reeves | \$71,708 | - | - |
| Kayleigh Boyd | \$1,749 | - | - |
| Kelly Campbell | \$80,810 | - | - |
| Kevin Cobb | \$82,468 | - | - |
| Kevin Cooney | \$95,517 | - | - |
| Kevin Richard | \$55,062 | - | - |
| Kimberly Darby | \$40,658 | - | - |
| Kimette Hillary | \$49,865 | - | - |
| Kira Williams | \$31,489 | - | - |
| Kori Cruz | \$51,251 | - | - |
| Kristine Gutierrez | \$87,451 | - | - |
| Laura Chamberlain | \$69,467 | - | - |
| Laura Sanchez | \$2,179 | - | - |
| Lauren Cummings | \$80,716 | - | - |
| LaVon Morris | \$117,511 | - | - |
| Leonard Wittrock | \$104,557 | - | \$104,557 |
| Letisia Jimenez | \$52,250 | - | - |
| Lilia Calibara | \$232 | - | - |
| Lisa Webbs | \$108,429 | - | - |
| Lisette Jimenez | \$45,652 | - | - |
| Lori Rosas | \$48,033 | - | - |
| Lorie Helmers | \$8,200 | - | - |
| Lucinda Meulenberg | \$73,945 | - | - |

Date Printed: 7/1/2019

Human Resources Schedule 8.3

| • | | | |
|---------------------|-----------|----------------|--------------|
| | | Benefit/Retire | |
| Staff Name | Salary | ment Fees | CGE Training |
| Maha Hammoud | \$76,233 | - | - |
| Maneeya Pinyavatana | \$100,684 | - | - |
| Maria Torres | \$148,423 | - | - |
| Mariela Aguilar | \$50,216 | - | - |
| Marielena Sandoval | \$57,536 | - | - |
| Marina Norton | \$11,715 | - | - |
| Marisela Campos | \$56,650 | - | - |
| Marlene Gonzales | \$51,070 | \$51,070 | - |
| Melissa Stuckey | \$43,109 | - | - |
| Michael Coringrato | \$97,635 | - | - |
| Michael Simpson | \$128,086 | - | - |
| Michael Stock | \$294,504 | - | - |
| Michael Wilson | \$27,622 | \$27,622 | - |
| Monica Bettencourt | \$82,733 | - | - |
| Monika Kirkland | \$44,494 | - | - |
| Nadia Flores | \$35,656 | - | - |
| Naomi Marin | \$101,405 | - | - |
| Natalie Hagen | \$53,157 | - | - |
| Nereida Medrano | \$18,983 | - | - |
| Noraida Curren | \$100,684 | - | - |
| Noreen Somontan | \$97,861 | - | - |
| Omar Muhammad | \$52,577 | - | - |
| Petra Del Real | \$62,705 | - | - |
| Pia Arceo | \$83,933 | - | - |
| Qiana Ridley | \$80,904 | - | - |
| Rachel Reeder | \$56,612 | - | - |

Date Printed: 7/1/2019

Human Resources Schedule 8.3

| · | | | |
|-------------------------|-----------|----------------|--------------|
| | | Benefit/Retire | |
| Staff Name | Salary | ment Fees | CGE Training |
| Rachell Anderson | \$31,935 | - | - |
| Raquel Ceniceros | \$37,401 | - | - |
| Rebecca Chavez | \$61,447 | - | - |
| Rebecca Marshall | \$518 | - | - |
| Ricardo Gomez Valencia | \$41,923 | - | - |
| Robert Allspaw | \$44,818 | - | - |
| Robert Taylor III | \$100,684 | - | - |
| Robin Downs | \$176,424 | - | - |
| Rosa Ayala | \$49,311 | - | - |
| Rosa Nuno | \$90,575 | \$90,575 | - |
| Rosalia Morse | \$56,788 | - | - |
| Rosalina Tamallo | \$43,041 | \$43,041 | - |
| Rosalina Tamallo | \$14,942 | - | - |
| Rose Rouille | \$117,511 | - | - |
| Ruth Dunham-Mendoza | \$43,046 | - | - |
| Sergio Pena | \$57,492 | - | - |
| Shannon Mohr | \$35,980 | - | - |
| Shelly Morales | \$56,759 | \$56,759 | - |
| Sheryl Melendrez-Pullem | \$46,868 | - | - |
| Shondi Miller | \$121,323 | - | - |
| Sihay Tran | \$76,539 | - | - |
| Silvia Trammell | \$56,326 | - | - |
| Sonia Moreno | \$80,041 | \$80,041 | - |
| Stacey Beale | \$151,895 | - | - |
| Starquetta Metoyer | \$33,944 | - | - |
| Stephanie Jones | \$80,371 | - | - |

Date Printed: 7/1/2019

Human Resources Schedule 8.3

| • | | | |
|-----------------------|--------------|----------------|--------------|
| | | Benefit/Retire | |
| Staff Name | Salary | ment Fees | CGE Training |
| Stephen Hill | \$59,403 | - | - |
| Tammy Hodge | \$56,650 | - | - |
| Tammy Johnson | \$57,368 | - | - |
| Tammy Nester | \$52,840 | - | - |
| Tanganyika Carlos | \$54,495 | - | - |
| Tania Leventakis | \$57,369 | - | - |
| Terry Wade | \$104,557 | - | - |
| Theresa Tijerina | \$79,747 | - | - |
| Tracy Felton | \$31,282 | - | - |
| Valerie Roque | \$56,789 | \$56,789 | - |
| Veronica Arnold | \$90,130 | - | - |
| Veronica Garcia | \$56,650 | - | - |
| Veronica Pinkett-Veal | \$124,358 | - | - |
| Victor Soto-Marquez | \$83,701 | - | - |
| Vivian Nunez | \$107,290 | - | - |
| Wandra Gibson | \$54,037 | \$54,037 | - |
| William Marin | \$81,815 | - | - |
| Yaneth Fierros | \$80,261 | - | - |
| Yvette Marquez | \$56,650 | - | - |
| Total | \$13,334,421 | \$1,227,249 | \$205,241 |
| Total Percentage | 100.000% | 9.204% | 1.539% |



Date Printed: 7/1/2019

Human Resources Schedule 8.4

Schedule of costs to be allocated

| | | Amount | General & Admin | HR General | LOI Srvs Team | Justice Srvs Team | Admin Srvs Team | Social Services Srvs Team |
|-------------------------------------|---------|----------------|--------------------|-------------|---------------|----------------------|--------------------|---------------------------------|
| | Total % | • | 0.000% | 29.998% | 4.135% | 4.285% | 4.045% | 5.206% |
| Wages and Benefits Salaries | | \$13,364,243 | - | \$4,009,021 | \$552,577 | \$572,631 | \$540,518 | \$695,790 |
| Benefits | | \$5,781,516 | - | \$1,734,346 | \$239,051 | \$247,726 | \$233,834 | \$301,006 |
| Wages and Benefits Subtotal | - - | \$19,145,759 | - | \$5,743,367 | \$791,628 | \$820,357 | \$774,352 | \$996,796 |
| Service And Supplies | DIST | I | | | | | | |
| 525060 Medical Exam Physicals | DISA | \$3,087 | | | | | | |
| 525480 Arbitration Services | DISA | \$1,098,828 | | | | | | |
| 526410 Legally Required Notices | DISA | \$478 | | | | | | |
| 526420 Advertising | DISA | \$53,464 | | | | | | |
| 527860 Training Materials | PROP | \$513,915 | - | - | - | - | - | - |
| 528120 Board/Comm Exp | DISA | \$100 | | | | | | |
| Other Services & Supplies | SAL | \$4,768,367 | - | \$1,430,420 | \$197,160 | \$204,315 | \$192,857 | \$248,258 |
| 537080 Interfnd Exp Misc | SAL | \$3,964 | - | \$1,189 | \$164 | \$170 | \$160 | \$206 |
| 537260 Interfnd Exp GIS | SAL | - | - | - | - | - | - | - |
| Capital Assests 546140 Equip-Office | SAL | \$7,722 | - | \$2,316 | \$319 | \$331 | \$312 | \$402 |
| Equipment - Computer | SAL | - | - | - | - | - | - | - |
| Contrib to Other County Fnd | DISA | - | | | | | | |
| 572800 Intra Misc | DISA | (\$1,184,457) | | | | | | |
| 572900 Intra Personnel | DISA | (\$12,715,957) | | | | | | |
| 573500 Intra Training | DISA | (\$132,595) | | | | | | |
| Services and Supplies Subtotal | = | \$5,293,968 | - | \$1,433,926 | \$197,643 | \$204,816 | \$193,330 | \$248,866 |



Date Printed: 7/1/2019

Schedule of Costs to be Allocated by Function Schedule 8.4

Schedule of costs to be allocated

| | | Amount | General & Admin | HR General | LOI Srvs Team | Justice Srvs Team | Admin Srvs Team | Social Services Srvs Team |
|---------------------------------|------|---------------|--------------------|-------------|---------------|----------------------|--------------------|---------------------------------|
| Cost Adjustments | | | | | | | | |
| 525060 Medical Exam Physicals | DISA | (\$3,087) | | | | | | |
| 525480 Arbitration Services | DISA | (\$1,098,828) | | | | | | |
| 526410 Legally Required Notices | DISA | (\$478) | | | | | | |
| 526420 Advertising | DISA | (\$53,464) | | | | | | |
| 528120 Board/Comm Exp | DISA | (\$100) | | | | | | |
| Contrib to Other County Fnd | DISA | - | | | | | | |
| 572800 Intra Misc | DISA | \$1,184,457 | | | | | | |
| 572900 Intra Personnel | DISA | \$12,715,957 | | | | | | |
| 573500 Intra Training | DISA | \$132,595 | | | | | | |
| Cost Adjustments Subtotal | _ | - | | | | | | |
| B. H | _ | | <u>.</u> | | | • | • | |
| Reallocate Admin | _ | | | | | | | |
| Functional Costs | _ | \$24,439,727 | | \$7,177,293 | 3 \$989,271 | \$1,025,173 | \$967,682 | \$1,245,662 |



Date Printed: 7/1/2019

Human Resources Schedule 8.4

Schedule of costs to be allocated (continued)

| | ŕ | Amount | Sheriff Coroner Srvs Team | Health Services Srvs Team | Mental Health Srvs Team | RUHS Srvs Team | HR Direct | Direct Bills HR |
|-------------------------------------|---------|----------------|---------------------------------|---------------------------------|----------------------------|-------------------|-------------|-----------------|
| | Total % | | 4.269% | 4.365% | 1.285% | 7.361% | 24.308% | 0.000% |
| Wages and Benefits Salaries | | \$13,364,243 | \$570,571 | \$583,340 | \$171,786 | \$983,726 | \$3,248,589 | - |
| Benefits | | \$5,781,516 | \$246,835 | \$252,359 | \$74,317 | \$425,571 | \$1,405,375 | - |
| Wages and Benefits Subtotal | - | \$19,145,759 | \$817,406 | \$835,699 | \$246,103 | \$1,409,297 | \$4,653,964 | - |
| Service And Supplies | DIST | | | | | | | |
| 525060 Medical Exam Physicals | DISA | \$3,087 | | | | | | |
| 525480 Arbitration Services | DISA | \$1,098,828 | | | | | | |
| 526410 Legally Required Notices | DISA | \$478 | | | | | | |
| 526420 Advertising | DISA | \$53,464 | | | | | | |
| 527860 Training Materials | PROP | \$513,915 | - | - | - | - | - | - |
| 528120 Board/Comm Exp | DISA | \$100 | | | | | | |
| Other Services & Supplies | SAL | \$4,768,367 | \$203,580 | \$208,136 | \$61,293 | \$350,994 | \$1,159,098 | - |
| 537080 Interfnd Exp Misc | SAL | \$3,964 | \$169 | \$173 | \$51 | \$292 | \$964 | - |
| 537260 Interfnd Exp GIS | SAL | - | - | - | - | - | - | - |
| Capital Assests 546140 Equip-Office | SAL | \$7,722 | \$330 | \$337 | \$99 | \$568 | \$1,877 | - |
| Equipment - Computer | SAL | - | - | - | - | - | - | - |
| Contrib to Other County Fnd | DISA | - | | | | | | |
| 572800 Intra Misc | DISA | (\$1,184,457) | | | | | | |
| 572900 Intra Personnel | DISA | (\$12,715,957) | | | | | | |
| 573500 Intra Training | DISA | (\$132,595) | | | | | | |
| Services and Supplies Subtotal | _ | \$5,293,968 | \$204,079 | \$208,646 | \$61,444 | \$351,854 | \$1,161,938 | - |



Schedule of Costs to be Allocated by Function Schedule 8.4

Schedule of costs to be allocated (continued)

| | | Amount | Sheriff Coroner Srvs Team | Health Services Srvs Team | Mental Health Srvs Team | RUHS Srvs Team | HR Direct | Direct Bills HR |
|---------------------------------|------|---------------|---------------------------------|---------------------------------|----------------------------|-------------------|------------|-----------------|
| Cost Adjustments | | | | | | | | |
| 525060 Medical Exam Physicals | DISA | (\$3,087) | | | | | | |
| 525480 Arbitration Services | DISA | (\$1,098,828) | | | | | | |
| 526410 Legally Required Notices | DISA | (\$478) | | | | | | |
| 526420 Advertising | DISA | (\$53,464) | | | | | | |
| 528120 Board/Comm Exp | DISA | (\$100) | | | | | | |
| Contrib to Other County Fnd | DISA | - | | | | | | |
| 572800 Intra Misc | DISA | \$1,184,457 | | | | | | |
| 572900 Intra Personnel | DISA | \$12,715,957 | | | | | | |
| 573500 Intra Training | DISA | \$132,595 | | | | | | |
| Cost Adjustments Subtotal | _ | - | | | | | | _ |
| | _ | | | | | | | |
| Reallocate Admin | | | | | | | | |
| Functional Costs | | \$24,439,727 | \$1,021,485 | \$1,044,345 | \$307,547 | \$1,761,151 | \$5,815,90 | 2 |



Date Printed: 7/1/2019

Date Printed: 7/1/2019

Human Resources Schedule 8.4

Schedule of costs to be allocated (continued)


| Benefit/Retire ment Fees CGE Training Total % Benefit/Retire ment Fees CGE Training Wages and Benefits Salaries \$13,364,243 \$1,229,994 \$205,700 Benefits \$5,781,516 \$532,109 \$88,988 Wages and Benefits Subtotal \$19,145,759 \$1,762,102 \$294,688 Service And Supplies DIST \$1,098,828 \$1,098,82 | Scriedule of costs to be anocated (co | illiliueu) | | 1 | |
|--|---|------------|----------------|-------------|-----------|
| Total % 9.204% 1.539% Wages and Benefits Salaries \$13,364,243 \$1,229,994 \$205,700 Benefits \$5,781,516 \$532,109 \$88,988 Wages and Benefits Subtotal DIST Service And Supplies DIST 525060 Medical Exam Physicals DISA \$3,087 525480 Arbitration Services DISA \$1,098,828 526410 Legally Required Notices DISA \$478 526420 Advertising DISA \$53,464 527860 Training Materials PROP \$513,915 - \$513,915 528120 Board/Comm Exp DISA \$100 <th></th> <th></th> <th></th> <th></th> <th></th> | | | | | |
| Wages and Benefits Salaries \$13,364,243 \$1,229,994 \$205,700 Benefits \$5,781,516 \$532,109 \$88,988 Wages and Benefits Subtotal Service And Supplies DIST 525060 Medical Exam Physicals DISA \$3,087 525480 Arbitration Services DISA \$1,098,828 526410 Legally Required Notices DISA \$478 526420 Advertising DISA \$53,464 527860 Training Materials PROP \$513,915 528120 Board/Comm Exp DISA \$100 Other Services & Supplies SAL \$4,768,367 \$438,862 \$73,394 537080 Interfind Exp Misc SAL \$3,964 \$365 \$61 537260 Interfind Exp GIS SAL \$7,722 \$711 \$119 Equipment - Computer SAL \$7,722 \$711 \$119 Equipment - Computer SAL \$7,722 \$711 \$119 572800 Intra Misc DISA (\$1,184,457) \$72900 Intra Personnel DISA | 1 | | Amount | | |
| Salaries | | Total % | | 9.204% | 1.539% |
| Service And Supplies Sign | • | | \$12.264.242 | \$1,220,004 | \$205.700 |
| \$19,145,759 \$1,762,102 \$294,688 | | | | . , , | . , |
| Service And Supplies DIST 525060 Medical Exam Physicals DISA \$3,087 525480 Arbitration Services DISA \$1,098,828 526410 Legally Required Notices DISA \$478 526420 Advertising DISA \$53,464 527860 Training Materials PROP \$513,915 - \$513,915 528120 Board/Comm Exp DISA \$100 | Benefits | | \$5,781,516 | \$532,109 | \$88,988 |
| 525060 Medical Exam Physicals DISA \$3,087 525480 Arbitration Services DISA \$1,098,828 526410 Legally Required Notices DISA \$478 526420 Advertising DISA \$53,464 527860 Training Materials PROP \$513,915 - \$513,915 528120 Board/Comm Exp DISA \$100 - \$513,915 - \$73,394 \$513,994 \$365 \$61 \$61 \$37260 Interfind Exp Misc \$AL \$7,722 \$711 \$119 <td< td=""><td>Wages and Benefits Subtotal</td><td>-</td><td>\$19,145,759</td><td>\$1,762,102</td><td>\$294,688</td></td<> | Wages and Benefits Subtotal | - | \$19,145,759 | \$1,762,102 | \$294,688 |
| 525060 Medical Exam Physicals DISA \$3,087 525480 Arbitration Services DISA \$1,098,828 526410 Legally Required Notices DISA \$478 526420 Advertising DISA \$53,464 527860 Training Materials PROP \$513,915 - \$513,915 528120 Board/Comm Exp DISA \$100 \$10 | Service And Supplies | DIST | | | |
| 526410 Legally Required Notices DISA \$478 526420 Advertising DISA \$53,464 527860 Training Materials PROP \$513,915 - \$513,915 528120 Board/Comm Exp DISA \$100 | • | DISA | \$3,087 | | |
| 526420 Advertising DISA \$53,464 527860 Training Materials PROP \$513,915 - \$513,915 528120 Board/Comm Exp DISA \$100 | 525480 Arbitration Services | DISA | \$1,098,828 | | |
| 527860 Training Materials PROP \$513,915 - \$513,915 528120 Board/Comm Exp DISA \$100 Other Services & Supplies SAL \$4,768,367 \$438,862 \$73,394 537080 Interfind Exp Misc SAL \$3,964 \$365 \$61 537260 Interfind Exp GIS SAL - - - Capital Assests 546140 Equip-Office SAL \$7,722 \$711 \$119 Equipment - Computer SAL - - - Contrib to Other County Fnd DISA - - - 572800 Intra Misc DISA (\$1,184,457) - - 572900 Intra Personnel DISA (\$12,715,957) - - 573500 Intra Training DISA (\$132,595) - - | 526410 Legally Required Notices | DISA | \$478 | | |
| 528120 Board/Comm Exp DISA \$100 Other Services & Supplies SAL \$4,768,367 \$438,862 \$73,394 537080 Interfind Exp Misc SAL \$3,964 \$365 \$61 537260 Interfind Exp GIS SAL - - - Capital Assests 546140 Equip-Office SAL \$7,722 \$711 \$119 Equipment - Computer SAL - - - Contrib to Other County Fnd DISA - - - 572800 Intra Misc DISA (\$1,184,457) - - 572900 Intra Personnel DISA (\$12,715,957) - - 573500 Intra Training DISA (\$132,595) - - | 526420 Advertising | DISA | \$53,464 | | |
| Other Services & Supplies SAL \$4,768,367 \$438,862 \$73,394 537080 Interfnd Exp Misc SAL \$3,964 \$365 \$61 537260 Interfnd Exp GIS SAL - - - Capital Assests 546140 Equip-Office SAL \$7,722 \$711 \$119 Equipment - Computer SAL - - - Contrib to Other County Fnd DISA - - - 572800 Intra Misc DISA (\$1,184,457) - - 572900 Intra Personnel DISA (\$12,715,957) - - 573500 Intra Training DISA (\$132,595) - - | 527860 Training Materials | PROP | \$513,915 | - | \$513,915 |
| 537080 Interfnd Exp Misc SAL \$3,964 \$365 \$61 537260 Interfnd Exp GIS SAL - - - Capital Assests 546140 Equip-Office SAL \$7,722 \$711 \$119 Equipment - Computer SAL - - - Contrib to Other County Fnd DISA - - - 572800 Intra Misc DISA (\$1,184,457) - - 572900 Intra Personnel DISA (\$12,715,957) - - 573500 Intra Training DISA (\$132,595) - - | 528120 Board/Comm Exp | DISA | \$100 | | |
| 537260 Interfnd Exp GIS SAL - - - - Capital Assests 546140 Equip-Office SAL \$7,722 \$711 \$119 Equipment - Computer SAL - - - Contrib to Other County Fnd DISA - - - 572800 Intra Misc DISA (\$1,184,457) - | Other Services & Supplies | SAL | \$4,768,367 | \$438,862 | \$73,394 |
| Capital Assests 546140 Equip-Office SAL \$7,722 \$711 \$119 Equipment - Computer SAL - - - Contrib to Other County Fnd DISA - - 572800 Intra Misc DISA (\$1,184,457) - 572900 Intra Personnel DISA (\$12,715,957) - 573500 Intra Training DISA (\$132,595) | 537080 Interfnd Exp Misc | SAL | \$3,964 | \$365 | \$61 |
| Equipment - Computer SAL - - - Contrib to Other County Fnd DISA - - - 572800 Intra Misc DISA (\$1,184,457) - - 572900 Intra Personnel DISA (\$12,715,957) - - 573500 Intra Training DISA (\$132,595) - - | 537260 Interfnd Exp GIS | SAL | - | - | - |
| Contrib to Other County Fnd DISA - 572800 Intra Misc DISA (\$1,184,457) 572900 Intra Personnel DISA (\$12,715,957) 573500 Intra Training DISA (\$132,595) | Capital Assests 546140 Equip-Office | SAL | \$7,722 | \$711 | \$119 |
| 572800 Intra Misc DISA (\$1,184,457) 572900 Intra Personnel DISA (\$12,715,957) 573500 Intra Training DISA (\$132,595) | Equipment - Computer | SAL | - | - | - |
| 572900 Intra Personnel DISA (\$12,715,957) 573500 Intra Training DISA (\$132,595) | Contrib to Other County Fnd | DISA | - | | |
| 573500 Intra Training DISA (\$132,595) | 572800 Intra Misc | DISA | (\$1,184,457) | | |
| (\(\text{\$\cute{\text{\$\cute{\cute{\text{\$\cute{\cie{\cute{\cie{\cute{\cute{\cute{\cute{\cute{\cute{\cute{\cute{\cute{\cute{\ | 572900 Intra Personnel | DISA | (\$12,715,957) | | |
| Services and Supplies Subtotal \$5,293,968 \$439,938 \$587,489 | 573500 Intra Training | DISA | (\$132,595) | | |
| | Services and Supplies Subtotal | - | \$5,293,968 | \$439,938 | \$587,489 |



Schedule of Costs to be Allocated by Function Schedule 8.4

Schedule of costs to be allocated (continued)

| | | Amount | Benefit/Retire ment Fees | CGE Training |
|---------------------------------|--------|---------------|-----------------------------|--------------|
| Cost Adjustments | | | | |
| 525060 Medical Exam Physicals | DISA | (\$3,087) | | |
| 525480 Arbitration Services | DISA | (\$1,098,828) | | |
| 526410 Legally Required Notices | DISA | (\$478) | | |
| 526420 Advertising | DISA | (\$53,464) | | |
| 528120 Board/Comm Exp | DISA | (\$100) | | |
| Contrib to Other County Fnd | DISA | - | | |
| 572800 Intra Misc | DISA | \$1,184,457 | | |
| 572900 Intra Personnel | DISA | \$12,715,957 | | |
| 573500 Intra Training | DISA | \$132,595 | | |
| Cost Adjustments Subtotal | - - | - | | |
| Reallocate Admin | | | | |
| Functional Costs | _ | \$24,439,727 | \$2,202,040 | \$882,177 |



Date Printed: 7/1/2019

Date Printed: 7/1/2019

Human Resources Schedule 8.5

Service to Service Costs

| Department | First Incoming | Second Incoming | HR General | LOI Srvs Team | Justice Srvs Team | Admin Srvs Team | Social Services Srvs Team |
|--|----------------|--------------------|-------------|---------------|----------------------|--------------------|---------------------------------|
| 1- Building Depreciation | \$253,257 | (\$0) | \$75,972 | \$10,472 | \$10,852 | \$10,243 | \$13,185 |
| 2- Equipment Depreciation | \$221 | - | \$66 | \$9 | \$9 | \$9 | \$12 |
| 11001- County Executive Office | \$139,749 | \$1,771 | \$42,453 | \$5,851 | \$6,064 | \$5,724 | \$7,368 |
| 13001- Auditor-Controller | \$13,588 | \$339 | \$4,178 | \$576 | \$597 | \$563 | \$725 |
| 13002- Audits and Specialized Accounting | \$76,561 | \$308 | \$23,059 | \$3,178 | \$3,294 | \$3,109 | \$4,002 |
| 13003- Payroll | (\$238) | \$91 | (\$44) | (\$6) | (\$6) | (\$6) | (\$8) |
| 15001- County Counsel | \$12,688 | \$62 | \$3,825 | \$527 | \$546 | \$516 | \$664 |
| 73001- Purchasing | - | \$32,288 | \$9,686 | \$1,335 | \$1,383 | \$1,306 | \$1,681 |
| 72006- EDA Energy | - | \$107,090 | \$32,125 | \$4,428 | \$4,589 | \$4,331 | \$5,575 |
| 72007- EDA Parking | - | \$2,026 | \$608 | \$84 | \$87 | \$82 | \$105 |
| Subtota | ls \$495,827 | \$143,976 | \$191,929 | \$26,454 | \$27,414 | \$25,877 | \$33,310 |
| Functional Costs | \$24,439 |),727 | \$7,177,293 | \$989,271 | \$1,025,173 | \$967,682 | \$1,245,662 |
| Total Allocated Costs | \$25,079 | ,530 | \$7,369,222 | \$1,015,725 | \$1,052,587 | \$993,559 | \$1,278,973 |



Date Printed: 7/1/2019

Human Resources Schedule 8.5

Service to Service Costs (continued)

| | | | Sheriff | Health | | | |
|--|----------------|-----------|--------------|---------------|---------------|-------------|-------------|
| | | Second | Coroner Srvs | Services Srvs | Mental Health | RUHS Srvs | up p: |
| Department | First Incoming | Incoming | Team | Team | Srvs Team | Team | HR Direct |
| 1- Building Depreciation | \$253,257 | (\$0) | \$10,813 | \$11,055 | \$3,255 | \$18,642 | \$61,562 |
| 2- Equipment Depreciation | \$221 | - | \$9 | \$10 | \$3 | \$16 | \$54 |
| 11001- County Executive Office | \$139,749 | \$1,771 | \$6,042 | \$6,177 | \$1,819 | \$10,417 | \$34,401 |
| 13001- Auditor-Controller | \$13,588 | \$339 | \$595 | \$608 | \$179 | \$1,025 | \$3,385 |
| 13002- Audits and Specialized Accounting | \$76,561 | \$308 | \$3,282 | \$3,355 | \$988 | \$5,658 | \$18,686 |
| 13003- Payroll | (\$238) | \$91 | (\$6) | (\$6) | (\$2) | (\$11) | (\$36) |
| 15001- County Counsel | \$12,688 | \$62 | \$544 | \$557 | \$164 | \$938 | \$3,099 |
| 73001- Purchasing | - | \$32,288 | \$1,379 | \$1,409 | \$415 | \$2,377 | \$7,849 |
| 72006- EDA Energy | - | \$107,090 | \$4,572 | \$4,674 | \$1,377 | \$7,883 | \$26,031 |
| 72007- EDA Parking | - | \$2,026 | \$87 | \$88 | \$26 | \$149 | \$493 |
| Subtotals | \$495,827 | \$143,976 | \$27,316 | \$27,927 | \$8,224 | \$47,095 | \$155,524 |
| Functional Costs | \$24,439 | ,727 | \$1,021,485 | \$1,044,345 | \$307,547 | \$1,761,151 | \$5,815,902 |
| Total Allocated Costs | \$25,079 | ,530 | \$1,048,801 | \$1,072,272 | \$315,771 | \$1,808,246 | \$5,971,426 |



Date Printed: 7/1/2019

Human Resources Schedule 8.5

Service to Service Costs (continued)

| | | Second | | Benefit/Retire | |
|--|----------------|-----------|-----------------|----------------|--------------|
| Department | First Incoming | Incoming | Direct Bills HR | ment Fees | CGE Training |
| 1- Building Depreciation | \$253,257 | (\$0) | - | \$23,309 | \$3,898 |
| 2- Equipment Depreciation | \$221 | - | - | \$20 | \$3 |
| 11001- County Executive Office | \$139,749 | \$1,771 | - | \$13,025 | \$2,178 |
| 13001- Auditor-Controller | \$13,588 | \$339 | - | \$1,282 | \$214 |
| 13002- Audits and Specialized Accounting | \$76,561 | \$308 | - | \$7,075 | \$1,183 |
| 13003- Payroll | (\$238) | \$91 | - | (\$13) | (\$2) |
| 15001- County Counsel | \$12,688 | \$62 | - | \$1,173 | \$196 |
| 73001- Purchasing | - | \$32,288 | - | \$2,972 | \$497 |
| 72006- EDA Energy | - | \$107,090 | - | \$9,856 | \$1,648 |
| 72007- EDA Parking | - | \$2,026 | - | \$186 | \$31 |
| Subtotal | \$495,827 | \$143,976 | - | \$58,885 | \$9,848 |
| Functional Costs | \$24,439 | 9,727 | | \$2,202,040 | \$882,177 |
| Total Allocated Costs | \$25,079 | 9,530 | - | \$2,260,925 | \$892,025 |



Date Printed: 7/1/2019

Human Resources Schedule 8.6.1

Detail Allocations - HR General

| Department | Allocation Units | Allocation Percent | 1st Allocation | Direct Billed | Department Allocation | 2nd Allocation | Total |
|---|---------------------|-----------------------|----------------|---------------|--------------------------|----------------|----------|
| 11001- County Executive Office | 25 | 0.130% | \$9,519 | - | \$9,519 | - | \$9,519 |
| 13001- Auditor-Controller | 55 | 0.286% | \$20,942 | - | \$20,942 | - | \$20,942 |
| 13002- Audits and Specialized Accounting | 8 | 0.042% | \$3,046 | - | \$3,046 | - | \$3,046 |
| 13003- Payroll | 18 | 0.094% | \$6,854 | - | \$6,854 | - | \$6,854 |
| 15001- County Counsel | 72 | 0.374% | \$27,416 | - | \$27,416 | - | \$27,416 |
| 73001- Purchasing | 29 | 0.151% | \$11,042 | - | \$11,042 | \$66 | \$11,108 |
| 72001- EDA FM - Admin | 40 | 0.208% | \$15,231 | - | \$15,231 | \$91 | \$15,321 |
| 72006- EDA Energy | 3 | 0.016% | \$1,142 | - | \$1,142 | \$7 | \$1,149 |
| 72007- EDA Parking | 18 | 0.094% | \$6,854 | - | \$6,854 | \$41 | \$6,895 |
| 10001- Board of Supervisors | 54 | 0.281% | \$20,562 | - | \$20,562 | \$122 | \$20,684 |
| 10002- Assessment Appeals Board | 5 | 0.026% | \$1,904 | - | \$1,904 | \$11 | \$1,915 |
| 11050- Natl Pollutant Dschrg Elim Sys | 1 | 0.005% | \$381 | - | \$381 | \$2 | \$383 |
| 22000-11303- Air Quality Division | 2 | 0.010% | \$762 | - | \$762 | \$5 | \$766 |
| 46020-11307- Property Insurance | 1 | 0.005% | \$381 | - | \$381 | \$2 | \$383 |
| 46100-11308- Workers Compensation | 50 | 0.260% | \$19,039 | - | \$19,039 | \$113 | \$19,152 |
| 46000-11309- Malpractice Insurance | 2 | 0.010% | \$762 | - | \$762 | \$5 | \$766 |
| 45960-11310- Liability Insurance | 26 | 0.135% | \$9,900 | - | \$9,900 | \$59 | \$9,959 |
| 46040-11313- Safety Loss Control | 17 | 0.088% | \$6,473 | - | \$6,473 | \$39 | \$6,512 |
| 47000-11318- Temporary Assistance | 24 | 0.125% | \$9,139 | - | \$9,139 | \$54 | \$9,193 |
| 45800-11320- Exclusive Provider Option | 40 | 0.208% | \$15,231 | - | \$15,231 | \$91 | \$15,321 |
| 46100-11322- Employee Assistance Services | 12 | 0.062% | \$4,569 | - | \$4,569 | \$27 | \$4,596 |
| 46120-11329- Occupational Health & Wellness | 15 | 0.078% | \$5,712 | - | \$5,712 | \$34 | \$5,746 |



Date Printed: 7/1/2019

Human Resources Schedule 8.6.1

Detail Allocations - HR General (continued)

| Department | Allocation Units | Allocation Percent | 1st Allocation | Direct Billed | Department Allocation | 2nd Allocation | Total |
|---|---------------------|-----------------------|----------------|---------------|--------------------------|----------------|-----------|
| 46100-11330- Culture of Health | 3 | 0.016% | \$1,142 | - | \$1,142 | \$7 | \$1,149 |
| 22050-11501- CFD Assessment Dist Admin | 4 | 0.021% | \$1,523 | - | \$1,523 | \$9 | \$1,532 |
| 12001- Assessor | 178 | 0.925% | \$67,777 | - | \$67,777 | \$403 | \$68,181 |
| 12002- County Clerk-Recorder | 164 | 0.852% | \$62,446 | - | \$62,446 | \$372 | \$62,818 |
| 45100-12003- Records Mgmt & Archives Program | 2 | 0.010% | \$762 | - | \$762 | \$5 | \$766 |
| 33600-12004- CREST | 9 | 0.047% | \$3,427 | - | \$3,427 | \$20 | \$3,447 |
| 45100-12005- Archives | 1 | 0.005% | \$381 | - | \$381 | \$2 | \$383 |
| 14001- Treasurer-Tax Collector | 102 | 0.530% | \$38,839 | - | \$38,839 | \$231 | \$39,070 |
| 17001- Registrar of Voters | 31 | 0.161% | \$11,804 | - | \$11,804 | \$70 | \$11,874 |
| 21100-19001- AgencyAdministration | 45 | 0.234% | \$17,135 | - | \$17,135 | \$102 | \$17,237 |
| 21350-19002- HUD-CDBG Home Grants | 11 | 0.057% | \$4,188 | - | \$4,188 | \$25 | \$4,213 |
| 21550-19003- Workforce Development | 54 | 0.281% | \$20,562 | - | \$20,562 | \$122 | \$20,684 |
| 40600-19004- Housing Authority (County) | 108 | 0.561% | \$41,123 | - | \$41,123 | \$245 | \$41,368 |
| 21200-19007- EDA/County Free Library | 4 | 0.021% | \$1,523 | - | \$1,523 | \$9 | \$1,532 |
| 21100-19010- Economic Development | 17 | 0.088% | \$6,473 | - | \$6,473 | \$39 | \$6,512 |
| 22100-19107- County Airports | 8 | 0.042% | \$3,046 | - | \$3,046 | \$18 | \$3,064 |
| 22200-19201- Fair And National Date Fest | 6 | 0.031% | \$2,285 | - | \$2,285 | \$14 | \$2,298 |
| 19301- Edward Dean Museum | 2 | 0.010% | \$762 | - | \$762 | \$5 | \$766 |
| 20001- Emergency Management | 61 | 0.317% | \$23,227 | - | \$23,227 | \$138 | \$23,365 |
| 22001- District Attorney | 681 | 3.540% | \$259,305 | - | \$259,305 | \$1,543 | \$260,848 |
| 23001- Riv Co Dep of Child Supt Svcs | 267 | 1.388% | \$101,666 | - | \$101,666 | \$605 | \$102,271 |
| 24001- Public Defender | 224 | 1.164% | \$85,293 | - | \$85,293 | \$508 | \$85,800 |



Date Printed: 7/1/2019

Human Resources Schedule 8.6.1

Detail Allocations - HR General (continued)

| | Allocation Units | Allocation | 1st Allocation | Direct Billed | Department Allocation | 2nd Allocation | Total |
|--|---------------------|-------------------|----------------|---------------|--------------------------|----------------|-----------|
| Department 25001- Sheriff Administration | Units 54 | Percent 0.281% | \$20,562 | Direct Billed | \$20,562 | | \$20,684 |
| 25002- Sheriff Support | 325 | 1.689% | \$123,751 | _ | \$123,751 | • | \$124,487 |
| 25003- Sheriff Patrol | 1.528 | 7.942% | \$581,818 | _ | \$581,818 | · | \$585,280 |
| | ,- | | . , | | . , | . , | , , |
| 25004- Sheriff Corrections | 1,327 | 6.897% | \$505,283 | - | \$505,283 | . , | \$508,290 |
| 25005- Sheriff Court Services | 176 | 0.915% | \$67,016 | - | \$67,016 | \$399 | \$67,414 |
| 25006- CAC Security | 3 | 0.016% | \$1,142 | - | \$1,142 | \$7 | \$1,149 |
| 25007- Ben Clark Training Center | 59 | 0.307% | \$22,465 | - | \$22,465 | \$134 | \$22,599 |
| 25010- Sheriff Coroner | 57 | 0.296% | \$21,704 | - | \$21,704 | \$129 | \$21,833 |
| 25011- Sheriff -Public Administrator | 16 | 0.083% | \$6,092 | - | \$6,092 | \$36 | \$6,129 |
| 22250-25051- Sheriff Cal-ID | 28 | 0.146% | \$10,662 | - | \$10,662 | \$63 | \$10,725 |
| 26001- Juvenile Hall | 332 | 1.726% | \$126,416 | - | \$126,416 | \$752 | \$127,168 |
| 26002- Probation | 515 | 2.677% | \$196,097 | - | \$196,097 | \$1,167 | \$197,264 |
| 26007- Administration & Support | 66 | 0.343% | \$25,131 | - | \$25,131 | \$150 | \$25,280 |
| 27002- Fire Protection | 194 | 1.008% | \$73,870 | - | \$73,870 | \$440 | \$74,309 |
| 27004- Fire Protection-Contract Svc | 34 | 0.177% | \$12,946 | - | \$12,946 | \$77 | \$13,023 |
| 28001- Agricultural Commisioner | 48 | 0.249% | \$18,277 | - | \$18,277 | \$109 | \$18,386 |
| 51215-29001- Local Agency Formation Comm | 4 | 0.021% | \$1,523 | - | \$1,523 | \$9 | \$1,532 |
| 20200-31002- TLMA Administrative Services | 47 | 0.244% | \$17,896 | - | \$17,896 | \$106 | \$18,003 |
| 20200-31003- Consolidated Counter Services | 17 | 0.088% | \$6,473 | - | \$6,473 | \$39 | \$6,512 |
| 20200-31005- Environmental Programs | 4 | 0.021% | \$1,523 | - | \$1,523 | \$9 | \$1,532 |
| 20250-31101- Building & Safety | 32 | 0.166% | \$12,185 | - | \$12,185 | \$73 | \$12,257 |
| 31201- Planning | 24 | 0.125% | \$9,139 | - | \$9,139 | \$54 | \$9,193 |



Date Printed: 7/1/2019

Human Resources Schedule 8.6.1

Detail Allocations - HR General (continued)

| Department | Allocation Units | Allocation Percent | 1st Allocation | Direct Billed | Department Allocation | 2nd Allocation | Total |
|--|---------------------|-----------------------|----------------|---------------|--------------------------|----------------|-------------|
| 20000-31301- Transportation | 289 | 1.502% | \$110,043 | - | \$110,043 | \$655 | \$110,698 |
| 31302- Surveyor | 30 | 0.156% | \$11,423 | - | \$11,423 | \$68 | \$11,491 |
| 20008-31307- Transportation Equipment | 23 | 0.120% | \$8,758 | - | \$8,758 | \$52 | \$8,810 |
| 22650-31308- TLMA ALUC | 3 | 0.016% | \$1,142 | - | \$1,142 | \$7 | \$1,149 |
| 31401- Code Enforcement | 35 | 0.182% | \$13,327 | - | \$13,327 | \$79 | \$13,406 |
| 41001- MH-Public Guardian | 37 | 0.192% | \$14,089 | - | \$14,089 | \$84 | \$14,172 |
| 41002- RUHS- Behavioral Health Treatment | 1,196 | 6.216% | \$455,402 | - | \$455,402 | \$2,710 | \$458,112 |
| 41003- Detention | 129 | 0.670% | \$49,119 | - | \$49,119 | \$292 | \$49,412 |
| 41004- MH Administration | 249 | 1.294% | \$94,812 | - | \$94,812 | \$564 | \$95,376 |
| 41005- Mental Health Substance Abuse | 175 | 0.910% | \$66,635 | - | \$66,635 | \$397 | \$67,031 |
| 42001- RUHS- Public Health | 465 | 2.417% | \$177,058 | - | \$177,058 | \$1,054 | \$178,112 |
| 42002- California Childrens Services | 141 | 0.733% | \$53,689 | - | \$53,689 | \$319 | \$54,008 |
| 42004- Environmental Health | 182 | 0.946% | \$69,300 | - | \$69,300 | \$412 | \$69,713 |
| 42006- Animal Control Services | 195 | 1.014% | \$74,250 | - | \$74,250 | \$442 | \$74,692 |
| 40050-43001- RUHS - Medical Center | 2,704 | 14.054% | \$1,029,604 | - | \$1,029,604 | \$6,127 | \$1,035,731 |
| 43002- Med Indigent Services Program | 32 | 0.166% | \$12,185 | - | \$12,185 | \$73 | \$12,257 |
| 43003- Correctional Health Systems | 244 | 1.268% | \$92,908 | - | \$92,908 | \$553 | \$93,461 |
| 43006- RUHS - Community Health Clinics | 332 | 1.726% | \$126,416 | - | \$126,416 | \$752 | \$127,168 |
| 40200-45001- Department of Waste Resources | 181 | 0.941% | \$68,920 | - | \$68,920 | \$410 | \$69,330 |
| 51001- DPSS Administration | 3,791 | 19.704% | \$1,443,502 | - | \$1,443,502 | \$8,590 | \$1,452,092 |
| 21050-52001- Local Initiative Admin DCA | 17 | 0.088% | \$6,473 | - | \$6,473 | \$39 | \$6,512 |
| 21050-52002- DCA-Local Initiative Program | 33 | 0.172% | \$12,565 | - | \$12,565 | \$75 | \$12,640 |

Date Printed: 7/1/2019

Human Resources Schedule 8.6.1

Detail Allocations - HR General (continued)

| Department | Allocation Units | Allocation Percent | 1st Allocation | Direct Billed | Department Allocation | 2nd Allocation | Total |
|---|---------------------|-----------------------|----------------|---------------|--------------------------|----------------|-------------|
| 21050-52003- DCA-Other Programs | 1 | 0.005% | \$381 | - | \$381 | \$2 | \$383 |
| 21450-53001- Office of Aging-Title III | 54 | 0.281% | \$20,562 | - | \$20,562 | \$122 | \$20,684 |
| 54001- Veterans Services | 17 | 0.088% | \$6,473 | - | \$6,473 | \$39 | \$6,512 |
| 63001- Cooperative Extension | 5 | 0.026% | \$1,904 | - | \$1,904 | \$11 | \$1,915 |
| 47200-72002- EDA-Custodial Services | 157 | 0.816% | \$59,781 | - | \$59,781 | \$356 | \$60,137 |
| 47210-72003- EDA-Maintenance Services | 152 | 0.790% | \$57,877 | - | \$57,877 | \$344 | \$58,222 |
| 47220-72004- EDA-Real Estate | 26 | 0.135% | \$9,900 | - | \$9,900 | \$59 | \$9,959 |
| 72005- EDA-Project Management | 26 | 0.135% | \$9,900 | _ | \$9.900 | \$59 | \$9,959 |
| 45700-73004- Supply Services | 4 | 0.021% | \$1,523 | _ | \$1,523 | \$9 | \$1,532 |
| 45300-73005- Fleet Services | 51 | 0.265% | \$19.419 | _ | \$19.419 | | \$19.535 |
| 45620-73006- Central Mail Services | 10 | 0.052% | \$3,808 | _ | \$3.808 | • | \$3,830 |
| 45500-74001- Information Technology | 347 | 1.804% | \$132,127 | _ | \$132,127 | • - | \$132,914 |
| • | | | . , | | . , | · | . , |
| 45520-74006- RCIT Communications Solutions | 31 | 0.161% | \$11,804 | - | \$11,804 | • | \$11,874 |
| 22570-74009- RCIT Geographical Info System | 6 | 0.031% | \$2,285 | - | \$2,285 | • | \$2,298 |
| 25400-931104- Regnl Parks & Open-Space Dist | 112 | 0.582% | \$42,646 | - | \$42,646 | • | \$42,900 |
| 25800-938001- RCCFC - Agency | 32 | 0.166% | \$12,185 | - | \$12,185 | \$73 | \$12,257 |
| 40250-943001- WRMD Operations | 17 | 0.088% | \$6,473 | - | \$6,473 | \$39 | \$6,512 |
| 15100-947200- Flood Cont Dist Admin | 225 | 1.169% | \$85,673 | - | \$85,673 | \$510 | \$86,183 |
| 900101-915301- Various CSAs | 27 | 0.140% | \$10,281 | - | \$10,281 | \$61 | \$10,342 |
| 00- All Other | 68 | 0.353% | \$25,892 | - | \$25,892 | \$154 | \$26,046 |
| 2nd Alloc Remains | 0 | 0.000% | - | - | - | (\$0) | (\$0) |
| Subtotals | 19,240 | 100.000% | \$7,326,032 | | \$7,326,032 | \$43,190 | \$7,369,222 |
| Direct Billed | | | | | | | |
| Total Full Functional Cost | | | | | \$7,326,032 | | \$7,369,222 |

Allocation Basis: # of FTE's per department




Date Printed: 7/1/2019

Human Resources Schedule 8.6.2

Detail Allocations - LOI Srvs Team

| Department | Allocation Units | Allocation Percent | 1st Allocation | Direct Billed | Department Allocation | 2nd Allocation | Total |
|---|---------------------|-----------------------|----------------|---------------|--------------------------|----------------|-----------|
| 11001- County Executive Office | 25 | 1.670% | \$16,863 | - | \$16,863 | - | \$16,863 |
| 10001- Board of Supervisors | 54 | 3.607% | \$36,425 | - | \$36,425 | \$218 | \$36,643 |
| 10002- Assessment Appeals Board | 5 | 0.334% | \$3,373 | - | \$3,373 | \$20 | \$3,393 |
| 11050- Natl Pollutant Dschrg Elim Sys | 1 | 0.067% | \$675 | - | \$675 | \$4 | \$679 |
| 22000-11303- Air Quality Division | 2 | 0.134% | \$1,349 | - | \$1,349 | \$8 | \$1,357 |
| 46020-11307- Property Insurance | 1 | 0.067% | \$675 | - | \$675 | \$4 | \$679 |
| 46100-11308- Workers Compensation | 50 | 3.340% | \$33,727 | - | \$33,727 | \$202 | \$33,929 |
| 46000-11309- Malpractice Insurance | 2 | 0.134% | \$1,349 | - | \$1,349 | \$8 | \$1,357 |
| 45960-11310- Liability Insurance | 26 | 1.737% | \$17,538 | - | \$17,538 | \$105 | \$17,643 |
| 46040-11313- Safety Loss Control | 17 | 1.136% | \$11,467 | - | \$11,467 | \$69 | \$11,536 |
| 47000-11318- Temporary Assistance | 24 | 1.603% | \$16,189 | - | \$16,189 | \$97 | \$16,286 |
| 45800-11320- Exclusive Provider Option | 40 | 2.672% | \$26,981 | - | \$26,981 | \$162 | \$27,143 |
| 46100-11322- Employee Assistance Services | 12 | 0.802% | \$8,094 | - | \$8,094 | \$49 | \$8,143 |
| 46120-11329- Occupational Health & Wellness | 15 | 1.002% | \$10,118 | - | \$10,118 | \$61 | \$10,179 |
| 46100-11330- Culture of Health | 3 | 0.200% | \$2,024 | - | \$2,024 | \$12 | \$2,036 |
| 20001- Emergency Management | 61 | 4.075% | \$41,146 | - | \$41,146 | \$247 | \$41,393 |
| 27002- Fire Protection | 194 | 12.959% | \$130,859 | - | \$130,859 | \$785 | \$131,643 |
| 27004- Fire Protection-Contract Svc | 34 | 2.271% | \$22,934 | - | \$22,934 | \$138 | \$23,072 |
| 51215-29001- Local Agency Formation Comm | 4 | 0.267% | \$2,698 | - | \$2,698 | \$16 | \$2,714 |
| 20200-31002- TLMA Administrative Services | 47 | 3.140% | \$31,703 | - | \$31,703 | \$190 | \$31,893 |
| 20200-31003- Consolidated Counter Services | 17 | 1.136% | \$11,467 | - | \$11,467 | \$69 | \$11,536 |
| 20200-31005- Environmental Programs | 4 | 0.267% | \$2,698 | - | \$2,698 | \$16 | \$2,714 |



Date Printed: 7/1/2019

Human Resources Schedule 8.6.2

Detail Allocations - LOI Srvs Team (continued)

| | Allocation | Allocation | | | Department | | |
|--|------------|------------|----------------|---------------|-------------|----------------|-------------|
| Department | Units | Percent | 1st Allocation | Direct Billed | Allocation | 2nd Allocation | Total |
| 20250-31101- Building & Safety | 32 | 2.138% | \$21,585 | - | \$21,585 | \$129 | \$21,714 |
| 31201- Planning | 24 | 1.603% | \$16,189 | - | \$16,189 | \$97 | \$16,286 |
| 20000-31301- Transportation | 289 | 19.305% | \$194,939 | - | \$194,939 | \$1,169 | \$196,108 |
| 31302- Surveyor | 30 | 2.004% | \$20,236 | - | \$20,236 | \$121 | \$20,357 |
| 20008-31307- Transportation Equipment | 23 | 1.536% | \$15,514 | - | \$15,514 | \$93 | \$15,607 |
| 22650-31308- TLMA ALUC | 3 | 0.200% | \$2,024 | - | \$2,024 | \$12 | \$2,036 |
| 31401- Code Enforcement | 35 | 2.338% | \$23,609 | - | \$23,609 | \$142 | \$23,750 |
| 40200-45001- Department of Waste Resources | 181 | 12.091% | \$122,090 | - | \$122,090 | \$732 | \$122,822 |
| 40250-943001- WRMD Operations | 17 | 1.136% | \$11,467 | - | \$11,467 | \$69 | \$11,536 |
| 15100-947200- Flood Cont Dist Admin | 225 | 15.030% | \$151,769 | - | \$151,769 | \$910 | \$152,679 |
| Subtotals | 1,497 | 100.000% | \$1,009,772 | | \$1,009,772 | \$5,953 | \$1,015,725 |
| Direct Billed | | | | | | | |
| Total Full Functional Cost | | | | | \$1,009,772 | | \$1,015,725 |



Date Printed: 7/1/2019

Human Resources Schedule 8.6.3

Detail Allocations - Justice Srvs Team

| Department | Allocation Units | Allocation Percent | 1st Allocation | Direct Billed | Department Allocation | 2nd Allocation | Total |
|---------------------------------|---------------------|-----------------------|----------------|---------------|--------------------------|----------------|-------------|
| 15001- County Counsel | 72 | 3.810% | \$39,864 | - | \$39,864 | - | \$39,864 |
| 22001- District Attorney | 681 | 36.032% | \$377,043 | - | \$377,043 | \$2,311 | \$379,353 |
| 24001- Public Defender | 224 | 11.852% | \$124,020 | - | \$124,020 | \$760 | \$124,780 |
| 26001- Juvenile Hall | 332 | 17.566% | \$183,815 | - | \$183,815 | \$1,127 | \$184,942 |
| 26002- Probation | 515 | 27.249% | \$285,135 | - | \$285,135 | \$1,748 | \$286,883 |
| 26007- Administration & Support | 66 | 3.492% | \$36,542 | - | \$36,542 | \$224 | \$36,766 |
| 2nd Alloc Remains | 0 | 0.000% | - | - | - | (\$0) | (\$0) |
| Subtotals | 1,890 | 100.000% | \$1,046,418 | | \$1,046,418 | \$6,169 | \$1,052,587 |
| Direct Billed | | | | | | | |
| Total Full Functional Cost | | | | | \$1,046,418 | | \$1,052,587 |



Date Printed: 7/1/2019

Human Resources Schedule 8.6.4

Detail Allocations - Admin Srvs Team

| Department | Allocation Units | Allocation Percent | 1st Allocation | Direct Billed | Department Allocation | 2nd Allocation | Total |
|---|---------------------|-----------------------|----------------|---------------|--------------------------|----------------|-----------|
| 72001- EDA FM - Admin | 40 | 2.569% | \$25,375 | - | \$25,375 | \$150 | \$25,525 |
| 72006- EDA Energy | 3 | 0.193% | \$1,903 | - | \$1,903 | \$11 | \$1,914 |
| 72007- EDA Parking | 18 | 1.156% | \$11,419 | - | \$11,419 | \$67 | \$11,486 |
| 22050-11501- CFD Assessment Dist Admin | 4 | 0.257% | \$2,538 | - | \$2,538 | \$15 | \$2,552 |
| 12001- Assessor | 178 | 11.432% | \$112,920 | - | \$112,920 | \$666 | \$113,586 |
| 12002- County Clerk-Recorder | 164 | 10.533% | \$104,039 | - | \$104,039 | \$613 | \$104,652 |
| 45100-12003- Records Mgmt & Archives Program | 2 | 0.128% | \$1,269 | - | \$1,269 | \$7 | \$1,276 |
| 33600-12004- CREST | 9 | 0.578% | \$5,709 | - | \$5,709 | \$34 | \$5,743 |
| 21100-19001- AgencyAdministration | 45 | 2.890% | \$28,547 | - | \$28,547 | \$168 | \$28,716 |
| 21350-19002- HUD-CDBG Home Grants | 11 | 0.706% | \$6,978 | - | \$6,978 | \$41 | \$7,019 |
| 21550-19003- Workforce Development | 54 | 3.468% | \$34,257 | - | \$34,257 | \$202 | \$34,459 |
| 40600-19004- Housing Authority (County) | 108 | 6.936% | \$68,513 | - | \$68,513 | \$404 | \$68,917 |
| 21200-19007- EDA/County Free Library | 4 | 0.257% | \$2,538 | - | \$2,538 | \$15 | \$2,552 |
| 21100-19010- Economic Development | 17 | 1.092% | \$10,785 | - | \$10,785 | \$64 | \$10,848 |
| 22100-19107- County Airports | 8 | 0.514% | \$5,075 | - | \$5,075 | \$30 | \$5,105 |
| 22200-19201- Fair And National Date Fest | 6 | 0.385% | \$3,806 | - | \$3,806 | \$22 | \$3,829 |
| 19301- Edward Dean Museum | 2 | 0.128% | \$1,269 | - | \$1,269 | \$7 | \$1,276 |
| 47200-72002- EDA-Custodial Services | 157 | 10.083% | \$99,598 | - | \$99,598 | \$587 | \$100,185 |
| 47210-72003- EDA-Maintenance Services | 152 | 9.762% | \$96,426 | - | \$96,426 | \$568 | \$96,995 |
| 47220-72004- EDA-Real Estate | 26 | 1.670% | \$16,494 | - | \$16,494 | \$97 | \$16,591 |
| 72005- EDA-Project Management | 26 | 1.670% | \$16,494 | - | \$16,494 | \$97 | \$16,591 |
| 45500-74001- Information Technology | 347 | 22.286% | \$220,131 | - | \$220,131 | \$1,298 | \$221,429 |



Date Printed: 7/1/2019

Human Resources Schedule 8.6.4

Detail Allocations - Admin Srvs Team (continued)

| Department | Allocation Units | Allocation Percent | 1st Allocation | Direct Billed | Department Allocation | 2nd Allocation | Total |
|---|---------------------|-----------------------|----------------|---------------|--------------------------|----------------|-----------|
| 45520-74006- RCIT Communications Solutions | 31 | 1.991% | \$19,666 | - | \$19,666 | \$116 | \$19,782 |
| 22570-74009- RCIT Geographical Info System | 6 | 0.385% | \$3,806 | - | \$3,806 | \$22 | \$3,829 |
| 25400-931104- Regnl Parks & Open-Space Dist | 112 | 7.193% | \$71,051 | - | \$71,051 | \$419 | \$71,470 |
| 900101-915301- Various CSAs | 27 | 1.734% | \$17,128 | - | \$17,128 | \$101 | \$17,229 |
| 2nd Alloc Remains | 0 | 0.000% | - | - | - | (\$0) | (\$0) |
| Subtotals | 1,557 | 100.000% | \$987,736 | | \$987,736 | \$5,823 | \$993,559 |
| Direct Billed | | | | | | | |
| Total Full Functional Cost | | | | | \$987,736 | | \$993,559 |



Date Printed: 7/1/2019

Human Resources Schedule 8.6.5

Detail Allocations - Social Services Srvs Team

| | Allocation | Allocation | | | Department | | |
|------------------------------|--------------|------------------|----------------|---------------|-------------|----------------|-------------|
| Department | Units | Percent | 1st Allocation | Direct Billed | Allocation | 2nd Allocation | Total |
| 51001- DPSS Administration | 3,79 | 1 97.430% | \$1,238,799 | - | \$1,238,799 | \$7,303 | \$1,246,103 |
| 25800-938001- RCCFC - Agency | 3 | 0.822% | \$10,457 | - | \$10,457 | \$62 | \$10,518 |
| 00- All Other | 6 | 8 1.748% | \$22,221 | - | \$22,221 | \$131 | \$22,352 |
| Su | btotals 3,89 | 1 100.000% | \$1,271,477 | | \$1,271,477 | \$7,496 | \$1,278,973 |
| Direct | Billed | | | | | | |
| Total Full Functions | al Cost | | | | \$1,271,477 | | \$1,278,973 |



Date Printed: 7/1/2019

Human Resources Schedule 8.6.6

Detail Allocations - Sheriff Coroner Srvs Team

| | Allocation | Allocation | | | Department | | |
|--------------------------------------|------------|------------|----------------|---------------|-------------|----------------|-------------|
| Department | Units | Percent | 1st Allocation | Direct Billed | Allocation | 2nd Allocation | Total |
| 25001- Sheriff Administration | 54 | 1.511% | \$15,758 | - | \$15,758 | \$93 | \$15,851 |
| 25002- Sheriff Support | 325 | 9.096% | \$94,840 | - | \$94,840 | \$559 | \$95,399 |
| 25003- Sheriff Patrol | 1,528 | 42.765% | \$445,893 | - | \$445,893 | \$2,629 | \$448,522 |
| 25004- Sheriff Corrections | 1,327 | 37.140% | \$387,238 | - | \$387,238 | \$2,283 | \$389,521 |
| 25005- Sheriff Court Services | 176 | 4.926% | \$51,359 | - | \$51,359 | \$303 | \$51,662 |
| 25006- CAC Security | 3 | 0.084% | \$875 | - | \$875 | \$5 | \$881 |
| 25007- Ben Clark Training Center | 59 | 1.651% | \$17,217 | - | \$17,217 | \$102 | \$17,319 |
| 25010- Sheriff Coroner | 57 | 1.595% | \$16,633 | - | \$16,633 | \$98 | \$16,732 |
| 25011- Sheriff -Public Administrator | 16 | 0.448% | \$4,669 | - | \$4,669 | \$28 | \$4,697 |
| 22250-25051- Sheriff Cal-ID | 28 | 0.784% | \$8,171 | - | \$8,171 | \$48 | \$8,219 |
| 2nd Alloc Remains | 0 | 0.000% | - | - | - | \$0 | \$0 |
| Subtotal | s 3,573 | 100.000% | \$1,042,654 | | \$1,042,654 | \$6,147 | \$1,048,801 |
| Direct Bille | d | | | | | | |
| Total Full Functional Cos | st | | | | \$1,042,654 | | \$1,048,801 |



Date Printed: 7/1/2019

Human Resources Schedule 8.6.7

Detail Allocations - Health Services Srvs Team

| Department | Allocation Units | Allocation Percent | 1st Allocation | Direct Billed | Department Allocation | 2nd Allocation | Total |
|---|---------------------|-----------------------|----------------|---------------|--------------------------|----------------|-------------|
| 73001- Purchasing | 29 | 2.054% | \$21,894 | - | \$21,894 | \$129 | \$22,023 |
| 23001- Riv Co Dep of Child Supt Svcs | 267 | 18.909% | \$201,571 | - | \$201,571 | \$1,188 | \$202,760 |
| 42001- RUHS- Public Health | 465 | 32.932% | \$351,051 | - | \$351,051 | \$2,070 | \$353,121 |
| 42002- California Childrens Services | 141 | 9.986% | \$106,448 | - | \$106,448 | \$628 | \$107,075 |
| 42004- Environmental Health | 182 | 12.890% | \$137,401 | - | \$137,401 | \$810 | \$138,211 |
| 42006- Animal Control Services | 195 | 13.810% | \$147,215 | - | \$147,215 | \$868 | \$148,083 |
| 21050-52001- Local Initiative Admin DCA | 17 | 1.204% | \$12,834 | - | \$12,834 | \$76 | \$12,910 |
| 21050-52002- DCA-Local Initiative Program | 33 | 2.337% | \$24,913 | - | \$24,913 | \$147 | \$25,060 |
| 21050-52003- DCA-Other Programs | 1 | 0.071% | \$755 | - | \$755 | \$4 | \$759 |
| 54001- Veterans Services | 17 | 1.204% | \$12,834 | - | \$12,834 | \$76 | \$12,910 |
| 45700-73004- Supply Services | 4 | 0.283% | \$3,020 | - | \$3,020 | \$18 | \$3,038 |
| 45300-73005- Fleet Services | 51 | 3.612% | \$38,502 | - | \$38,502 | \$227 | \$38,729 |
| 45620-73006- Central Mail Services | 10 | 0.708% | \$7,549 | - | \$7,549 | \$45 | \$7,594 |
| 2nd Alloc Remains | 0 | 0.000% | - | - | - | \$0 | \$0 |
| Subtotals | 1,412 | 100.000% | \$1,065,987 | | \$1,065,987 | \$6,284 | \$1,072,272 |
| Direct Billed | | | | | | | |
| Total Full Functional Cost | | | | | \$1,065,987 | | \$1,072,272 |



Date Printed: 7/1/2019

Human Resources Schedule 8.6.8

Detail Allocations - Mental Health Srvs Team

| Department | Allocation Units | Allocation Percent | 1st Allocation | Direct Billed | Department Allocation | 2nd Allocation | Total |
|--|---------------------|-----------------------|----------------|---------------|--------------------------|----------------|-----------|
| 13001- Auditor-Controller | 55 | 2.610% | \$8,194 | - | \$8,194 | - | \$8,194 |
| 13002- Audits and Specialized Accounting | 8 | 0.380% | \$1,192 | - | \$1,192 | - | \$1,192 |
| 13003- Payroll | 18 | 0.854% | \$2,682 | - | \$2,682 | - | \$2,682 |
| 14001- Treasurer-Tax Collector | 102 | 4.841% | \$15,197 | - | \$15,197 | \$93 | \$15,290 |
| 17001- Registrar of Voters | 31 | 1.471% | \$4,619 | - | \$4,619 | \$28 | \$4,647 |
| 28001- Agricultural Commisioner | 48 | 2.278% | \$7,151 | - | \$7,151 | \$44 | \$7,195 |
| 41001- MH-Public Guardian | 37 | 1.756% | \$5,513 | - | \$5,513 | \$34 | \$5,546 |
| 41002- RUHS- Behavioral Health Treatment | 1,196 | 56.763% | \$178,191 | - | \$178,191 | \$1,093 | \$179,283 |
| 41003- Detention | 129 | 6.122% | \$19,220 | - | \$19,220 | \$118 | \$19,337 |
| 41004- MH Administration | 249 | 11.818% | \$37,098 | - | \$37,098 | \$227 | \$37,326 |
| 41005- Mental Health Substance Abuse | 175 | 8.306% | \$26,073 | - | \$26,073 | \$160 | \$26,233 |
| 21450-53001- Office of Aging-Title III | 54 | 2.563% | \$8,045 | - | \$8,045 | \$49 | \$8,095 |
| 63001- Cooperative Extension | 5 | 0.237% | \$745 | - | \$745 | \$5 | \$750 |
| Subtotals | 2,107 | 100.000% | \$313,920 | | \$313,920 | \$1,851 | \$315,771 |
| Direct Billed | | | | | | | |
| Total Full Functional Cost | | | | | \$313,920 | | \$315,771 |




Date Printed: 7/1/2019

Human Resources Schedule 8.6.9

Detail Allocations - RUHS Srvs Team

| Department | Allocation Units | Allocation Percent | 1st Allocation | Direct Billed | Department Allocation | 2nd Allocation | Total |
|--|---------------------|-----------------------|----------------|---------------|--------------------------|----------------|-------------|
| 40050-43001- RUHS - Medical Center | 2,704 | 81.643% | \$1,467,645 | - | \$1,467,645 | \$8,652 | \$1,476,297 |
| 43002- Med Indigent Services Program | 32 | 0.966% | \$17,369 | - | \$17,369 | \$102 | \$17,471 |
| 43003- Correctional Health Systems | 244 | 7.367% | \$132,435 | - | \$132,435 | \$781 | \$133,216 |
| 43006- RUHS - Community Health Clinics | 332 | 10.024% | \$180,199 | - | \$180,199 | \$1,062 | \$181,261 |
| 2nd Alloc Remains | 0 | 0.000% | - | - | - | (\$0) | (\$0) |
| Subtotals | 3,312 | 100.000% | \$1,797,648 | | \$1,797,648 | \$10,598 | \$1,808,246 |
| Direct Billed | | | | | | | |
| Total Full Functional Cost | | | | | \$1,797,648 | | \$1,808,246 |



Date Printed: 7/1/2019

Human Resources Schedule 8.6.10

Detail Allocations - HR Direct

| Department | Allocation Units | Allocation Percent | 1st Allocation | Direct Billed | Department Allocation | 2nd Allocation | Total |
|--------------------------------------|---------------------|-----------------------|----------------|---------------|--------------------------|----------------|-------------|
| 46100-11308- Workers Compensation | 102,971 | 2.233% | \$132,543 | (\$102,971) | \$29,572 | \$781 | \$30,354 |
| 23001- Riv Co Dep of Child Supt Svcs | 152,428 | 3.305% | \$196,204 | (\$152,428) | \$43,776 | \$1,157 | \$44,933 |
| 25002- Sheriff Support | 443,595 | 9.618% | \$570,992 | (\$443,595) | \$127,397 | \$3,366 | \$130,763 |
| 26002- Probation | 330,421 | 7.164% | \$425,315 | (\$330,421) | \$94,894 | \$2,507 | \$97,402 |
| 27002- Fire Protection | 341,162 | 7.397% | \$439,141 | (\$341,162) | \$97,979 | \$2,589 | \$100,568 |
| 41004- MH Administration | 1,028,034 | 22.291% | \$1,323,277 | (\$1,028,034) | \$295,243 | \$7,801 | \$303,045 |
| 42001- RUHS- Public Health | 268,288 | 5.817% | \$345,338 | (\$268,288) | \$77,050 | \$2,036 | \$79,086 |
| 40050-43001- RUHS - Medical Center | 1,945,022 | 42.174% | \$2,503,617 | (\$1,945,022) | \$558,595 | \$14,760 | \$573,355 |
| Subtotals | 4,611,921 | 100.000% | \$5,936,428 | (\$4,611,921) | \$1,324,507 | \$34,998 | \$1,359,505 |
| Direct Billed | | | | | \$4,611,921 | | \$4,611,921 |
| Total Full Functional Cost | | | | | \$5,936,428 | | \$5,971,426 |

Allocation Basis: Direct Dept Funding per Agreement



Date Printed: 7/1/2019

Human Resources Schedule 8.6.11

Detail Allocations - Direct Bills HR

| Department | Allocation Units | Allocation Percent | 1st Allocation | Direct Billed | Department Allocation | 2nd Allocation | Total |
|---|---------------------|-----------------------|----------------|---------------|--------------------------|----------------|------------|
| 11001- County Executive Office | 0 | 0.000% | - | (\$22,936) | (\$22,936) | - | (\$22,936) |
| 13001- Auditor-Controller | 0 | 0.000% | - | (\$60,293) | (\$60,293) | - | (\$60,293) |
| 13002- Audits and Specialized Accounting | 0 | 0.000% | - | (\$12,058) | (\$12,058) | - | (\$12,058) |
| 13003- Payroll | 0 | 0.000% | - | (\$20,828) | (\$20,828) | - | (\$20,828) |
| 15001- County Counsel | 0 | 0.000% | - | (\$61,264) | (\$61,264) | - | (\$61,264) |
| 73001- Purchasing | 0 | 0.000% | - | (\$27,752) | (\$27,752) | - | (\$27,752) |
| 72001- EDA FM - Admin | 0 | 0.000% | - | (\$41,657) | (\$41,657) | - | (\$41,657) |
| 72006- EDA Energy | 0 | 0.000% | - | (\$4,385) | (\$4,385) | - | (\$4,385) |
| 72007- EDA Parking | 0 | 0.000% | - | (\$20,828) | (\$20,828) | - | (\$20,828) |
| 10001- Board of Supervisors | 0 | 0.000% | - | (\$48,625) | (\$48,625) | - | (\$48,625) |
| 10002- Assessment Appeals Board | 0 | 0.000% | - | (\$4,587) | (\$4,587) | - | (\$4,587) |
| 11044- Grand Jury Admin | 0 | 0.000% | - | (\$917) | (\$917) | - | (\$917) |
| 11050- Natl Pollutant Dschrg Elim Sys | 0 | 0.000% | - | (\$917) | (\$917) | - | (\$917) |
| 22000-11303- Air Quality Division | 0 | 0.000% | - | (\$1,835) | (\$1,835) | - | (\$1,835) |
| 46020-11307- Property Insurance | 0 | 0.000% | - | (\$917) | (\$917) | - | (\$917) |
| 46100-11308- Workers Compensation | 0 | 0.000% | - | (\$44,038) | (\$44,038) | - | (\$44,038) |
| 46000-11309- Malpractice Insurance | 0 | 0.000% | - | (\$1,835) | (\$1,835) | - | (\$1,835) |
| 45960-11310- Liability Insurance | 0 | 0.000% | - | (\$23,854) | (\$23,854) | - | (\$23,854) |
| 46040-11313- Safety Loss Control | 0 | 0.000% | - | (\$13,762) | (\$13,762) | - | (\$13,762) |
| 47000-11318- Temporary Assistance | 0 | 0.000% | - | (\$20,184) | (\$20,184) | - | (\$20,184) |
| 45800-11320- Exclusive Provider Option | 0 | 0.000% | - | (\$36,698) | (\$36,698) | - | (\$36,698) |
| 46100-11322- Employee Assistance Services | 0 | 0.000% | - | (\$9,175) | (\$9,175) | - | (\$9,175) |

Date Printed: 7/1/2019

Human Resources Schedule 8.6.11

Detail Allocations - Direct Bills HR (continued)

| | Allocation | Allocation | | | Department | | |
|---|------------|------------|----------------|---------------|-------------|----------------|-------------|
| Department | Units | Percent | 1st Allocation | Direct Billed | Allocation | 2nd Allocation | Total |
| 46120-11329- Occupational Health & Wellness | 0 | 0.000% | - | (\$16,514) | (\$16,514) | - | (\$16,514) |
| 46100-11330- Culture of Health | 0 | 0.000% | - | (\$1,835) | (\$1,835) | - | (\$1,835) |
| 22050-11501- CFD Assessment Dist Admin | 0 | 0.000% | - | (\$3,670) | (\$3,670) | - | (\$3,670) |
| 12001- Assessor | 0 | 0.000% | - | (\$199,514) | (\$199,514) | - | (\$199,514) |
| 12002- County Clerk-Recorder | 0 | 0.000% | - | (\$176,493) | (\$176,493) | - | (\$176,493) |
| 45100-12003- Records Mgmt & Archives Program | 0 | 0.000% | - | (\$2,192) | (\$2,192) | - | (\$2,192) |
| 33600-12004- CREST | 0 | 0.000% | - | (\$9,866) | (\$9,866) | - | (\$9,866) |
| 14001- Treasurer-Tax Collector | 0 | 0.000% | - | (\$108,527) | (\$108,527) | - | (\$108,527) |
| 17001- Registrar of Voters | 0 | 0.000% | - | (\$33,089) | (\$33,089) | - | (\$33,089) |
| 21100-19001- AgencyAdministration | 0 | 0.000% | - | (\$50,427) | (\$50,427) | - | (\$50,427) |
| 21350-19002- HUD-CDBG Home Grants | 0 | 0.000% | - | (\$12,059) | (\$12,059) | - | (\$12,059) |
| 21550-19003- Workforce Development | 0 | 0.000% | - | (\$63,581) | (\$63,581) | - | (\$63,581) |
| 40600-19004- Housing Authority (County) | 0 | 0.000% | - | (\$118,393) | (\$118,393) | - | (\$118,393) |
| 21200-19007- EDA/County Free Library | 0 | 0.000% | - | (\$12,058) | (\$12,058) | - | (\$12,058) |
| 21100-19010- Economic Development | 0 | 0.000% | - | (\$16,443) | (\$16,443) | - | (\$16,443) |
| 22100-19107- County Airports | 0 | 0.000% | - | (\$10,962) | (\$10,962) | - | (\$10,962) |
| 19301- Edward Dean Museum | 0 | 0.000% | - | (\$2,192) | (\$2,192) | - | (\$2,192) |
| 20001- Emergency Management | 0 | 0.000% | - | (\$56,882) | (\$56,882) | - | (\$56,882) |
| 22001- District Attorney | 0 | 0.000% | - | (\$556,282) | (\$556,282) | - | (\$556,282) |
| 23001- Riv Co Dep of Child Supt Svcs | 0 | 0.000% | - | (\$281,792) | (\$281,792) | - | (\$281,792) |
| 24001- Public Defender | 0 | 0.000% | - | (\$182,977) | (\$182,977) | - | (\$182,977) |
| 25001- Sheriff Administration | 0 | 0.000% | - | (\$34,375) | (\$34,375) | - | (\$34,375) |



Date Printed: 7/1/2019

Human Resources Schedule 8.6.11

Detail Allocations - Direct Bills HR (continued)

| Department | Allocation Units | Allocation Percent | 1st Allocation | Direct Billed | Department Allocation | 2nd Allocation | Total |
|--|---------------------|-----------------------|----------------|---------------|--------------------------|----------------|-------------|
| 25002- Sheriff Support | 0 | 0.000% | - | (\$206,885) | (\$206,885) | - | (\$206,885) |
| 25003- Sheriff Patrol | 0 | 0.000% | - | (\$972,677) | (\$972,677) | - | (\$972,677) |
| 25004- Sheriff Corrections | 0 | 0.000% | - | (\$844,727) | (\$844,727) | - | (\$844,727) |
| 25005- Sheriff Court Services | 0 | 0.000% | - | (\$111,407) | (\$111,407) | - | (\$111,407) |
| 25006- CAC Security | 0 | 0.000% | - | (\$1,910) | (\$1,910) | - | (\$1,910) |
| 25007- Ben Clark Training Center | 0 | 0.000% | - | (\$37,557) | (\$37,557) | - | (\$37,557) |
| 25010- Sheriff Coroner | 0 | 0.000% | - | (\$37,558) | (\$37,558) | - | (\$37,558) |
| 25011- Sheriff -Public Administrator | 0 | 0.000% | - | (\$9,549) | (\$9,549) | - | (\$9,549) |
| 22250-25051- Sheriff Cal-ID | 0 | 0.000% | - | (\$17,824) | (\$17,824) | - | (\$17,824) |
| 26001- Juvenile Hall | 0 | 0.000% | - | (\$370,323) | (\$370,323) | - | (\$370,323) |
| 26002- Probation | 0 | 0.000% | - | (\$278,602) | (\$278,602) | - | (\$278,602) |
| 26007- Administration & Support | 0 | 0.000% | - | (\$99,318) | (\$99,318) | - | (\$99,318) |
| 27002- Fire Protection | 0 | 0.000% | - | (\$177,987) | (\$177,987) | - | (\$177,987) |
| 27004- Fire Protection-Contract Svc | 0 | 0.000% | - | (\$28,441) | (\$28,441) | - | (\$28,441) |
| 28001- Agricultural Commisioner | 0 | 0.000% | - | (\$52,619) | (\$52,619) | - | (\$52,619) |
| 51215-29001- Local Agency Formation Comm | 0 | 0.000% | - | (\$4,587) | (\$4,587) | - | (\$4,587) |
| 20200-31002- TLMA Administrative Services | 0 | 0.000% | - | (\$42,203) | (\$42,203) | - | (\$42,203) |
| 20200-31003- Consolidated Counter Services | 0 | 0.000% | - | (\$16,514) | (\$16,514) | - | (\$16,514) |
| 20200-31005- Environmental Programs | 0 | 0.000% | - | (\$1,223) | (\$1,223) | - | (\$1,223) |
| 20250-31101- Building & Safety | 0 | 0.000% | - | (\$30,276) | (\$30,276) | - | (\$30,276) |
| 31201- Planning | 0 | 0.000% | - | (\$19,267) | (\$19,267) | - | (\$19,267) |
| 20000-31301- Transportation | 0 | 0.000% | - | (\$265,146) | (\$265,146) | - | (\$265,146) |

Date Printed: 7/1/2019

Human Resources Schedule 8.6.11

Detail Allocations - Direct Bills HR (continued)

| Department | Allocation Units | Allocation Percent | 1st Allocation | Direct Billed | Department Allocation | 2nd Allocation | Total |
|--|---------------------|-----------------------|----------------|---------------|--------------------------|----------------|---------------|
| 31302- Surveyor | 0 | 0.000% | - | (\$24,771) | (\$24,771) | - | (\$24,771) |
| 20008-31307- Transportation Equipment | 0 | 0.000% | - | (\$19,267) | (\$19,267) | - | (\$19,267) |
| 22650-31308- TLMA ALUC | 0 | 0.000% | - | (\$1,835) | (\$1,835) | - | (\$1,835) |
| 31401- Code Enforcement | 0 | 0.000% | - | (\$33,946) | (\$33,946) | - | (\$33,946) |
| 41001- MH-Public Guardian | 0 | 0.000% | - | (\$20,595) | (\$20,595) | - | (\$20,595) |
| 41002- RUHS- Behavioral Health Treatment | 0 | 0.000% | - | (\$724,473) | (\$724,473) | - | (\$724,473) |
| 41003- Detention | 0 | 0.000% | - | (\$78,142) | (\$78,142) | - | (\$78,142) |
| 41004- MH Administration | 0 | 0.000% | - | (\$12,644) | (\$12,644) | - | (\$12,644) |
| 41005- Mental Health Substance Abuse | 0 | 0.000% | - | (\$106,006) | (\$106,006) | - | (\$106,006) |
| 42001- RUHS- Public Health | 0 | 0.000% | - | (\$419,858) | (\$419,858) | - | (\$419,858) |
| 42002- California Childrens Services | 0 | 0.000% | - | (\$87,833) | (\$87,833) | - | (\$87,833) |
| 42004- Environmental Health | 0 | 0.000% | - | (\$194,266) | (\$194,266) | - | (\$194,266) |
| 42006- Animal Control Services | 0 | 0.000% | - | (\$208,142) | (\$208,142) | - | (\$208,142) |
| 40050-43001- RUHS - Medical Center | 0 | 0.000% | - | (\$2,875,237) | (\$2,875,237) | - | (\$2,875,237) |
| 43002- Med Indigent Services Program | 0 | 0.000% | - | (\$27,748) | (\$27,748) | - | (\$27,748) |
| 43003- Correctional Health Systems | 0 | 0.000% | - | (\$233,471) | (\$233,471) | - | (\$233,471) |
| 43006- RUHS - Community Health Clinics | 0 | 0.000% | - | (\$317,672) | (\$317,672) | - | (\$317,672) |
| 40200-45001- Department of Waste Resources | 0 | 0.000% | - | (\$182,575) | (\$182,575) | - | (\$182,575) |
| 51001- DPSS Administration | 0 | 0.000% | - | (\$2,747,029) | (\$2,747,029) | - | (\$2,747,029) |
| 21050-52001- Local Initiative Admin DCA | 0 | 0.000% | - | (\$11,508) | (\$11,508) | - | (\$11,508) |
| 21050-52002- DCA-Local Initiative Program | 0 | 0.000% | - | (\$20,596) | (\$20,596) | - | (\$20,596) |
| 21450-53001- Office of Aging-Title III | 0 | 0.000% | - | (\$60,841) | (\$60,841) | - | (\$60,841) |



Date Printed: 7/1/2019

Human Resources Schedule 8.6.11

Detail Allocations - Direct Bills HR (continued)

| Department | Allocation Units | Allocation Percent | 1st Allocation | Direct Billed | Department Allocation | 2nd Allocation | Total |
|---|---------------------|-----------------------|----------------|----------------|--------------------------|----------------|----------------|
| 54001- Veterans Services | 0 | 0.000% | - | (\$14,943) | (\$14,943) | - | (\$14,943) |
| 63001- Cooperative Extension | 0 | 0.000% | - | (\$5,337) | (\$5,337) | - | (\$5,337) |
| 47200-72002- EDA-Custodial Services | 0 | 0.000% | - | (\$172,108) | (\$172,108) | - | (\$172,108) |
| 47210-72003- EDA-Maintenance Services | 0 | 0.000% | - | (\$166,627) | (\$166,627) | - | (\$166,627) |
| 47220-72004- EDA-Real Estate | 0 | 0.000% | - | (\$32,887) | (\$32,887) | - | (\$32,887) |
| 72005- EDA-Project Management | 0 | 0.000% | - | (\$29,598) | (\$29,598) | - | (\$29,598) |
| 45700-73004- Supply Services | 0 | 0.000% | - | (\$4,270) | (\$4,270) | - | (\$4,270) |
| 45300-73005- Fleet Services | 0 | 0.000% | - | (\$57,639) | (\$57,639) | - | (\$57,639) |
| 45620-73006- Central Mail Services | 0 | 0.000% | - | (\$10,674) | (\$10,674) | - | (\$10,674) |
| 45500-74001- Information Technology | 0 | 0.000% | - | (\$599,884) | (\$599,884) | - | (\$599,884) |
| 45520-74006- RCIT Communications Solutions | 0 | 0.000% | - | (\$33,089) | (\$33,089) | - | (\$33,089) |
| 22570-74009- RCIT Geographical Info System | 0 | 0.000% | - | (\$8,539) | (\$8,539) | - | (\$8,539) |
| 25400-931104- Regnl Parks & Open-Space Dist | 0 | 0.000% | - | (\$122,778) | (\$122,778) | - | (\$122,778) |
| 25800-938001- RCCFC - Agency | 0 | 0.000% | - | (\$23,897) | (\$23,897) | - | (\$23,897) |
| 15100-947200- Flood Cont Dist Admin | 0 | 0.000% | - | (\$206,429) | (\$206,429) | - | (\$206,429) |
| 900101-915301- Various CSAs | 0 | 0.000% | - | (\$26,309) | (\$26,309) | - | (\$26,309) |
| 00- All Other | 1 | 100.000% | - | (\$65,350) | (\$65,350) | - | (\$65,350) |
| Subtotals | 1 | 100.000% | | (\$16,044,881) | (\$16,044,881) | | (\$16,044,881) |
| Direct Billed | | | | | \$16,044,881 | | \$16,044,881 |

Total Full Functional Cost

Allocation Basis: Spread of Direct Bill



Date Printed: 7/1/2019

Human Resources Schedule 8.7

Summary of Allocated Costs

| Department | Total | HR General | LOI Srvs Team | Justice Srvs Team | Admin Srvs Team | Social Services Srvs Team | Sheriff Coroner Srvs Team |
|--|------------|------------|---------------|----------------------|--------------------|---------------------------------|---------------------------------|
| 11001- County Executive Office | \$3,447 | \$9,519 | \$16,863 | - | - | - | - |
| 13001- Auditor-Controller | (\$31,156) | \$20,942 | - | - | - | - | - |
| 13002- Audits and Specialized Accounting | (\$7,820) | \$3,046 | - | - | - | - | - |
| 13003- Payroll | (\$11,292) | \$6,854 | - | - | - | - | - |
| 15001- County Counsel | \$6,015 | \$27,416 | - | \$39,864 | - | - | - |
| 73001- Purchasing | \$5,379 | \$11,108 | - | - | - | - | - |
| 72001- EDA FM - Admin | (\$811) | \$15,321 | - | - | \$25,525 | - | - |
| 72006- EDA Energy | (\$1,322) | \$1,149 | - | - | \$1,914 | - | - |
| 72007- EDA Parking | (\$2,447) | \$6,895 | - | - | \$11,486 | - | - |
| Subtotal for CSD | (\$40,007) | \$102,251 | \$16,863 | \$39,864 | \$38,926 | - | - |
| 10001- Board of Supervisors | \$8,702 | \$20,684 | \$36,643 | - | - | - | - |
| 10002- Assessment Appeals Board | \$721 | \$1,915 | \$3,393 | - | - | - | - |
| 11044- Grand Jury Admin | (\$917) | - | - | - | - | - | - |
| 11050- Natl Pollutant Dschrg Elim Sys | \$145 | \$383 | \$679 | - | - | - | - |
| 22000-11303- Air Quality Division | \$288 | \$766 | \$1,357 | - | - | - | - |
| 46020-11307- Property Insurance | \$145 | \$383 | \$679 | - | - | - | - |
| 46100-11308- Workers Compensation | \$39,396 | \$19,152 | \$33,929 | - | - | - | - |
| 46000-11309- Malpractice Insurance | \$288 | \$766 | \$1,357 | - | - | - | - |
| 45960-11310- Liability Insurance | \$3,748 | \$9,959 | \$17,643 | - | - | - | - |
| 46040-11313- Safety Loss Control | \$4,285 | \$6,512 | \$11,536 | - | - | - | - |
| 47000-11318- Temporary Assistance | \$5,295 | \$9,193 | \$16,286 | - | - | - | - |
| 45800-11320- Exclusive Provider Option | \$5,766 | \$15,321 | \$27,143 | - | - | - | - |

Date Printed: 7/1/2019

Human Resources Schedule 8.7

| Department | Total | HR General | LOI Srvs Team | Justice Srvs Team | Admin Srvs Team | Social Services Srvs Team | Sheriff Coroner Srvs Team |
|---|------------|------------|---------------|----------------------|--------------------|---------------------------------|---------------------------------|
| 46100-11322- Employee Assistance Services | \$3,564 | \$4,596 | \$8,143 | - | - | = | - |
| 46120-11329- Occupational Health & Wellness | (\$590) | \$5,746 | \$10,179 | - | - | - | - |
| 46100-11330- Culture of Health | \$1,350 | \$1,149 | \$2,036 | - | - | - | - |
| 22050-11501- CFD Assessment Dist Admin | \$415 | \$1,532 | - | - | \$2,552 | - | - |
| 12001- Assessor | (\$17,747) | \$68,181 | - | - | \$113,586 | - | - |
| 12002- County Clerk-Recorder | (\$9,023) | \$62,818 | - | - | \$104,652 | - | - |
| 45100-12003- Records Mgmt & Archives | (\$150) | \$766 | - | - | \$1,276 | - | - |
| 33600-12004- CREST | (\$676) | \$3,447 | - | - | \$5,743 | - | - |
| 45100-12005- Archives | \$383 | \$383 | - | - | - | - | - |
| 14001- Treasurer-Tax Collector | (\$54,167) | \$39,070 | - | - | - | - | - |
| 17001- Registrar of Voters | (\$16,568) | \$11,874 | - | - | - | - | - |
| 21100-19001- AgencyAdministration | (\$4,475) | \$17,237 | - | - | \$28,716 | - | - |
| 21350-19002- HUD-CDBG Home Grants | (\$826) | \$4,213 | - | - | \$7,019 | - | - |
| 21550-19003- Workforce Development | (\$8,438) | \$20,684 | - | - | \$34,459 | - | - |
| 40600-19004- Housing Authority (County) | (\$8,108) | \$41,368 | - | - | \$68,917 | - | - |
| 21200-19007- EDA/County Free Library | (\$7,973) | \$1,532 | - | - | \$2,552 | - | - |
| 21100-19010- Economic Development | \$917 | \$6,512 | - | - | \$10,848 | - | - |
| 22100-19107- County Airports | (\$2,793) | \$3,064 | - | - | \$5,105 | - | - |
| 22200-19201- Fair And National Date Fest | \$6,127 | \$2,298 | - | - | \$3,829 | - | - |
| 19301- Edward Dean Museum | (\$150) | \$766 | - | - | \$1,276 | - | - |
| 20001- Emergency Management | \$7,876 | \$23,365 | \$41,393 | - | - | - | - |
| 22001- District Attorney | \$83,919 | \$260,848 | - | \$379,353 | - | - | - |
| 23001- Riv Co Dep of Child Supt Svcs | \$68,171 | \$102,271 | - | - | - | - | - |

Date Printed: 7/1/2019

Human Resources Schedule 8.7

| Department | Total | HR General | LOI Srvs Team | Justice Srvs Team | Admin Srvs Team | Social Services Srvs Team | Sheriff Coroner Srvs Team |
|--|------------|------------|---------------|----------------------|--------------------|---------------------------------|---------------------------------|
| 24001- Public Defender | \$27,603 | \$85,800 | - | \$124,780 | - | - | = |
| 25001- Sheriff Administration | \$2,160 | \$20,684 | - | - | - | - | \$15,851 |
| 25002- Sheriff Support | \$143,764 | \$124,487 | - | - | - | - | \$95,399 |
| 25003- Sheriff Patrol | \$61,125 | \$585,280 | - | - | - | - | \$448,522 |
| 25004- Sheriff Corrections | \$53,084 | \$508,290 | - | - | - | · - | \$389,521 |
| 25005- Sheriff Court Services | \$7,670 | \$67,414 | - | - | - | · - | \$51,662 |
| 25006- CAC Security | \$120 | \$1,149 | - | - | - | · - | \$881 |
| 25007- Ben Clark Training Center | \$2,361 | \$22,599 | - | - | - | · - | \$17,319 |
| 25010- Sheriff Coroner | \$1,007 | \$21,833 | - | - | - | . <u>-</u> | \$16,732 |
| 25011- Sheriff -Public Administrator | \$1,276 | \$6,129 | - | - | - | . <u>-</u> | \$4,697 |
| 22250-25051- Sheriff Cal-ID | \$1,120 | \$10,725 | - | - | - | . <u>-</u> | \$8,219 |
| 26001- Juvenile Hall | (\$58,213) | \$127,168 | - | \$184,942 | - | . <u>-</u> | - |
| 26002- Probation | \$302,946 | \$197,264 | - | \$286,883 | - | | - |
| 26007- Administration & Support | (\$37,272) | \$25,280 | - | \$36,766 | - | | - |
| 27002- Fire Protection | \$128,534 | \$74,309 | \$131,643 | - | - | | - |
| 27004- Fire Protection-Contract Svc | \$7,654 | \$13,023 | \$23,072 | - | - | | - |
| 28001- Agricultural Commisioner | (\$27,038) | \$18,386 | - | - | - | | - |
| 51215-29001- Local Agency Formation Comm | (\$341) | \$1,532 | \$2,714 | - | - | | - |
| 20200-31002- TLMA Administrative Services | \$7,693 | \$18,003 | \$31,893 | - | - | | - |
| 20200-31003- Consolidated Counter Services | \$1,533 | \$6,512 | \$11,536 | - | - | | - |
| 20200-31005- Environmental Programs | \$3,023 | \$1,532 | \$2,714 | - | - | | - |
| 20250-31101- Building & Safety | \$3,696 | \$12,257 | \$21,714 | - | - | | - |
| 31201- Planning | \$6,212 | \$9,193 | \$16,286 | - | - | | - |

Date Printed: 7/1/2019

Human Resources Schedule 8.7

| Department | Total | HR General | LOI Srvs Team | Justice Srvs Team | Admin Srvs Team | Social Services Srvs Team | Sheriff Coroner Srvs Team |
|--|------------|-------------|---------------|----------------------|--------------------|---------------------------------|---------------------------------|
| 20000-31301- Transportation | \$41,660 | \$110,698 | \$196,108 | - | | - | - |
| 31302- Surveyor | \$7,077 | \$11,491 | \$20,357 | - | | | - |
| 20008-31307- Transportation Equipment | \$5,150 | \$8,810 | \$15,607 | - | | | - |
| 22650-31308- TLMA ALUC | \$1,350 | \$1,149 | \$2,036 | - | | | - |
| 31401- Code Enforcement | \$3,210 | \$13,406 | \$23,750 | - | • | | - |
| 41001- MH-Public Guardian | (\$876) | \$14,172 | - | - | • | | - |
| 41002- RUHS- Behavioral Health Treatment | (\$87,078) | \$458,112 | - | - | | | - |
| 41003- Detention | (\$9,393) | \$49,412 | - | - | | | - |
| 41004- MH Administration | \$423,102 | \$95,376 | - | - | | | - |
| 41005- Mental Health Substance Abuse | (\$12,742) | \$67,031 | - | - | | | - |
| 42001- RUHS- Public Health | \$190,461 | \$178,112 | - | - | | | - |
| 42002- California Childrens Services | \$73,250 | \$54,008 | - | - | | | - |
| 42004- Environmental Health | \$13,657 | \$69,713 | - | - | | | - |
| 42006- Animal Control Services | \$14,633 | \$74,692 | - | - | | | - |
| 40050-43001- RUHS - Medical Center | \$210,146 | \$1,035,731 | - | - | | | - |
| 43002- Med Indigent Services Program | \$1,980 | \$12,257 | - | - | | | - |
| 43003- Correctional Health Systems | (\$6,794) | \$93,461 | - | - | | | - |
| 43006- RUHS - Community Health Clinics | (\$9,242) | \$127,168 | - | - | | | - |
| 40200-45001- Department of Waste Resources | \$9,577 | \$69,330 | \$122,822 | - | | | - |
| 51001- DPSS Administration | (\$48,835) | \$1,452,092 | - | - | | \$1,246,103 | - |
| 21050-52001- Local Initiative Admin DCA | \$7,913 | \$6,512 | - | - | | | - |
| 21050-52002- DCA-Local Initiative Program | \$17,104 | \$12,640 | - | - | | | - |
| 21050-52003- DCA-Other Programs | \$1,142 | \$383 | - | - | | | - |

Date Printed: 7/1/2019

Human Resources Schedule 8.7

| Department | Total | HR General | LOI Srvs Team | Justice Srvs Team | Admin Srvs Team | Social Services Srvs Team | Sheriff Coroner Srvs Team |
|---|----------------|-------------|---------------|----------------------|--------------------|---------------------------------|---------------------------------|
| 21450-53001- Office of Aging-Title III | (\$32,062) | \$20,684 | - | - | - | - | - |
| 54001- Veterans Services | \$4,478 | \$6,512 | - | - | - | - | - |
| 63001- Cooperative Extension | (\$2,672) | \$1,915 | - | - | - | - | - |
| 47200-72002- EDA-Custodial Services | (\$11,786) | \$60,137 | - | - | \$100,185 | - | - |
| 47210-72003- EDA-Maintenance Services | (\$11,411) | \$58,222 | - | - | \$96,995 | - | - |
| 47220-72004- EDA-Real Estate | (\$6,337) | \$9,959 | - | - | \$16,591 | - | - |
| 72005- EDA-Project Management | (\$3,048) | \$9,959 | - | - | \$16,591 | - | - |
| 45700-73004- Supply Services | \$300 | \$1,532 | - | - | - | - | - |
| 45300-73005- Fleet Services | \$625 | \$19,535 | - | - | - | - | - |
| 45620-73006- Central Mail Services | \$750 | \$3,830 | - | - | - | - | - |
| 45500-74001- Information Technology | (\$245,541) | \$132,914 | - | - | \$221,429 | - | - |
| 45520-74006- RCIT Communications Solutions | (\$1,433) | \$11,874 | - | - | \$19,782 | - | - |
| 22570-74009- RCIT Geographical Info System | (\$2,412) | \$2,298 | - | - | \$3,829 | - | - |
| 25400-931104- Regnl Parks & Open-Space Dist | (\$8,408) | \$42,900 | - | - | \$71,470 | - | - |
| 25800-938001- RCCFC - Agency | (\$1,121) | \$12,257 | - | - | - | \$10,518 | - |
| 40250-943001- WRMD Operations | \$18,047 | \$6,512 | \$11,536 | - | - | - | - |
| 15100-947200- Flood Cont Dist Admin | \$32,434 | \$86,183 | \$152,679 | - | - | - | - |
| 900101-915301- Various CSAs | \$1,262 | \$10,342 | - | - | \$17,229 | - | - |
| 00- All Other | (\$16,952) | \$26,046 | - | - | - | \$22,352 | - |
| 2nd Alloc Remains | (\$0) | (\$0) | - | (\$0) | (\$0) | - | \$0 |
| Totals | \$1,269,778 | \$7,369,222 | \$1,015,725 | \$1,052,587 | \$993,559 | \$1,278,973 | \$1,048,801 |
| Direct Billed | \$20,656,802 | | | | | | |
| Total Full Functional Cost | \$21,926,580 | \$7,369,222 | \$1,015,725 | \$1,052,587 | \$993,559 | \$1,278,973 | \$1,048,801 |
| Less Direct Billed | (\$20,656,802) | | | | | | |
| Less CSD Amounts | \$40,007 | (\$102,251) | (\$16,863) | (\$39,864) | (\$38,926) | - | - |
| Total Receiving Department Allocation | \$1,309,786 | \$7,266,971 | \$998,862 | \$1,012,723 | \$954,633 | \$1,278,973 | \$1,048,801 |

Date Printed: 7/1/2019

Human Resources Schedule 8.7

| Department | Total | Health Services Srvs Team | Mental Health Srvs Team | RUHS Srvs Team | HR Direct | Direct Bills HR |
|--|------------|---------------------------------|----------------------------|-------------------|-----------|-----------------|
| 11001- County Executive Office | \$3,447 | - | - | - | | - (\$22,936) |
| 13001- Auditor-Controller | (\$31,156) | - | \$8,194 | - | | - (\$60,293) |
| 13002- Audits and Specialized Accounting | (\$7,820) | - | \$1,192 | - | | - (\$12,058) |
| 13003- Payroll | (\$11,292) | - | \$2,682 | - | | - (\$20,828) |
| 15001- County Counsel | \$6,015 | - | - | - | | - (\$61,264) |
| 73001- Purchasing | \$5,379 | \$22,023 | - | - | | - (\$27,752) |
| 72001- EDA FM - Admin | (\$811) | - | - | - | | - (\$41,657) |
| 72006- EDA Energy | (\$1,322) | - | - | - | | - (\$4,385) |
| 72007- EDA Parking | (\$2,447) | - | - | - | | - (\$20,828) |
| Subtotal for CSD | (\$40,007) | \$22,023 | \$12,068 | - | | - (\$272,001) |
| 10001- Board of Supervisors | \$8,702 | - | - | - | | - (\$48,625) |
| 10002- Assessment Appeals Board | \$721 | - | - | - | | - (\$4,587) |
| 11044- Grand Jury Admin | (\$917) | - | - | - | | - (\$917) |
| 11050- Natl Pollutant Dschrg Elim Sys | \$145 | - | - | - | | - (\$917) |
| 22000-11303- Air Quality Division | \$288 | - | - | - | | - (\$1,835) |
| 46020-11307- Property Insurance | \$145 | - | - | - | | - (\$917) |
| 46100-11308- Workers Compensation | \$39,396 | - | - | - | \$30,35 | 4 (\$44,038) |
| 46000-11309- Malpractice Insurance | \$288 | - | - | - | | - (\$1,835) |
| 45960-11310- Liability Insurance | \$3,748 | - | - | - | | - (\$23,854) |
| 46040-11313- Safety Loss Control | \$4,285 | - | - | - | | - (\$13,762) |
| 47000-11318- Temporary Assistance | \$5,295 | - | - | - | | - (\$20,184) |
| 45800-11320- Exclusive Provider Option | \$5,766 | - | - | - | | - (\$36,698) |



Date Printed: 7/1/2019

Human Resources Schedule 8.7

| | | Health | | | | |
|--|-------------------------|---------------|---------------|-----------|-----------|-----------------------------|
| _ | T-1-1 | Services Srvs | Mental Health | RUHS Srvs | UD Discot | Discot Dillo LID |
| Department 46100-11322- Employee Assistance Services | Total \$3,564 | Team | Srvs Team | Team | HR Direct | Direct Bills HR - (\$9,175) |
| , , | . , | - | - | - | | (, , , |
| 46120-11329- Occupational Health & Wellness | (\$590) | - | - | - | | - (\$16,514) |
| 46100-11330- Culture of Health | \$1,350 | - | - | - | | - (\$1,835) |
| 22050-11501- CFD Assessment Dist Admin | \$415 | - | - | - | | - (\$3,670) |
| 12001- Assessor | (\$17,747) | - | - | - | | - (\$199,514) |
| 12002- County Clerk-Recorder | (\$9,023) | - | - | - | | - (\$176,493) |
| 45100-12003- Records Mgmt & Archives | (\$150) | - | - | - | | - (\$2,192) |
| 9700-12004- CREST | (\$676) | - | - | - | | - (\$9,866) |
| 45100-12005- Archives | \$383 | - | - | - | | |
| 14001- Treasurer-Tax Collector | (\$54,167) | - | \$15,290 | - | | - (\$108,527) |
| 17001- Registrar of Voters | (\$16,568) | - | \$4,647 | - | | - (\$33,089) |
| 21100-19001- AgencyAdministration | (\$4,475) | - | - | - | | - (\$50,427) |
| 21350-19002- HUD-CDBG Home Grants | (\$826) | - | - | - | | - (\$12,059) |
| 21550-19003- Workforce Development | (\$8,438) | - | - | - | | - (\$63,581) |
| 40600-19004- Housing Authority (County) | (\$8,108) | - | - | - | | - (\$118,393) |
| 21200-19007- EDA/County Free Library | (\$7,973) | - | - | - | | - (\$12,058) |
| 21100-19010- Economic Development | \$917 | - | - | - | | - (\$16,443) |
| 22100-19107- County Airports | (\$2,793) | - | - | - | | - (\$10,962) |
| 22200-19201- Fair And National Date Fest | \$6,127 | - | - | - | | |
| 19301- Edward Dean Museum | (\$150) | - | - | - | | - (\$2,192) |
| 20001- Emergency Management | \$7,876 | - | - | - | | - (\$56,882) |
| 22001- District Attorney | \$83,919 | - | - | - | | - (\$556,282) |
| 23001- Riv Co Dep of Child Supt Svcs | \$68,171 | \$202,760 | - | - | \$44,93 | 3 (\$281,792) |



Date Printed: 7/1/2019

Human Resources Schedule 8.7

| , , , , | | Health Services Srvs | Mental Health | RUHS Srvs | | |
|--|------------|-------------------------|---------------|-----------|-----------|-----------------|
| Department | Total | Team | Srvs Team | Team | HR Direct | Direct Bills HR |
| 24001- Public Defender | \$27,603 | - | - | - | - | (\$182,977) |
| 25001- Sheriff Administration | \$2,160 | - | - | - | - | (\$34,375) |
| 25002- Sheriff Support | \$143,764 | - | - | - | \$130,763 | (\$206,885) |
| 25003- Sheriff Patrol | \$61,125 | - | - | - | - | (\$972,677) |
| 25004- Sheriff Corrections | \$53,084 | - | - | - | - | (\$844,727) |
| 25005- Sheriff Court Services | \$7,670 | - | - | - | - | (\$111,407) |
| 25006- CAC Security | \$120 | - | - | - | - | (\$1,910) |
| 25007- Ben Clark Training Center | \$2,361 | - | - | - | - | (\$37,557) |
| 25010- Sheriff Coroner | \$1,007 | - | - | - | - | (\$37,558) |
| 25011- Sheriff -Public Administrator | \$1,276 | - | - | - | - | (\$9,549) |
| 22250-25051- Sheriff Cal-ID | \$1,120 | - | - | - | - | (\$17,824) |
| 26001- Juvenile Hall | (\$58,213) | - | - | - | - | (\$370,323) |
| 26002- Probation | \$302,946 | - | - | - | \$97,402 | (\$278,602) |
| 26007- Administration & Support | (\$37,272) | - | - | - | - | (\$99,318) |
| 27002- Fire Protection | \$128,534 | - | - | - | \$100,568 | (\$177,987) |
| 27004- Fire Protection-Contract Svc | \$7,654 | - | - | - | - | (\$28,441) |
| 28001- Agricultural Commisioner | (\$27,038) | - | \$7,195 | - | - | (\$52,619) |
| 51215-29001- Local Agency Formation Comm | (\$341) | - | - | - | - | (\$4,587) |
| 20200-31002- TLMA Administrative Services | \$7,693 | - | - | - | - | (\$42,203) |
| 20200-31003- Consolidated Counter Services | \$1,533 | - | - | - | - | (\$16,514) |
| 20200-31005- Environmental Programs | \$3,023 | - | - | - | - | (\$1,223) |
| 20250-31101- Building & Safety | \$3,696 | - | - | - | - | (\$30,276) |
| 31201- Planning | \$6,212 | - | - | - | - | (\$19,267) |



Date Printed: 7/1/2019

Human Resources Schedule 8.7

| duminary of Anocated Gosts (continued) | | Health | | | | |
|--|------------|---------------|---------------|-------------|-----------|-----------------|
| | | Services Srvs | Mental Health | RUHS Srvs | | |
| Department 20000-31301- Transportation | Total | Team | Srvs Team | Team | HR Direct | Direct Bills HR |
| · | \$41,660 | - | - | - | - | (+===, : :=) |
| 31302- Surveyor | \$7,077 | - | - | - | - | (\$24,771) |
| 20008-31307- Transportation Equipment | \$5,150 | - | - | - | - | (\$19,267) |
| 22650-31308- TLMA ALUC | \$1,350 | - | - | - | - | (\$1,835) |
| 31401- Code Enforcement | \$3,210 | - | - | - | - | (\$33,946) |
| 41001- MH-Public Guardian | (\$876) | - | \$5,546 | - | - | (\$20,595) |
| 41002- RUHS- Behavioral Health Treatment | (\$87,078) | - | \$179,283 | - | - | (\$724,473) |
| 41003- Detention | (\$9,393) | - | \$19,337 | - | - | (\$78,142) |
| 41004- MH Administration | \$423,102 | - | \$37,326 | - | \$303,045 | (\$12,644) |
| 41005- Mental Health Substance Abuse | (\$12,742) | - | \$26,233 | - | - | (\$106,006) |
| 42001- RUHS- Public Health | \$190,461 | \$353,121 | - | - | \$79,086 | (\$419,858) |
| 42002- California Childrens Services | \$73,250 | \$107,075 | - | - | - | (\$87,833) |
| 42004- Environmental Health | \$13,657 | \$138,211 | - | - | - | (\$194,266) |
| 42006- Animal Control Services | \$14,633 | \$148,083 | - | - | - | (\$208,142) |
| 40050-43001- RUHS - Medical Center | \$210,146 | - | - | \$1,476,297 | \$573,355 | (\$2,875,237) |
| 43002- Med Indigent Services Program | \$1,980 | - | - | \$17,471 | - | (\$27,748) |
| 43003- Correctional Health Systems | (\$6,794) | - | - | \$133,216 | - | (\$233,471) |
| 43006- RUHS - Community Health Clinics | (\$9,242) | - | - | \$181,261 | - | (\$317,672) |
| 40200-45001- Department of Waste Resources | \$9,577 | - | - | - | - | (\$182,575) |
| 51001- DPSS Administration | (\$48,835) | - | - | - | - | (\$2,747,029) |
| 21050-52001- Local Initiative Admin DCA | \$7,913 | \$12,910 | - | - | - | (\$11,508) |
| 21050-52002- DCA-Local Initiative Program | \$17,104 | \$25,060 | - | - | - | (\$20,596) |
| 21050-52003- DCA-Other Programs | \$1,142 | \$759 | - | - | - | - |



Date Printed: 7/1/2019

Human Resources Schedule 8.7

| <u> </u> | | Health Services Srvs | Mental Health | RUHS Srvs | | |
|---|--------------|-------------------------|----------------------|-------------|-------------|-----------------|
| Department 21450-53001- Office of Aging-Title III | Total | Team | Srvs Team \$8,095 | Team - | HR Direct | Direct Bills HR |
| 5 5 | (\$32,062) | - | \$8,095 | - | - | (\$00,011) |
| 54001- Veterans Services | \$4,478 | \$12,910 | - | - | - | (\$14,943) |
| 63001- Cooperative Extension | (\$2,672) | - | \$750 | - | - | (\$5,337) |
| 47200-72002- EDA-Custodial Services | (\$11,786) | - | - | - | - | (\$172,108) |
| 47210-72003- EDA-Maintenance Services | (\$11,411) | - | - | - | - | (\$166,627) |
| 47220-72004- EDA-Real Estate | (\$6,337) | - | - | - | - | (\$32,887) |
| 72005- EDA-Project Management | (\$3,048) | - | - | - | - | (\$29,598) |
| 45700-73004- Supply Services | \$300 | \$3,038 | - | - | - | (\$4,270) |
| 45300-73005- Fleet Services | \$625 | \$38,729 | - | - | - | (\$57,639) |
| 45620-73006- Central Mail Services | \$750 | \$7,594 | - | - | - | (\$10,674) |
| 45500-74001- Information Technology | (\$245,541) | - | - | - | - | (\$599,884) |
| 45520-74006- RCIT Communications Solutions | (\$1,433) | - | - | - | - | (\$33,089) |
| 22570-74009- RCIT Geographical Info System | (\$2,412) | - | - | - | - | (\$8,539) |
| 25400-931104- Regnl Parks & Open-Space Dist | (\$8,408) | - | - | - | - | (\$122,778) |
| 25800-938001- RCCFC - Agency | (\$1,121) | - | - | - | - | (\$23,897) |
| 40250-943001- WRMD Operations | \$18,047 | - | - | - | - | - |
| 15100-947200- Flood Cont Dist Admin | \$32,434 | - | - | - | - | (\$206,429) |
| 900101-915301- Various CSAs | \$1,262 | - | - | - | - | (\$26,309) |
| 00- All Other | (\$16,952) | - | - | - | - | (\$65,350) |
| 2nd Alloc Remains | (\$0) | \$0 | - | (\$0) | - | - |
| Totals | \$1,269,778 | \$1,072,272 | \$315,771 | \$1,808,246 | \$1,359,505 | (\$16,044,881) |
| Direct Billed | \$20,656,802 | | | | \$4,611,921 | \$16,044,881 |
| Total Full Functional Cost | \$21,926,580 | \$1,072,272 | \$315,771 | \$1,808,246 | \$5,971,426 | - |



Date Printed: 7/1/2019

Human Resources Schedule 8.7

| Department | Total | Health Services Srvs Team | Mental Health Srvs Team | RUHS Srvs Team | HR Direct | Direct Bills HR |
|---------------------------------------|----------------|---------------------------------|----------------------------|-------------------|---------------|-----------------|
| Less Direct Billed | (\$20,656,802) | | | | (\$4,611,921) | (\$16,044,881) |
| Less CSD Amounts | \$40,007 | (\$22,023) | (\$12,068) | - | - | \$272,001 |
| Total Receiving Department Allocation | \$1,309,786 | \$1,050,249 | \$303,703 | \$1,808,246 | \$1,359,505 | (\$15,772,880) |



Fiscal Year 2017-2018 Actuals For Use In Year 2019-2020

Narrative

County of Riverside 2 CFR part 200

Date Printed: 7/1/2019

Purchasing Schedule 9.1

The Purchasing department is a support function which assists County departments in acquiring equipment, furnishings, maintenance, construction and contractual services within pre-established budgetary constraints. This is accomplished through direct purchase, formal bid, negotiations or telephone quotations. Department costs are allocated through two service functions.

Purchasing Services Allocates costs based on the amount of expenditures per department (Approp 2-4). (exp)-

Purchasing Services Allocates costs based on the number of hours by business unit.

(units)-

Support Services- Allocates direct support costs to specific departments based on the direct cost of services.

Admin Salary Reimb- Allocates Admin Salary Reimbursement costs directly to the departments supported.



Date Printed: 7/1/2019

Purchasing Schedule 9.2

Revenue Reconciliation

| Account | Account Description | Amount | Off the Top | Direct Billed | General Government | Description |
|---------|------------------------------------|-----------------|-------------|---------------|-----------------------|-------------------------------|
| C/A | 572800 Intra-Miscellaneous | \$10,665 | - | - | \$10,665 572 | 2800 Intra-Miscellaneous |
| C/A | 572900 Intra-Personnel | \$1,458,432 | - | \$1,458,432 | - 572 | 2900 Intra-Personnel |
| C/A | 573500 Intra-Training | \$9,272 | - | - | \$9,272 573 | 3500 Intra-Training |
| | Total for (| C/A \$1,478,369 | | \$1,458,432 | \$19,937 | |
| REV | 777520 Reimb. for Services | \$997,921 | - | \$997,921 | - 777 | 7520 Reimb. for Services |
| REV | 778200 Interfnd Misc. | \$5,355 | - | - | \$5,355 778 | 3200 Interfnd Misc. |
| REV | 778280 Interfnd Reimb. for Service | \$111,293 | - | \$111,293 | 778 - Sei | 3280 Interfnd Reimb. for vice |
| REV | 778340 Interfnd Training | \$298 | - | - | \$298 778 | 3340 Interfnd Training |
| REV | 781360 Other Misc. Revenue | \$73,487 | - | - | \$73,487 78 | 1360 Other Misc. Revenue |
| | Total for R | EV \$1,188,354 | | \$1,109,214 | \$79,140 | |

| | Total per Books | \$2,666,723 |
|---|-------------------------|---------------|
| | Less General Government | (\$99,077) |
| | Less Off the Top | |
| - | Less Direct Billed | (\$2,567,646) |
| - | Difference | - |

Fiscal Year 2017-2018 Actuals For Use In Year 2019-2020

County of Riverside 2 CFR part 200

Date Printed: 7/1/2019

Purchasing Schedule 9.3

Labor Distribution Summary
No Labor Distribution



Date Printed: 7/1/2019

Purchasing Schedule 9.4

Schedule of costs to be allocated

| | | Amount | General & Admin | Purchasing Services (exp) | Purchasing Services (units) | Support Services | Admin Salary Reimb |
|-----------------------------------|---------|---------------|--------------------|------------------------------|-----------------------------------|---------------------|-----------------------|
| | Total % | <u>_</u> | 0.000% | 80.946% | 19.054% | 0.000% | 0.000% |
| Wages and Benefits Salaries | | \$845,087 | - | \$684,067 | \$161,020 | - | - |
| Benefits | | - | - | - | - | - | - |
| Wages and Benefits Subtotal | - | \$845,087 | - | \$684,067 | \$161,020 | - | - |
| Service And Supplies | DIST | I | | | | | |
| Sal & Ben Direct Support | PROP | \$2,555,363 | - | - | - | \$2,555,363 | - |
| Sal & Ben Direct Admin Sal Reimb | PROP | \$12,283 | - | - | - | - | \$12,283 |
| Services & Supplies | PROP | \$313,430 | - | \$253,722 | \$59,708 | - | - |
| 537080 Interfnd Exp-Misc | PROP | \$54 | - | \$44 | \$10 | - | - |
| 53260 Cap Lease - Purch Principal | PROP | \$84,402 | - | \$68,323 | \$16,079 | - | - |
| 533720 Cap Lease - Purch Interest | PROP | \$11,272 | - | \$9,125 | \$2,147 | - | - |
| 536910 Interfnd Exp - Fuel | PROP | \$39 | - | \$32 | \$7 | - | - |
| 572900 Intra Personnel | DISA | (\$1,458,432) | | | | | |
| 572800 Intra Misc | DISA | (\$10,665) | | | | | |
| 573500 Intra Training | DISA | (\$9,272) | | | | | |
| Services and Supplies Subtotal | _ | \$2,976,843 | - | \$331,246 | \$77,951 | \$2,555,363 | \$12,283 |
| Cost Adjustments | | ĺ | | | | | |
| 572900 Intra Personnel | DISA | \$1,458,432 | | | | | |
| 572800 Intra Misc | DISA | \$10,665 | | | | | |
| 573500 Intra Training | DISA | \$9,272 | | | | | |
| Cost Adjustments Subtotal | _ | - | | | | | |
| Reallocate Admin | | I | | | | | |
| Functional Costs | _ | \$3,821,930 | | \$1,015,313 | \$238,971 | \$2,555,363 | \$12,283 |



Date Printed: 7/1/2019

Purchasing Schedule 9.5

Service to Service Costs

| | | Second | Purchasing | Services | Support | Admin Salary |
|--|-------------------|----------|----------------|-----------|-------------|--------------|
| Department | First Incoming | Incoming | Services (exp) | (units) | Services | Reimb |
| 2- Equipment Depreciation | \$5,016 | - | \$4,060 | \$956 | • | |
| 11001- County Executive Office | \$4,660 | \$59 | \$3,820 | \$899 | - | |
| 13001- Auditor-Controller | \$2,832 | \$70 | \$2,349 | \$553 | - | - |
| 13002- Audits and Specialized Accounting | \$16,277 | \$65 | \$13,228 | \$3,114 | - | - |
| 13003- Payroll | (\$35) | \$13 | (\$17) | (\$4) | - | - |
| 15001- County Counsel | \$59,704 | \$59 | \$48,376 | \$11,387 | - | - |
| 11301- Human Resources | \$5,184 | \$195 | \$4,354 | \$1,025 | - | |
| 73001- Purchasing | - | \$138 | \$112 | \$26 | - | |
| 72007- EDA Parking | - | \$957 | \$775 | \$182 | - | |
| Subtotal | s \$93,638 | \$1,557 | \$77,057 | \$18,138 | - | |
| Functional Costs | \$3,821 | 930 | \$1,015,313 | \$238,971 | \$2,555,363 | \$12,283 |
| Total Allocated Costs | \$3,917 | 125 | \$1,092,370 | \$257,109 | \$2,555,363 | \$12,283 |

Date Printed: 7/1/2019

Purchasing Schedule 9.6.1

Detail Allocations - Purchasing Services (exp)

| Department | Allocation Units | Allocation Percent | 1st Allocation | Direct Billed | Department Allocation | 2nd Allocation | Total |
|---|---------------------|-----------------------|----------------|---------------|--------------------------|----------------|----------|
| 11001- County Executive Office | 21,192,000 | 0.656% | \$7,160 | - | \$7,160 | - | \$7,160 |
| 13001- Auditor-Controller | 2,095,988 | 0.065% | \$708 | - | \$708 | - | \$708 |
| 13002- Audits and Specialized Accounting | 527,880 | 0.016% | \$178 | - | \$178 | - | \$178 |
| 13003- Payroll | 800,252 | 0.025% | \$270 | - | \$270 | - | \$270 |
| 15001- County Counsel | 1,479,962 | 0.046% | \$500 | - | \$500 | - | \$500 |
| 11301- Human Resources | 6,291,443 | 0.195% | \$2,126 | - | \$2,126 | - | \$2,126 |
| 73001- Purchasing | 409,196 | 0.013% | \$138 | - | \$138 | - | \$138 |
| 72001- EDA FM - Admin | 1,938,689 | 0.060% | \$655 | - | \$655 | \$1 | \$656 |
| 72006- EDA Energy | 32,314,162 | 1.001% | \$10,917 | - | \$10,917 | \$13 | \$10,930 |
| 72007- EDA Parking | 1,047,863 | 0.032% | \$354 | - | \$354 | \$0 | \$354 |
| 10001- Board of Supervisors | 3,534,832 | 0.109% | \$1,194 | - | \$1,194 | \$1 | \$1,196 |
| 10002- Assessment Appeals Board | 455,765 | 0.014% | \$154 | - | \$154 | \$0 | \$154 |
| 11009- Contrib To Trial Court Funding | 26,487,710 | 0.820% | \$8,949 | - | \$8,949 | \$10 | \$8,959 |
| 11010- Contribution to Other Funds | 1,179,832 | 0.037% | \$399 | - | \$399 | \$0 | \$399 |
| 11014- County Contrib to Hlth & MH | 26,991,928 | 0.836% | \$9,119 | - | \$9,119 | \$11 | \$9,130 |
| 11021- Interest on Trans & Teeter | 7,097,204 | 0.220% | \$2,398 | - | \$2,398 | \$3 | \$2,401 |
| 11029- Legislative-Admin Support | 3,576,296 | 0.111% | \$1,208 | - | \$1,208 | \$1 | \$1,210 |
| 11033- Confidential Court Orders | 431,047 | 0.013% | \$146 | - | \$146 | \$0 | \$146 |
| 37050-11034- Teeter Debt Service | 2,099,630 | 0.065% | \$709 | - | \$709 | \$1 | \$710 |
| 30500-11035- Mitigation Project Operation | 20,000 | 0.001% | \$7 | - | \$7 | \$0 | \$7 |
| 22450-11036- Wc-Mshcp | 4,762,500 | 0.147% | \$1,609 | - | \$1,609 | \$2 | \$1,611 |
| 30500-11037- Devel. Impact Fee Op Org | 1,079,306 | 0.033% | \$365 | - | \$365 | \$0 | \$365 |



Date Printed: 7/1/2019

Purchasing Schedule 9.6.1

Detail Allocations - Purchasing Services (exp) (continued)

| Department | Allocation Units | Allocation Percent | 1st Allocation | Direct Billed | Department Allocation | 2nd Allocation | Total |
|---|---------------------|-----------------------|----------------|---------------|--------------------------|----------------|----------|
| 11038- EO Subfund Operations | 778,459 | 0.024% | \$263 | - | \$263 | \$0 | \$263 |
| 11039- Court Facilities | 5,408,697 | 0.167% | \$1,827 | - | \$1,827 | \$2 | \$1,829 |
| 35000-11040- Pension Obligation Bonds | 34,275,393 | 1.061% | \$11,580 | - | \$11,580 | \$14 | \$11,594 |
| 30700-11042- Cap Imp Prg-Capital Projects | 8,654,933 | 0.268% | \$2,924 | - | \$2,924 | \$3 | \$2,927 |
| 11043- Court Reporting Transcripts | 1,101,271 | 0.034% | \$372 | - | \$372 | \$0 | \$373 |
| 11044- Grand Jury Admin | 333,194 | 0.010% | \$113 | - | \$113 | \$0 | \$113 |
| 11050- Natl Pollutant Dschrg Elim Sys | 1,031,088 | 0.032% | \$348 | - | \$348 | \$0 | \$349 |
| 21410-11052- Comm Red Recid Grant | 90,406 | 0.003% | \$31 | - | \$31 | \$0 | \$31 |
| 11099- Indigent Defense | 10,989,821 | 0.340% | \$3,713 | - | \$3,713 | \$4 | \$3,717 |
| 22000-11303- Air Quality Division | 235,541 | 0.007% | \$80 | - | \$80 | \$0 | \$80 |
| 45860-11306- Delta Dental PPO | 7,105,844 | 0.220% | \$2,401 | - | \$2,401 | \$3 | \$2,404 |
| 46020-11307- Property Insurance | 6,111,859 | 0.189% | \$2,065 | - | \$2,065 | \$2 | \$2,067 |
| 46100-11308- Workers Compensation | 28,339,219 | 0.877% | \$9,574 | - | \$9,574 | \$11 | \$9,586 |
| 46000-11309- Malpractice Insurance | 5,228,975 | 0.162% | \$1,767 | - | \$1,767 | \$2 | \$1,769 |
| 45960-11310- Liability Insurance | 46,274,674 | 1.433% | \$15,634 | - | \$15,634 | \$18 | \$15,652 |
| 46080-11311- Unemployment Insurance | 2,974,753 | 0.092% | \$1,005 | - | \$1,005 | \$1 | \$1,006 |
| 46060-11312- STD Disability Insurance | 6,575,747 | 0.204% | \$2,222 | - | \$2,222 | \$3 | \$2,224 |
| 46040-11313- Safety Loss Control | 385,558 | 0.012% | \$130 | - | \$130 | \$0 | \$130 |
| 47000-11318- Temporary Assistance | 1,361,353 | 0.042% | \$460 | - | \$460 | \$1 | \$460 |
| 45800-11320- Exclusive Provider Option | 76,192,582 | 2.359% | \$25,742 | - | \$25,742 | \$30 | \$25,772 |
| 50000-11321- Internal Service Fund | 2,034,055 | 0.063% | \$687 | - | \$687 | \$1 | \$688 |
| 46100-11322- Employee Assistance Services | 498,796 | 0.015% | \$169 | - | \$169 | \$0 | \$169 |



Date Printed: 7/1/2019

Purchasing Schedule 9.6.1

Detail Allocations - Purchasing Services (exp) (continued)

| Department | Allocation Units | Allocation Percent | 1st Allocation | Direct Billed | Department Allocation | 2nd Allocation | Total |
|---|---------------------|-----------------------|----------------|---------------|--------------------------|----------------|----------|
| 45920-11325- Local Advantage Blythe Dental | 18,726 | 0.001% | \$6 | - | \$6 | \$0 | \$6 |
| 45900-11326- Local Advantage Plus Dental | 703,196 | 0.022% | \$238 | - | \$238 | \$0 | \$238 |
| 46120-11329- Occupational Health & Wellness | 1,012,254 | 0.031% | \$342 | - | \$342 | \$0 | \$342 |
| 46100-11330- Culture of Health | 419,844 | 0.013% | \$142 | - | \$142 | \$0 | \$142 |
| 22050-11501- CFD Assessment Dist Admin | 133,160 | 0.004% | \$45 | - | \$45 | \$0 | \$45 |
| 12001- Assessor | 5,988,177 | 0.185% | \$2,023 | - | \$2,023 | \$2 | \$2,025 |
| 12002- County Clerk-Recorder | 5,189,635 | 0.161% | \$1,753 | - | \$1,753 | \$2 | \$1,755 |
| 45100-12003- Records Mgmt & Archives Program | 897,396 | 0.028% | \$303 | - | \$303 | \$0 | \$304 |
| 33600-12004- CREST | 1,731,984 | 0.054% | \$585 | - | \$585 | \$1 | \$586 |
| 45100-12005- Archives | 14,706 | 0.000% | \$5 | - | \$5 | \$0 | \$5 |
| 14001- Treasurer-Tax Collector | 5,244,636 | 0.162% | \$1,772 | - | \$1,772 | \$2 | \$1,774 |
| 17001- Registrar of Voters | 5,682,875 | 0.176% | \$1,920 | - | \$1,920 | \$2 | \$1,922 |
| 21100-19001- AgencyAdministration | 1,376,451 | 0.043% | \$465 | - | \$465 | \$1 | \$466 |
| 21350-19002- HUD-CDBG Home Grants | 8,451,644 | 0.262% | \$2,855 | - | \$2,855 | \$3 | \$2,859 |
| 21550-19003- Workforce Development | 13,002,533 | 0.403% | \$4,393 | - | \$4,393 | \$5 | \$4,398 |
| 40600-19004- Housing Authority (County) | 1,029,275 | 0.032% | \$348 | - | \$348 | \$0 | \$348 |
| 21100-19005- Single Family Revenue Bond | 1,539,893 | 0.048% | \$520 | - | \$520 | \$1 | \$521 |
| 21250-19006- Home Grant Program | 2,483,538 | 0.077% | \$839 | - | \$839 | \$1 | \$840 |
| 21200-19007- EDA/County Free Library | 23,705,934 | 0.734% | \$8,009 | - | \$8,009 | \$9 | \$8,018 |
| 60045-19009- Successor Agency to the RDA | 52,049,035 | 1.612% | \$17,585 | - | \$17,585 | \$21 | \$17,605 |
| 21100-19010- Economic Development | 2,187,755 | 0.068% | \$739 | - | \$739 | \$1 | \$740 |
| 22100-19107- County Airports | 3,099,491 | 0.096% | \$1,047 | - | \$1,047 | \$1 | \$1,048 |

Date Printed: 7/1/2019

Purchasing Schedule 9.6.1

Detail Allocations - Purchasing Services (exp) (continued)

| Department | Allocation Units | Allocation Percent | 1st Allocation | Direct Billed | Department Allocation | 2nd Allocation | Total |
|--|---------------------|-----------------------|----------------|---------------|--------------------------|----------------|----------|
| 22200-19201- Fair And National Date Fest | 3,347,265 | 0.104% | \$1,131 | - | \$1,131 | \$1 | \$1,132 |
| 19301- Edward Dean Museum | 433,961 | 0.013% | \$147 | - | \$147 | \$0 | \$147 |
| 20001- Emergency Management | 13,789,560 | 0.427% | \$4,659 | - | \$4,659 | \$5 | \$4,664 |
| 22001- District Attorney | 14,737,913 | 0.456% | \$4,979 | - | \$4,979 | \$6 | \$4,985 |
| 22002- District Attorney Forensic | 453,054 | 0.014% | \$153 | - | \$153 | \$0 | \$153 |
| 23001- Riv Co Dep of Child Supt Svcs | 8,432,519 | 0.261% | \$2,849 | - | \$2,849 | \$3 | \$2,852 |
| 24001- Public Defender | 5,475,991 | 0.170% | \$1,850 | - | \$1,850 | \$2 | \$1,852 |
| 25001- Sheriff Administration | 1,983,249 | 0.061% | \$670 | - | \$670 | \$1 | \$671 |
| 25002- Sheriff Support | 12,001,548 | 0.372% | \$4,055 | - | \$4,055 | \$5 | \$4,059 |
| 25003- Sheriff Patrol | 67,274,145 | 2.083% | \$22,729 | - | \$22,729 | \$27 | \$22,755 |
| 25004- Sheriff Corrections | 43,721,970 | 1.354% | \$14,772 | - | \$14,772 | \$17 | \$14,789 |
| 25005- Sheriff Court Services | 4,246,901 | 0.132% | \$1,435 | - | \$1,435 | \$2 | \$1,436 |
| 25006- CAC Security | 350,288 | 0.011% | \$118 | - | \$118 | \$0 | \$118 |
| 25007- Ben Clark Training Center | 4,740,504 | 0.147% | \$1,602 | - | \$1,602 | \$2 | \$1,603 |
| 25010- Sheriff Coroner | 2,844,788 | 0.088% | \$961 | - | \$961 | \$1 | \$962 |
| 25011- Sheriff -Public Administrator | 494,942 | 0.015% | \$167 | - | \$167 | \$0 | \$167 |
| 22250-25051- Sheriff Cal-ID | 1,225,681 | 0.038% | \$414 | - | \$414 | \$0 | \$415 |
| 22250-25052- Sheriff Cal-DNA | 524,249 | 0.016% | \$177 | - | \$177 | \$0 | \$177 |
| 22250-25053- Sheriff Cal-Photo | 85,626 | 0.003% | \$29 | - | \$29 | \$0 | \$29 |
| 26001- Juvenile Hall | 9,179,535 | 0.284% | \$3,101 | - | \$3,101 | \$4 | \$3,105 |
| 26002- Probation | 18,709,621 | 0.579% | \$6,321 | - | \$6,321 | \$7 | \$6,328 |
| 26004- Court Placement Care | 1,129,652 | 0.035% | \$382 | - | \$382 | \$0 | \$382 |



Date Printed: 7/1/2019

Purchasing Schedule 9.6.1

Detail Allocations - Purchasing Services (exp) (continued)

| Department | Allocation Units | Allocation Percent | 1st Allocation | Direct Billed | Department Allocation | 2nd Allocation | Total |
|--|---------------------|-----------------------|----------------|---------------|--------------------------|----------------|----------|
| 26007- Administration & Support | 2,798,187 | 0.087% | \$945 | - | \$945 | \$1 | \$946 |
| 27002- Fire Protection | 115,095,150 | 3.564% | \$38,885 | - | \$38,885 | \$45 | \$38,931 |
| 27004- Fire Protection-Contract Svc | 159,475,922 | 4.938% | \$53,879 | - | \$53,879 | \$63 | \$53,942 |
| 28001- Agricultural Commisioner | 1,220,031 | 0.038% | \$412 | - | \$412 | \$0 | \$413 |
| 51215-29001- Local Agency Formation Comm | 250,111 | 0.008% | \$85 | - | \$85 | \$0 | \$85 |
| 20200-31002- TLMA Administrative Services | 5,598,435 | 0.173% | \$1,891 | - | \$1,891 | \$2 | \$1,894 |
| 20200-31003- Consolidated Counter Services | 601,508 | 0.019% | \$203 | - | \$203 | \$0 | \$203 |
| 20200-31005- Environmental Programs | 3,407 | 0.000% | \$1 | - | \$1 | \$0 | \$1 |
| 20250-31101- Building & Safety | 4,019,934 | 0.124% | \$1,358 | - | \$1,358 | \$2 | \$1,360 |
| 31201- Planning | 5,562,670 | 0.172% | \$1,879 | - | \$1,879 | \$2 | \$1,882 |
| 20000-31301- Transportation | 24,122,576 | 0.747% | \$8,150 | - | \$8,150 | \$10 | \$8,159 |
| 31302- Surveyor | 653,036 | 0.020% | \$221 | - | \$221 | \$0 | \$221 |
| 22400-31304- Supervisorial Dist No 4 | 381,944 | 0.012% | \$129 | - | \$129 | \$0 | \$129 |
| 20008-31307- Transportation Equipment | 6,039,620 | 0.187% | \$2,040 | - | \$2,040 | \$2 | \$2,043 |
| 22650-31308- TLMA ALUC | 146,989 | 0.005% | \$50 | - | \$50 | \$0 | \$50 |
| 31401- Code Enforcement | 4,192,399 | 0.130% | \$1,416 | - | \$1,416 | \$2 | \$1,418 |
| 41001- MH-Public Guardian | 1,909,962 | 0.059% | \$645 | - | \$645 | \$1 | \$646 |
| 41002- RUHS- Behavioral Health Treatment | 191,264,229 | 5.922% | \$64,619 | - | \$64,619 | \$75 | \$64,694 |
| 41003- Detention | 5,103,952 | 0.158% | \$1,724 | - | \$1,724 | \$2 | \$1,726 |
| 41004- MH Administration | 15,361,413 | 0.476% | \$5,190 | - | \$5,190 | \$6 | \$5,196 |
| 41005- Mental Health Substance Abuse | 38,578,742 | 1.195% | \$13,034 | - | \$13,034 | \$15 | \$13,049 |
| 42001- RUHS- Public Health | 24,144,758 | 0.748% | \$8,157 | - | \$8,157 | \$10 | \$8,167 |

Date Printed: 7/1/2019

Purchasing Schedule 9.6.1

Detail Allocations - Purchasing Services (exp) (continued)

| Department | Allocation Units | Allocation Percent | 1st Allocation | Direct Billed | Department Allocation | 2nd Allocation | Total |
|--|---------------------|-----------------------|----------------|---------------|--------------------------|----------------|-----------|
| 42002- California Childrens Services | 6,075,587 | 0.188% | \$2,053 | - | \$2,053 | \$2 | \$2,055 |
| 42004- Environmental Health | 7,021,046 | 0.217% | \$2,372 | - | \$2,372 | \$3 | \$2,375 |
| 42006- Animal Control Services | 7,941,309 | 0.246% | \$2,683 | - | \$2,683 | \$3 | \$2,686 |
| 40050-43001- RUHS - Medical Center | 259,380,976 | 8.031% | \$87,632 | - | \$87,632 | \$102 | \$87,735 |
| 43002- Med Indigent Services Program | 4,237,123 | 0.131% | \$1,432 | - | \$1,432 | \$2 | \$1,433 |
| 43003- Correctional Health Systems | 9,958,221 | 0.308% | \$3,364 | - | \$3,364 | \$4 | \$3,368 |
| 43006- RUHS - Community Health Clinics | 7,602,731 | 0.235% | \$2,569 | - | \$2,569 | \$3 | \$2,572 |
| 40200-45001- Department of Waste Resources | 71,494,725 | 2.214% | \$24,155 | - | \$24,155 | \$28 | \$24,183 |
| 51001- DPSS Administration | 238,714,110 | 7.392% | \$80,650 | - | \$80,650 | \$94 | \$80,744 |
| 51003- DPSS Categorical Aid | 347,541,184 | 10.761% | \$117,417 | - | \$117,417 | \$137 | \$117,554 |
| 51004- DPSS Other Aid | 2,738,441 | 0.085% | \$925 | - | \$925 | \$1 | \$926 |
| 21300-51006- DPSS - Homeless | 11,371,571 | 0.352% | \$3,842 | - | \$3,842 | \$4 | \$3,846 |
| 21050-52001- Local Initiative Admin DCA | 1,140,970 | 0.035% | \$385 | - | \$385 | \$0 | \$386 |
| 21050-52002- DCA-Local Initiative Program | 3,678,080 | 0.114% | \$1,243 | - | \$1,243 | \$1 | \$1,244 |
| 21050-52003- DCA-Other Programs | 231,668 | 0.007% | \$78 | - | \$78 | \$0 | \$78 |
| 21450-53001- Office of Aging-Title III | 6,904,846 | 0.214% | \$2,333 | - | \$2,333 | \$3 | \$2,336 |
| 54001- Veterans Services | 448,843 | 0.014% | \$152 | - | \$152 | \$0 | \$152 |
| 63001- Cooperative Extension | 334,215 | 0.010% | \$113 | - | \$113 | \$0 | \$113 |
| 47200-72002- EDA-Custodial Services | 3,566,071 | 0.110% | \$1,205 | - | \$1,205 | \$1 | \$1,206 |
| 47210-72003- EDA-Maintenance Services | 13,976,155 | 0.433% | \$4,722 | - | \$4,722 | \$6 | \$4,727 |
| 47220-72004- EDA-Real Estate | 67,088,259 | 2.077% | \$22,666 | - | \$22,666 | \$26 | \$22,692 |
| 72005- EDA-Project Management | 3,237,066 | 0.100% | \$1,094 | - | \$1,094 | \$1 | \$1,095 |

Date Printed: 7/1/2019

Purchasing Schedule 9.6.1

Detail Allocations - Purchasing Services (exp) (continued)

| | Allocation Units | Allocation Percent | 1st Allocation | Direct Billed | Department Allocation | 2nd Allocation | Total |
|---|---------------------|-----------------------|----------------|---------------|--------------------------|----------------|-------------|
| Department 72008- EDA-Capital Projects | | 1.734% | \$18,923 | Direct Billed | \$18,923 | \$22 | \$18,945 |
| , , | 56,009,175 | | . , | - | . , | • | |
| 45700-73004- Supply Services | 4,332,065 | 0.134% | \$1,464 | - | \$1,464 | \$2 | \$1,465 |
| 45300-73005- Fleet Services | 32,562,582 | 1.008% | \$11,001 | - | \$11,001 | \$13 | \$11,014 |
| 45620-73006- Central Mail Services | 2,373,345 | 0.073% | \$802 | - | \$802 | \$1 | \$803 |
| 45500-74001- Information Technology | 44,450,377 | 1.376% | \$15,018 | - | \$15,018 | \$18 | \$15,035 |
| 74004- RCIT Pass Thru | 14,528,827 | 0.450% | \$4,909 | - | \$4,909 | \$6 | \$4,914 |
| 45520-74006- RCIT Communications Solutions | 12,478,604 | 0.386% | \$4,216 | - | \$4,216 | \$5 | \$4,221 |
| 22570-74009- RCIT Geographical Info System | 717,037 | 0.022% | \$242 | - | \$242 | \$0 | \$243 |
| 925002- CORAL-General Govt | 64,070,577 | 1.984% | \$21,646 | - | \$21,646 | \$25 | \$21,672 |
| 25400-931104- Regnl Parks & Open-Space Dist | 10,219,027 | 0.316% | \$3,453 | - | \$3,453 | \$4 | \$3,457 |
| 51470-937001- Van Horn Regional Treatment | 155,841 | 0.005% | \$53 | - | \$53 | \$0 | \$53 |
| 25800-938001- RCCFC - Agency | 13,900,008 | 0.430% | \$4,696 | - | \$4,696 | \$5 | \$4,702 |
| 40250-943001- WRMD Operations | 10,645 | 0.000% | \$4 | - | \$4 | \$0 | \$4 |
| 15100-947200- Flood Cont Dist Admin | 51,349,050 | 1.590% | \$17,348 | - | \$17,348 | \$20 | \$17,369 |
| 51360-960001- Law Library | 1,097,077 | 0.034% | \$371 | - | \$371 | \$0 | \$371 |
| 900101-915301- Various CSAs | 12,560,215 | 0.389% | \$4,243 | - | \$4,243 | \$5 | \$4,248 |
| 00- All Other | 484,585,532 | 15.005% | \$163,718 | - | \$163,718 | \$191 | \$163,909 |
| 2nd Alloc Remains | 0 | 0.000% | - | - | - | (\$0) | (\$0) |
| Subtotals | 3,229,548,959 | 100.000% | \$1,091,109 | | \$1,091,109 | \$1,260 | \$1,092,370 |
| Direct Billed | | | | | | | |
| Total Full Functional Cost | | | | | \$1,091,109 | | \$1,092,370 |

Allocation Basis: Expenditures per dept (Approp 2-4)



Date Printed: 7/1/2019

Purchasing Schedule 9.6.2

Detail Allocations - Purchasing Services (units)

| Department | Allocation Units | Allocation Percent | 1st Allocation | Direct Billed | Department Allocation | 2nd Allocation | Total |
|---|---------------------|-----------------------|----------------|---------------|--------------------------|----------------|----------|
| 11001- County Executive Office | 316 | 13.211% | \$33,926 | - | \$33,926 | - | \$33,926 |
| 13001- Auditor-Controller | 60 | 2.512% | \$6,452 | - | \$6,452 | - | \$6,452 |
| 15001- County Counsel | 14 | 0.586% | \$1,505 | - | \$1,505 | - | \$1,505 |
| 11301- Human Resources | 281 | 11.745% | \$30,163 | - | \$30,163 | - | \$30,163 |
| 72001- EDA FM - Admin | 32 | 1.340% | \$3,441 | - | \$3,441 | \$6 | \$3,447 |
| 10001- Board of Supervisors | 9 | 0.366% | \$941 | - | \$941 | \$2 | \$942 |
| 12001- Assessor | 129 | 5.381% | \$13,818 | - | \$13,818 | \$22 | \$13,840 |
| 14001- Treasurer-Tax Collector | 186 | 7.767% | \$19,947 | - | \$19,947 | \$32 | \$19,979 |
| 17001- Registrar of Voters | 56 | 2.324% | \$5,968 | - | \$5,968 | \$10 | \$5,978 |
| 21100-19001- AgencyAdministration | 7 | 0.293% | \$753 | - | \$753 | \$1 | \$754 |
| 20001- Emergency Management | 125 | 5.234% | \$13,441 | - | \$13,441 | \$22 | \$13,463 |
| 22001- District Attorney | 40 | 1.654% | \$4,247 | - | \$4,247 | \$7 | \$4,254 |
| 23001- Riv Co Dep of Child Supt Svcs | 174 | 7.265% | \$18,657 | - | \$18,657 | \$30 | \$18,687 |
| 25002- Sheriff Support | 232 | 9.693% | \$24,894 | - | \$24,894 | \$40 | \$24,934 |
| 26007- Administration & Support | 6 | 0.230% | \$591 | - | \$591 | \$1 | \$592 |
| 27002- Fire Protection | 1 | 0.021% | \$54 | - | \$54 | \$0 | \$54 |
| 28001- Agricultural Commisioner | 4 | 0.147% | \$376 | - | \$376 | \$1 | \$377 |
| 20200-31002- TLMA Administrative Services | 14 | 0.565% | \$1,452 | - | \$1,452 | \$2 | \$1,454 |
| 41004- MH Administration | 1 | 0.027% | \$70 | - | \$70 | \$0 | \$70 |
| 42001- RUHS- Public Health | 11 | 0.440% | \$1,129 | - | \$1,129 | \$2 | \$1,131 |
| 42004- Environmental Health | 6 | 0.251% | \$645 | - | \$645 | \$1 | \$646 |
| 42006- Animal Control Services | 43 | 1.780% | \$4,570 | - | \$4,570 | \$7 | \$4,577 |



Date Printed: 7/1/2019

Purchasing Schedule 9.6.2

Detail Allocations - Purchasing Services (units) (continued)

| Department | Allocation Units | Allocation Percent | 1st Allocation | Direct Billed | Department Allocation | 2nd Allocation | Total |
|---|---------------------|-----------------------|----------------|---------------|--------------------------|----------------|-----------|
| 40050-43001- RUHS - Medical Center | 230 | 9.624% | \$24,716 | - | \$24,716 | | \$24,756 |
| 43006- RUHS - Community Health Clinics | 5 | 0.209% | \$538 | - | \$538 | \$1 | \$539 |
| 40200-45001- Department of Waste Resources | 134 | 5.611% | \$14,409 | - | \$14,409 | \$23 | \$14,432 |
| 51001- DPSS Administration | 6 | 0.230% | \$591 | - | \$591 | \$1 | \$592 |
| 21050-52001- Local Initiative Admin DCA | 5 | 0.209% | \$538 | - | \$538 | \$1 | \$539 |
| 21450-53001- Office of Aging-Title III | 37 | 1.549% | \$3,979 | - | \$3,979 | \$6 | \$3,985 |
| 54001- Veterans Services | 1 | 0.042% | \$108 | - | \$108 | \$0 | \$108 |
| 45700-73004- Supply Services | 77 | 3.224% | \$8,280 | - | \$8,280 | \$13 | \$8,293 |
| 45300-73005- Fleet Services | 24 | 1.005% | \$2,581 | - | \$2,581 | \$4 | \$2,585 |
| 45620-73006- Central Mail Services | 22 | 0.921% | \$2,366 | - | \$2,366 | \$4 | \$2,369 |
| 45500-74001- Information Technology | 31 | 1.298% | \$3,333 | - | \$3,333 | \$5 | \$3,339 |
| 25400-931104- Regnl Parks & Open-Space Dist | 32 | 1.340% | \$3,441 | - | \$3,441 | \$6 | \$3,447 |
| 25800-938001- RCCFC - Agency | 7 | 0.293% | \$753 | - | \$753 | \$1 | \$754 |
| 15100-947200- Flood Cont Dist Admin | 39 | 1.612% | \$4,140 | - | \$4,140 | \$7 | \$4,147 |
| 2nd Alloc Remains | 0 | 0.000% | - | - | - | \$0 | \$0 |
| Subtotals | 2,388 | 100.000% | \$256,812 | | \$256,812 | \$297 | \$257,109 |
| Direct Billed | | | | | | | |
| Total Full Functional Cost | | | | | \$256,812 | | \$257,109 |

Allocation Basis: Hours by Business Unit



Date Printed: 7/1/2019

Purchasing Schedule 9.6.3

Detail Allocations - Support Services

| Department | Allocation Units | Allocation Percent | 1st Allocation | Direct Billed | Department Allocation | 2nd Allocation | Total |
|--|---------------------|-----------------------|----------------|---------------|--------------------------|----------------|-------------|
| 72001- EDA FM - Admin | 67,356 | 2.636% | \$67,356 | (\$67,356) | (\$0) | - | (\$0) |
| 10001- Board of Supervisors | 1,650 | 0.065% | \$1,650 | (\$1,650) | (\$0) | - | (\$0) |
| 25002- Sheriff Support | 136,111 | 5.326% | \$136,111 | (\$136,111) | (\$0) | - | (\$0) |
| 26007- Administration & Support | 142,486 | 5.576% | \$142,486 | (\$142,486) | (\$0) | - | (\$0) |
| 27002- Fire Protection | 314,440 | 12.305% | \$314,440 | (\$314,440) | (\$0) | - | (\$0) |
| 20200-31002- TLMA Administrative Services | 111,293 | 4.355% | \$111,293 | (\$111,293) | (\$0) | - | (\$0) |
| 41004- MH Administration | 281,481 | 11.015% | \$281,481 | (\$281,481) | (\$0) | - | (\$0) |
| 42001- RUHS- Public Health | 153,249 | 5.997% | \$153,249 | (\$153,249) | (\$0) | - | (\$0) |
| 40050-43001- RUHS - Medical Center | 249,257 | 9.754% | \$249,257 | (\$249,257) | (\$0) | - | (\$0) |
| 40200-45001- Department of Waste Resources | 87,048 | 3.406% | \$87,048 | (\$87,048) | (\$0) | - | (\$0) |
| 51001- DPSS Administration | 361,660 | 14.153% | \$361,660 | (\$361,660) | (\$0) | - | (\$0) |
| 45700-73004- Supply Services | 47,793 | 1.870% | \$47,793 | (\$47,793) | (\$0) | - | (\$0) |
| 45300-73005- Fleet Services | 115,624 | 4.525% | \$115,624 | (\$115,624) | (\$0) | - | (\$0) |
| 45500-74001- Information Technology | 438,145 | 17.146% | \$438,145 | (\$438,145) | (\$0) | - | (\$0) |
| 25800-938001- RCCFC - Agency | 47,771 | 1.869% | \$47,771 | (\$47,771) | (\$0) | - | (\$0) |
| Subtotals | 2,555,364 | 100.000% | \$2,555,363 | (\$2,555,364) | (\$1) | | (\$1) |
| Direct Billed | | | | | \$2,555,364 | | \$2,555,364 |
| Total Full Functional Cost | | | | | \$2,555,363 | | \$2,555,363 |

Allocation Basis: Direct Cost of Services




Date Printed: 7/1/2019

Purchasing Schedule 9.6.4

Detail Allocations - Admin Salary Reimb

| | | Allocation | Allocation | Department | | | | |
|-----------------------------|----------------|------------|------------|----------------|---------------|------------|----------------|----------|
| Department | | Units | Percent | 1st Allocation | Direct Billed | Allocation | 2nd Allocation | Total |
| 45300-73005- Fleet Services | | 12,283 | 100.000% | \$12,283 | (\$12,283) | | | - |
| - | Subtotals | 12,283 | 100.000% | \$12,283 | (\$12,283) | | | |
| | Direct Billed | | | | | \$12,28 | 3 | \$12,283 |
| Total Full F | unctional Cost | | | | | \$12,28 | 3 | \$12,283 |

Allocation Basis: Direct Costs



Date Printed: 7/1/2019

Purchasing Schedule 9.7

Summary of Allocated Costs

| Department | Total | Purchasing Services (exp) | Purchasing Services (units) | Support Services | Admin Salary Reimb |
|---|----------|------------------------------|-----------------------------------|---------------------|-----------------------|
| 11001- County Executive Office | \$41,086 | \$7,160 | \$33,926 | - | - |
| 13001- Auditor-Controller | \$7,160 | \$708 | \$6,452 | - | - |
| 13002- Audits and Specialized Accounting | \$178 | \$178 | - | - | - |
| 13003- Payroll | \$270 | \$270 | - | - | - |
| 15001- County Counsel | \$2,005 | \$500 | \$1,505 | - | - |
| 11301- Human Resources | \$32,288 | \$2,126 | \$30,163 | - | - |
| 73001- Purchasing | \$138 | \$138 | - | - | - |
| 72001- EDA FM - Admin | \$4,102 | \$656 | \$3,447 | (\$0) | - |
| 72006- EDA Energy | \$10,930 | \$10,930 | - | - | - |
| 72007- EDA Parking | \$354 | \$354 | - | - | - |
| Subtotal for CSD | \$98,513 | \$23,021 | \$75,493 | (\$0) | - |
| | Į. | | | | |
| 10001- Board of Supervisors | \$2,138 | \$1,196 | \$942 | (\$0) | - |
| 10002- Assessment Appeals Board | \$154 | \$154 | - | - | - |
| 11009- Contrib To Trial Court Funding | \$8,959 | \$8,959 | - | - | - |
| 11010- Contribution to Other Funds | \$399 | \$399 | - | - | - |
| 11014- County Contrib to Hlth & MH | \$9,130 | \$9,130 | - | - | - |
| 11021- Interest on Trans & Teeter | \$2,401 | \$2,401 | - | - | - |
| 11029- Legislative-Admin Support | \$1,210 | \$1,210 | - | - | - |
| 11033- Confidential Court Orders | \$146 | \$146 | - | - | - |
| 37050-11034- Teeter Debt Service | \$710 | \$710 | - | - | - |
| 30500-11035- Mitigation Project Operation | \$7 | \$7 | - | - | - |
| 22450-11036- Wc-Mshcp | \$1,611 | \$1,611 | - | - | - |



Date Printed: 7/1/2019

Purchasing Schedule 9.7

| Department | Total | Purchasing Services (exp) | Purchasing Services (units) | Support Services | Admin Salary Reimb |
|---|----------|------------------------------|-----------------------------------|---------------------|-----------------------|
| 30500-11037- Devel. Impact Fee Op Org | \$365 | \$365 | - | | |
| 11038- EO Subfund Operations | \$263 | \$263 | - | | |
| 11039- Court Facilities | \$1,829 | \$1,829 | - | | |
| 35000-11040- Pension Obligation Bonds | \$11,594 | \$11,594 | - | | |
| 30700-11042- Cap Imp Prg-Capital Projects | \$2,927 | \$2,927 | - | | |
| 11043- Court Reporting Transcripts | \$373 | \$373 | - | | |
| 11044- Grand Jury Admin | \$113 | \$113 | - | | |
| 11050- Natl Pollutant Dschrg Elim Sys | \$349 | \$349 | - | | |
| 21410-11052- Comm Red Recid Grant | \$31 | \$31 | - | | |
| 11099- Indigent Defense | \$3,717 | \$3,717 | - | | |
| 22000-11303- Air Quality Division | \$80 | \$80 | - | | |
| 45860-11306- Delta Dental PPO | \$2,404 | \$2,404 | - | | |
| 46020-11307- Property Insurance | \$2,067 | \$2,067 | - | | |
| 46100-11308- Workers Compensation | \$9,586 | \$9,586 | - | | |
| 46000-11309- Malpractice Insurance | \$1,769 | \$1,769 | - | | |
| 45960-11310- Liability Insurance | \$15,652 | \$15,652 | - | | |
| 46080-11311- Unemployment Insurance | \$1,006 | \$1,006 | - | | |
| 46060-11312- STD Disability Insurance | \$2,224 | \$2,224 | - | | |
| 46040-11313- Safety Loss Control | \$130 | \$130 | - | | |
| 47000-11318- Temporary Assistance | \$460 | \$460 | - | | |
| 45800-11320- Exclusive Provider Option | \$25,772 | \$25,772 | - | | |
| 50000-11321- Internal Service Fund | \$688 | \$688 | - | | |
| 46100-11322- Employee Assistance Services | \$169 | \$169 | - | | |



Date Printed: 7/1/2019

Purchasing Schedule 9.7

| Department | Total | Purchasing Services (exp) | Purchasing Services (units) | Support Services | Admin Salary Reimb |
|---|----------|------------------------------|-----------------------------------|---------------------|-----------------------|
| 45920-11325- Local Advantage Blythe Dental | \$6 | \$6 | - | | |
| 45900-11326- Local Advantage Plus Dental | \$238 | \$238 | - | | |
| 46120-11329- Occupational Health & Wellness | \$342 | \$342 | - | | |
| 46100-11330- Culture of Health | \$142 | \$142 | - | | |
| 22050-11501- CFD Assessment Dist Admin | \$45 | \$45 | - | | |
| 12001- Assessor | \$15,865 | \$2,025 | \$13,840 | | |
| 12002- County Clerk-Recorder | \$1,755 | \$1,755 | - | | |
| 45100-12003- Records Mgmt & Archives | \$304 | \$304 | - | | |
| Program 33600-12004- CREST | \$586 | \$586 | - | | |
| 45100-12005- Archives | \$5 | \$5 | - | | |
| 14001- Treasurer-Tax Collector | \$21,753 | \$1,774 | \$19,979 | | |
| 17001- Registrar of Voters | \$7,900 | \$1,922 | \$5,978 | | |
| 21100-19001- AgencyAdministration | \$1,220 | \$466 | \$754 | | |
| 21350-19002- HUD-CDBG Home Grants | \$2,859 | \$2,859 | - | | |
| 21550-19003- Workforce Development | \$4,398 | \$4,398 | - | | |
| 40600-19004- Housing Authority (County) | \$348 | \$348 | - | | |
| 21100-19005- Single Family Revenue Bond | \$521 | \$521 | - | | |
| 21250-19006- Home Grant Program | \$840 | \$840 | - | | |
| 21200-19007- EDA/County Free Library | \$8,018 | \$8,018 | - | | |
| 60045-19009- Successor Agency to the RDA | \$17,605 | \$17,605 | - | | |
| 21100-19010- Economic Development | \$740 | \$740 | - | | |
| 22100-19107- County Airports | \$1,048 | \$1,048 | - | | |
| 22200-19201- Fair And National Date Fest | \$1,132 | \$1,132 | - | | |



Date Printed: 7/1/2019

Purchasing Schedule 9.7

| Department | Total | Purchasing Services (exp) | Purchasing Services (units) | Support Services | Admin Salary Reimb |
|--------------------------------------|----------|------------------------------|-----------------------------------|---------------------|-----------------------|
| 19301- Edward Dean Museum | \$147 | \$147 | - | - | - |
| 20001- Emergency Management | \$18,127 | \$4,664 | \$13,463 | - | - |
| 22001- District Attorney | \$9,239 | \$4,985 | \$4,254 | - | - |
| 22002- District Attorney Forensic | \$153 | \$153 | - | - | - |
| 23001- Riv Co Dep of Child Supt Svcs | \$21,539 | \$2,852 | \$18,687 | - | - |
| 24001- Public Defender | \$1,852 | \$1,852 | - | - | - |
| 25001- Sheriff Administration | \$671 | \$671 | - | - | - |
| 25002- Sheriff Support | \$28,993 | \$4,059 | \$24,934 | (\$0) | - |
| 25003- Sheriff Patrol | \$22,755 | \$22,755 | - | - | - |
| 25004- Sheriff Corrections | \$14,789 | \$14,789 | - | - | - |
| 25005- Sheriff Court Services | \$1,436 | \$1,436 | - | - | - |
| 25006- CAC Security | \$118 | \$118 | - | - | - |
| 25007- Ben Clark Training Center | \$1,603 | \$1,603 | - | - | - |
| 25010- Sheriff Coroner | \$962 | \$962 | - | - | - |
| 25011- Sheriff -Public Administrator | \$167 | \$167 | - | - | - |
| 22250-25051- Sheriff Cal-ID | \$415 | \$415 | - | - | - |
| 22250-25052- Sheriff Cal-DNA | \$177 | \$177 | - | - | - |
| 22250-25053- Sheriff Cal-Photo | \$29 | \$29 | - | - | - |
| 26001- Juvenile Hall | \$3,105 | \$3,105 | - | - | - |
| 26002- Probation | \$6,328 | \$6,328 | - | - | - |
| 26004- Court Placement Care | \$382 | \$382 | - | - | - |
| 26007- Administration & Support | \$1,539 | \$946 | \$592 | (\$0) | - |
| 27002- Fire Protection | \$38,984 | \$38,931 | \$54 | (\$0) | - |



Date Printed: 7/1/2019

Purchasing Schedule 9.7

| Department | Total | Purchasing Services (exp) | Purchasing Services (units) | Support Services | Admin Salary Reimb |
|--|----------|------------------------------|-----------------------------------|---------------------|-----------------------|
| 27004- Fire Protection-Contract Svc | \$53,942 | \$53,942 | - | - | - |
| 28001- Agricultural Commisioner | \$790 | \$413 | \$377 | - | - |
| 51215-29001- Local Agency Formation Comm | \$85 | \$85 | - | - | - |
| 20200-31002- TLMA Administrative Services | \$3,348 | \$1,894 | \$1,454 | (\$0) | - |
| 20200-31003- Consolidated Counter Services | \$203 | \$203 | - | - | - |
| 20200-31005- Environmental Programs | \$1 | \$1 | - | - | - |
| 20250-31101- Building & Safety | \$1,360 | \$1,360 | - | - | - |
| 31201- Planning | \$1,882 | \$1,882 | - | - | - |
| 20000-31301- Transportation | \$8,159 | \$8,159 | - | - | - |
| 31302- Surveyor | \$221 | \$221 | - | - | - |
| 22400-31304- Supervisorial Dist No 4 | \$129 | \$129 | - | - | - |
| 20008-31307- Transportation Equipment | \$2,043 | \$2,043 | - | - | - |
| 22650-31308- TLMA ALUC | \$50 | \$50 | - | - | - |
| 31401- Code Enforcement | \$1,418 | \$1,418 | - | - | - |
| 41001- MH-Public Guardian | \$646 | \$646 | - | - | - |
| 41002- RUHS- Behavioral Health Treatment | \$64,694 | \$64,694 | - | - | - |
| 41003- Detention | \$1,726 | \$1,726 | - | - | - |
| 41004- MH Administration | \$5,266 | \$5,196 | \$70 | (\$0) | - |
| 41005- Mental Health Substance Abuse | \$13,049 | \$13,049 | - | - | - |
| 42001- RUHS- Public Health | \$9,298 | \$8,167 | \$1,131 | (\$0) | - |
| 42002- California Childrens Services | \$2,055 | \$2,055 | - | - | - |
| 42004- Environmental Health | \$3,021 | \$2,375 | \$646 | - | - |
| 42006- Animal Control Services | \$7,264 | \$2,686 | \$4,577 | - | - |



Date Printed: 7/1/2019

Purchasing Schedule 9.7

| İ | i | | | |
|-----------|---|--|---|--|
| Total | Purchasing Services (exp) | Purchasing Services (units) | Support Services | Admin Salary Reimb |
| \$112,490 | \$87,735 | \$24,756 | (\$0) | - |
| \$1,433 | \$1,433 | - | - | - |
| \$3,368 | \$3,368 | - | - | - |
| \$3,110 | \$2,572 | \$539 | - | - |
| \$38,615 | \$24,183 | \$14,432 | (\$0) | - |
| \$81,336 | \$80,744 | \$592 | (\$0) | - |
| \$117,554 | \$117,554 | - | - | - |
| \$926 | \$926 | - | - | - |
| \$3,846 | \$3,846 | - | - | - |
| \$924 | \$386 | \$539 | - | - |
| \$1,244 | \$1,244 | - | - | - |
| \$78 | \$78 | - | - | - |
| \$6,321 | \$2,336 | \$3,985 | - | - |
| \$260 | \$152 | \$108 | - | - |
| \$113 | \$113 | - | - | - |
| \$1,206 | \$1,206 | - | - | - |
| \$4,727 | \$4,727 | - | - | - |
| \$22,692 | \$22,692 | - | - | - |
| \$1,095 | \$1,095 | - | - | - |
| \$18,945 | \$18,945 | - | - | - |
| \$9,759 | \$1,465 | \$8,293 | (\$0) | - |
| \$13,599 | \$11,014 | \$2,585 | (\$0) | - |
| \$3,172 | \$803 | \$2,369 | - | - |
| | \$1,433 \$3,368 \$3,110 \$38,615 \$81,336 \$117,554 \$926 \$3,846 \$924 \$1,244 \$78 \$6,321 \$260 \$113 \$1,206 \$4,727 \$22,692 \$1,095 \$18,945 \$9,759 | Total Services (exp) \$112,490 \$87,735 \$1,433 \$1,433 \$3,368 \$3,368 \$3,110 \$2,572 \$38,615 \$24,183 \$81,336 \$80,744 \$117,554 \$117,554 \$926 \$926 \$3,846 \$3,846 \$924 \$386 \$1,244 \$1,244 \$78 \$78 \$6,321 \$2,336 \$260 \$152 \$113 \$113 \$1,206 \$1,206 \$4,727 \$4,727 \$22,692 \$1,095 \$18,945 \$18,945 \$9,759 \$1,465 \$13,599 \$11,014 | Total Services (exp) (units) \$112,490 \$87,735 \$24,756 \$1,433 \$1,433 - \$3,368 \$3,368 - \$3,110 \$2,572 \$539 \$38,615 \$24,183 \$14,432 \$81,336 \$80,744 \$592 \$117,554 \$117,554 - \$926 \$926 - \$3,846 \$3,846 - \$924 \$386 \$539 \$1,244 \$1,244 - \$6,321 \$2,336 \$3,985 \$260 \$152 \$108 \$113 \$113 - \$4,727 \$4,727 - \$22,692 \$22,692 - \$1,095 \$1,095 - \$18,945 \$18,945 - \$9,759 \$1,465 \$8,293 \$13,599 \$11,014 \$2,585 | Total Purchasing Services (exp) Services (units) Support Services \$112,490 \$87,735 \$24,756 (\$0) \$1,433 \$1,433 - - \$3,368 \$3,368 - - \$3,310 \$2,572 \$539 - \$38,615 \$24,183 \$14,432 (\$0) \$81,336 \$80,744 \$592 (\$0) \$117,554 \$117,554 - - \$926 \$926 - - \$3,846 \$3,846 - - \$924 \$386 \$539 - \$1,244 \$1,244 - - \$78 \$78 - - \$6,321 \$2,336 \$3,985 - \$260 \$152 \$108 - \$113 \$113 - - \$1,206 \$1,206 - - \$4,727 \$4,727 - - \$22,692 \$22,692 - |



Date Printed: 7/1/2019

Purchasing Schedule 9.7

| Department | Total | Purchasing Services (exp) | Purchasing Services (units) | Support Services | Admin Salary Reimb |
|---|---------------|------------------------------|-----------------------------------|---------------------|-----------------------|
| 45500-74001- Information Technology | \$18,374 | \$15,035 | \$3,339 | (\$0) | - |
| 74004- RCIT Pass Thru | \$4,914 | \$4,914 | - | - | - |
| 45520-74006- RCIT Communications Solutions | \$4,221 | \$4,221 | - | - | - |
| 22570-74009- RCIT Geographical Info System | \$243 | \$243 | - | - | - |
| 925002- CORAL-General Govt | \$21,672 | \$21,672 | - | - | - |
| 25400-931104- Regnl Parks & Open-Space Dist | \$6,903 | \$3,457 | \$3,447 | - | - |
| 51470-937001- Van Horn Regional Treatment | \$53 | \$53 | - | - | - |
| 25800-938001- RCCFC - Agency | \$5,456 | \$4,702 | \$754 | (\$0) | - |
| 40250-943001- WRMD Operations | \$4 | \$4 | - | - | - |
| 15100-947200- Flood Cont Dist Admin | \$21,515 | \$17,369 | \$4,147 | - | - |
| 51360-960001- Law Library | \$371 | \$371 | - | - | - |
| 900101-915301- Various CSAs | \$4,248 | \$4,248 | - | - | - |
| 00- All Other | \$163,909 | \$163,909 | - | - | - |
| 2nd Alloc Remains | (\$0) | (\$0) | \$0 | - | - |
| Totals | \$1,349,478 | \$1,092,370 | \$257,109 | (\$1) | |
| Direct Billed | \$2,567,647 | | | \$2,555,364 | \$12,283 |
| Total Full Functional Cost | \$3,917,125 | \$1,092,370 | \$257,109 | \$2,555,363 | \$12,283 |
| Less Direct Billed | (\$2,567,647) | | | (\$2,555,364) | (\$12,283) |
| Less CSD Amounts | (\$98,513) | (\$23,021) | (\$75,493) | \$0 | - |
| Total Receiving Department Allocation | \$1,250,964 | \$1,069,349 | \$181,616 | (\$1) | |



Narrative

County of Riverside 2 CFR part 200

Date Printed: 7/1/2019

EDA FM - Admin Schedule 10.1

Administrative cost for Facilities Management allocated to Economic Development Agency (EDA) departments. Costs are allocated quarterly based on each division's proportionate share of administrative time charges; cost plan allocates total administrative cost less those directly billed.

Administration- Allocates total administrative costs of EDA - Facilities Management to EDA departments based on direct charges.

FM - Admin Incoming Allocates to EDA- Facility Management departments based on direct charges. **Costs-**



Date Printed: 7/1/2019

EDA FM - Admin Schedule 10.2

Revenue Reconciliation

| | | | | | | General | |
|---------|-----------------------------------|---------------|-------------|-------------|---------------|------------|-----------------------------------|
| Account | Account Descripti | on | Amount | Off the Top | Direct Billed | Government | Description |
| C/A | 572400 Intra-Internal Charges | | \$2,137,499 | - | \$2,137,499 | - | 572400 Intra-Internal Charges |
| C/A | 573900 Intra-Payroll Distribution | | \$109,857 | - | \$109,857 | - | 573900 Intra-Payroll Distribution |
| | | Total for C/A | \$2,247,356 | | \$2,247,356 | | |
| REV | 777520 Reimb. for Services | | \$3,758,523 | - | \$3,758,523 | - | 777520 Reimb. for Services |
| REV | 777540 Reimb. of Salaries | | \$360,916 | - | \$360,916 | - | 777540 Reimb. of Salaries |
| REV | 778330 Interfnd Salary Reimb. | | \$244,415 | - | \$244,415 | - | 778330 Interfnd Salary Reimb. |
| REV | 781720 Salary Reimbursement | | \$165 | - | \$165 | - | 781720 Salary Reimbursement |
| | | Total for REV | \$4,364,019 | | \$4,364,019 | | _ |

| \$6,611,375 | Total per Books | |
|---------------|-------------------------|--|
| | Less General Government | |
| | Less Off the Top | |
| (\$6,611,375) | Less Direct Billed | |
| - | Difference | |



Fiscal Year 2017-2018 Actuals For Use In Year 2019-2020

County of Riverside 2 CFR part 200

Date Printed: 7/1/2019

EDA FM - Admin Schedule 10.3

Labor Distribution Summary
No Labor Distribution



Date Printed: 7/1/2019

EDA FM - Admin Schedule 10.4

Schedule of costs to be allocated

| | | Amount | General & Admin | Administration | FM - Admin Incoming Costs |
|--|---------|------------------------|--------------------|----------------|---------------------------------|
| | Total % | • | 0.000% | 100.000% | 0.000% |
| Wages and Benefits | | ĺ | | | |
| Salaries | | \$3,233,909 | - | \$3,233,909 | - |
| Benefits | | \$1,438,778 | - | \$1,438,778 | - |
| Wages and Benefits Subtotal | _ | \$4,672,687 | - | \$4,672,687 | - |
| Carvian And Cumpling | DIST | Ī | | | |
| Service And Supplies Services & Supplies | PROP | \$849,109 | - | \$849,109 | - |
| 537080 Interfund Exp - Misc | PROP | \$13 | - | \$13 | - |
| 536920 Interfund Exp-Gen Offic Exp | PROP | \$114,224 | - | \$114,224 | - |
| 537180 Interfnd Exp-Salary Reimb | PROP | \$975,343 | - | \$975,343 | - |
| 572400 Intra Internal Charges | DISA | (\$2,137,499) | | | |
| 572800 Intra Misc | DISA | - | | | |
| 573900 Intra Payroll Dist | DISA | (\$109,857) | | | |
| Services and Supplies Subtotal | _ | \$1,938,689 | - | \$1,938,689 | - |
| 0 (4 1) (4 1) | | 1 | | | |
| Cost Adjustments 572400 Intra Internal Charges | DISA | \$2,137,499 | | | |
| 572800 Intra Misc | DISA | ψ <u>υ</u> , τον , του | | | |
| 573900 Intra Payroll Dist | DISA | \$109,857 | | | |
| Cost Adjustments Subtotal | - | - | | | |
| 5 | - | | | | |
| Reallocate Admin | | I | | | |
| Functional Costs | _ | \$6,611,376 | | \$6,611,376 | |



EDA FM - Admin Schedule 10.5

Service to Service Costs

| | | Second | | FM - Admin Incoming |
|--|----------------|----------|----------------|------------------------|
| Department | First Incoming | Incoming | Administration | Costs |
| 1- Building Depreciation | \$23,556 | - | - | \$23,556 |
| 2- Equipment Depreciation | \$2,174 | - | - | \$2,174 |
| 11001- County Executive Office | \$51,949 | \$658 | - | \$52,607 |
| 13001- Auditor-Controller | \$7,915 | \$196 | - | \$8,112 |
| 13002- Audits and Specialized Accounting | \$11,287 | \$47 | - | \$11,334 |
| 13003- Payroll | (\$57) | \$22 | - | (\$35) |
| 11301- Human Resources | (\$1,051) | \$240 | - | (\$811) |
| 73001- Purchasing | \$4,096 | \$6 | - | \$4,102 |
| 72006- EDA Energy | - | \$26,036 | - | \$26,036 |
| 72007- EDA Parking | - | \$5,415 | - | \$5,415 |
| Subtotals | s \$99,869 | \$32,620 | - | \$132,489 |
| Functional Costs | \$6,611 | ,376 | \$6,611,376 | |
| Total Allocated Costs | \$6,743 | ,865 | \$6,611,376 | \$132,489 |



Date Printed: 7/1/2019

Date Printed: 7/1/2019

EDA FM - Admin Schedule 10.6.1

Detail Allocations - Administration

| Paradinant | Allocation Units | Allocation Percent | 1st Allocation | Direct Billed | Department Allocation | 2nd Allocation | Total |
|--|---------------------|-----------------------|----------------|---------------|--------------------------|----------------|-------------|
| Department 72006- EDA Energy | 919,024 | 13.901% | \$919,024 | (\$919,024) | \$0 | | \$0 |
| 72007- EDA Parking | 137,080 | 2.073% | \$137,080 | (\$137,080) | \$0 | | \$0 |
| 21100-19001- AgencyAdministration | 134,393 | 2.033% | \$134,393 | (\$134,393) | \$0 | - | \$0 |
| 21350-19002- HUD-CDBG Home Grants | 392 | 0.006% | \$392 | (\$392) | \$0 | - | \$0 |
| 21550-19003- Workforce Development | 265 | 0.004% | \$265 | (\$265) | \$0 | - | \$0 |
| 40600-19004- Housing Authority (County) | 8,025 | 0.121% | \$8,025 | (\$8,025) | \$0 | - | \$0 |
| 60045-19009- Successor Agency to the RDA | 165 | 0.002% | \$165 | (\$165) | \$0 | - | \$0 |
| 21100-19010- Economic Development | 219 | 0.003% | \$219 | (\$219) | \$0 | - | \$0 |
| 22100-19107- County Airports | 66,523 | 1.006% | \$66,523 | (\$66,523) | \$0 | - | \$0 |
| 22200-19201- Fair And National Date Fest | 41,789 | 0.632% | \$41,789 | (\$41,789) | \$0 | - | \$0 |
| 47200-72002- EDA-Custodial Services | 1,028,406 | 15.555% | \$1,028,406 | (\$1,028,406) | \$0 | - | \$0 |
| 47210-72003- EDA-Maintenance Services | 2,301,571 | 34.812% | \$2,301,571 | (\$2,301,571) | \$0 | - | \$0 |
| 47220-72004- EDA-Real Estate | 1,232,876 | 18.648% | \$1,232,876 | (\$1,232,876) | \$0 | - | \$0 |
| 72005- EDA-Project Management | 739,812 | 11.190% | \$739,812 | (\$739,812) | \$0 | - | \$0 |
| 900101-915301- Various CSAs | 835 | 0.013% | \$835 | (\$835) | \$0 | - | \$0 |
| Subtotals | 6,611,375 | 100.000% | \$6,611,376 | (\$6,611,375) | \$1 | | \$1 |
| Direct Billed | | | | | \$6,611,375 | | \$6,611,375 |
| Total Full Functional Cost | | | | | \$6,611,376 | | \$6,611,376 |

Allocation Basis: Admin Expenses per dept ID supported




Date Printed: 7/1/2019

EDA FM - Admin Schedule 10.6.2

Detail Allocations - FM - Admin Incoming Costs

| Department | Allocation Units | Allocation Percent | 1st Allocation | Direct Billed | Department Allocation | 2nd Allocation | Total |
|---------------------------------------|---------------------|-----------------------|----------------|---------------|--------------------------|----------------|-----------|
| 72006- EDA Energy | 919,024 | 14.453% | \$14,434 | - | \$14,434 | \$4,715 | \$19,148 |
| 72007- EDA Parking | 137,080 | 2.156% | \$2,153 | - | \$2,153 | \$703 | \$2,856 |
| 47200-72002- EDA-Custodial Services | 1,028,406 | 16.173% | \$16,152 | - | \$16,152 | \$5,276 | \$21,428 |
| 47210-72003- EDA-Maintenance Services | 2,301,571 | 36.195% | \$36,148 | - | \$36,148 | \$11,807 | \$47,955 |
| 47220-72004- EDA-Real Estate | 1,232,876 | 19.389% | \$19,363 | - | \$19,363 | \$6,325 | \$25,688 |
| 72005- EDA-Project Management | 739,812 | 11.635% | \$11,619 | - | \$11,619 | \$3,795 | \$15,414 |
| 2nd Alloc Remains | 0 | 0.000% | - | - | - | (\$0) | (\$0) |
| Subtotals | 6,358,769 | 100.000% | \$99,869 | | \$99,869 | \$32,620 | \$132,489 |
| Direct Billed | | | | | | | |
| Total Full Functional Cost | | | | | \$99,869 | | \$132,489 |

Allocation Basis: Direct Charges



EDA FM - Admin Schedule 10.7

Summary of Allocated Costs

| Department | Total | Administration | FM - Admin Incoming Costs |
|--|---------------|----------------|---------------------------------|
| 72006- EDA Energy | \$19,149 | \$0 | \$19,148 |
| 72007- EDA Parking | \$2,856 | \$0 | \$2,856 |
| Subtotal for CSD | \$22,005 | \$0 | \$22,005 |
| | | | |
| 21100-19001- AgencyAdministration | \$0 | \$0 | - |
| 21350-19002- HUD-CDBG Home Grants | \$0 | \$0 | - |
| 21550-19003- Workforce Development | \$0 | \$0 | - |
| 40600-19004- Housing Authority (County) | \$0 | \$0 | - |
| 60045-19009- Successor Agency to the RDA | \$0 | \$0 | - |
| 21100-19010- Economic Development | \$0 | \$0 | - |
| 22100-19107- County Airports | \$0 | \$0 | - |
| 22200-19201- Fair And National Date Fest | \$0 | \$0 | - |
| 47200-72002- EDA-Custodial Services | \$21,428 | \$0 | \$21,428 |
| 47210-72003- EDA-Maintenance Services | \$47,955 | \$0 | \$47,955 |
| 47220-72004- EDA-Real Estate | \$25,688 | \$0 | \$25,688 |
| 72005- EDA-Project Management | \$15,415 | \$0 | \$15,414 |
| 900101-915301- Various CSAs | \$0 | \$0 | - |
| 2nd Alloc Remains | (\$0) | - | (\$0) |
| Totals | \$132,490 | \$1 | \$132,489 |
| Direct Billed | \$6,611,375 | \$6,611,375 | |
| Total Full Functional Cost | \$6,743,865 | \$6,611,376 | \$132,489 |
| Less Direct Billed | (\$6,611,375) | (\$6,611,375) | |
| Less CSD Amounts | (\$22,005) | (\$0) | (\$22,005) |
| Total Receiving Department Allocation | \$110,485 | \$1 | \$110,485 |



Date Printed: 7/1/2019

Fiscal Year 2017-2018 Actuals For Use In Year 2019-2020

Narrative

County of Riverside 2 CFR part 200

Date Printed: 7/1/2019

EDA Energy Schedule 11.1

The Energy Division of Facilities Management is responsible for paying utilities for some county owned buildings and some leased properties. The utility costs for each building facility are allocated to occupants based on square footage.

Utilities Direct Billed- Allocates total utility costs based on the amount directly billed to departments.

Energy Retrofit Allocates energy retrofit depreciation costs directly to departments supported. **Depreciation-**



Date Printed: 7/1/2019

EDA Energy Schedule 11.2

Revenue Reconciliation

| | | | | | General | |
|---------|--------------------------------------|--------------|-------------|---------------|--------------------|----------------------------------|
| Account | Account Description | Amount | Off the Top | Direct Billed | Government | Description |
| C/A | 572800 Intra Misc | \$1,504,011 | - | \$1,504,011 | - 57 | 2800 Intra Misc |
| C/A | 573800 Intra-Utilities | \$13,535,660 | - | \$13,535,660 | - 57 | 3800 Intra-Utilities |
| C/A | 573900 Intra-Payroll Distribution | - | - | - | - 57 | 3900 Intra-Payroll Distribution |
| C/A | 575300 Intra-Facilities Projects | - | - | - | - 57 | 5300 Intra-Facilities Projects |
| | Total for C/A | \$15,039,671 | | \$15,039,671 | | |
| REV | 740020 Interest Invested Funds | \$3,396 | - | - | \$3,396 74 | 0020 Interest Invested Funds |
| REV | 755680 CA Other Operating Grants | \$225,719 | - | - | 75 \$225,719 Gr | 5680 CA Other Operating ants |
| REV | 776455 Rebates & Refunds | \$764,678 | - | - | \$764,678 77 | 6455 Rebates & Refunds |
| REV | 777520 Reimb. for Services | \$5,975 | - | - | \$5,975 77 | 7520 Reimb. for Services |
| REV | 777610 Utilities | \$6,784,310 | - | \$5,998,626 | \$785,684 77 | 7610 Utilities |
| REV | 778350 Interfnd Utilities | \$2,054,931 | - | \$2,054,931 | - 77 | 8350 Interfnd Utilities |
| REV | 778330 Interfnd Salary Reimb | - | - | - | - 77 | 8330 Interfnd Salary Reimb |
| REV | 790600 Contrib Fr Other County Funds | - | - | - | 79 - Fu | 0600 Contrib Fr Other County nds |
| | Total for REV | \$9,839,009 | | \$8,053,557 | \$1,785,452 | |

| Total per Books Less General Government | \$24,878,680 (\$1,785,452) |
|--|-------------------------------|
| Less Off the Top | (+1,100,102) |
| Less Direct Billed | (\$23,093,228) |
| Difference | - |



Fiscal Year 2017-2018 Actuals For Use In Year 2019-2020

County of Riverside 2 CFR part 200

Date Printed: 7/1/2019

EDA Energy Schedule 11.3

Labor Distribution Summary
No Labor Distribution



EDA Energy Schedule 11.4

Schedule of costs to be allocated

| | | Amount | General & Admin | Utilities Direct Billed | Energy Retrofit Depreciation |
|--|---------|----------------|--------------------|----------------------------|------------------------------------|
| | Total % | | 0.000% | 100.000% | 0.000% |
| Wages and Benefits | | 1 | | | |
| Salaries | | \$173,905 | - | \$173,905 | - |
| Benefits | | \$74,589 | - | \$74,589 | - |
| Wages and Benefits Subtotal | - | \$248,494 | - | \$248,494 | - |
| Service And Supplies | DIST | 1 | | | |
| Services & Supplies | PROP | \$29,187,795 | - | \$29,187,795 | - |
| 532510 Cap Lease - Equip Prinipal Pmt | DISA | \$1,393,282 | | | |
| 533780 Cap Lease - Equip Interest Pmt | DISA | \$1,870,305 | | | |
| Inter Exp Gen Off Exp | PROP | \$1,517 | - | \$1,517 | - |
| Inter Exp Salary Reimb | PROP | \$27,615 | - | \$27,615 | - |
| 551100 Contrib to Other County Funds | DISA | - | | | |
| 572800 Intra-Misc | DISA | (\$1,504,011) | | | |
| 573800 Intra Utilities | DISA | (\$13,535,660) | | | |
| Services and Supplies Subtotal | - | \$29,216,927 | - | \$29,216,927 | - |
| Cost Adjustments | | 1 | | | |
| 532510 Cap Lease - Equip Prinipal Pmt | DISA | (\$1,393,282) | | | |
| 533780 Cap Lease - Equip Interest Pmt | DISA | (\$1,870,305) | | | |
| 551100 Contrib to Other County Funds | DISA | - | | | |
| 572800 Intra-Misc | DISA | \$1,504,011 | | | |
| 573800 Intra Utilities | DISA | \$13,535,660 | | | |
| Energy Retrofit Depr 16 (4 years left) | ADJP | \$102,635 | - | - | \$102,635 |
| Cost Adjustments Subtotal | - | \$102,635 | - | - | \$102,635 |
| Reallocate Admin | | 1 | | | |
| | | | | | |



Date Printed: 7/1/2019

Date Printed: 7/1/2019

EDA Energy Schedule 11.5

Service to Service Costs

| Department | First Incoming | Second Incoming | Utilities Direct Billed | Energy Retrofit Depreciation |
|--|----------------|--------------------|----------------------------|------------------------------------|
| 11001- County Executive Office | \$36,818 | \$469 | \$37,157 | \$129 |
| 13001- Auditor-Controller | \$92,067 | \$2,333 | \$94,073 | \$328 |
| 13002- Audits and Specialized Accounting | \$1,538 | \$5 | \$1,537 | \$5 |
| 13003- Payroll | (\$4) | \$1 | (\$3) | (\$0) |
| 15001- County Counsel | \$3,498 | \$18 | \$3,504 | \$12 |
| 11301- Human Resources | (\$1,340) | \$18 | (\$1,317) | (\$5) |
| 73001- Purchasing | \$10,917 | \$13 | \$10,892 | \$38 |
| 72001- EDA FM - Admin | \$14,434 | \$4,715 | \$19,082 | \$66 |
| Subtotals | \$157,929 | \$7,571 | \$164,926 | \$574 |
| Functional Costs | \$29,568 | 3,056 | \$29,465,421 | \$102,635 |
| Total Allocated Costs | \$29,733 | 3,556 | \$29,630,347 | \$103,209 |



Date Printed: 7/1/2019

EDA Energy Schedule 11.6.1

Detail Allocations - Utilities Direct Billed

| Department | Allocation Units | Allocation Percent | 1st Allocation | Direct Billed | Department Allocation | 2nd Allocation | Total |
|--|---------------------|-----------------------|----------------|---------------|--------------------------|----------------|------------|
| 13001- Auditor-Controller | 58,766 | 0.218% | \$64,620 | - | \$64,620 | - | \$64,620 |
| 13002- Audits and Specialized Accounting | 7,640 | 0.028% | \$8,401 | - | \$8,401 | - | \$8,401 |
| 13003- Payroll | 11,425 | 0.042% | \$12,563 | - | \$12,563 | - | \$12,563 |
| 15001- County Counsel | 51,393 | 0.191% | \$56,512 | (\$51,587) | \$4,925 | - | \$4,925 |
| 11301- Human Resources | 112,713 | 0.418% | \$123,941 | (\$16,851) | \$107,090 | - | \$107,090 |
| 72001- EDA FM - Admin | 23,677 | 0.088% | \$26,036 | - | \$26,036 | - | \$26,036 |
| 72007- EDA Parking | 157,480 | 0.585% | \$173,167 | - | \$173,167 | \$45 | \$173,212 |
| 10001- Board of Supervisors | 221,048 | 0.821% | \$243,067 | - | \$243,067 | \$63 | \$243,130 |
| 10002- Assessment Appeals Board | 10,148 | 0.038% | \$11,159 | - | \$11,159 | \$3 | \$11,162 |
| 46100-11322- Employee Assistance Services | 432 | 0.002% | \$475 | (\$432) | \$43 | \$0 | \$43 |
| 46120-11329- Occupational Health & Wellness | 23,589 | 0.088% | \$25,939 | (\$23,242) | \$2,697 | \$7 | \$2,703 |
| 12001- Assessor | 309,304 | 1.148% | \$340,115 | (\$114,213) | \$225,902 | \$87 | \$225,989 |
| 12002- County Clerk-Recorder | 155,427 | 0.577% | \$170,909 | (\$146,486) | \$24,423 | \$44 | \$24,467 |
| 45100-12003- Records Mgmt & Archives Program | 31,358 | 0.116% | \$34,482 | (\$60,634) | (\$26,152) | \$9 | (\$26,143) |
| 33600-12004- CREST | 2,713 | 0.010% | \$2,983 | - | \$2,983 | \$1 | \$2,984 |
| 14001- Treasurer-Tax Collector | 74,867 | 0.278% | \$82,325 | (\$10,893) | \$71,432 | \$21 | \$71,453 |
| 17001- Registrar of Voters | 88,343 | 0.328% | \$97,143 | (\$88,803) | \$8,340 | \$25 | \$8,365 |
| 21200-19007- EDA/County Free Library | 926,206 | 3.438% | \$1,018,468 | (\$836,329) | \$182,139 | \$262 | \$182,401 |
| 22001- District Attorney | 546,480 | 2.029% | \$600,916 | (\$530,607) | \$70,309 | \$155 | \$70,464 |
| 23001- Riv Co Dep of Child Supt Svcs | 305,832 | 1.135% | \$336,297 | (\$277,600) | \$58,697 | \$87 | \$58,783 |
| 24001- Public Defender | 167,292 | 0.621% | \$183,956 | (\$162,185) | \$21,771 | \$47 | \$21,819 |
| 25002- Sheriff Support | 420,036 | 1.559% | \$461,877 | (\$306,979) | \$154,898 | \$119 | \$155,017 |



Date Printed: 7/1/2019

EDA Energy Schedule 11.6.1

Detail Allocations - Utilities Direct Billed (continued)

| Department | Allocation Units | Allocation Percent | 1st Allocation | Direct Billed | Department Allocation | 2nd Allocation | Total |
|--|---------------------|-----------------------|----------------|---------------|--------------------------|----------------|-------------|
| 25003- Sheriff Patrol | 1,238,460 | 4.597% | \$1,361,826 | (\$1,470,910) | (\$109,084) | \$350 | (\$108,734) |
| 25004- Sheriff Corrections | 3,790,769 | 14.072% | \$4,168,377 | (\$2,755,771) | \$1,412,606 | \$1,072 | \$1,413,678 |
| 25005- Sheriff Court Services | 12,893 | 0.048% | \$14,177 | - | \$14,177 | \$4 | \$14,181 |
| 25006- CAC Security | 3,550 | 0.013% | \$3,904 | - | \$3,904 | \$1 | \$3,905 |
| 25007- Ben Clark Training Center | 418,891 | 1.555% | \$460,618 | (\$504,618) | (\$44,000) | \$118 | (\$43,882) |
| 25010- Sheriff Coroner | 177,305 | 0.658% | \$194,967 | (\$260,353) | (\$65,386) | \$50 | (\$65,336) |
| 25011- Sheriff -Public Administrator | 29,673 | 0.110% | \$32,629 | (\$6,282) | \$26,347 | \$8 | \$26,355 |
| 26001- Juvenile Hall | 899,567 | 3.339% | \$989,175 | (\$888,879) | \$100,296 | \$254 | \$100,551 |
| 26002- Probation | 545,642 | 2.025% | \$599,995 | (\$328,715) | \$271,280 | \$154 | \$271,434 |
| 26007- Administration & Support | 63,554 | 0.236% | \$69,885 | (\$62,684) | \$7,201 | \$18 | \$7,219 |
| 27002- Fire Protection | 911,093 | 3.382% | \$1,001,849 | (\$885,147) | \$116,702 | \$258 | \$116,960 |
| 27004- Fire Protection-Contract Svc | 19,685 | 0.073% | \$21,646 | (\$19,479) | \$2,167 | \$6 | \$2,172 |
| 28001- Agricultural Commisioner | 38,252 | 0.142% | \$42,062 | (\$9,692) | \$32,370 | \$11 | \$32,381 |
| 20200-31002- TLMA Administrative Services | 32,275 | 0.120% | \$35,490 | - | \$35,490 | \$9 | \$35,499 |
| 20200-31003- Consolidated Counter Services | 9,885 | 0.037% | \$10,870 | (\$2,908) | \$7,962 | \$3 | \$7,964 |
| 20250-31101- Building & Safety | 15,904 | 0.059% | \$17,488 | (\$954) | \$16,534 | \$4 | \$16,539 |
| 31201- Planning | 20,974 | 0.078% | \$23,063 | (\$954) | \$22,109 | \$6 | \$22,115 |
| 20000-31301- Transportation | 256,264 | 0.951% | \$281,791 | (\$229,603) | \$52,188 | \$72 | \$52,261 |
| 31302- Surveyor | 14,718 | 0.055% | \$16,184 | (\$4,749) | \$11,435 | \$4 | \$11,439 |
| 20008-31307- Transportation Equipment | 30,032 | 0.111% | \$33,024 | (\$23,746) | \$9,278 | \$8 | \$9,286 |
| 22650-31308- TLMA ALUC | 785 | 0.003% | \$863 | - | \$863 | \$0 | \$863 |
| 31401- Code Enforcement | 52,315 | 0.194% | \$57,526 | (\$38,374) | \$19,152 | \$15 | \$19,167 |



Date Printed: 7/1/2019

EDA Energy Schedule 11.6.1

Detail Allocations - Utilities Direct Billed (continued)

| Department | Allocation Units | Allocation Percent | 1st Allocation | Direct Billed | Department Allocation | 2nd Allocation | Total |
|--|---------------------|-----------------------|----------------|----------------|--------------------------|----------------|--------------|
| 41002- RUHS- Behavioral Health Treatment | 1,678,288 | 6.230% | \$1,845,467 | (\$1,744,686) | \$100,781 | \$475 | \$101,255 |
| 42001- RUHS- Public Health | 427,246 | 1.586% | \$469,805 | (\$503,006) | (\$33,201) | \$121 | (\$33,080) |
| 42002- California Childrens Services | 38,962 | 0.145% | \$42,843 | (\$42,120) | \$723 | \$11 | \$734 |
| 42004- Environmental Health | 189,746 | 0.704% | \$208,647 | (\$183,720) | \$24,927 | \$54 | \$24,981 |
| 42006- Animal Control Services | 459,794 | 1.707% | \$505,595 | (\$701,770) | (\$196,175) | \$130 | (\$196,045) |
| 40050-43001- RUHS - Medical Center | 3,314,777 | 12.305% | \$3,644,970 | (\$3,338,689) | \$306,281 | \$938 | \$307,219 |
| 43006- RUHS - Community Health Clinics | 454,724 | 1.688% | \$500,020 | (\$328,503) | \$171,517 | \$129 | \$171,646 |
| 51001- DPSS Administration | 2,675,772 | 9.933% | \$2,942,312 | (\$2,902,328) | \$39,984 | \$757 | \$40,741 |
| 21050-52002- DCA-Local Initiative Program | 28,211 | 0.105% | \$31,021 | (\$24,320) | \$6,701 | \$8 | \$6,709 |
| 21450-53001- Office of Aging-Title III | 31,624 | 0.117% | \$34,774 | (\$31,977) | \$2,797 | \$9 | \$2,806 |
| 54001- Veterans Services | 8,980 | 0.033% | \$9,875 | (\$7,866) | \$2,009 | \$3 | \$2,011 |
| 63001- Cooperative Extension | 25,195 | 0.094% | \$27,705 | (\$16,112) | \$11,593 | \$7 | \$11,600 |
| 47200-72002- EDA-Custodial Services | 28,959 | 0.107% | \$31,844 | - | \$31,844 | \$8 | \$31,852 |
| 47210-72003- EDA-Maintenance Services | 79,475 | 0.295% | \$87,392 | - | \$87,392 | \$22 | \$87,414 |
| 47220-72004- EDA-Real Estate | 799,736 | 2.969% | \$879,400 | (\$787,558) | \$91,842 | \$226 | \$92,068 |
| 45700-73004- Supply Services | 19,463 | 0.072% | \$21,402 | - | \$21,402 | \$6 | \$21,407 |
| 45300-73005- Fleet Services | 169,459 | 0.629% | \$186,339 | (\$109,929) | \$76,410 | \$48 | \$76,458 |
| 45500-74001- Information Technology | 1,158,592 | 4.301% | \$1,274,002 | (\$1,088,009) | \$185,993 | \$328 | \$186,321 |
| 45520-74006- RCIT Communications Solutions | 513,409 | 1.906% | \$564,551 | (\$415,279) | \$149,272 | \$145 | \$149,417 |
| 22570-74009- RCIT Geographical Info System | 571 | 0.002% | \$628 | - | \$628 | \$0 | \$628 |
| 900101-915301- Various CSAs | 725,698 | 2.694% | \$797,987 | (\$721,500) | \$76,487 | \$205 | \$76,692 |
| 00- All Other | 1,821,973 | 6.763% | \$2,003,464 | (\$25,196) | \$1,978,268 | \$515 | \$1,978,784 |
| 2nd Alloc Remains | 0 | 0.000% | - | - | - | (\$0) | (\$0) |
| Subtotals | 26,939,309 | 100.000% | \$29,622,802 | (\$23,093,227) | \$6,529,575 | \$7,545 | \$6,537,120 |
| Direct Billed | | | | | \$23,093,227 | | \$23,093,227 |
| Total Full Functional Cost | | | | | \$29,622,802 | | \$29,630,347 |

Allocation Basis: Direct Bill per department



Date Printed: 7/1/2019

EDA Energy Schedule 11.6.2

Detail Allocations - Energy Retrofit Depreciation

| Department | Allocation Units | Allocation Percent | 1st Allocation | Direct Billed | Department Allocation | 2nd Allocation | Total |
|--|---------------------|-----------------------|----------------|---------------|--------------------------|----------------|-----------|
| 21100-19001- AgencyAdministration | 18,810 | 4.591% | \$4,737 | - | \$4,737 | \$1 | \$4,738 |
| 25001- Sheriff Administration | 3,053 | 0.745% | \$769 | - | \$769 | \$0 | \$769 |
| 25002- Sheriff Support | 11,131 | 2.717% | \$2,803 | - | \$2,803 | \$1 | \$2,804 |
| 25003- Sheriff Patrol | 6,773 | 1.653% | \$1,706 | - | \$1,706 | \$0 | \$1,706 |
| 25004- Sheriff Corrections | 50,006 | 12.204% | \$12,592 | - | \$12,592 | \$3 | \$12,596 |
| 25005- Sheriff Court Services | 3,440 | 0.840% | \$866 | - | \$866 | \$0 | \$866 |
| 26002- Probation | 2,821 | 0.688% | \$710 | - | \$710 | \$0 | \$711 |
| 26007- Administration & Support | 1,208 | 0.295% | \$304 | - | \$304 | \$0 | \$304 |
| 41002- RUHS- Behavioral Health Treatment | 22,988 | 5.610% | \$5,789 | - | \$5,789 | \$1 | \$5,790 |
| 41004- MH Administration | 23,108 | 5.639% | \$5,819 | - | \$5,819 | \$1 | \$5,820 |
| 42001- RUHS- Public Health | 65,504 | 15.986% | \$16,495 | - | \$16,495 | \$4 | \$16,499 |
| 42004- Environmental Health | 8,669 | 2.116% | \$2,183 | - | \$2,183 | \$1 | \$2,184 |
| 40050-43001- RUHS - Medical Center | 76,962 | 18.782% | \$19,380 | - | \$19,380 | \$5 | \$19,385 |
| 51001- DPSS Administration | 115,281 | 28.134% | \$29,030 | - | \$29,030 | \$7 | \$29,037 |
| Subtotals | 409,754 | 100.000% | \$103,183 | | \$103,183 | \$26 | \$103,209 |
| Direct Billed | | | | | | | |
| Total Full Functional Cost | | | | | \$103,183 | | \$103,209 |

Allocation Basis: Direct per department



Date Printed: 7/1/2019

EDA Energy Schedule 11.7

Summary of Allocated Costs

| | | | Energy |
|---|------------|------------------|--------------|
| | | Utilities Direct | Retrofit |
| Department | Total | Billed | Depreciation |
| 13001- Auditor-Controller | \$64,620 | \$64,620 | - |
| 13002- Audits and Specialized Accounting | \$8,401 | \$8,401 | - |
| 13003- Payroll | \$12,563 | \$12,563 | - |
| 15001- County Counsel | \$4,925 | \$4,925 | - |
| 11301- Human Resources | \$107,090 | \$107,090 | - |
| 72001- EDA FM - Admin | \$26,036 | \$26,036 | - |
| 72007- EDA Parking | \$173,212 | \$173,212 | - |
| Subtotal for CSD | \$396,846 | \$396,846 | - |
| | | | |
| 10001- Board of Supervisors | \$243,130 | \$243,130 | - |
| 10002- Assessment Appeals Board | \$11,162 | \$11,162 | - |
| 46100-11322- Employee Assistance Services | \$43 | \$43 | - |
| 46120-11329- Occupational Health & Wellness | \$2,703 | \$2,703 | - |
| 12001- Assessor | \$225,989 | \$225,989 | - |
| 12002- County Clerk-Recorder | \$24,467 | \$24,467 | - |
| 45100-12003- Records Mgmt & Archives | (\$26,143) | (\$26,143) | - |
| 33600-12004- CREST | \$2,984 | \$2,984 | - |
| 14001- Treasurer-Tax Collector | \$71,453 | \$71,453 | - |
| 17001- Registrar of Voters | \$8,365 | \$8,365 | - |
| 21100-19001- AgencyAdministration | \$4,738 | - | \$4,738 |
| 21200-19007- EDA/County Free Library | \$182,401 | \$182,401 | - |
| 22001- District Attorney | \$70,464 | \$70,464 | - |
| 23001- Riv Co Dep of Child Supt Svcs | \$58,783 | \$58,783 | - |
| | | | |



Date Printed: 7/1/2019

EDA Energy Schedule 11.7

| Camma, C. Amoodioa Coolo (Commissa) | | | Energy |
|--|-------------|------------------|--------------|
| | | Utilities Direct | Retrofit |
| Department October Public Publ | Total | Billed | Depreciation |
| 24001- Public Defender | \$21,819 | \$21,819 | - |
| 25001- Sheriff Administration | \$769 | - | \$769 |
| 25002- Sheriff Support | \$157,820 | \$155,017 | \$2,804 |
| 25003- Sheriff Patrol | (\$107,028) | (\$108,734) | \$1,706 |
| 25004- Sheriff Corrections | \$1,426,274 | \$1,413,678 | \$12,596 |
| 25005- Sheriff Court Services | \$15,047 | \$14,181 | \$866 |
| 25006- CAC Security | \$3,905 | \$3,905 | - |
| 25007- Ben Clark Training Center | (\$43,882) | (\$43,882) | - |
| 25010- Sheriff Coroner | (\$65,336) | (\$65,336) | - |
| 25011- Sheriff -Public Administrator | \$26,355 | \$26,355 | - |
| 26001- Juvenile Hall | \$100,551 | \$100,551 | - |
| 26002- Probation | \$272,145 | \$271,434 | \$711 |
| 26007- Administration & Support | \$7,523 | \$7,219 | \$304 |
| 27002- Fire Protection | \$116,960 | \$116,960 | - |
| 27004- Fire Protection-Contract Svc | \$2,172 | \$2,172 | - |
| 28001- Agricultural Commisioner | \$32,381 | \$32,381 | - |
| 20200-31002- TLMA Administrative Services | \$35,499 | \$35,499 | - |
| 20200-31003- Consolidated Counter Services | \$7,964 | \$7,964 | - |
| 20250-31101- Building & Safety | \$16,539 | \$16,539 | - |
| 31201- Planning | \$22,115 | \$22,115 | - |
| 20000-31301- Transportation | \$52,261 | \$52,261 | - |
| 31302- Surveyor | \$11,439 | \$11,439 | - |
| 20008-31307- Transportation Equipment | \$9,286 | \$9,286 | - |



Date Printed: 7/1/2019

EDA Energy Schedule 11.7

| Summary of Anocated Costs (Continued) | ı | | |
|--|-------------|----------------------------|------------------------------------|
| Department | Total | Utilities Direct Billed | Energy Retrofit Depreciation |
| 22650-31308- TLMA ALUC | \$863 | \$863 | - |
| 31401- Code Enforcement | \$19,167 | \$19,167 | - |
| 41002- RUHS- Behavioral Health Treatment | \$107,045 | \$101,255 | \$5,790 |
| 41004- MH Administration | \$5,820 | - | \$5,820 |
| 42001- RUHS- Public Health | (\$16,581) | (\$33,080) | \$16,499 |
| 42002- California Childrens Services | \$734 | \$734 | - |
| 42004- Environmental Health | \$27,164 | \$24,981 | \$2,184 |
| 42006- Animal Control Services | (\$196,045) | (\$196,045) | - |
| 40050-43001- RUHS - Medical Center | \$326,604 | \$307,219 | \$19,385 |
| 43006- RUHS - Community Health Clinics | \$171,646 | \$171,646 | - |
| 51001- DPSS Administration | \$69,778 | \$40,741 | \$29,037 |
| 21050-52002- DCA-Local Initiative Program | \$6,709 | \$6,709 | - |
| 21450-53001- Office of Aging-Title III | \$2,806 | \$2,806 | - |
| 54001- Veterans Services | \$2,011 | \$2,011 | - |
| 63001- Cooperative Extension | \$11,600 | \$11,600 | - |
| 47200-72002- EDA-Custodial Services | \$31,852 | \$31,852 | - |
| 47210-72003- EDA-Maintenance Services | \$87,414 | \$87,414 | - |
| 47220-72004- EDA-Real Estate | \$92,068 | \$92,068 | - |
| 45700-73004- Supply Services | \$21,407 | \$21,407 | - |
| 45300-73005- Fleet Services | \$76,458 | \$76,458 | - |
| 45500-74001- Information Technology | \$186,321 | \$186,321 | - |
| 45520-74006- RCIT Communications Solutions | \$149,417 | \$149,417 | - |
| 22570-74009- RCIT Geographical Info System | \$628 | \$628 | - |



Date Printed: 7/1/2019

EDA Energy Schedule 11.7

| Department | Total | Utilities Direct Billed | Energy Retrofit Depreciation |
|--|----------------|----------------------------|------------------------------------|
| 900101-915301- Various CSAs | \$76,692 | \$76,692 | - |
| 00- All Other | \$1,978,784 | \$1,978,784 | - |
| 2nd Alloc Remains | (\$0) | (\$0) | - |
| Totals | \$6,640,329 | \$6,537,120 | \$103,209 |
| Direct Billed | \$23,093,227 | \$23,093,227 | |
| Total Full Functional Cost | \$29,733,556 | \$29,630,347 | \$103,209 |
| Less Direct Billed | (\$23,093,227) | (\$23,093,227) | |
| Less CSD Amounts | (\$396,846) | (\$396,846) | - |
| Total Receiving Department Allocation | \$6,243,483 | \$6,140,274 | \$103,209 |



Fiscal Year 2017-2018 Actuals For Use In Year 2019-2020

Narrative

County of Riverside 2 CFR part 200

Date Printed: 7/1/2019

EDA Parking Schedule 12.1

The Economic Development Agency, Facilities Management, Parking Division is responsible for operations, maintenance, and oversight of County owned parking structures and surface lots. Although most of the benefit is to private citizens (employees and the public) and is therefore unallowed, there is some benefit to a few county departments. Some county departments pay for parking on a monthly basis receiving service benefit. Division costs are divided into two functions. The respective function cost was determined by the percent of revenue coming from County departments compared to private citizens.

Parking- Allocates Parking costs based on direct department billings.



Date Printed: 7/1/2019

EDA Parking Schedule 12.2

Revenue Reconciliation

| | | | | | General | |
|---------|--|-------------|-------------|---------------|-------------|---|
| Account | Account Description | Amount | Off the Top | Direct Billed | Government | Description |
| C/A | 574500 Intra-Parking | \$148,925 | - | \$148,925 | - (| 574500 Intra-Parking |
| C/A | 575400 Intra-Parking Validations | \$31,800 | - | \$31,800 | - (| 575400 Intra-Parking Validations |
| | Total for C/A | \$180,725 | | \$180,725 | | |
| REV | 731260 Other Fines | \$108,513 | - | - | \$108,513 | 731260 Other Fines |
| REV | 741380 Parking | \$327,566 | - | \$4,500 | \$323,066 | 741380 Parking |
| REV | 741590 Monthly Parking Fees - County | \$783,928 | - | \$47,615 | \$736,313 (| 741590 Monthly Parking Fees - County |
| REV | 741600 Monthly Parking Fees - Non County | \$341,145 | - | \$8,715 | | 741600 Monthly Parking Fees - Non County |
| REV | 79000 PY Cost Reimb. | - | - | - | - 7 | 79000 PY Cost Reimb. |
| REV | 741610 Parking Validations - County | \$3,000 | - | \$3,000 | | 741610 Parking Validations - County |
| REV | 741620 Parking Validations - Non County | \$29,204 | - | - | | 741620 Parking Validations - Non County |
| REV | 776455 Rebates & Refunds | \$133,729 | - | - | \$133,729 | 776455 Rebates & Refunds |
| REV | 778330 Interfnd - Salary Reimb | - | - | - | - 7 | 778330 Interfnd - Salary Reimb |
| REV | 778440 Interfnd Parking | \$43,200 | - | \$43,200 | - 7 | 778440 Interfnd Parking |
| REV | 778510 Interfnd Parking Validations | \$10,000 | - | \$10,000 | | 778510 Interfnd Parking /alidations |
| REV | 781080 Cash Over Short | (\$15) | - | - | (\$15) | 781080 Cash Over Short |
| REV | 781360 Other Misc Revenue | \$4,750 | - | - | \$4,750 | 781360 Other Misc Revenue |
| REV | 781800 Parking Revenue | \$6,780 | - | \$3,000 | \$3,780 | 781800 Parking Revenue |
| | Total for REV | \$1,791,800 | <u> </u> | \$120,030 | \$1,671,770 | _ |

| \$1,972,525 | Total per Books | |
|---------------|-------------------------|--|
| (\$1,671,770) | Less General Government | |
| | Less Off the Top | |
| (\$300,755) | Less Direct Billed | |
| - | Difference | |



Fiscal Year 2017-2018 Actuals For Use In Year 2019-2020

County of Riverside 2 CFR part 200

Date Printed: 7/1/2019

EDA Parking Schedule 12.3

Labor Distribution Summary
No Labor Distribution



Date Printed: 7/1/2019

EDA Parking Schedule 12.4

Schedule of costs to be allocated

| | | Amount | General & Admin | Parking | Unallowed |
|--------------------------------------|---------|-------------|--------------------|-----------|-------------|
| | Total % | | 0.000% | 16.130% | 83.870% |
| Wages and Benefits | | 1 | | | |
| Salaries | | \$676,730 | - | \$109,157 | \$567,573 |
| Benefits | | \$402,811 | - | \$64,973 | \$337,838 |
| Wages and Benefits Subtotal | _ | \$1,079,541 | - | \$174,130 | \$905,411 |
| Service And Supplies | DIST | Ĭ | | | |
| Services & Supplies | SAL | \$834,398 | - | \$134,588 | \$699,810 |
| 536920 Interfnd Exp - Gen Office Exp | SAL | \$1 | - | \$0 | \$1 |
| Interfnd Exp-Salary Reimb | SAL | \$51,163 | - | \$8,253 | \$42,910 |
| 574500 Intra Parking | DISA | (\$148,925) | | | |
| 575400 Intra Parking Validations | DISA | (\$31,800) | | | |
| 546140 Cap Assets - Equip Off | DISA | \$7,422 | | | |
| Services and Supplies Subtotal | _ | \$885,562 | - | \$142,841 | \$742,721 |
| Cost Adjustments | | 1 | | | |
| 574500 Intra Parking | DISA | \$148,925 | | | |
| 575400 Intra Parking Validations | DISA | \$31,800 | | | |
| 546140 Cap Assets - Equip Off | DISA | (\$7,422) | | | |
| Cost Adjustments Subtotal | _ | - | | | |
| Reallocate Admin | | 1 | | | |
| Functional Costs | _ | \$1,965,103 | | \$316,971 | \$1,648,132 |



Date Printed: 7/1/2019

EDA Parking Schedule 12.5

Service to Service Costs

| | | Second | | |
|--|----------------|----------|-----------|-------------|
| Department | First Incoming | Incoming | Parking | Unallowed |
| 1- Building Depreciation | \$764,512 | - | \$123,316 | \$641,196 |
| 2- Equipment Depreciation | \$124 | - | \$20 | \$104 |
| 11001- County Executive Office | \$2,394 | \$30 | \$391 | \$2,033 |
| 13001- Auditor-Controller | \$8,725 | \$215 | \$1,442 | \$7,498 |
| 13002- Audits and Specialized Accounting | \$100 | \$0 | \$16 | \$84 |
| 13003- Payroll | (\$25) | \$9 | (\$2) | (\$13) |
| 11301- Human Resources | (\$2,555) | \$108 | (\$395) | (\$2,052) |
| 73001- Purchasing | \$354 | \$0 | \$57 | \$297 |
| 72001- EDA FM - Admin | \$2,153 | \$703 | \$461 | \$2,395 |
| 72006- EDA Energy | \$173,167 | \$45 | \$27,939 | \$145,273 |
| 72007- EDA Parking | - | \$507 | \$82 | \$425 |
| Subtotals | \$948,949 | \$1,618 | \$153,326 | \$797,241 |
| Functional Costs | \$1,965 | ,103 | \$316,971 | \$1,648,132 |
| Total Allocated Costs | \$2,915 | ,670 | \$470,298 | \$2,445,372 |



Date Printed: 7/1/2019

EDA Parking Schedule 12.6.1

Detail Allocations - Parking

| Department | Allocation Units | Allocation Percent | 1st Allocation | Direct Billed | Department Allocation | 2nd Allocation | Total |
|---|---------------------|-----------------------|----------------|---------------|--------------------------|----------------|----------|
| 11001- County Executive Office | 4,380 | 1.456% | \$6,845 | (\$4,380) | \$2,465 | - | \$2,465 |
| 13001- Auditor-Controller | 2,000 | 0.665% | \$3,126 | (\$2,000) | \$1,126 | - | \$1,126 |
| 15001- County Counsel | 2,675 | 0.889% | \$4,181 | (\$2,675) | \$1,506 | - | \$1,506 |
| 11301- Human Resources | 3,600 | 1.197% | \$5,626 | (\$3,600) | \$2,026 | - | \$2,026 |
| 73001- Purchasing | 1,700 | 0.565% | \$2,657 | (\$1,700) | \$957 | - | \$957 |
| 72001- EDA FM - Admin | 9,620 | 3.199% | \$15,035 | (\$9,620) | \$5,415 | - | \$5,415 |
| 72007- EDA Parking | 900 | 0.299% | \$1,407 | (\$900) | \$507 | - | \$507 |
| 10001- Board of Supervisors | 2,640 | 0.878% | \$4,126 | (\$2,640) | \$1,486 | \$2 | \$1,488 |
| 10002- Assessment Appeals Board | 1,600 | 0.532% | \$2,501 | (\$1,600) | \$901 | \$2 | \$902 |
| 22000-11303- Air Quality Division | 21,165 | 7.037% | \$33,078 | (\$21,165) | \$11,913 | \$20 | \$11,933 |
| 45960-11310- Liability Insurance | 1,680 | 0.559% | \$2,626 | (\$1,680) | \$946 | \$2 | \$947 |
| 46040-11313- Safety Loss Control | 1,260 | 0.419% | \$1,969 | (\$1,260) | \$709 | \$1 | \$710 |
| 12001- Assessor | 5,515 | 1.834% | \$8,619 | (\$5,515) | \$3,104 | \$5 | \$3,109 |
| 12002- County Clerk-Recorder | 7,125 | 2.369% | \$11,135 | (\$7,125) | \$4,010 | \$7 | \$4,017 |
| 45100-12003- Records Mgmt & Archives Program | 1,260 | 0.419% | \$1,969 | (\$1,260) | \$709 | \$1 | \$710 |
| 33600-12004- CREST | 3,415 | 1.135% | \$5,337 | (\$3,415) | \$1,922 | \$3 | \$1,925 |
| 14001- Treasurer-Tax Collector | 5,985 | 1.990% | \$9,354 | (\$5,985) | \$3,369 | \$6 | \$3,374 |
| 17001- Registrar of Voters | 840 | 0.279% | \$1,313 | (\$840) | \$473 | \$1 | \$474 |
| 21100-19001- AgencyAdministration | 2,230 | 0.741% | \$3,485 | (\$2,230) | \$1,255 | \$2 | \$1,257 |
| 21350-19002- HUD-CDBG Home Grants | 365 | 0.121% | \$570 | (\$365) | \$205 | \$0 | \$206 |
| 21550-19003- Workforce Development | 200 | 0.066% | \$313 | (\$200) | \$113 | \$0 | \$113 |
| 40600-19004- Housing Authority (County) | 600 | 0.199% | \$938 | (\$600) | \$338 | \$1 | \$338 |



Date Printed: 7/1/2019

EDA Parking Schedule 12.6.1

Detail Allocations - Parking (continued)

| Department | Allocation Units | Allocation Percent | 1st Allocation | Direct Billed | Department Allocation | 2nd Allocation | Total |
|--|---------------------|-----------------------|----------------|---------------|--------------------------|----------------|---------|
| 21200-19007- EDA/County Free Library | 1,260 | 0.419% | \$1,969 | (\$1,260) | \$709 | \$1 | \$710 |
| 21100-19010- Economic Development | 5,775 | 1.920% | \$9,025 | (\$5,775) | \$3,250 | \$5 | \$3,256 |
| 22100-19107- County Airports | 1,970 | 0.655% | \$3,079 | (\$1,970) | \$1,109 | \$2 | \$1,111 |
| 20001- Emergency Management | 2,165 | 0.720% | \$3,384 | (\$2,165) | \$1,219 | \$2 | \$1,221 |
| 22001- District Attorney | 17,560 | 5.839% | \$27,444 | (\$17,560) | \$9,884 | \$17 | \$9,900 |
| 23001- Riv Co Dep of Child Supt Svcs | 9,480 | 3.152% | \$14,816 | (\$9,480) | \$5,336 | \$9 | \$5,345 |
| 24001- Public Defender | 1,200 | 0.399% | \$1,875 | (\$1,200) | \$675 | \$1 | \$677 |
| 25001- Sheriff Administration | 800 | 0.266% | \$1,250 | (\$800) | \$450 | \$1 | \$451 |
| 25002- Sheriff Support | 1,990 | 0.662% | \$3,110 | (\$1,990) | \$1,120 | \$2 | \$1,122 |
| 25004- Sheriff Corrections | 3,790 | 1.260% | \$5,923 | (\$3,790) | \$2,133 | \$4 | \$2,137 |
| 25010- Sheriff Coroner | 200 | 0.066% | \$313 | (\$200) | \$113 | \$0 | \$113 |
| 25011- Sheriff -Public Administrator | 200 | 0.066% | \$313 | (\$200) | \$113 | \$0 | \$113 |
| 26007- Administration & Support | 1,680 | 0.559% | \$2,626 | (\$1,680) | \$946 | \$2 | \$947 |
| 27002- Fire Protection | 3,370 | 1.121% | \$5,267 | (\$3,370) | \$1,897 | \$3 | \$1,900 |
| 28001- Agricultural Commisioner | 2,280 | 0.758% | \$3,563 | (\$2,280) | \$1,283 | \$2 | \$1,285 |
| 51215-29001- Local Agency Formation Comm | 200 | 0.066% | \$313 | (\$200) | \$113 | \$0 | \$113 |
| 20200-31002- TLMA Administrative Services | 1,800 | 0.598% | \$2,813 | (\$1,800) | \$1,013 | \$2 | \$1,015 |
| 20200-31003- Consolidated Counter Services | 840 | 0.279% | \$1,313 | (\$840) | \$473 | \$1 | \$474 |
| 20250-31101- Building & Safety | 400 | 0.133% | \$625 | (\$400) | \$225 | \$0 | \$226 |
| 31201- Planning | 3,320 | 1.104% | \$5,189 | (\$3,320) | \$1,869 | \$3 | \$1,872 |
| 20000-31301- Transportation | 6,000 | 1.995% | \$9,377 | (\$6,000) | \$3,377 | \$6 | \$3,383 |
| 22650-31308- TLMA ALUC | 400 | 0.133% | \$625 | (\$400) | \$225 | \$0 | \$226 |



Date Printed: 7/1/2019

EDA Parking Schedule 12.6.1

Detail Allocations - Parking (continued)

| Department | Allocation Units | Allocation Percent | 1st Allocation | Direct Billed | Department Allocation | 2nd Allocation | Total |
|--|---------------------|-----------------------|----------------|---------------|--------------------------|----------------|-----------|
| 41002- RUHS- Behavioral Health Treatment | 59,230 | 19.694% | \$92,568 | (\$59,230) | \$33,338 | \$56 | \$33,394 |
| 41004- MH Administration | 2,520 | 0.838% | \$3,938 | (\$2,520) | \$1,418 | \$2 | \$1,421 |
| 42001- RUHS- Public Health | 3,720 | 1.237% | \$5,814 | (\$3,720) | \$2,094 | \$4 | \$2,097 |
| 42004- Environmental Health | 3,215 | 1.069% | \$5,025 | (\$3,215) | \$1,810 | \$3 | \$1,813 |
| 42006- Animal Control Services | 2,100 | 0.698% | \$3,282 | (\$2,100) | \$1,182 | \$2 | \$1,184 |
| 40050-43001- RUHS - Medical Center | 840 | 0.279% | \$1,313 | (\$840) | \$473 | \$1 | \$474 |
| 43003- Correctional Health Systems | 1,680 | 0.559% | \$2,626 | (\$1,680) | \$946 | \$2 | \$947 |
| 40200-45001- Department of Waste Resources | 840 | 0.279% | \$1,313 | (\$840) | \$473 | \$1 | \$474 |
| 51001- DPSS Administration | 2,950 | 0.981% | \$4,610 | (\$2,950) | \$1,660 | \$3 | \$1,663 |
| 21050-52001- Local Initiative Admin DCA | 840 | 0.279% | \$1,313 | (\$840) | \$473 | \$1 | \$474 |
| 21450-53001- Office of Aging-Title III | 1,715 | 0.570% | \$2,680 | (\$1,715) | \$965 | \$2 | \$967 |
| 47200-72002- EDA-Custodial Services | 7,560 | 2.514% | \$11,815 | (\$7,560) | \$4,255 | \$7 | \$4,262 |
| 47210-72003- EDA-Maintenance Services | 2,520 | 0.838% | \$3,938 | (\$2,520) | \$1,418 | \$2 | \$1,421 |
| 47220-72004- EDA-Real Estate | 20,090 | 6.680% | \$31,398 | (\$20,090) | \$11,308 | \$19 | \$11,327 |
| 72005- EDA-Project Management | 8,825 | 2.934% | \$13,792 | (\$8,825) | \$4,967 | \$8 | \$4,976 |
| 72008- EDA-Capital Projects | (1,000) | (0.332%) | (\$1,563) | \$1,000 | (\$563) | (\$1) | (\$564) |
| 45300-73005- Fleet Services | 1,480 | 0.492% | \$2,313 | (\$1,480) | \$833 | \$1 | \$834 |
| 45500-74001- Information Technology | 16,495 | 5.485% | \$25,779 | (\$16,495) | \$9,284 | \$16 | \$9,300 |
| 45520-74006- RCIT Communications Solutions | 420 | 0.140% | \$656 | (\$420) | \$236 | \$0 | \$237 |
| 900101-915301- Various CSAs | 3,725 | 1.239% | \$5,822 | (\$3,725) | \$2,097 | \$4 | \$2,100 |
| 000- Salton Sea Authority | 1,620 | 0.539% | \$2,532 | (\$1,620) | \$912 | \$2 | \$913 |
| 00- All Other | 11,935 | 3.968% | \$18,653 | (\$11,935) | \$6,718 | \$11 | \$6,729 |
| Subtotals | 300,755 | 100.000% | \$470,037 | (\$300,755) | \$169,282 | \$261 | \$169,543 |
| Direct Billed | | | | | \$300,755 | | \$300,755 |
| Total Full Functional Cost | | | | | \$470,037 | | \$470,298 |

Allocation Basis: Direct billings per dept




Date Printed: 7/1/2019

EDA Parking Schedule 12.7

Summary of Allocated Costs

| Department | Total | Parking |
|--------------------------------------|----------|----------|
| 11001- County Executive Office | \$2,465 | \$2,465 |
| 13001- Auditor-Controller | \$1,126 | \$1,126 |
| 15001- County Counsel | \$1,506 | \$1,506 |
| 11301- Human Resources | \$2,026 | \$2,026 |
| 73001- Purchasing | \$957 | \$957 |
| 72001- EDA FM - Admin | \$5,415 | \$5,415 |
| 72007- EDA Parking | \$507 | \$507 |
| Subtotal for CSD | \$14,001 | \$14,001 |
| | • | |
| 10001- Board of Supervisors | \$1,488 | \$1,488 |
| 10002- Assessment Appeals Board | \$902 | \$902 |
| 22000-11303- Air Quality Division | \$11,933 | \$11,933 |
| 45960-11310- Liability Insurance | \$947 | \$947 |
| 46040-11313- Safety Loss Control | \$710 | \$710 |
| 12001- Assessor | \$3,109 | \$3,109 |
| 12002- County Clerk-Recorder | \$4,017 | \$4,017 |
| 45100-12003- Records Mgmt & Archives | \$710 | \$710 |
| 33600-12004- CREST | \$1,925 | \$1,925 |
| 14001- Treasurer-Tax Collector | \$3,374 | \$3,374 |
| 17001- Registrar of Voters | \$474 | \$474 |
| 21100-19001- AgencyAdministration | \$1,257 | \$1,257 |
| 21350-19002- HUD-CDBG Home Grants | \$206 | \$206 |
| 21550-19003- Workforce Development | \$113 | \$113 |
| | | |



Date Printed: 7/1/2019

EDA Parking Schedule 12.7

| . , | | |
|--|---------|---------|
| Department | Total | Parking |
| 40600-19004- Housing Authority (County) | \$338 | \$338 |
| 21200-19007- EDA/County Free Library | \$710 | \$710 |
| 21100-19010- Economic Development | \$3,256 | \$3,256 |
| 22100-19107- County Airports | \$1,111 | \$1,111 |
| 20001- Emergency Management | \$1,221 | \$1,221 |
| 22001- District Attorney | \$9,900 | \$9,900 |
| 23001- Riv Co Dep of Child Supt Svcs | \$5,345 | \$5,345 |
| 24001- Public Defender | \$677 | \$677 |
| 25001- Sheriff Administration | \$451 | \$451 |
| 25002- Sheriff Support | \$1,122 | \$1,122 |
| 25004- Sheriff Corrections | \$2,137 | \$2,137 |
| 25010- Sheriff Coroner | \$113 | \$113 |
| 25011- Sheriff -Public Administrator | \$113 | \$113 |
| 26007- Administration & Support | \$947 | \$947 |
| 27002- Fire Protection | \$1,900 | \$1,900 |
| 28001- Agricultural Commisioner | \$1,285 | \$1,285 |
| 51215-29001- Local Agency Formation Comm | \$113 | \$113 |
| 20200-31002- TLMA Administrative Services | \$1,015 | \$1,015 |
| 20200-31003- Consolidated Counter Services | \$474 | \$474 |
| 20250-31101- Building & Safety | \$226 | \$226 |
| 31201- Planning | \$1,872 | \$1,872 |
| 20000-31301- Transportation | \$3,383 | \$3,383 |
| 22650-31308- TLMA ALUC | \$226 | \$226 |



Date Printed: 7/1/2019

EDA Parking Schedule 12.7

| Department | Total | Parking |
|--|-------------|-------------|
| 41002- RUHS- Behavioral Health Treatment | \$33,394 | \$33,394 |
| 41004- MH Administration | \$1,421 | \$1,421 |
| 42001- RUHS- Public Health | \$2,097 | \$2,097 |
| 42004- Environmental Health | \$1,813 | \$1,813 |
| 42006- Animal Control Services | \$1,184 | \$1,184 |
| 40050-43001- RUHS - Medical Center | \$474 | \$474 |
| 43003- Correctional Health Systems | \$947 | \$947 |
| 40200-45001- Department of Waste Resources | \$474 | \$474 |
| 51001- DPSS Administration | \$1,663 | \$1,663 |
| 21050-52001- Local Initiative Admin DCA | \$474 | \$474 |
| 21450-53001- Office of Aging-Title III | \$967 | \$967 |
| 47200-72002- EDA-Custodial Services | \$4,262 | \$4,262 |
| 47210-72003- EDA-Maintenance Services | \$1,421 | \$1,421 |
| 47220-72004- EDA-Real Estate | \$11,327 | \$11,327 |
| 72005- EDA-Project Management | \$4,976 | \$4,976 |
| 72008- EDA-Capital Projects | (\$564) | (\$564) |
| 45300-73005- Fleet Services | \$834 | \$834 |
| 45500-74001- Information Technology | \$9,300 | \$9,300 |
| 45520-74006- RCIT Communications Solutions | \$237 | \$237 |
| 900101-915301- Various CSAs | \$2,100 | \$2,100 |
| 000- Salton Sea Authority | \$913 | \$913 |
| 00- All Other | \$6,729 | \$6,729 |
| Totals | \$169,543 | \$169,543 |
| Direct Billed | \$300,755 | \$300,755 |
| Total Full Functional Cost | \$470,298 | \$470,298 |
| Less Direct Billed | (\$300,755) | (\$300,755) |
| Less CSD Amounts | (\$14,001) | (\$14,001) |
| Total Receiving Department Allocation | \$155,542 | \$155,542 |

